

LOS ANGELES RAMS



ΚΟΝΙζΛ ΜΙΝΟΙΤΛ

LOS ANGELES RAMS - NEW ORLEANS SAINTS PRESEASON WEEK 4 THURSDAY, AUGUST 30, 2018 5:00 P.M. PDT MERCEDES-BENZ SUPERDOME NEW ORLEANS, LA.











THE LOS ANGELES RAMS **CLOSE PRESEASON CIRCUIT** IN THE BIG EASY



2018 SCHEDULE

PRESEASON (2-1)

	PRESEASU	IN (Z-1)	
Aug. 9	at Baltimore Ravens	4:30 p.m.	L, 33-7
Aug. 18	Oakland Raiders	1:00 p.m.	W, 19-15
Aug. 25	Houston Texans	1:00 p.m.	W, 21-20
Aug. 30	at New Orleans Saints	5:00 p.m. (Thur.) K0	CBS, KFTR
-			
	REGULAR S	EASON	
Sept. 10	at Oakland Raiders	7:20 p.m. (Mon.)	ESPN
Sept. 16	Arizona Cardinals	1:05 p.m.	FOX
Sept. 23	Los Angeles Chargers	1:05 p.m.	CBS
Sept. 27	Minnesota Vikings	5:20 p.m. (Thur.) F	OX/NFLN
Oct. 7	at Seattle Seahawks	1:25 p.m.	FOX
Oct. 14		1:05 p.m.	FOX
Oct. 21	at San Francisco 49ers	5:20 p.m. (SNF)	NBC
Oct. 28	Green Bay Packers	1:25 p.m.	FOX
Nov. 4	at New Orleans Saints	1:25 p.m.	FOX
Nov. 11		1:25 p.m.	CBS
Nov. 19	Kansas City Chiefs (Mexic	o) 5:15 p.m. (Mon.)	ESPN
	BYE WEEK		
Dec. 2	at Detroit Lions	10:00 a.m.	FOX
Dec. 9	at Chicago Bears	10:00 a.m.	FOX
Dec. 16	Philadelphia Eagles	5:20 p.m. (SNF)	NBC
Dec. 23	at Arizona Cardinals	1:05 p.m.	FOX
Dec. 30		1:25 p.m.	FOX
For info	rmation about tickets, please	visit www.therams.com	n/tickets

RAMS COMMUNICATIONS

Visit the Rams Media Information Portal for weekly releases, media guide, access to the Rams media credential system and other perteninent media information at

www.therams.com/media

MEET OUR STAFF

ARTIS TWYMAN ATwyman@Rams.NFL.com

JULIA FARON JFaron@Rams.NFL.com

TIFFANY WHITE TWhite@Rams.NFL.com

TRAVIS LANGER TLanger@Rams.NFL.com



JHunter@Rams.NFL.com ΚΟΝΙζΛ ΜΙΝΟΙΤΛ

5)

FINAL 2017 NFC WEST STANDINGS

JOANNA HUNTER

Team	W	L	T	Pct.	PF	PA	Conf.	Div.
Los Angeles	11	5	0	.688	478	329	7-5	4-2
Seattle	9	7	0	.563	366	332	7-5	4-2
Arizona	8	8	0	.500	295	361	5-7	3-3
San Francisco	6	10	0	.375	331	383	3-9	1-5

RAMS WRAP UP PRESEASON IN NEW ORLEANS



Los Angeles, Calif. - The Los Angeles Rams (2-1) complete their preseason slate against the New Orleans Saints (2-1) in the Big Easy.

The Rams won back-to-back games at the Los Angeles Memorial Coliseum using the legs of rookie RB John Kelly, who has recorded at least 13 rushes in each of the team's first three preseason games. The rookie's 197 rushing yards ranks second in the NFL. Kelly has posted three rushing touchdowns on 46 carries and averages 4.3 yards per rush. The Tennessee product is tied for the league lead in rushing touchdowns (three) through the first three weeks of the 2018 preseason.

Ndamukona Suh

Defensively, L.A.'s starting unit saw its first action of the preseason and forced a pair of interceptions with S Lamarcus Joyner and CB Sam Shields each coming away with a pick. The Rams defense held the Texans to a two-of-nine (22 percent) showing on third down attempts.

Offensively for L.A., the Rams began the second half with a 19-play 75-yard drive that chewed up 12:06 of clock, capped off with a 15-yard touchdown run by Kelly, his second score of the day. The Rams finished the contest converting 11-of-17 (65 percent) of their third-down tries.

The Rams will open the 2018 regular season with the last game of the Week 1 slate, the second game of a double-header on ESPN's Monday Night Football, at the Oakland Raiders.

RAMS BROADCAST	INFORMATION		
	KCBS Play-By-Play: Andrew Siciliano Color Analyst: Nate Burleson Sideline Reporter: Jaime Maggio		
UNIMÁS Los Angeles	KFTR Play-By-Play: Ramses Sandoval Color Analysts: Adrian Garcia Marquez Pepe Segarra Sideline Reporter: Enrique Gutierrez		
ESPILA <u>RADIO</u> :	ESPN 710 AM Play-By-Play: J.B. Long Color Analyst: Maurice Jones-Drew Sideline Reporter: D'Marco Farr		
1330 PORTES	ESPN Deportes, 1330 AM Play-By-Play: Troy Santiago Color Analyst: Ricardo Lopez		
RamDOM	FACT ()		
The Los Angeles Rams punt coverage unit has been efficient through the first three games of the 2018 preseason slate, limiting opponents to 2.5 yards per punt return, the third-best average in the league.			

2018 Punt Coverage Leaders Average Opp. Punt Return Player 1.8 yards 2.2 yards

2.5 yards

1. Green Bay Packers	
2. San Francisco 49ers	
3. Los Angeles Rams	

RAMS VS. SAINTS - PRESEASON WEEK 4

CONNECTIONS



5)

College Connections: • Rams LB Mark Barron was college teammates with Saints RB Mark Ingram II at Alabama from 2008-10. In 2009, the duo helped lead the Crimson Tide to an undefeated 14-0 record and the BCS National Championship title, played at the Rose Bowl in Pasadena, Calif. Ingram, that page on's Heisman Trophy winner, was named the one of the game's that season's Heisman Trophy winner, was named the one of the game's co-MVPs.

Rams QB Brandon Allen played together with Saints RB Jonathan
 Williams and DL Mitchell Loewen at Arkansas from 2012-15.
 Rams DB Blake Counters and Saints DT Devaroe Lawrence were

Two former Boston College teammates will share the field again this week. Rams S John Johnson III and Saints DB Kamrin Moore played together from 2014-16.

Rams QB Jared Goff and Saints RB Daniel Lasco shared the offensive backfield at the University of California from 2013-15.
 Rams DB Afolabi Laguda was teammates with Saints CB Ken Crewder of California from 2015.

Crawley at Colorado in 2015

• Rams DT **Dominique Easley** and Saints LB **Alex Anzalone** played together at Florida in 2013.

• Rams S Lamarcus Joyner patrolled the Florida State defensive backfield with Saints CB P.J. Williams from 2012-13. The dynamic defensive backs helped lead the Seminoles to a BCS National Championship title following the 2013 season. The National Championship game was

Played at the Rose Bowl in Pasadena, Calif.
 Two former Georgia Tech teammates will share the field again this week. Rams DB Isaiah Johnson and Saints LB KeShun Freeman

Played together in 2014.
Rams DT Chunky Clements and Saints DB Justin Hardee were teammates at Illinois from 2013-16.

¹ A trio of former Louisville teammates will be reunited this week. Rams G Jamon Brown and OLB Trevon Young and Saints DT Sheldon Rankins all played together in 2014. Brown and Rankins were together the longest (2012-14). Young and Rankins led the Cardinals' front-7 from 2014 15 2014-15

Rams WR Fred Brown was teammates with Saints DB J.T. Gray at Mississippi State from 2014-15.
Rams LS Jake McQuaide was teammates with Saints S Kurt Coleman at Ohio State from 2006-09. Both players were also teammates with Saints S Kurt Coleman at Ohio State from 2006-09. Both players were also teammates with Saints S Kurt Coleman at Ohio State from 2006-09. Both players were also teammates with Saints S Kurt Coleman at Ohio State from 2006-09. Both players were also teammates with Saints S Kurt Coleman at Ohio State from 2006-09. Both players were also teammates with Saints S Kurt Coleman at Ohio State from 2006-09. Both players were also teammates with Saints S Kurt Coleman at Ohio State from 2006-09. Both players were also teammates with Saints S Kurt Coleman at Ohio State from 2006-09. Both players were also teammates with Saints S Kurt Coleman at Ohio State from 2006-09. Both players were also teammates with Saints S Kurt Coleman at Ohio State from 2006-09. Both players were also teammates with Saints S Kurt Coleman at Ohio State from 2006-09. Both players were also teammates with Saints S Kurt Coleman at Ohio State from 2006-09. Both players were also teammates with Saints S Kurt Coleman at Ohio State from 2006-09. Both players were also teammates with Saints S Kurt Coleman at Ohio State from 2006-09. Both players were also teammates with Saints S Kurt Coleman at Ohio State from 2006-09. Both players were also teammates with Saints S Kurt Coleman at Ohio State from 2006-09. Both players were also teammates with Saints S Kurt Coleman at Ohio State from 2006-09. Both players were also teammates with Saints S Kurt Coleman at Ohio State from 2006-09. Both players were also teammates with Saints S Kurt Coleman at Ohio State from 2006-09. Both players were also team at Ohio State from 2006-09. Both players were also teammates with Saints S Kurt Coleman at Ohio State from 2006-09. Both players were also team at Ohio State from 2006-09. Both players were also team at Ohio State from 2006-09. Both

Saints WR Ted Ginn Jr. in 2006.
 Rams CB Troy Hill was college teammates with Saints DT Henry Mondeaux in 2014. Additionally, Rams TE Johnny Mundt was teammates with Mondeaux from 2014-16.

Rams K Sam Ficken was college teammates with Saints LB Nate Stupar at Penn State in 2011.

Stupar at Penn State in 2011.
A trio of former University of Pittsburgh teammates are rostered by L.A. and New Orleans, Rams DT Aaron Donald and OLB Ejuan Price played with Saints QB Tom Savage from 2012-13.
Rams WR Pharoh Cooper was college teammates with Saints DT Taylor Stallworth at South Carolina from 2014-15.
Three former South Mississippi teammates with be reunited again this week. Rams DB Curtis Mikell and WR Michael Thomas played with Saints C Cameron Tom from 2014-15. Mikell and Tom also played together for an additional season in 2016.

• Three former University of Tennessee teammates with once again share the field this week. Rams rookie RB John Kelly played with Saints RB Alvin Kamara and LB Colton Jumper from 2015-16. Kelly and Jumper also played together for an additional season in 2017.

Jumper also played together for an additional season in 2017. • Rams RB Malcolm Brown was college teammates with Saints DE Alex Okafor at Texas from 2011-12. Additionally, Okafor and the Longhorns were defeated by Rams LB Mark Barron and the Alabama Crimson Tide in the 2009 BCS National Championship Game in Pasadena, Calif. • Rams CB Dominique Hatfield and WR Kendal Thompson both played together with Saints S Marcus Williams at Utah from 2014-15. Lotfold and Williams were also targether for an additional season in the season of the se

Hatfield and Williams were also together for an additional season in 2016

 Three Rams will be reunited with a former University of Washington teammate this week. CB Marcus Peters, LB Cory Littleton and OL Jake Eldrenkamp all played together with Saints DE Hau'oli Kikaha from 2012-14.

 Rams TE Tyler Higbee and DT Omarius Bryant were college teammates with Saints TE Deon Yelder at Western Kentucky from 2013-15. Bryant and Yelder also played together for an additional season in 2016.

Rams T Rob Havenstein was college teammates with Saints DB Natrell Jamerson at Wisconsin in 2014.

Former Saints: • Rams WR Brandin Cooks was drafted by the Saints in the first round (20th overall) of the 2014 NFL Draft and spent three seasons with the team (2014-16).

Rams Defensive Coordinator Wade Phillips held the same position with the Saints from 1981-85.

Rams Run Game Coordinator Aaron Kromer was the Saints Offensive Line/Run Game Coordinator from 2008-12. Kromer also served as interim head coach from Weeks 1-6 in 2012. • Rams Defensive Line Coach **Bill Johnson** held the same position with the Saints from 2009-16.

Former Rams: • Saints TE Michael Hoomanawanui was drafted by the Rams in the fifth round (132nd overall) of the 2010 NFL Draft and spent two seasons with the team (2010-11).

• Saints Senior Defensive Assistant **Peter Giunta** was the Rams defensive backs coach in 1997, assistant head coach from 1998-99 and defensive coordinator from 1999-00.

Louisiana Connections: • Rams CB Taurean Nixon is from Baton Rouge, Louisiana and played Rams DT Tanzel Smart is from Baton Rouge, Louisiana and played

collegiately at Tulane

Rams T Andrew Whitworth is from Monroe, Louisiana and played collegiately at LSU.
Rams T Cornelius Lucas is from New Orleans, Louisiana.

Coaching Connections:

 <u>Under current Saints Head Coach Sean Payton</u>, Offensive Coordinator
 Pete Carmichael, Head Strength and Conditioning Coach Dan
 Dalrymple, Rams Run Game Coordinator Aaron Kromer was the offensive line/run game coordinator (2008-12) and interim head coach (Weeks 1-6 in 2012) along with Rams Defensive Line Coach Bill
 Johnson who was the defensive line coach in New Orleans from 2009-14 16

• Carmichael was the San Diego Chargers assistant wide receivers coach when Rams Defensive Coordinator Wade Phillips held the same position from 2004-05.

 Saints Defensive Coordinator Dennis Allen was a grad assistant (secondary) at Texas A&M when Bill Johnson was the defensive line coach from 1996-99. Additionally, they were together from 2002-05 with the Atlanta Falcons when Allen was a defensive assistant/quality control staff and Johnson was the defensive line coach. During that time, Rams General Manager Les Snead held positions as a pro scout and director

 Allen was the secondary coach for the Saints from 2008-10 when Aaron Kromer was the offensive line/run game coordinator and Bill Johnson was the defensive line coach.

Jonnson was the defensive line coach.
• Saints Special Teams Coordinator Bradford Banta was the assistant special teams coach from 2014-16 for the Washington Redskins when Rams Head Coach Sean McVay was the offensive coordinator (2014-16), Rams Assistant Head Coach/Linebackers Coach Joe Barry was the defensive coordinator (2015-16) and Rams Cornerbacks Coach Aubrey Pleasant was the defensive quality control staff (2014-15) and assistant defensive backe coach (2015)

Aubrey Pleasant was the defensive quality control staff (2014-15) and assistant defensive backs coach (2016).
Saints Assistant Head Coach/Tight Ends Coach Dan Campbell was the tight ends coach (2012) and interim head coach (2015) for the Miami Dolphins when Rams Quarterbacks Coach Zac Taylor was the assistant quarterbacks coach (2012) and quarterbacks coach (2013-15).
Saints Assistant Wide Receivers Coach Ronald Curry was the San Francisco 49ers wide receivers coach in 2015 when Rams Assistant to the Head Coach Billy Nayes held the same position.
Saints Senior Offensive Assistant/Wide Receivers Coach Curtis Johnson and Quarterbacks Coach Joe Lombardi both worked with Aaron Kromer and Bill Johnson in New Orleans from 2008-11.
Joe Lombardi was an offensive coordinator for the Detroit Lions when Rams Director of Strength Training and Performance Ted Rath was the assistant strength and conditioning coach from 2014-15.
Saints Defensive Line Coach Ryan Nielsen was the defensive line/

recruiting coordinator/run game coordinator at Northern Carolina State when Billy Nayes was the director/football operations staff.
Saints Linebackers Coach Mike Nolan was the special teams coordinator for the Denver Broncos when Wade Phillips was the defensive coordinator from 1989-92. Nolan was the linebackers coach for the San Diego Chargers in 2015 when Rams Assistant Linebackers

for the San Diego Chargers in 2015 when Rams Assistant Linebackers Coach **Chris Shula** was a defensive quality control coach. • Saints Assistant Offensive Line Coach **Brendan Nugent** was an offensive quality control coach for the Chicago Bears from 2013-14 with Rams Running Backs Coach Skip Peete and Aaron Krowner. • Saints Assistant Special Teams Coach **Kevin O'Dea** was with the Buccaneers in 2001 when Rams Assistant Head Coach/Linebacker Coach **Joe Barry** was Tampa Bay's linebackers coach. O'Dea was with the New York Jets in 2008 when Rams Assistant Offensive Line Coach **Andy Dickerson** was a coaches' assistant/defensive quality control Andy Dickerson was a coaches' assistant/defensive quality control coach. O'Dea and Rams Pass Game Coordinator Shane Waldron coached together for the Hartford Colonials (United Football League) in 2010 when Waldron was the wide receivers coach. O'Dea coached alongside Rams Defensive Line Coach Bill Johnson on the New Colone Crieff and the formation on the New Orleans Saints' staff in 2016. Johnson held the same position in New Orleans.

Saints Special Teams Coach Mike Westhoff held the same position with the New York Jets from 2001-12. During the time, Andy Dickerson held coaches' assistant roles from 2006-08 and 2011. O'Dea was also

on New York's staff from 2008-09. • Saints Executive Vice President/General Manager **Mickey Loomis** was the Seahawks' executive vice president in 1998 when Rams Wide Receivers Coach **Eric Yarber** was an offensive quality control coach in Seattle.

RAMS VS. SAINTS - PRESEASON WEEK 4

()	TALE O	F THE	2017 TAF	ΡE	7	BY THE NUMBERS
Rams (NFL Rank) 29.9 (1) 373.5 (10) 122.1 (8) 251.4 (11) 30:06 (15) 20.6 (12) 339.5 (19) 122.3 (28) 217.2 (13) 48.0/324 (4) 18 (6t) +7 (9t) 10.2 (4) 25.0 (2) 30 (8t) 93.0 (3)	F Time Of Oppone F Sac I Turr Punt Kicko Pur	nt Point otal Def Rush De Pass Def cks Mad ntercep lover Dif Return ff Return its Insid	fense fense sion Avera ts Per Gan fense fense fense e/Yards	ige ne 42	Saints NFL Rank) 28.0 (4) 391.2 (2) 129.4 (5) 261.8 (5) 31:04 (7) 20.4 (10) 336.5 (17) 111.7 (16) 224.8 (15) 2.0/287 (7t) 20 (3) +7 (9t) 6.4 (24) 22.9 (6) 26 (21t) 86.1 (12)	7 CB Taurean Nixon's 7 combined tackles against the Texans were the most by any Rams defender in a single game this preseason. 19 The Rams have won 19 of their 36 all-time regular season road matchups in New Orleans. 20 Rams WR Brandin Cooks was drafted in the first round, 20th overall by the Saints in the 2014 NFL Draft. 50 This week's matchup marks only the third time Los Angeles has faced off against New Orleans in the preseason over the past 50 years. The Rams lead the all-time preseason series, 2-1. 116 During the Rams' 26-20 win over the Saints in 2017, WR Cooper Kupp led all receivers with eight receptions for 116 yards.
()	RAMS	2017 L	EADERS	;	7	SAINTS 2017 LEADERS
Passing C Jared Goff Rushing Todd Gurley II	omp/Att. 296/477 Att. 279	Yards 3,804 Yards 1,305	TDs 28 Avg. 4.7	INTs 7 Long 57t	Rtg. 100.5 TDs 13	Passing Drew BreesComp/Att. 386/536Yards 4,334TDs 23INTs 8Rtg. 103.9Rushing Mark IngramAtt. 230Yards 1,124Avg. 4.9Long 72TDs 12
Receptions Todd Gurley II	Rec. 64	Yards 788	Avg. 12.3	Long 80t	TDs 6	Receptions Rec. Yards Avg. Long TDs Michael Thomas 104 1,254 12.0 43 5
Receiving Yards Cooper Kupp Tackles Alec Ogletree	sYards 869 Total 128	Rec. 62 Solo 77	Avg. 14.0 Asst. 51	Long 64	TDs 5	Receiving Yards YardsRec.Avg.LongTDsMichael Thomas 1,25410412.0435TacklesTotalSoloAsst.
Sacks Aaron Donald	No. 11.0	Yards 95.0				Vonn Bell785721SacksNo.YardsCameron Jordan13.093.5
Interceptions Lamarcus Joyne Mark Barron	No. r 3 3	Yards 104 29	Avg. 34.7 9.7	Long 46 15	TD 1 0	InterceptionsNo.YardsAvg.LongTDMarshon Lattimore58517.0331
Punting N Johnny Hekker 6	o./Yards 65/3,113	Avg. 47.9	Net Avg. 44.3	In20 30	Long 70	PuntingNo./YardsAvg.Net Avg.In20LongThomas Morstead 60/2,82247.042.22668
Kicking Greg Zuerlein Sam Ficken	FGM 38 2	FGA 40 3	FG Pct. 95.0 66.7	Long 56 23	Points 158 10	KickingFGMFGAFG Pct.LongPointsWil Lutz313686.153140Punt ReturnsRet/FCYardsAvg.LongTDs
Punt Returns Pharoh Cooper Kickoff Returns Pharoh Cooper	Ret/FC 32/8 Ret. 34	Yards 399 Yards 932	Avg. 12.5 Avg. 27.4	Long 53 Long 103t	TDs 0 TDs 1	Punt ReturnsRet/FCYardsAvg.LongTDsTommylee Lewis14/101158.2240Kickoff ReturnsRet.YardsAvg.LongTDsAlvin Kamara1134731.5106t1Tommylee Lewis1330723.6390

()

RAMS MEDIA PORTAL

()

The Los Angeles Rams Communications team invite all media members to visit the newly-launched Rams Media Portal at: www.therams.com/media

The Rams Media Portal will feature press releases, quotes, rosters, and more - which will be available for viewing and downloading on the site. Media may also apply for credentials to Rams events on the portal and subscribe to the team's media email list (credential and email subscription requests are subject to approval by the Rams Communications Office).

Please note that this site is intended for working media only to assist with their coverage of the Los Angeles Rams.



COACHES' CORNER



On January 12, 2017, Los Angeles Rams Owner/ Chairman E. Stanley Kroenke named Sean McVay the 23rd full-time head coach in franchise history. McVay became the youngest coach in modern NFL history.

In his first season guiding the Rams, McVay completed one of the greatest offensive turnarounds in NFL history. He helped the Rams move from the 32nd-ranked scoring offense in 2016 to the league's top-scoring team in 2017, marking the first time in league history a team has gone from last to first in scoring. The first-year head coach led the Rams to an 11-5 record and their first NFC West title since the 2003 season, earning the team's first playoff berth since 2004.

Following his first season in L.A., McVay was named The Associated Press Coach of the Year, becoming the youngest head coach to ever win the award. RB Todd Gurley II brought home Offensive Player of the Year honors, while DT Aaron Donald was named the Defensive Player of the Year, marking the first time in the 45-year history of the awards there was a sweep of three of the league's top awards. The Rams placed eight players in the 2018 Pro Bowl, the most in a single season by the franchise since the 1999 campaign.

Under McVay's guidance in 2017, second-year QB Jared Goff flourished. Goff completed 296-of-477 (62.1 percent) of his passes for 3,804 yards with 28 touchdowns and seven interceptions posting a 100.5 QB rating on the season. Gurley led the league in scrimmage yards finishing the year with 2,093 yards, including 1,305 rushing yards and 788 receiving yards. Additionally, Gurley was the league's highest scoring non-kicker posting 19 total touchdowns on the season.

The Rams defense posted the fourth-most sacks (48.0), tied for sixth in interceptions (18) and finished the 2017 campaign fifth in total takeaways with 28 on the season. The 28 takeaways directly resulted in 126 points for L.A., the second-best total in the NFI

In his first season as head coach, the Rams special teams unit played an integral part in the team's success and was rewarded with a total of four special teamers being named to the Pro Bowl. The L.A. special teams unit was a top-10 finisher in 18 of the 22 statistical categories in the 2017 special-teams rankings.

McVay completed his third season as the Redskins' offensive coordinator in 2016 after initially being promoted to the position on January 15, 2014. Prior to his promotion during the 2014 offseason, McVay spent three seasons as the team's tight ends coach and one as an offensive assistant.

The 2016 Redskins' offensive unit broke many franchise records and ranked in the top three in a number of statistical categories. The Washington offense became the first unit in franchise history to average over 400 yards per game (403.4) and notched a franchise record 6,545 total net yards. Quarterback Kirk Cousins finished the year with single-season team records in completions (406) and passing yards (4.917) and matched his team record for 300-yard passing games (seven). His 4,917 passing yards ranked third in the NFL in 2016 and are the 15th-most in a season in NFL history. Cousins closed out the season ranked second in the NFL in passing yards per play (6.4), in addition to being the league's third ranked offensive team, averaging 403.4 yards per game.

From 2015-16, Cousins threw for 9,083 yards, the fourth highest output by a quarterback trailing only Drew Brees (10,078), Matt Ryan (9,535) and Philip Rivers (9,178). The Redskins offense had eight players finish the season with at least 500 yards from scrimmage (DeSean Jackson, Pierre Garcon, Jamison Crowder, Rob Kelley, Chris Thompson, Jordan Reed, Vernon Davis and Matt Jones), tying the 2011 New Orleans Saints for the most in a single season in NFL history.

McVay's group posted a breakout campaign in his second year as offensive coordinator in 2015, including record-setting performances by quarterback Kirk Cousins and tight end Jordan Reed. McVay's scheme and tutelage helped Cousins break Redskins records for attempts (543), completions (379), passing yards (4,166) and 300-yard passing games (seven) in a single season.

Collectively, McVay's 2015 offense recorded top-10 rankings in third down percentage (43.5, fifth in the NFL), red zone scoring percentage (61.2, eighth), yards per play (5.6, 10th) and points per game (24.3, 10th). The Redskins also led the NFL with a team-record 69.5 completion percentage in 2015, leading the league in the category for the 11th time in team history and the first time since 1970.

In his first season as offensive coordinator in 2014, McVay helped the offense to a Top 10 league ranking in yards per play (5.7) despite starting three different quarterbacks. His work with the three passers was instrumental in setting a team record for completion percentage (66.5 percent, later broken in 2015) and helping facilitate the explosive debut season of wide receiver DeSean Jackson.

In 2013, McVay played a crucial role in Reed's development, as the then-rookie compiled 45 receptions for 499 yards – both Redskins' single-season rookie tight end records – despite Reed playing in only nine games.

During Washington's NFC East championship season in 2012, McVay's unit was productive despite losing starting tight end Fred Davis to a torn Achilles tendon in Week 7. Davis had led the team in both receptions (24) and receiving yards (325) through seven games before being placed on the Reserve/Injured list.

In 2011, McVay played an integral role in Davis' emergence, as the then fourth-year tight end surpassed his previous career highs despite playing in only 12 games. Davis caught 59 passes for 796 yards, the second-highest total on the team in both categories

McVay served as an offensive assistant to the Redskins in 2010 in addition to working with the tight ends during the final four weeks of the season following coach Jon Embree's departure. McVay joined the Redskins prior to the 2010 season after an undefeated regular season with the Florida Tuskers of the United Football League (UFL). The Tuskers finished a perfect 6-0 before losing in the UFL's inaugural championship game. McVay originally entered the National Football League as an offensive assistant with the Tampa Bay Buccaneers in 2008.

McVay graduated from Miami University (Ohio) where he played wide receiver from 2004-07, earning Miami's Scholar-Athlete Award in 2007. His grandfather, John, served in various roles – including vice president/director of football operations from 1983-94 – for the San Francisco 49ers from 1979-95, overseeing five Super Bowl championship squads and earning induction into the 49ers Hall of Fame in 2013.

Since he was hired as head coach of the New Orleans Saints in 2006, Sean Payton has established himself as one of the most successful coaches in the NFL. Payton has led the Saints to six playoff berths, four NFC South division titles and in 2009 captured the franchise's first World Championship with a 31-17 win over the Indianapolis Colts in Super Bowl XLIV.

Payton has a 112-76 overall record (.596), including a 7-5 postseason mark (.583) after the franchise had won only one playoff game prior to his arrival. Payton holds the club's top win total and winning percentage for a head coach.



As Payton enters the 2018 campaign he continues to represent the Saints as the model of stability not only within the NFC South, as he is the longest tenured head coach within the division, but also within the National Football League as only New England's Bill Belichick (2000), Cincinnat's Marvin Lewis (2003) and Green Bay's Mike McCarthy (hired one week prior to Payton in 2006) have been with their teams longer. Payton is also one of just eight active coaches to lead a team to a Super Bowl victory. The others are Belichick, Seattle's Pete Carroll, Oakland's Jon Gruden (with Tampa Bay in 2002), Baltimore's John Harbaugh, McCarthy, Philadelphia's Doug Pederson and Pittsburgh's Mike Tomlin.

Payton's presided over the NFL's most prolific offense since his arrival, leading the league in net yards per game in 2006, 2008, 2009, 2011, 2014 and 2016, and finishing first in scoring in 2008 and 2009. These are the only six times the Saints have led the NFL in offense. Ranking in the top ten offensively every season since Payton arrived, the Saints have the third-longest streak (12 seasons) in the NFL since the 1970 AFL-NFL merger. In team history, the Saints have scored at least 45 points on 21 separate occasions with 17 of these outputs occurring under Payton's watch, including two in 2017. Defensively, New Orleans has finished in the top five twice (2010 and 2013). He has also sent a total of 44 selections to the Pro Bowl and earned the honor of coaching the NFC squad following the 2006 and 2017 seasons.

The 2017 seasons. The 2017 Saints produced an 11-5 regular season record, producing their first playoff berth since 2013, behind a squad that led by QB Drew Brees offensively and DE Cameron Jordan defensively featured seven players selected to the PFWAAII-Rookie Team, two more than any other club. In RB Alvin Kamara and CB Marshon Lattimore, the 2017 Saints were the first team to have both the Associated Press NFL Offensive Rookie of the Year and Defensive Rookie of the Year since 1967. New Orleans, one of three NFC South teams to make the postseason, upended Carolina (11-5) and Atlanta (10-6) to finish first in the division and advanced to the Divisional Playoff round after capturing a 31-26 Wild Card victory over the Panthers in the Mercedes-Benz Superdome. The Saints' bid to reach their third NFC Championship game under Payton was cut short in Minnesota, where New Orleans fell to the Vikings 29-24, after coming back from a 17-0 halftime deficit to hold a 24-23 fourth quarter lead during a thrilling battle.

hold a 24-23 fourth quarter lead during a thrilling battle. Offensively, New Orleans was the only team to rank in the top five in the NFL in both rushing yards per game (129.4) and net passing yards per game (261.8), while giving up only 20 sacks, the second lowest total in the league and turning the ball over a tranchise-low 18 times. Brees was selected to his club-record tenth Pro Bowl as a Saint as he completed 386-of-536 passes (72.0%) with 23 touchdowns, eight interceptions and a 103.9 rating. Brees' completion percentage set an NFL record. His eight picks were his lowest total as a Saint. RBs Mark Ingram II and Alvin Kamara and WR Michael Thomas provided additional highlights on offense. Kamara led the team with 1,544 total yards from scrimmage, seventh in the NFL, as he carried 120 times for 728 yards with eight touchdowns and led NFL running backs in receiving yardage with 82 grabs for 826 yards and five touchdowns. His 6.1 yards per carry led the NFL. Adding a 106-yard kickoff return for a touchdown in Week 17, the longest play in club history, he set the club rookie record for touchdowns (14). Ingram ranked second on the club with 1,540 total yards from scrimmage as he and Kamara became the first running back duo in NFL history to each reach 1,500 yards. Ingram led the team in rushing with 230 carries for a career-high 1,124 yards and career-best 12 touchdowns. Thomas set a club record with 104 receptions for 1,245 yards and five scores. In addition to Brees, Ingram, Kamara and Thomas, RG Larry Warford, a free agent acquisition, also was named to his first Pro Bowl.

The Saints defense saw improvement in virtually every major statistical category. New Orleans moved up ten spots in total defense, including from 32nd to 15th against the pass. After ranking 31st in opponent points per game in 2016, New Orleans moved up to tenth in 2017, surrendering only 20.4 points per game. Led by Jordan, a first-team Associated Press All-Pro who posted a career-high 13 sacks, New Orleans racked up 42 takedowns (tied for seventh in the NFL). Lattimore, who led NFL rookies with five interceptions, joined Jordan as a Pro Bowl selection Bowl selection.

On special teams, New Orleans ranked sixth in the NFL in kickoff return average (22.9), as Kamara brought back the team's first kickoff for a touchdown since 2009 and K Wil Lutz tied the single-season franchise record with 31 field goals.

Since his first year as a play-caller in 2000, every passer under Payton's guidance has thrown for over 3,000 yards. In addition to Brees since 2006, the three starters he worked with in Dallas - Drew Bledsoe in 2005, Vinny Testaverde in 2004 and guincy Carter in 2003 - all surpassed the milestone. While in New York, Giants QB Kerry Collins had 4,073 yards in 2002.

Payton wrapped two coaching stints at San Diego State University (1988-89 and 1992-93) around a stop at Indiana State (1990-91). During his second stretch with the Aztecs, Payton was running backs coach, working with Heisman Trophy runner-up Marshall Faulk before becoming quarterbacks coach.

Following the 1993 season, Payton moved to Miami (Ohio) (1994-95) where he was quarterbacks coach. He spent 1996 as quarterbacks coach at Illinois before entering the NFL with Philadelphia.

Payton earned a bachelor's degree in communications at Eastern Illinois, where as a quarterback he had 10.665 passing yards, then the third-highest total in NCAA Division I-AA history. The three-time AP All-American selection had professional stints with Chicago of the Arena Football League, Ottawa of the Canadian Football League and the Chicago Bears in 1987. Payton was inducted into the Eastern Illinois Hall of Fame in September of 2000 and had his jersey retired in a ceremony in September of 2010. He received an honorary doctorate from his alma mater in 2013.

Payton was born Dec. 29, 1963 in San Mateo, Calif., and raised in Naperville, Ill. Payton has a daughter, Meghan and a son, Connor.

LOS ANGELES RAMS PROJECTED STARTERS

OFFENSE

5)

WR Cooper Kupp – During the 2017 regular season, led the team in receiving yards (869) and ranked second in receptions (62). Scored his first professional touchdown in Week 1 by way of an 18-yard pass from QB Jared Goff. Totalled five receiving touchdowns in his rookie season. Posted first-career 100-plus receiving yard game with 116 yards receiving in a 26-20 win over New Orleans in a Week 12 contest. Played in the Wild Card game against the Falcons, hauling in eight receptions for 69 yards and a touchdown. Kupp is the first Rams rookie in franchise history to catch eight passes in a postseason game.

TE Tyler Higbee – Played in 32 career regular season games with 23 starts, including all 16 contests of the 2017 regular season. Recorded 25 receptions for 295 yards and a touchdown a season ago. Posted a career-best 98 yards receiving on four receptions against the Seahawks in a Week 5 contest.

LT Andrew Whitworth – 13th-year pro has started 179-of-183 career regular season games played and started all seven postseason games he has played in. Helped provide time for Goff to throw for a career-best 146.8 QB rating in Week 9 51-17 win at the New York Giants. Voted a team captain by his peers in his first season with the Rams. Named to his fourth-career Pro Bowl following the 2017 campaign.

LG Rodger Saffold – Ninth-year pro has started 95-of-98 career regular season games played, including 15 games of the 2017 campaign at LG. Has started at four different positions in 95 career starts - 39 at LG, 38 at LT, 13 at RG, and five at RT. Made his postseason debut starting at LG in the Wild Card round against Atlanta, blocking for Gurley to rush for 101 yards, first Rams running back to notch a 100-plus yard game in his postseason debut since Jim Gillette had 17 carries for 101 yards vs. Washington (12/16/45).

C John Sullivan – Started 109-of-137 career regular season games played, all at the center position. Helped provide a pocket for QB Jared Goff to throw for a career-best 355 yards in Week 10 win over Houston. Paved the way for RB Todd Gurley II to amass 2,093 yards from scrimmage through 15 games played. Has appeared in five playoff games with four starts, including the Wild Card game versus Atlanta.

RG Jamon Brown – A third-round selection (No. 72 overall) by the Rams in the 2015 NFL Draft. Started 30-of-36 career regular season games played, primarily at RG, including all 16 contests of the 2017 campaign. Started the Rams Wild Card contest against the Falcons. According to Pro Football Focus, was the only Rams player in 2017 to play over 1,000 snaps, leading the team with 1,031 snaps played, 99.81% of the team's offensive plays.

RT Rob Havenstein – Fourth-year pro, started all 43 career regular season games played and the 2017 Wild Card contest, has committed only 10 penalties in 43 games. A second-round selection (No. 57 overall) by the Rams in the 2015 NFL Draft. Provided blocking for RB Todd Gurley II to rush for 101 yards, first Rams running back to notch a 100-plus yard game in his postseason debut since Jim Gillette had 17 carries for 101 yards vs. Washington (12/16/45).

WR Brandin Cooks – Acquired by the Rams via a trade that sent the Rams 2018 first-round pick to the Patriots. Signed a five-year contract extension prior to reporting to training camp. Fifth-year pro has played in 58 regular season games with 46 starts. Posted at least 1,000 yards receiving in each of the last three seasons. Recorded 280 career receptions for 2,943 yards and 27 touchdowns. Averages 14.1 yards per reception with a 98-yard touchdown as his longest reception. Has nine 100-plus yard receiving games with a career-best 186 yards coming against the Arizona Cardinals in 2016 when Cooks played with the Saints.

WR Robert Woods – The USC product has played in 69 regular season games with 59 starts through the 2017 regular season and started his lone playoff game. Established a career-best 171 yards receiving vs. Houston in a week 10 win. Totalled 56 catches for a 781 yards through 12 games played last season. Led the team in receptions (nine) and receiving yards (142) against the Falcons in the NFC Wild Card game. Woods' 142 receiving yards are the fourth-highest output in a single postseason game in Rams history and is the fourth receiver in franchise history to post 100-plus receiving yards in their postseason debut with the Rams.

QB Jared Goff – Started all 22 regular season games he has played in as a professional and his first playoff contest. During the 2017 regular season, completed 296-of-477 passing attempts with 28 touchdowns, seven interceptions and a 100.5 QB rating. Established a career-best 355 yards passing vs. Houston in Week 10 win and a career-high 146.8 QB rating in Week 9 win at New York Giants, a game in which he averaged 22.2 yards per completion. Completed 24-of-45 passes for 259 yards and one touchdown, the 45 pass attempts is tied for the second-most in postseason history with Kurt Warner, vs. Tennessee (1/30/00 - SB XXXIV) and Jim Everett, at Minnesota (12/26/88).

RB Todd Gurley II – Posted 2,093 yards from scrimmage in 15 regular season games this season and 19 total touchdowns in 2017, both are single-season career bests. Recorded 279 rushing attempts for 1,305 yards (4.7 yards/rush) with 13 rushing touchdowns. Led the team with 64 receptions for 788 yards (second-highest total on the team) and six receiving touchdowns. Named the NFC Offensive Player of the Month for September and December and named NFC Offensive Player of the Week for the team's Week 4 win at Dallas and Week 15 win at Seattle. Rushed 14 times for 101 yards, in his playoff debut against Atlanta, becoming the first Rams running back to notch a 100-plus yard game in his postseason debut since Jim Gillette had 17 carries for 101 yards vs. Washington (12/16/45).

KEY CONTRIBUTOR

TE Gerald Everett – Second-year pro has played in all 16 regular season games and one playoff contest with two regular season starts. Hauled in 16 receptions for 244 yards and two touchdowns as a rookie in 2017. Averaged 15.3 yards per reception, with his longest reception netting 69 yards. Tallied one rushing attempt for a 13-yard gain.

DEFENSE

DE Michael Brockers – The seventh-year pro started 89-of-91 career regular season games played. Led all Rams defensive linemen with 65 tackles, including 41 solo stops, eight tackles for a loss, 4.5 sacks and four passes defensed during the 2017 regular season. The LSU product has 19.0 career sacks, eight passes defensed, two forced fumbles and one fumble recovery. Started his playoff debut, a Wild Card contest against the Falcons. Recorded 0.5 sack in 2017 Wild Card contest, a sack split with DT Aaron Donald.

NT Ndamukong Suh – Ninth-year pro has started all 126 career games played, including all 16 regular season games over the last six seasons. Totalled 51.5 career-sacks resulting in 339 yards lost. Joined the Rams as a free agent during the 2018 offseason. A five-time Pro Bowler, has been named first-team All-Pro three times and second-team All-Pro twice. Recorded seven multi-sack games, including five games with 2.0 sacks, most recently against the Texans in 2015, as a member of the Dolphins organization.

DT Aaron Donald – Four-time Pro Bowler has started 58-of-62 regular season games played. Recorded 52 tackles including 31 solo and 16 tackles for a loss, a team-best 11.0 sacks and five forced fumbles during the 2017 regular season. In the team's Week 3 contest, his second game of the season, corralled 49ers QB Brian Hoyer for a game-clinching sack. Tallied at least 1.0 sack in seven of the team's last 10 games. Matched a career-best 3.0 sacks in Week 15 win over Seattle. Started the team's Wild Card contest against Atlanta, posted five tackles, 0.5 sack, one tackle for loss and one QB hit in postseason debut.

OLB Samson Ebukam – Second-year pro out of Eastern Washington played in all 16 regular season games with two starts in 2017. Tallied 38 tackles during the regular season, including 18 solo stops and 2.0 sacks and one forced fumble. First-career sack came in a Week 10 win over Houston. Appeared in the 2017 Wild Card contest against the Falcons, finishing with one tackle.

OLB Matt Longacre – Fourth-year pro has played in 25 games with one start entering the 2018 season. Recorded a career-best 5.5 sacks in 14 games played a season ago. Tallied 15 QB hurries, eight tackles for loss, one forced fumble and one fumble recovery in his career.

LB Cory Littleton – Third-year pro has played in all 32 regular season games and one playoff game since joining the team as an undrafted free agent following the 2016 NFL Draft. Earned five career starts, including four during the 2017 campaign. Tallied four passes defensed, three quarterback hurries, two tackles for loss, one forced fumble, one interception and 1.0 sack.

LB Mark Barron – Seventh-year pro out of Alabama started 81-of-92 career regular season games played. Ranked second on the team with 108 total tackles including a team-high 80 solo stops during the regular season. Transitioned for a pure safety to a hybrid linebacker role, before settling in as a true linebacker under Defensive Coordinator Wade Phillips' 3-4 defense. In the team's Week 5 contest with the Seahawks, registered a team-high 18 total tackles. Was one-of-two Rams defenders to record at least 10 tackles in 2017 Wild Card game against Atlanta, finishing second with 10 total tackles in his playoff debut.

CB Aqib Talib – 11th-year professional, acquired via trade during 2018 offseason. Played in 135 regular season games with 121 starts. Recorded a 103yard interception returned for a touchdown in 2017. Has 10 career pick-sixes, two short of matching the all-time NFL record for interceptions returned for touchdowns (12) set by Rod Woodson. Started all eight postseason games he has appeared in, including Super Bowl 50, as a member of the Denver Broncos playing for Rams Defensive Coordinator Wade Phillips. Five-time Pro Bowler, most recently following the 2016 season.

CB Marcus Peters – Fourth-year pro joined the Rams via a trade with the Kansas City Chiefs in the 2018 offseason. A 2016 First-Team All-Pro was the No. 18 overall selection in the 2015 NFL Draft by the Chiefs out of Washington. Since entering the league in 2015, has recorded 19 interceptions, most in the NFL during that span. Started all 45 career games played, including 14 last season. Named to consecutive Pro Bowls following the 2015 and 2016 seasons.

FS Lamarcus Joyner – Tallied first-career INT and returned it 29 yards for a TD in Week 1 win over the Colts. Recorded 61 total tackles during the 2017 campaign, including 32 solo tackles, seven passes defensed and one forced fumble. Tied for a team-best three interceptions in 12 games played during the regular season. Led the team with 11 total tackles, including 10 solo stops in his playoff debut against the Falcons.

SS John Johnson III – Second-year pro out of Boston College played in all 16 regular season games for the Rams with 11 starts during the 2017 season. Earned first-career start in team's Week 5 game against the Seahawks, recorded first-career interception and returned it 69 yards setting up a FG. Recorded 87 total tackles on the season, including 51 solo stops and 11 passes defensed on the season. Posted a team-high 13 total tackles in Week 14 loss to Philadelphia. Started Wild Card contest against Atlanta and finished with six total tackles.

KEY CONTRIBUTORS

CB Nickell Robey-Coleman – Fifth-year CB earned first start as a Ram in a Week 2 contest. Tallied two tackles and one pass defensed in his L.A. debut. Registered 50 total tackles, including 36 solo with two interceptions and nine passes defensed during the 2017 regular season. Played in 79 career games with 19 starts in his career. Posted five career interceptions and two returned for touchdowns. Played in his first playoff game against the Falcons, tallied three tackles and one pass defensed in postseason action.

DL Ethan Westbrooks – Fifth-year professional has played in 51 career regular season games with 11 starts, including nine starts during the 2017 regular season. Posted 28 tackles, including 16 solo, seven tackles for loss, 4.0 sacks, five guarterback hits and one pass defensed a season. Started his first-career playoff game against Atlanta, recorded three total tackles in playoff debut.

COORDINATORS' CORNER



 \mathbf{G}

NUN AND PASS GAME COORDINATORS

Kromer Aaron Kromer, Run Game Coordinator: Aaron begins his second season with the Los Angeles Rams, his first season serving as the team's run game coordinator.

In his first season with the Rams, Kromer served as the offensive line coach overseeing the most stable offensive line unit in the NFL during the 2017 season. With the help of Kromer and the offensive coaching staff, the Rams improved from the 32nd ranked scoring team in 2016 to the league's top-scoring team in 2017.

Under Kromer's guidance, the offensive line blocked for RB Todd Gurley II, who was named The Associated Press Offensive Player of the Year after leading the league in scrimmage yards (2,093) and total touchdowns (19).

A veteran of more than 17 years as an offensive line coach, Kromer came to Los Angeles prior to the 2017 season after serving the past two seasons in the same capacity with the Buffalo Bills. In his 18 years as an NFL offensive line coach or coordinator, Kromer has helped 16 players earn a total of 23 Pro Bowl appearances.

Shane Waldron, Pass Game Coordinator: Waldron is entering his seventh NFL season, second with the Los Angeles Rams and his first season serving as the team's passing game coordinator.

Under Waldron's guidance in 2017, the tight end duo of Tyler Higbee and Gerald Everett combined for 539 yards, three touchdowns and averaged 13.1 yards per reception. Everett recorded a 69-yard reception in his second game as a professional which tied for the second-longest reception by a tight end during the 2017 season.

Previously, Waldron served as the Washington Redskins offensive quality control coach for the 2016 season. That season, Washington's offense broke the franchise record for total net yards in a single season (6,454), surpassing the previous team record set in 1989.

FASSEL'S FLYERS

The Rams have developed a reputation for delivering the unexpected in the kicking game, and special teams coordinator John Fassel is at the helm of the trickery that has helped the Rams become one of the NFL's best when it comes to special teams.

5)

In 2017, the special teams unit played an integral part in the Rams success and was rewarded with a total of four special teamers being named to the Pro Bowl in PR/KR Pharoh Cooper, P Johnny Hekker, LS Jake McQuaide and K Greg Zuerlein. Zuerlein led the league in

scoring (158 points), despite playing Special Teams Coordinator John Fassel in only 14 games before being placed on season-ending injured reserved.

The Rams special teams unit was a top-10 finisher in 18 of the 22 statistical categories in the 2017 special-teams rankings. There were only 11 punts blocked league-wide on the season, and the Rams had three of them. LB Cory Littleton was the only player in the NFL to block two punts. In total, the Rams blocked a total of five kicks in 2017.

In addition to his special teams duties, Fassel served as interim head coach for the final three games of the 2016 season.

PHILLIPS' PHILOSOPHIES

Wade Phillips, who is in his 49th year of coaching, enters his second season with the Rams as defensive coordinator on Head Coach Sean McVay's staff.

A veteran coach entering his 41st NFL season, Phillips owns 36 years of experience as a defensive coordinator or head coach. Phillips continued his streak of helping teams to the playoffs in his first season with the organization when the Rams clinched the NFC West, marking the eighth-straight team that has made the postseason in Phillips' first year with the organization.



Defensive Coordinator Wade Phillips

In his first season with the Rams in 2017, he guided a defense that finished fourth in sacks (48.0), tied for sixth in interceptions (18) and finished fifth in total takeaways with 28 on the season. The 28 takeaways directly resulted in 126 points for L.A., the second-best total in the NFL.

DT Aaron Donald was named AP Defensive Player of the Year for his efforts, becoming the first player in Rams history to ever earn DPOY. In 2017, Donald racked up 52 tackles, 31 solo (according to coaches' stats), 11.0 sacks for 95 yards, five forced fumbles, one fumble recovery and two passes defensed, despite playing in only 14 games. Donald had team highs in sacks (11.0), quarterback hits (27) and forced fumbles (5).

Prior to joining the Rams, Phillips served as defensive coordinator for the Denver Broncos (2015-16), which was his second stint with the club after serving the same role from 1989-92, and also as head coach from 1993-94.

Phillips has been a part of 21 different top-10 defensive units during his NFL career and has coached a total of 31 Pro Bowlers. He is one of three individuals in NFL history to be named Assistant Coach of the Year multiple times by the Pro Football Writers of America, being honored with that distinction in 2011 with Houston and in 2015 with Denver. Phillips also received the Paul "Dr. Z" Zimmerman Award from the PFWA in 2016 (lifetime achievement as an NFL assistant coach).

LOS ANGELES RAMS COACHES

RAMS 2018 PRESEASON NOTES



RUN ROOKIE, RUN

Rams rookie RB John Kelly ranks second in the NFL in rushing yards three games into the 2018 preseason schedule.

Kelly, who was selected in the sixth round of 2018 NFL Draft, has rushed the ball 46 times in his first three NFL preseason games amassing 197 yards and three touchdowns. The Tennessee product is averaging 4.3 yards per rush.



Kelly recorded 77 yards on 13 attempts (5.9 yards per rush) against the Ravens and followed it up with 56 yards on RB John Kelly

18 rushing attempts (3.1 yards per rush) against the Raiders. Against the Texans, Kelly rushed 15 times for 64 yards (4.3 yards per rush) and two rushing touchdowns.

2018 Preseason Rushing Leaders

Player	Attempts	Avg.	Rush Yds.
1. Chris Warren, OAK	46	5.4	250
2. John Kelly, LA	46	4.3	197
3. Gus Edwards, BAL	53	3.3	174
4. Christian McCaffrey	CAR 21	7.2	151
5. Ryan Nall, CHI	28	5.1	144



JOJO ON THE GO, GO



Rams rookie WR JoJo Natson ranks second in the NFL in combined yardage through Week 3 of the 2018 preseason schedule.

Natson has amassed 340 combined yards in three games for the Rams this preseason.

The Akron alumnus has returned 10 kickoffs for 233 yards (23.3 yards per kickoff return), fielded seven punts for 82 yards (11.7 yards per punt return) and caught three passes for 25 yards.

WR JoJo Natson

2018 Preseason Combined Yardage Leaders

Player	U	Total Yards
1. Shelton Gibson, PHI		369
2. JoJo Natson, LA		340
3. Janarion Grant, BAL		311
4. Brandon Powell, DET		286
5. Chris Warren, OAK		264

Additionally, his 233 kickoff return yards leads the league through the first three weeks of the preseason. For the Jets a season ago, Natson tallied 16 kickoff returns for 325 yards, averaging 20.3 yards per return.

2018 Preseason	Kickoff	Return	Leaders

<u>Player</u>	<u>Kickoff Returns Yards</u>
1. JoJo Natson, LA	233
2. Janarion Grant, BAL	189
3. Shelton Gibson, PHI	174
4. Tremon Smith, KC	172
5. Scott Boston, NO	165

SACKS ON SACKS ON SACKS



DL Ethan Westbrooks recorded 2.0 sacks in the Rams' first preseason contest at Baltimore. Westbrooks followed it up with 1.0 sack and a forced fumble in the team's second preseason game at home against the Oakland Raiders.

Westbrooks' 3.0 sacks are tied for the seventh-most sacks during the 2018 preseason schedule.

The Oakland native recorded a career-

DL Ethan Westbrooks

high 4.0 sacks during the 2017 season while starting a career-best nine games.

2018 Preseason Sacks Leaders			
Player	Sacks	Sack Yards	
1t. Nordly Capi, ARI	4.0	16.0	
1t. Hassan Ridgeway, IND	4.0	37.0	
3t. Roy Robertson-Harris, CHI	3.5	13.0	
3t. Reggie Gilbert, GB	3.5	25.5	
3t. Kamalei Correa, BAL	3.5	20.5	
7t. Ethan Westbrooks, LA	3.0	11.0	
7t. Rasheem Green, SEA	3.0	24.0	
7t. Vontarrius Dora, ARI	3.0	21.0	

THIRD DOWN THUMPERS

The Los Angeles Rams defensive unit has been successful getting off the field on third downs through the team's first three preseason games. The Rams have allowed opposing teams to convert only seven-of-33 third down attempts (21.21 percent), the third best average in the league through Week 3 of the preseason.



In the team's first preseason game at Baltimore, the Rams defense allowed the Ravens to convert four-of-14 third down attempts. In L.A.'s second preseason DE Marcus Martin

contest, they held the Raiders to a one-of-10 showing in their third down attempts. In the preseason Week 3 contest, the Rams limited the Texans to a two-of-nine showing on Houston's thrid down tries.

2018 Preseason Defensive	Third Down Leaders
Player	Third Down Percentage
1. Jacksonville Jaguars	20.59%
2. Oakland Raiders	20.93%
3. Los Angeles Rams	21.21%
4. Dallas Čowboys	23.53%
5. Indianapolis Colts	25.00%

STOPPING THEM IN THEIR TRACKS

The Los Angeles Rams punt coverage unit has been efficient through the first three games of the 2018 preseason slate, limiting opponents to 2.5 yards per punt return, the third-best average in the league this preseason.

2018 Punt Coverage Leaders

Player	Average Opp. Punt Return
1. Green Bay Packers	1.8 yards
2. San Francisco 49ers	2.2 yards
3. Los Angeles Rams	2.5 yards
4t. Tennessee Titans	3.2 yards
4t. Washington Redskins	3.2 yards



ALOHA RAMS



Rams 2018 Pro Bowl Participants P Johnny Hekker, QB Jared Goff, KR/PR Pharoh Cooper, T Andrew Whitworth, LS Jake McQuaide, RB Todd Gurley II

Following a strong 2017 season, eight members of the Los Angeles Rams were named to the 2018 Pro Bowl – the team's highest output of Pro Bowl players since the 1999 season. Returner Pharoh Cooper, DT Aaron Donald, QB Jared Goff, RB Todd Gurley II, P Johnny Hekker, LS Jake McQuaide, T Andrew Whitworth and K Greg Zuerlein represented the Rams.

For the first time in Pro Bowl history, three roster spots will be occupied by Rams specialists. Cooper, Goff and Zuerlein are first-time honorees, while Hekker is tied for a team-leading four Pro Bowl bids alongside Donald who made a repeat appearance. Since entering the NFL in 2014, Donald has concluded each season with a Pro Bowl nomination. McQuaide made his second-consecutive appearance.

Current Rams Pro Bowl Appearances

Player	Year
WR/PR/KR Pharoh Cooper	2018
DT Aaron Donald	2015, 2016, 2017, 2018
QB Jared Goff	2018
RB Todd Gurley II	2016, 2018
P Johnny Hekker	2014, 2016, 2017, 2018
LS Jake McQuaide	2017, 2018
CB Marcus Peters	2016, 2017
CB Sam Shields	2015
DT Ndamukong Suh	2011, 2013, 2014, 2015, 2017
CB Aqib Talib	2014, 2015, 2016, 2017, 2018
T Andrew Whitworth	2012, 2015, 2016, 2018
K Greg Zuerlein	2018
, and the second s	

LONGEST TENURED RAMS



There are five current Rams who have played at least 75 games for the franchise, led by LS Jake McQuaide with 112 career regular season games played in a Rams uniform. McQuaide has played in every game since joining the franchise as an undrafted free agent following the 2011 NFL Draft.

G Rodger Saffold (98), P Johnny Hekker (96), K Greg Zuerlein (92) and DT Michael Brockers (91) join McQuaide for most games played for the Rams organization.

Saffold, who joined the Rams as a second-round draft selection in 2010 is the longest-tenured Ram. Saffold and McQuaide are the only two Rams who were on the team prior to the arrival of General Manager Les Snead in advance of the 2012 NFL Draft.

Pos.	Player	Games Played for the Rams
LS	Jake McQuaide	112
G P	Rodger Saffold	98
Р	Johnny Hekker	96
K	Greg Žuerlein	92
DT	Michael Brockers	91

HOME IS WHERE THE HEART IS



The Los Angeles Rams once again call the Los Angeles Memorial Coliseum home, the original home of the Los Angeles Rams from 1946-1979 and once again from 2016 through the 2019 campaign.

Los Angeles has a regular season record of 146-85-8 in games played at the Coliseum. Los Angeles also at the Coliseum.

hosted 10 playoff contests at the Coliseum.

Los Angeles went 7-0 at home twice in its first 34 seasons in the Coliseum, during the 1973 and 1977 seasons.

FRESH FACES

Despite returning 10 starters on the offensive side of the ball, the Rams roster features 37 new faces entering the 2018 season.

Of the 37 new faces, 13 are on the offensive side of the ball, while 24 new defenders joined the Rams this offseason.

Offensively, five wide receivers, four linemen, two running backs, one tight end and one quarterback were added to the roster.

Defensively, the Rams added eight defensive backs, 10 defensive linemen and six linebackers to their roster.

Pos.	Name	College Heig	aht W	eight C	<u>Dbtained</u>
<u>Асqı</u> WR CB CB		Oregon State Washington Kansas	5-10 6-0 6-1	183 T 195 T 209T(I	(NE)-'18 (KC)-'18 DEN)-'18
DT DE WR CB DT WR LB	Ramik Wilson	Illinois Bethune-Cookman Akron Miami Nebraska Utah Georgia	6-1 6-2 5-7 5-1 6-4 6-2 6-2	301 260 153 178 313 196 238	FA-'18 FA-'18 FA-'18 FA-'18 FA-'18 FA-'18 FA-'18
OL OL DER DBB LB DL BB LC S DL EBR DT DL B B C S DL E B C S DL E B C S DL E B B C S DL E B B DL B B B DL B B DL B B DL B B DL B B B DL B B DL B B B DL B B B DL B B B DL B B B DL B B B DL B B B DL B B B DL B B B B	Steven Parker Luis Perez Ramon Richards Tegray Scales Brian Womac Trevon Young ionally, there were for	Tennessee Virginia San Jose St. Colorado SMU Slippery Rock SE Oklahoma St. Soutern Miss. USC Weber St. TCU Oklahoma Texas A&M Comm. Oklahoma St. Indiana Rice Louisville our coaches ado	6-5 66-2 6-0 56-1 6-4 6-2 6-3 6-4 6-3 6-4 6-3 6-4 6-2 5-10 6-4 6-3 6-4 6-2 5-10 6-2 5-10 6-2 5-10 6-2 5-10 6-2 5-10 6-2 6-2 5-10 6-2 6-2 6-2 6-2 6-2 6-2 6-2 6-2 6-2 6-2	303 321 288 205 209 195 219 285 310 205 244 316 214 265 235 186 295 321 250 218 188 227 250 259 the Ra	D4A-'18 D6B-'18 UDFA UDFA UDFA D7A-'18 UDFA D6A-'18 D6A-'18 D5A-'18 UDFA UDFA UDFA UDFA UDFA UDFA UDFA UDFA
Spec	e 2018 season: Liam ial Teams), Jedd Fis Strength and Cond	sch (Sr. Off. Ass	R), Ma st.) an	tt Danie d Dusti	els (Asst. n Woods

(Asst. Strength and Conditioning).



FIRST ROUND FOCUS

The Rams possess 10 players who entered the league as firstround selections in the NFL Draft, four of their 10 current firstround selections were drafted by the Rams.

L.A. has drafted 33 players on its roster, four of those 33 were selected by the Rams in the first round of the respective drafts.

First-Round Players on the Rams

Player	Position	Draft	Selection
Mark Barron (TB)	LB	2012	7th overall
Michael Brockers	DE	2012	14th overall
Brandin Cooks (NO)	WR	2014	20th overall
Aaron Donald	DT	2014	13th overall
Dominique Easley* (NE)	DT	2014	29th overall
Jared Goff	QB	2016	1st overall
Todd Gurley II	RB	2015	10th overall
Marcus Peters (KC)	CB	2015	18th overall
Ndamukong Suh (DET)DT	2011	2nd overall
Aqib Talib (TB)	CB	2008	20th overall



Rams 2017 Team Captains

Under Head Coach Sean McVay, the Los Angeles Rams players voted on who would represent them as their team captains - the 2017 Rams Captains included three returning captains as well as two captians who were in their first year with the organization.

P Johnny Hekker served his fourth season as a captain for the Rams, RB Todd Gurley II and LB Alec Ogletree each served their second-consecutive season as captains. CB Trumaine Johnson was a first-time captain in his sixth season with the team. T Andrew Whitworth and OLB Connor Barwin, who joined the team as free agents during the 2017 offseason, were each voted as captains.

TAKING IT TO THE CRIB

The Rams were one-of-five teams to lead the league in interceptions returned for touchdowns during the 2017 regular season.

S Lamarcus Joyner and CB Trumaine Johnson both returned interceptions for touchdowns in Week 1 against the Colts and LB Alec Ogletree recorded a pick-six in a week 12 contest at Arizona.

Most Interception Return for TDs

Team	INTs	TDs
1t. Los Angeles Rams	18	3
1t. Baltimore Ravens	22	3
1t. Detroit Lions	19	3
1t. Seattle Seahawks	14	3
1t. Cincinnati Bengals	11	3



Los Angeles Rams 2018 Rookie Class

The Los Angeles Rams 2018 draft class, the seventh under General Manager Les Snead, featured 11 selections including four offensive players and seven defensive players.

Of L.A.'s four offensive selections, three were used on offensive linemen (T Joseph Noteboom, OL Brian Allen, OL Jamil Demby) while one was used to select RB John Kelly.

Defensively, all seven selections were used to bolster the Rams defensive front-seven.

The Rams didn't have a selection until the third round of the 2018 draft, as Snead and Co. used the team's first round selection to acquire WR Brandin Cooks in a trade with the New England Patriots.

2018 Rams Draft Class

Pos.	Player	School	Selection (overall)
Т	Joseph Noteboom	Texas Christia	n Rd. 3 (89)
OL	Brian Allen	Michigan State	e Rd. 4 (111)
DE	John Franklin-Myers		stin Rd. 4 (135)
LB	Micah Kiser	Virginia	Rd. 5 (147)
OLB	Ogbonnia Okoronkwo	Okľahoma	Rd. 5 (160)
RB	John Kelly	Tennessee	Rd. 6 (176)
OL	Jamil Demby	Maine	Rd. 6 (192)
DL	Sebastian Joseph-Day		Rd. 6 (195)
OLB	Trevon Young	Louisville	Rd. 6 (205)
LB	Travin Howard	Texas Christia	n Rd. 7 (231)
DL	Justin Lawler	Southern Meth	odist Rd. 7 (244)

Following the draft, L.A. signed 15 undrafted free agents, including seven offensive players and eight defenders.

The Rams player with the most games played, LS Jake McQuaide, joined the team as an undrafted free agent in 2011.



Head Coach Sean McVay, General Manager Les Snead and COO Kevin Demof

2018 RAMS DRAFT CLASS



DOMINATING THE DIVISION

5)

6)

The Rams entered Week 17 with a two game lead in the NFC West and an 11-4 record when they decided to rest their starters against the 49ers. The Rams finished 4-2 against divisional opponents during the 2017 campaign.

After defeating the Seahawks at CenturyLink Field on Dec. 17, the Rams moved to 3-0 on the road against teams in the NFC West, the first time a Rams team has accomplished this feat since the 2001 Rams went 4-0 on the road in the then five team NFC West.

The Rams outscored their divisional opponents 171-112 last season, which was a 59 point differential. It is the highest positive point differential in the division for the Rams since the 2001 Rams outscored their divisional opponents 274-160 for a 114 point differential. The 2001 Rams played in a five team division and therefore had eight divisional games that season.

The Rams also posted 30-plus points against all three of their divisional opponents last season. The 2002 Rams were the last team to accomplish that feat.

Rams NFC West Contests in 2017

Date	Opponent	Score	Differential
09/21	at San Francisco	41-39	+2
10/08	vs. Seattle	10-16	-6
10/22	vs. Arizona	33-0	+33
12/03	at Arizona	32-16	+16
12/17	at Seattle	42-7	+35
12/31	vs. San Francisco	13-34	-21
Total		171-112	+59

4-FOR-5(HUNDRED)

The Rams were one-of-six teams to finish the 2017 season with four players who had 500-plus receiving yards this season. Robert Woods (781), Cooper Kupp (869), Todd Gurley II (788) and Sammy Watkins (593) all recorded over 500 receiving yards on the season. The Steelers, Buccaneers, Seahawks, Chargers and Redskins also had at least four players with 500-plus receiving yards.

The Redskins had a league-best five receivers with 500-plus receiving yards during the 2017 regular season.

Rams with 500-plus Receiving Yards

<u>Player</u>	Rec.	Yards	TDs
Cooper Kupp	58	869	5
Todd Gurley II	64	788	6
Robert Woods	56	781	5
Sammy Watkins	39	593	8



RB Todd Gurley II, WR Sammy Watkins, WR Robert Woods, WR Cooper Kupp

TOP-SCORING TEAMS

Rams Head Coach Sean McVay immediately fixed the team's scoring issues, surpassing the 224 points scored in 2016 in only eight games in 2017. The Rams not only improved, they went from worst to first in total scoring and points per game from the 2016 to the 2017 season with 478 points scored and averaged 29.9 points per game.

The Rams scored 30-plus points nine times during the 2017 regular season, a feat the team achieved only three times in the previous two seasons combined.

Most Points Scored in 2017		
Team	Points	Points/GM
1. Los Angeles Rams	478	29.9
2. New England Patriots	458	28.6
2. Philadelphia Eagles	457	28.5
4. New Orleans Saints	448	28.0
5. Jacksonville Jaguars	417	26.1
ž		

MARGINALLY GREAT

The Rams not only won games during the regular season, but they won by a large margin. They finished the 2017 season ranked second in the league in margin of victory, outscoring opponents by an average of 18.91 points per game in their 11 wins last season. Additionally, L.A. beat three of the other topfive teams by an average margin of victory last season of 95-54, with an average margin of victory of 13.66 against Jacksonville, Houston and Dallas.

Average Margin of Victory in 2017			
Team	Avg. Margin of Victory	Record	
1. Jacksonville Jaguars	20.20	10-6	
2. Los Angeles Rams	18.91	11-5	
3. Baltimore Ravens	18.33	9-7	
4. Houston Texans	18.25	4-12	
5. Dallas Cowbovs	16.13	9-7	

During the team's four-game winning streak from Week 6-10, L.A. out scored its opponents 144-41 with wins of 27-17, 33-0, 51-17 and 33-7.

NO FIRST, AND 10

The 2018 NFL Draft marked the 82nd draft for the Rams franchise dating back to the second-ever NFL draft in 1937. The team has not had a first-round selection in only nine of those drafts, most recently in 2018.

The season following a draft in which the team didn't make a selection in the first round, the Rams went on to win at least 10 games on five different occasions (1967, 1968, 1973, 1984, 2017), including three seasons where the Rams claimed the NFC West title (1967, 1973, 2017).

Additionally, five of the franchise's 21 ties have come the season following a draft that the Rams didn't make a first-round selection.

Year (Traded to)	Record, Divisional Finish
2018 (choice to New England)	TBD
2017 (choice to Cleveland through	Tenn.) 11-5 first in NFC West
1987 (choice to Houston)	6-9, third in NFC West
1984 (choice to Kansas City)	10-6, second in NFC West
1973 (choice to New England)	12-2, first in NFC West
1972 (choice to NY Giants through	
1968 (choice to Detroit)	10-3-1, second in NFC West
1967 (choice to Minnesota)	11-1-2, first in NFC West
1948 (choice to Detroit) 6-5-7	1, third in Western Conference
In total, the Rams are 72-38-5 (6	(7) all-time the season after

In total, the Rams are 72-38-5 (.647) all-time the season after not selecting in the first round of that year's draft.



5)

HONOR ROLL



RB Todd Gurley II, NFC POM, Sept. 2017

There were five Rams honored 10 times during the 2017 campaign with two NFC Special Teams Players of the Week, four NFC Offensive Players of the Week, one NFC Defensive Player of the Week, two NFC Offensive Players of the Month and two Special Teams Players of the Month.

RB Todd Gurley II was named the NFC Offensive Player of the Month for September last season. Gurley rushed 63 times for 241 yards and four rushing touchdowns and recorded 13 receptions for 140 yards and two touchdowns in the month of September. Gurley's six touchdowns led the NFC and were tied for first in the NFL in the

opening month of the 2017 season. A week after being named NFC Player of the Month for the first three games of the 2017 season, Gurley led the team in rushing (121 yards) and receiving (94 yards) to account for a then career-best 215 yards from scrimmage, earning a 35-30 win over the Cowboys and his first-career NFC Offensive Player of the Week accolades. Gurley was also named player of the week in Week 15. Gurley became the first RB to receive the weekly award back-to-back weeks since the award started in 1984.

K Greg Zuerlein booted his way into the Rams history books in the Week 4 win over Dallas with a 7-of-7 showing on field goal attempts, establishing a new franchise record for single-game made field goals and posting 23 points en route to his first NFC Special Teams Player of the Week honors since the 2014 season. Zuerlein was named the NFC Special Teams Player of the Month for October 2017, his first-career player of the month accolades. Zuerlein continued his hot streak becoming the first player in NFL history to be named the NFC Special Teams Player of the month in back-to-back months.

WR/Returner Pharoh Cooper earned his first-career Player of the Week Accolades following the Week 6 win over Jacksonville, taking the opening kickoff 103 yards to pay dirt and tying a franchise record for longest kickoff return.

Player	Award	(Season)
Tavon Austin	NFC ST POW	Week 10 (2013)
Tavon Austin	NFC ST POM	November (2013)
Tavon Austin	NFC ST POW	Week 14 (2014)
Tavon Austin	NFC ST POW	Week 1 (2015)
Pharoh Cooper	NFC ST POW	Week 6 (2017)
Aaron Donald	NFC Def POW	Week 1 (2015)
Aaron Donald	NFC Def POW	Week 14 (2015)
Aaron Donald	NFC Def POW	Week 4 (2016)
Jared Goff	NFC Off POW	Week 9 (2017)
Todd Gurley II	NFC Off POM	September (2017)
Todd Gurley II	NFC Off POW	Week 4 (2017)
Todd Gurley II	NFC Off POW	Week 15 (2017)
Todd Gurley II	NFC Off POW	Week 16 (2017)
Johnny Hekker	NFC ST POW	Week 5 (2012)
Johnny Hekker	NFC ST POW	Week 10 (2016)
Johnny Hekker	NFC ST POM	December (2016)
Trumaine Johnson	NFC Def POW	Week 1 (2017)
Robert Quinn	NFC ST POW	Week 8 (2011)
Robert Quinn	NFC Def POW	Week 1 (2013)
Nickell Robey-Coleman	AFC Def POW	Week 5 (2016)
Greg Zuerlein	NFC ST POW	Week 4 (2012)
Greg Zuerlein	NFC ST POW	Week 13 (2012)
Greg Zuerlein	NFC ST POW	Week 11 (2014)
Greg Zuerlein	NFC ST POW	Week 4 (2017)
Greg Zuerlein	NFC ST POM	October (2017)
Greg Zuerlein	NFC ST POM	November (2017)

COACH 'EM UP

Rams Head Coach Sean McVay had one of the best seasons for a rookie head coach in franchise history.

McVay took over a team that was coming off of a 4-12 season and ranked 32nd in scoring and helped transform it into the No. 1 scoring team in the league and helped secure the franchise's first NFC West title since 2003.

Due to his excellent first season and his instrumental part in revamping the Rams offense, McVay was chosen as the Associated Press Coach of the Year for 2017. He is HC Sean McVay the fourth head coach in franchise history to achieve this honor.



The last Rams head coach to win the award was Dick Vermeil in 1999. Vermeil helped guide the Rams to a 13-3 record, winning the NFC West and culminating with the franchise's lone Super Bowl victory over the Titans, 23-16, in Super Bowl XXXIV.

Chuck Knox was the only other rookie head coach in franchise history to win the award. He claimed the AP Coach of the Year honors in 1973 after leading the team to a 12-2 regular season record and division title in his first year as head coach.

The first Rams head coach to ever win the AP Coach of the Year was George Allen in 1967. Allen guided the Rams to an 11-1-2 record in his second year as head coach. Allen's Rams would eventually lose to the Green Bay Packers, 28-7, in the Divisional Round.

McVay became the youngest coach in NFL history to win the Associated Press Coach of the Year award. McVay was 31 years old during the team's final game of the season. Previously, Don Shula (34 years old) was the youngest coach to win the award.

Youngest Coaches to Win AP Coach of the Year	
Coach, Year, Team	Age
1. Sean McVay, 2017, L.A.	31
Coach, Year, Team 1. Sean McVay, 2017, L.A. 2. Don Shula, 1964, Baltimore Colts	34

McVay became the seventh active head coach to win the Associated Press Coach of the Year Award. McVay is 2-0 against the coaches on this list. The Rams defeated Jason Garrett and the Cowboys, 35-30 in Week 4 and they defeated Sean Payton and the Saints, 26-20 in Week 12.

Active AP Coach of the Year Winners				
Coach, Team Won With	Year(s) won AP Award			
Sean McVay, L.A.	2017			
Jason Garrett, DAL	2016			
Ron Rivera, CAR	2015 & 2013			
Bill Belichick, NE	2010, 2007 & 2003			
Marvin Lewis, CIN	2009			
Sean Payton, NO	2006			
Andy Reid, PHI	2002			
Pama Haad Caaab Saan Malay	was the first head seach in			

Rams Head Coach Sean McVay was the first head coach in Rams history to win the Associated Press Coach of the Year Award since Dick Vermeil in 1999.

- McVay was the first head coach to win the Associated Press Coach of the Year award from the NFC West since Bruce Arians won it in 2014 as the head coach of the Arizona Cardinals.

- McVay was the first rookie head coach to win the award since Jim Harbaugh in 2013.

TODD GURLEY II 2017 NOTES

10 +



31

TODD, THE TONE SETTER



A major factor in RB Todd Gurley II's success running the football during the 2017 season was his ability to create explosive plays on the ground. Gurley led the NFL during the 2017 regular season with 39 10-plus yard rushes.

As a team, the Rams picked up 97 first downs on the ground this season. Gurley is responsible for 66 of those and finished the regular season ranked second in rushing first downs.

Most 10-Plus Yard Rushes in 2017

RB Todd Gurley II

5)

<u>Player</u>

	101
1. Todd Gurley II, LA	39
2. Kareem Hunt, KC	35
3. Melvin Gordon, LAC	34
4t. Le'Veon Bell, PIT	33
4t. LeSean McCoy, BUF	33
Most Rushing First Downs in 2017	
Player	1st
1. Le'Veon Bell, PIT	74
2. Todd Gurley II. LA	66

2. Toda Gurley II, LA	66
3. Jordan Howard, CHI	61
4. Kareem Hunt, KC	60
5. Melvin Gordon, LAC	58

WORK HORSE

RB Todd Gurley II recorded 276 scrimmage yards against the Titans on Dec. 24. Gurley's 276 scrimmage yards were the most in a single game in 2017. Gurley had 10 receptions for 158 yards and two touchdowns, including an 80-yard touchdown reception on a screen pass from QB Jared Goff. Gurley's 80-yard touchdown reception was the second longest of the season for a running back behind Dallas RB Rod Smith who scored on an 81-yard touchdown reception against the Giants on Dec. 10.

Gurley was the only player in the NFL last season to post 100plus rushing yards and 100-plus receiving yards in a single game and first player since Houston RB Arian Foster rushed for 115 yards and had five receptions for 119 yards on Oct. 21, 2011.

Most Scrimmage Yards in a Single Game in 2017

Player 1. T. Gurley II	Date	Team	Opp.	Scrim Yds.
1. T. Gurley II	12/24/17	LA	TÉŃ	276
2. J. Jones	11/26/17	ATL	TB	268
3. K. Hunt	09/07/17	KC	NE	246

STRONG DOWN THE STRETCH

From Week 12-16, no one was more productive than RB Todd Gurley II. He led the league in total scrimmage yards, scrimmage yards per game and touchdowns while helping his team to a 4-1 record and its first NFC West title since 2003. Gurley amassed 877 scrimmage yards and averaged over 175 yards per game in the team's last five games.

2017 Scrimmage Yards Per Game Leaders Weeks 12 Player Rush Yards Rec. Yards				
1. Todd Gurley II, LA	A 514	363	175.4	
2. Le'Veon Bell. PIT		347	150.4	
3. Antonio Brown, PIT	ГО	507	126.8	
2017 NFL Touchdown Leaders Weeks 12-16				
Player Rushing TDs Rec. TDS				
1. Todd Gurley II, LA		3	8	
2t. Le'Veon Bell, PIT	4	2	6	
2t. Rex Burkhead. NE	5	1	6	
4t. Five Players			5	

TOP OF THE PACK TODD

Rams RB Todd Gurley II made a strong case for the league's Most Valuable Player, as he led the league in touchdowns (19), was the highest scoring non-kicker (114), ranked first in the league in scrimmage yards (2,093) and finished second in rushing yards (1,305). Gurley was amongst the best receiving backs in the NFL last season, finishing second in the league in receiving yards by a RB (788) and posting the best reception average amongst RBs (12.3 yards per reception).



RB Todd Gurley II

On the season, Gurley averaged 6.1 yards per touch, which is over one yard per touch better than Pittsburgh RB Le'Veon Bell (4.8) who finished second in the NFL in scrimmage yards.

[`]	(
	2017 NFL Touchdown Leaders				
	layer		ng TDs Rec. TDS	Total	
	. Todd Gurley II, LA	13	6	19	
	. Alvin Kamara, NO	8	5 (1 return TD		
	. DeAndre Hopkins, HOU	0	13	13	
	t. Melvin Gordon, LAC	8	4	12	
4	t. Mark Ingram, NO	12	0	12	
	2017 Soria	, , ,	Yards Leaders		
	layer Ru	iiiiiaye ich Vard	s Rec. Yards	Total	
	. Todd Gurley II, LA	1,305	<u>5 itec. raius</u> 788	2,093	
	. Le'Veon Bell, PIT	1,291	655	1,946	
	. Kareem Hunt, KC	1,327	455	1,782	
	. LeSean McCoy, BUF	1,138	448	1,586	
	. Melvin Gordon, LAC	1,105	476	1,581	
	. Mervin Gordon, EAG	1,100	710	1,001	
	2017	Rushing	g Leaders		
	layer	Attempt	s Avg. Ru	<u>ush Yds.</u>	
1	. Kareem Hunt, KC	272	4.88	1,327	
2	. Todd Gurley II, LA	279	4.68	1,305	
	. Le'Veon Bell, PIT	321	4.02	1,291	
	. LeSean McCoy, BUF	287	3.97	1,138	
5	. Mark Ingram, NO	230	4.89	1,124	
	Most Possiving	Varde	Among RBs in 2017	,	
			ceptions F	<u>Rec. Yds</u>	
<u><u></u></u>	. Alvin Kamara, NO	Ne	81	<u>826</u>	
2	. Todd Gurley II, LA		64	788	
	. Duke Johnson Jr., CLE		93	693	
	. Le'Veon Bell, PIT	-	85	655	
_	. Christian McCaffrey, C	AR	80	651	
Ĭ	3 .				
			e Among RBs in 20	017	
		um 50 R	Receptions)	•	
	layer		R	<u>ec. Avg.</u>	
	. Todd Gurley II, LA			12.3	
	. Alvin Kamara, NO	-		10.2	
	. Duke Johnson Jr., CLE	_		9.4	
	. Kareem Hunt, KC			8.6 8.4	
5	. Theo Riddick, DET			0.4	
	Most 25-Plus Yard	Receptio	ons Among RBs in	2017	
	layer			vd. Rec.	
1	. Todd Gurley II, LA			9	
	. Alvin Kamara, NO			7	
3	t. Jerick McKinnon, MIN			6	
3	t. Duke Johnson, Jr., CL	.E		6	
5	. Chris Thompson, WAS			5	
	Most First Down	ocontic	ns Among RBs in 2	017	
	layer	eception		wn Rec.	
	. Christian McCaffrey, C	ΔR	151 D0	<u>38</u>	
	. Alvin Kamara, NO	/ 11 \		36	
	. Todd Gurley II, LA			32	
	t. Le'Veon Bell, PIT			31	
11		_			

4t. Duke Johnson Jr., CLE



5)

()

Brady

WORTH EVERY PENNY

Rams WR Robert Woods proved to be one of, if not the best free agent acquisition at the wide receiver position during the 2017 season.

Among unrestricted free agents from the 2017 class, Woods finished third in receiving yards and second in touchdown receptions, despite playing in only 14 games last season.

The former Trojan's 781 yards is a single-season best and his five touchdowns matches his career-mark in a single season. Woods enjoyed a career day with 171 yards receiving against the Texans in a 33-7 win.



Most Receiving Yards Among 2017 Unrestricted Free Agents

Player	2016 Team	2017 Team	<u> </u>
1. Marquise Goodwin	BUF	SF	962
2. Alshon Jeffery	CHI	PHI	789
3. Robert Woods	BUF	LA	781
 DeSean Jackson 	WAS	TB	668
5. Pierre Garcon	WAS	SF	500

HANGING WITH THE BEST OF 'EM



QB Jared Goff and Patriots QB Tom

Rams QB Jared Goff is the only quarterback in franchise history to pass for 300-plus yards, three touchdowns and no interceptions in consecutive games.

Goff is also one-of-three quarterbacks to finish the 2017 regular season with three games with 300-plus yards, three touchdowns and no interceptions.

He joins Kansas City's Alex Smith and New England's Tom Brady as the only quarterbacks to accomplish this feat in 2017.

Jared Goff's Games with 300+ Yards, 3 TDs & 0 INTs Date Opponent Yards TD/INT Score.Result				
11/05/17	NYG	311	4/0	W. 51-17
11/12/17	HOU	355	3/0	W. 33-7
12/24/17	TEN	301	4/0	W. 27-24
12/24/17		301	4/0	VV, Z7-Z4
	mith's Games	with 300+	Varde 3 T	De & 0 INTe
Date	Opponent		TD/INT	Score.Result
09/07/17	NE	368	4/0	W, 42-27
10/08/17	HOU	324	3/0	W, 42-34
10/19/17	OAK	342	3/0	L. 31-30
12/3/17	NY.J	366	4/0	L. 38-31
12/0/11		000	1/0	2,0001
Tom B	radv's Games	with 300+	Yards, 3 T	Ds & 0 INTs
Date	Opponent			Score,Result
09/17/17	NO	447	3/0	W. 36-20
09/24/17	HÕU	378	5/0	W, 36-33
11/19/17	OAK	399	3/0	W. 33-8
11/19/17	UAN	299	3/0	vv, 33-0





RB Todd Gurley II vs. Houston

The Rams offense was one of the most dynamic units in the NFL during the 2017 regular season and finished tied for fourth in the league in scrimmage yards per touch. The Rams averaged 7.7 yards per play from scrimmage, tied for the sixth-best average in the league in 2017.

The Rams success from scrimmage was due in large part to RB Todd Gurley II, who led the NFL in scrimmage yards per game with 139.5. He was one of the best dual threats through the air and on the ground last season. Gurley led the NFL in yards from scrimmage (2,093) during the 2017 regular season.

Most Scrimmage Yards-per-Game in 2017

moot oorminago		
Player	Scrim. Yds	Scrim Yds/Game
1. Todd Gurley II, LA	2,093	139.5
2. Le'Veon Bell, PIT	1,946	129.7
3. Kareem Hunt,KC	1,782	111.4
4. Antonio Brown, PIT	1,533	109.5
5. Leonard Fournette, JAX	1,342	103.2

ROAD WARRIOR

Rams QB Jared Goff was one of only two quarterbacks to start at least seven road games and have only two interceptions during the 2017 regular season.

Goff completed 148 passes for 1,848 yards, 18 touchdowns and two interceptions in eight road games last season. The Rams finished the season 7-1 in road games and 8-1 in games played away from the Coliseum in 2017.



5)

Goff posted a 109.8 passer rating on the road with 18 touchdowns,

second only to Kansas City QB Alex Smith, who played in only seven road games during the 2017 season.

Goff's 15 25-plus yard passes on the road was tied for the 10th-most with Panthers QB Cam Newton. Additionally, Goff threw a touchdown on 7.7 percent of his passes in road contests, the best percentage in the league.

Rk.	Most Touchdow Player	n Passes o Team	n the Road in 2017 Games	TDs
1t.	Jared Goff	LA	8	18
1t.	Alex Smith	KC	7	18
3.	Russell Wilson	SEA	8	17
4.	Andy Dalton	CIN	8	16
5t	Philip Rivers	LAC	8	15
5t.	Carson Wentz	PHI	8	15

High	hest Passer Rating on the Road in 2017 (Minimum of 4 starts)			
<u>Rk.</u>	Player	Team	Games	Rate
1.	Alex Smith	KC	7	118.0
2.	Jared Goff	LA	8	109.8
3.	Drew Brees	NO	8	103.5
4.	Jameis Winston	TB	6	102.4
5.	Tom Brady	NE	8	100.1



5)

LINING THEM UP

One of Head Coach Sean McVay's first tasks was shoring up the Rams offensive line - a unit that saw six different starting combinations during the 2016 campaign. The Rams were the only team in the NFL to use the same five starting offensive linemen in 15 of their contests last season before resting starters during Week 17.



The Rams allowed only 28 sacks during the 2017 regular season, the ninth-fewest sacks allowed this past season. The Los Angeles Chargers allowed the fewest sacks during the 2017 regular season with 18. L.A. had

C John Sullivan

two games last season in which they did not surrender a sack, both of which came on the road. The unit paved the way for RB Todd Gurley II to score a league-best 19 touchdowns and was the only player in the league to surpass over 2,000 scrimmage yards. Gurley averaged over 175 yards from scrimmage from Weeks 12-16.

The franchise had not used a draft pick on an offensive lineman from the 2015 draft to the 2018 draft, so McVay and Co. infused the existing youth on the roster with a pair of veteran free agents in T Andrew Whitworth and C John Sullivan. The duo has combined to play in 324 career games with 288 starts. Additionally, Whitworth and Sullivan have played in 12 postseason contests with nine career playoff starts between them.

G Rodger Saffold was able to settle in at LG in 2017, a position he has started 39 games at in his 95 career starts. Saffold also has started at LT (38), RG (13) and RT (five).

T Rob Havenstein, a massive 6-8 lineman from Wisconsin, was the team's second round (57th overall) pick in 2015. Havenstein started the first 15 games of the 2016 season at RT before suffering an ankle injury. Havenstein started the first 15 games and Wild Card round of the 2017 season.

2015 third-round pick G Jamon Brown started five games in 2016 at both left and right guard positions. He won the RG position heading into the 2017 campaign, a position he started all 16 regular season games and one playoff game at.

U)

KUPP FULL OF YARDS



WR Cooper Kupp

Rams WR Cooper Kupp was one of the best rookie wide receivers in the league in 2017. Kupp finished the regular season leading all rookies in first down receptions (42) and tied Pittsburgh's JuJu Smith-Schuster for the most 20-plus yard receptions (12). He finished second among rookies in receiving yards (869), tied for fourth in touchdown receptions (5) and fourth in receptions (62).

Despite not playing in Week 17, Kupp was one-of-six rookies a season ago to record multiple 40-plus yard receptions.

Most Receiving Yards Among Rookies in 2017

Rank	Rec/Yds.	Rec. TD	20+
1. JuJu Smith-Schuster, PIT	58/917	7	12
2. Cooper Kupp, LA	62/869	5	12
3. Alvin Kamara, NO	81/826	5	11
4. Keenan Cole, JAX	42/748	3	11
5. Evan Engram, NYG	64/722	6	11

GOING GOFF IN THE SCORING COLUMN 🕥



After enjoying a career day in the team's opening win over the Indianapolis Colts to start the 2017 season, QB Jared Goff established a then career-high in passing yards (311), QB rating (146.8) and passing touchdowns (4) in a rain-soaked win over the New York Giants in the team's Week 9 win. A week later in the team's first game back in L.A. in over a month away, Goff posted a new career-high 355 yards passing.

Goff was one of only four quarterbacks to pass for over 300 yards with four passing touchdowns a season ago in the team's 51-17

win over the New York Giants.

In his first road start of his sophomore campaign, a Thursday Night game at San Francisco, the Cal product had his most efficient day in the NFL, completing 22-of-28 passing attempts (79 percent) for 292 yards, three touchdowns and no interceptions with a 145.8 QB rating, earning his first road victory. It was Goff's second three-touchdown game, both games came on the road in his first road start of each of his first two seasons.

Rams QB Jared Goff threw three touchdowns in the first half of his first-career road start as a rookie in a Week 12 matchup with the New Orleans Saints in 2016, becoming the third rookie to throw three touchdowns in their first-career road start over the past 20 years.

Jared Goff Touchdown Passes

Jaleu Goli Touchuowii Fasses		
Play	Date/Opponent	
24-yard pass to WR Tavon Austin	11/27/16/NO	
6-yard pass to WR Kenny Britt	11/27/16/NO	
15-yard pass to TE Lance Kendricks	11/27/16/NO	
1-yard pass to WR Kenny Britt	12/4/16/NE	
2-yard pass to TE Tyler Higbee	12/24/16/SF	
18-yard pass to WR Cooper Kupp	9/10/17/IND	
18-yard pass to RB Todd Gurley II	9/17/17/WAS	
7-yard pass to RB Todd Gurley II	9/21/17/SF	
1-yard pass to WR Sammy Watkins	9/21/17/SF	
13-yard pass to WR Sammy Watkins	9/21/17/SF	
7-yard pass to WR Cooper Kupp	10/1/17/DAL	
53-yard pass to RB Todd Gurley II	10/1/17/DAL	
4-yard pass to TE Gerald Everett	10/15/17/JAX	
18-yard pass to WR Cooper Kupp	10/22/17/ARI	
8-yard pass to TE Tyler Higbee	11/5/17/NYG	
52-yard pass to WR Robert Woods	11/5/17/NYG	
67-yard pass to WR Sammy Watkins	11/5/17/NYG	
4-yard pass to WR Robert Woods	11/5/17/NYG	
94-yard pass to WR Robert Woods	11/12/17/HOU	
17-yard pass to WR Sammy Watkins	11/12/17/HOU	
12-yard pass to WR Robert Woods	11/12/17/HOU	
5-yard pass to WR Sammy Watkins	11/26/17/NO	
7-yard pass to WR Josh Reynolds	11/26/17/NO	
1-yard pass to TE Gerald Everett	12/3/17/ARI	
11-yard pass to WR Sammy Watkins	12/3/17/ARI	
6-yard pass to WR Cooper Kupp	12/10/17/PHI	
1-yard pass to WR Sammy Watkins	12/10/17/PHI	
1-yard pass to WR Robert Woods	12/17/17/SEA	
14-yard pass to RB Todd Gurley II	12/17/17/SEA	
3-yard pass to RB Todd Gurley II	12/24/17/TEN	
80-yard pass to RB Todd Gurley II	12/24/17/TEN	
3-yard pass to WR Sammy Watkins	12/24/17/TEN 12/24/17/TEN	
14-yard pass to WR Cooper Kupp	1/6/18/ATL*	
14-yard pass to WR Cooper Kupp *denotes playoff game	1/0/10/ATL	



GAME WRECKERS

The Rams were one-of-four teams in the NFL with three or more players who combined for four touchdown receptions of 50-plus yards in 2017.

5)

The Eagles and Chiefs each had four players with a 50-plus yard touchdown reception, and Kansas City led the league with eight 50-plus yard touchdowns.



WR Robert Woods recorded a 50-plus yard receiving touchdown in back-to-back weeks, including a 94-yard touchdown against the

Houston Texans, marking the third Watkins, Gurley II and Woods longest touchdown reception in franchise history.

Los Angeles Players with 50-plus yard TD Receptions

Player	Date/Opponent	Play
Robert Woods	11/12/17 vs. HOU	94-yard TD reception
Todd Gurley II	12/24/17 at TEN	80-yard TD reception
Sammy Watkins	11/5/17 at NYG	67-yard TD reception
Todd Gurley II	10/1/17 at DAL	53-yard TD reception
Robert Woods	11/5/17 at NYG	52-yard TD reception

Indianapolis Players with 50-plus yard TD Receptions

Player	Date/Opponent	Play
T.Y. Hilton	11/5/17 at HOU	80-yard TD reception
T.Y. Hilton	9/24/17 vs. CLE	61-yard TD reception
Chester Rogers	11/12/17 vs. PIT	61-yard TD reception
Donte Moncrief	11/12/17 vs. PIT	60-yard TD reception

Philadelphia Players with 50-plus yard TD Receptions

Player	Date/Opponent	Play
Nelson Agholor	9/10/17 at WAS	58-yard TD reception
Nelson Agholor	10/8/17 vs. ARI	72-yard TD reception
Mack Hollins	10/23/17 vs. WAS	64-yard TD reception
Torrey Smith	10/8/17 vs. ARI	59-yard TD reception
Alshon Jeffery	10/29/17 vs. SF	53-yard TD reception

Kansas City Players with 50-plus yard TD Receptions

Date/Opponent	Play
9/7/17/ at NE	78-yard TD reception
9/7/17 at NE	75-yard TD reception
10/19/17 at OAK	64-yard TD reception
11/05/17 at DAL	56-yard TD reception
10/19/17 at OAK	63-yard TD reception
10/15/17 vs. PIT	57-yard TD reception
12/3/13 at NYJ	57-yard TD reception
	9/7/17/ at NE 9/7/17 at NE 10/19/17 at OAK 11/05/17 at DAL 10/19/17 at OAK 10/15/17 vs. PIT

SCORING SUMMARIES



The Los Angeles Rams lit up the scoreboard in a variety of different ways in 2017, as they led the league in scoring, finished tied for the third-best scoring differential and outscored opponents by 149 points during the 2017 regular season.

L.A. scored 53 points on its opening drives during the 2017 regular season, which is tied for the thirdhighest total in opening drive points. The Rams scored on 11 of their 16 opening drives, including five touchdowns.

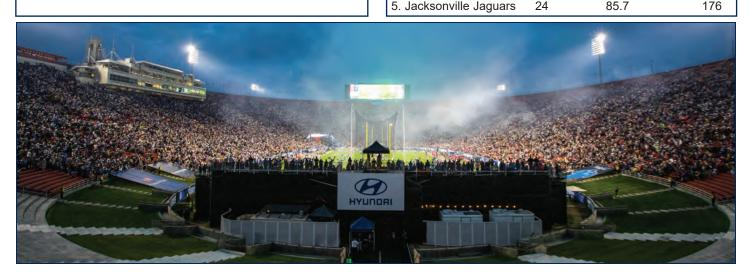
WR Josh Revnolds

The Rams had 188 offensive drives during the 2017 regular season and scored 45 touchdowns and connected on 40 field goals, scoring on 85-of-188 offensive drives (45.2 percent), which is the second-most efficient output in the league during the 2017 campaign trailing only the New England Patriots.

L.A. was also efficient in goal-to-go situations, converting 96.7 percent of their goal-to-go series into points. 33-of-188 offensive drives ended in goal-to-go situations and the Rams scored on 32 of those 33 drives for 198 points, the second-most goal-to-go points in the NFL in 2017.

The Rams were one-of-12 teams that did not have a giveaway in goal-to-go situations during the 2017 regular season.

2017 Scoring Differential		
d Differential		
162		
162		
149		
149		
130		
sessions		
es Points		
54		
54		
53		
53		
47		
ciency		
Eff. G-T-G Pts.		
234		
198		
178		
177		





MOVING THE CHAINS



5)

Rams WR Cooper Kupp was the Rams best third-down receiver last season

Kupp finished the regular season with 23 receptions for 323 yards and four touchdowns on third-down.

Among all receivers in the NFL, Kupp finished tied for the sixthbest receiving yard average on third down (minimum of 20 third down receptions).

Among rookies, Kupp finished second in third down receptions,

first in third down receiving yards and tied for first in touchdown receptions with Pittsburgh's JuJu Smith-Schuster.

As a unit, the Rams finished ninth in the NFL in third down conversions, converting 41.12 percent of third down attempts last season.

Most Third Down Receiving Yards Among Rookies in 2017

	ira Down Rec/Yas	IDS
1. Cooper Kupp, LA	23/323	4
2. JuJu Smith Schuster, PIT	19/315	4
3. Trent Taylor, SF	27/282	2
4. Christian McCaffrey, CAR	20/245	1
5. Evan Engram, NYĞ	19/225	1
- · ·		

Highest Receiving Average on Third Down (Minimum 20 Third Down Receptions)

<u>Rk. Player</u>	Third Down Rec/Yds	Avg.
1. Nelson Agholor, PHI	22/385	17.5
2. Antonio Brown, PIT	25/424	17.0
3. Keenan Allen, LAC	36/552	15.3
4. Julio Jones, ATL	22/334	15.2
5. DeAndre Hopkins, HC	DU 24/349	14.5
6t. Cooper Kupp, LA	23/323	14.0
6t. Devin Funchess, CAI	R 21/294	14.0

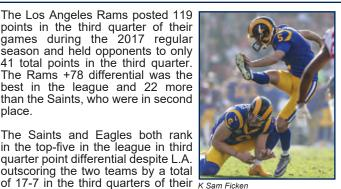
THIRD QUARTER THUMPERS

The Los Angeles Rams posted 119 points in the third quarter of their games during the 2017 regular season and held opponents to only 41 total points in the third quarter. The Rams +78 differential was the best in the league and 22 more than the Saints. who were in second place.

The Saints and Eagles both rank in the top-five in the league in third quarter point differential despite L.A. outscoring the two teams by a total

respective games last season.

5)



Third Quarter Scoring Leaders

Scored	Allowed	Differential
119	41	+78
98	46	+52
96	51	+45
107	63	+44
91	49	+42
	119 98 96 107	119 41 98 46 96 51 107 63

LET'S SCORE SOME MORE

Despite only playing in 14 games in 2017, K Greg Zuerlein still led the league in total points scored during the 2017 regular season with 158 points scored.

RB Todd Gurley II finished 13th in the NFL in 2017 with 114 points scored, the highest total by a nonkicker.

Zuerlein's 158 points a season ago was aided by a 23-point game against the Cowboys in the team's Week 4 road victory. The 23 points scored was the third-best single- K Greg Zuerlein game points total by a kicker in NFL history.



Zuerlein fell two points shy of former RB Marshall Faulk for the second-best single season scoring (160 points in 2000) and five points shy of former K Jeff Wilkins for the highest scoring season by a Ram in franchise history (163 points in 2003) Former Chargers RB LaDainian Tomlinson holds the NFL single season record with 186 points scored in 2006.

NFL Individual Leading Scorers

Total Points
158
156
145
142
142

PRODUCTIVE ROOKIE PASS CATCHERS

The Rams finished the regular season with the third-most receiving yards among rookies. Cooper Kupp (869), Gerald Everett (244) and Josh Reynolds (104) all contributed to a passing attack that finished the season ranked 10th in the NFL. Kupp, Everett and Reynolds combined for 1,217 of L.A.'s 4,023 receiving yards.

The Jacksonville Jaguars lead the league in rookie receiving vards (1,475), and the San Francisco 49ers (1,397) were second.

Most Combined Rookie Receiving Yards in 2017

I				
	1. Jacksonville	2. San Francisco	3. Los Angeles	
	K. Cole (748)	G. Kittle (515)	C. Kupp (869)	
	D. Westbrooks (339)	T. Taylor (430)	G. Everett (244)	
	L. Fournette (302)	K. Bourne (257)	J. Reynolds (104)	
	J. Mickens (77)	M. Brieda (180)	Total: 1,217 Yards	
	L. Pinkard (5)	C. Hikutini`(15)		
	M. McCaffrey (4)	Total: 1,397 (
	Total: 1,475 Yards			



AARON DONALD 2017 NOTES



6

5)

FIRST TIME FOR A RAM

Rams DT Aaron Donald was named the Associated Press Defensive Player of the Year at NFL Honors on Feb. 3, 2018.

Donald is the first player in Rams history to ever earn the distinction of AP Defensive Player of the Year.

This past season, Donald racked up 52 tackles (31 solo), 11.0 sacks for 95 yards, five forced fumbles, one fumble recovery and two passes defensed despite playing in only 14 games. Donald had team highs in sacks (11.0), quarterback hits (27) and forced fumbles (5).



DT Aaron Donald

Donald was named First Team All-Pro for the third-consecutive season and was selected for the Pro Bowl for the fourth-consecutive season. He tied his career-high in sacks this season with 11.0 and set new career highs in sack yardage (95) and forced fumbles (5).

PRESSURE UP THE MIDDLE

Donald was the best interior pass rusher in 2017. Last season, Donald ranked first in sacks (11.0) and sack yardage (95) among interior pass rushers.

He is the first defensive tackle since Cincinnati's Geno Atkins (11.0) and Carolina's Kawann Short (11.0) in 2015 to post 10-plus sacks in a single season. Since entering the league in 2014, Donald and Atkins are the only defensive tackles to post 10-plus sacks in multiple seasons.

Donald led the Rams in sacks and finished tied for 11th in the league despite missing two games.

Most Sacks Among Interior Defensive Linemen in 2017

Player, Team	Sacks
1. Aaron Donald, LA	11.0
2. Geno Atkins, CIN	9.0
3. Malik Jackson, JAC	8.0
4. Kawann Short, CAR	7.5
5. David Irving, DAL	7.0

A FORCE TO BE RECKONED WITH

Not only did Donald sack opposing quarterbacks in 2017, but he also forced a career-high five fumbles.

Donald was tied for second in the NFL in forced fumbles with Tampa Bay LB Lavonte David and led all interior defensive linemen.

In the first four years of his NFL career, the Pitt product has amassed 39.0 sacks, 72 TFL and nine forced fumbles. His 39 sacks are the ninth-most in the NFL over the last four seasons and the most amongst all defensive tackles since he entered the league in 2014.

Most Forced Fumbles in 2017

Player, Team 1. DE Yannick Ngakoue, JAC	FF
1. DE Yannick Ngakoue, JAC	6
2t. DT Aaron Donald, LA	5
2t. LB Lavonte David, TB	5
4. 9 Players Tied	4

DOMINANT DEFENSIVE TACKLES

Rams DT Aaron Donald became only the seventh defensive tackle in NFL history to earn the honor of Associated Press Defensive Player of the Year since the award was started in 1971.

Donald joins a list that includes Hall of Famers Warren Sapp, Cortez Kennedy, Joe Green and Alan Page. He is also the first defensive tackle to win the award since Sapp in 1999.

Donald is the only player on this list to post 10-plus sacks and five-plus forced fumbles in a single season

DTs who have won AP Defensive Player of the Year

Player, Leam	<u>Year(s) won AP Award</u>
Aaron Donald, LA	2017
Warren Sapp, TB+	1999
Dana Stubblefield, SF	1997
Cortez Kennedy, SEA+	1992
Keith Millard, MIN	1989
Joe Greene, PIT+	1974 & 1972
Alan Page, MIN+	1971
+ Member of the Pro Football Hall of F	ame

DRIVE KILLER



Rams DT Aaron Donald tied his career high in sacks with 11.0 in 2017. However, Donald set a new career high in sack yardage (95) shattering his previous career high of 68 yards in 2014.

Donald's sacks during the 2017 season were game changing. Three of his 11 sacks this season were for losses of 10-plus yards. Donald also set an NFL record for most sack yardage generated in a single game by an interior defensive linemen when he posted three sacks for 37 yards against Seattle in Week 15. That is the 11th most in a game in NFL history since sacks became an official statistic in 1982.

DT Aaron Donald sacks Seattle QB Russell Wilson in Week 15

He finished the season ranked fourth in the NFL in sack yardage, despite finishing 11th in sacks. He also posted the sixth-highest sack yardage output among defensive tackles in a single season since sacks became an official statistic in 1982.

Highest	Amount	of Sack	Vardage	Generated in 2017	
Ingrieat	Amount	UI Gack	raruage		

Player, Team	Sacks/Yards
1. DE Demarcus Lawrence, DAL	14.5/160.0
2. DE Chandler Jones, ARI	17.0/113.0
3. DE Calais Campbell, JAC	14.5/96.0
4. DT Aaron Donald, LA	11.0/95.0
5. DE Cameron Jordan, NO	13.0/93.5
,	

Highest Amount of Sack Yardage Generated by DTs in NFL History (Since 1982)

Player, Team	Season	Sacks/Yards		
1. Warren Sapp, TB	2000	16.5/130.0		
2. Trevor Pryce, BAL	2006	13.0/113.5		
3. La'Roi Glover, NO	2000	17.0/112.0		
4. John Randle, MIN	1997	15.5/105.0		
5. Dana Stubblefield, SF	1997	15.0/99.0		
6. Aaron Donald, LA	2017	11.0/95.0		
7. Warren Sapp, TB	1999	12.5/94.5		
8. Kawann Short, CAR	2015	11.0/91.0		
9. Cortez Kennedy, SEA	1992	14.0/90.5		
10. Geno Atkins, CIN	2012	12.5/90.0		

RAMS DEFENSIVE NOTES



TAKE IT AWAY AND MAKE 'EM PAY 5)

Not only did the Rams take the ball away, they made their opponents pay for turning the ball over. L.A. finished the 2017 regular season ranked fifth in the league in total takeaways with 28.

The Rams scored 126 points off of turnovers, the second-best total created by the defensive unit. 26.4 percent of the team's points last season came following a takeaway, which was the fourth-highest percentage in the NFL.

Following the team's Bye Week, the Rams went +6 in turnover differential, S Lamarcus Joyner which was tied for the eighth-best in the NFL last season.

Total Takeaways			
Team	Total Takeaways		
1. Baltimore Ravens	34		
2. Jacksonville Jaguars	33		
3. Detroit Lions	32		
3. Philadelphia Eagles	31		
5. Los Angeles Rams	28		
Most Points off Takeaways	in 2017		
	in 2017 <u>nts Off Takeaways</u>		
Team Poir 1. Jacksonville Jaguars 2. Los Angeles Rams	nts Off Takeaways		
Team Poir 1. Jacksonville Jaguars Poir	nts Off Takeaways 137		
Team Poir 1. Jacksonville Jaguars 2. Los Angeles Rams	nts Off Takeaways 137 126		

ON THE MARK



LB Mark Barron recorded 135-plus tackles in back-to-back seasons in 2015-2016 and tallied 108 tackles in 2017 despite missing the three games during the regular season.

Barron finished second on the team during the 2017 regular season with 108 total tackles, including 80 solo stops which is the most on the team.

Barron tied for the most interceptions on the team with three interceptions last season. The former first-rounder has returned his three interceptions for 29 yards.

LB Mark Barron

In the team's Week 4 win at Dallas,

the Alabama product posted his first interception of the season, intercepting QB Dak Prescott. Barron led the team in back-to-back weeks with 18 tackles against the Seahawks and 14 against the Jaguars.

Barron started all 16 contests of the 2016 campaign and finished second on the team with 147 tackles. He led or tied for the most tackles on the team in eight of the Rams' 2016 contests.

In the team's 2015 Week 7 win over Cleveland, Barron recorded a career-high 19 tackles, which is the most by any Ram in a game since 2001, and was close to matching it against the New Orleans Saints in the 2016 Week 12 match-up, finishing with 18 tackles.

In his career, Barron has recorded 41 TFL, 8.0 sacks, eight interceptions, forced four fumbles and added three fumble recoveries in 91 professional games as both a safety and a linebacker.

COUNT IT ALL FOR LOSS

Both against the run and the pass, the Rams defense was among the NFL's best over the past three seasons when it came to making plays behind the line of scrimmage.

Since the start of the 2015 season, the L.A. Rams rank third in the league in opponents' negative plays, preventing 336 of the opponents plays from even reaching the line of scrimmage.

The Rams forced 91 negative plays during the 2017 regular season. The Cleveland Browns lead the league in total negative plays with 138 plays made behind their opponents' line of scrimmage.



DT Aaron Donald

The Rams defense forced 113 negative plays by opposing offenses in 2016, the third-most in the NFL this past season.

The Rams finished the 2015 season with a league-best 132 negative plays, which included 82 negative rushes and 50 negative passing plays by their opponents.

2015-Present NFL Leaders, Opponent Negative Plays

Team	<u>Plays</u>
1. Arizona Cardinals	343
2. Jacksonville Jaguars	341
3. Los Angeles Rams	336
4t. Miami Dolphins	331
4t. Philadelphia Eagles	331

BROCKERS BRINGING IT

DT Michael Brockers started the 2017 with a seven-tackle performance against the Colts, the most on the team in Week 1.

During the 2017 regular season, Brockers led the Rams defensive line with 65 total tackles, the fifth-most on the team. The LSU product also added eight TFL, 4.5 sacks, eight QB hits and four PDs in 2017.

Since entering the league as a firstround pick in 2012, Brockers has started 88-of-90 games played. Brockers is one of three defensive linemen this season to have multiple PDs in one game. No defensive lineman had multiple PDs until Week 4.



DT Michael Brockers

In 2016, he recorded the second-most tackles on the team by an interior defensive lineman (58) during the 2016 season. His 58 total tackles ranked eighth on the team a season ago. In 2016, the LSU product tallied seven quarterback pressures and four quarterback hits despite missing two games in the middle of the season.

Brockers finished the 2015 season with career highs in tackles (74) and tackles for loss (12). His tackle for loss total tied for third àmong all Rams.

Brockers has posted 36 TFL, 39 QB hits, 19.0 sacks, seven PDs, forced two fumbles and recovered one fumble appearing in 89 games with 89 starts in his first six seasons in the National Football League.



RAMS DEFENSIVE NOTES



FORCING FUMBLES



5)

Defensive Coordinator Wade Phillips continues to build defenses predicated on forcing turnovers. The Rams defense forced 17 fumbles during Phillips' first season as defensive coordinator. The 17 forced fumbles were tied for the most in the league a season ago with the Jacksonville Jaguars.

Phillips' Broncos defensive unit forced 34 fumbles in his two seasons as coordinator, tied for the fourth-best total in those two seasons.

Rams defenders forcing a fumble

As a team, the Rams have forced 90 fumbles since 2012. The 90 forced fumbles is the third-best total in the NFL during that span.

Team Forced Fumble Totals 2012-Present		
Player	Forced Fumbles	
It. New England Patriots	95	
1t. Carolina Panthers	95	
3. Los Angeles Rams	90	
4. Denver Broncos	89	
5t. Tampa Bay/Washington	86	

TALKING TACKLES FOR LOSS



DT Aaron Donald

Rams DT Aaron Donald has used an explosive first step to make a living in opponents' backfields since entering the league in 2014.

Since the start of the 2014 season, Donald leads the league in tackles for loss, tallying 72 in 62 games played, including 15 TFL in 14 games during the 2017 season.

The 15 TFL is tied for the ninth-most this season and the most by an interior defensive lineman.

Donald recorded a career-high 22 tackles for loss in his second season in the NFL in 2015.

2014-Present NFL Leaders - Most Tackles for Loss

Player	TFL
1. Aaron Donald, LA	72
2. Khalil Mack, OAK	68
3. J.J. Watt, HOU	62
4t. Michael Bennett, SEA	60
4t. Ryan Kerrigan, WAS	60



RAMS SPECIAL TEAMS NOTES



5)

KICKING WITH EFFICIENCY

Rams K Greg Zuerlein had one of the best years of his career and posted some of the best numbers among kickers before being placed on injured reserve, ending his 2017 campaign.

Zuerlein finished tied for third in the NFL with a 95.0 percent conversion rate. Out of his 40 field goal attempts he only missed two, one Week 5 against Seattle, the other was an attempt at a career-long 63-yard field goal as time expired in the first half of a



Week 12 game against the New K Greg Zuerlein vs. Houston Orleans Saints.

Highest Field Goal Percentage in 2017

Player	FGM/FGA	FG%
1. Graham Gano, CAR	29/30	96.7
2. Robbie Gould, SF	39/41	95.1
3t. Greg Zuerlein, LA	38/40	95.0
3t. Josh Lambo, JAX	19/20	95.0
5. Stephen Gostkowski, NE	37/40	92.5

A LEG UP IN THE SCORING COLUMN 6))

Against Buffalo in the Rams' 2016 Week 5 contest, K Greg Zuerlein made his 100th career field goal. He now has connected on 150 field goals and 187 PATs in his five-year NFL career.

Against the Cowboys in the 2017 Week 4 contest, Zuerlein booted the Rams to their third win of the season, accounting for 23 of the team's 35 points, connecting on 7-of-7 field goal attempts and 2-of-2 PATs. The seven made field goals established a franchise record for single-game field goals and his 23 points is the second-highest total for a Ram in a single game. Zuerlein ties Billy Cundiff



for the third-most points by a kicker in a single game in NFL history, falling three points short of Rob Bironas' 26-point effort on 10/21/07. On the season, Zuerlein was 36-of-38 on field goal attempts and 35-of-36 on PATs.

Zuerlein's 97.4 percent PAT success rate is the fourth-highest percentage in franchise history. Zuerlein is the only kicker in franchise history that has kicked PATs from the 2-yard line and the 15-yard line.

In his career, Zuerlein has scored 637 points and connected on 150-of-181 FG attempts and 187-of-192 PATs.

Zuerlein ranks third in franchise history with 637 career points, and posted a personal-best 158 points, which was the most points by anyone during the 2017 regular season.

SPECIAL. SPECIAL TEAMS

The Rams were one-of-five teams in the NFL to block a punt during the 2017 season and they are the only team with multiple blocked punts, marking the 12th season in which a Rams team has blocked multiple punts in a single season. They are the first team to do so in franchise history since the 2003 Rams.

The 2017 Rams are the first team to block multiple punts and return them for touchdowns since 2014 when the Philadelphia Eagles (three) and Minnesota Vikings (two) achieved the feat. On the season, L.A. blocked three punts, one PAT and one field goal.

Rams LB Cory Littleton was the first player to block multiple punts in a single season since 2014 when Tennessee's Jurrell Casey and Buffalo's Anthony Dixon each had two blocks.



Rams Punt Return Team Celebrates TD at Jacksonville

ELECTRIC PHAROH

After taking over punt return duties for the Rams in Week 5 of last season, Pharoh Cooper proved to be one of the most dynamic all around returners in the league.

The former Gamecock finished second in punt return average in addition to second in kickoff return average and led the league in total return yards.

Cooper has returned 30 punts for 393 yards and a 53-yard long.

2017 Punt Return Average Leaders (1.25 returns/game)

Player	AVQ.
1. Jamal Agnew, DET	15.4
2. Pharoh Cooper, LA	12.5
3. Trevor Davis, GB	12.0
4. Michael Campanaro, BAL	10.8
5. Jaydon Mickens, JAX	10.3



RAMS SPECIAL TEAMS NOTES



GREG THE LEG

5)

5)

Rams K Greg "The Leg" Zuerlein is one of the most prolific long-distance kickers in NFL history.

At Minnesota (11/8/15), he broke his own team record with a 61-yard field goal. In the process, he became just the second kicker in NFL history to make two 60-yard field goals in a career, joining Sebastian Janikowski. Coincidentally, Rams Special Teams Coordinator John Fassel held the same position with the Raiders when Janikowski accomplished his feat.

Zuerlein owns five of the six longest field goals made in Rams history, and his 61-yard kick in Minnesota was the longest in the NFL during the 2015 season.

Zuerlein has been one of the best deep ball kickers in the league since he arrived in 2012. At Washington (9/20/15), Zuerlein made a 52-yard kick. With 24 career kicks from 50 yards or more, Zuerlein ranks second in team history in field goals of 50 yards or more. He passed Josh Brown last season to move into second on the Rams all-time scoring list. He's tied for the thirdmost 50-yard field goals in the NFL since 2012.

Most FG made from 50 yards or more, Rams History

Player	Years	FG Made
Jeff Wilkins	1997-07	26
Greg Zuerlein	2012-present	24
Josh Brown	2008-11	15
Tony Zendejas	1991-94	8
Mike Lansford	1982-90	4

QUICK STRIKE SCORE

WR Pharoh Cooper recorded the first kickoff returned for a touchdown for the Rams since the 2006 season when he took the opening kickoff against the Jaguars 103 yards for the score.

Cooper led the NFL in kickoff return average (27.4) among those with at least 1.25 returns per game during the 2017 regular season.

The South Carolina product was the best overall returner in the NFL last season. Cooper led the league in total return yards with 1,331 and second in kickoff return yards with 932. He is also second in punt return average returning each punt an average 12.5 yards.

WR Pharoh Coope

Cooper was named to his first-career Pro Bowl as a returner.

2017 Kickoff Return Average Leaders (1.25 returns/game)

Player	Avg.
1. Pharoh Cooper, LA	27.4
2. Tyler Lockett, SÉA	25.6
3. Ryan Switzer, DAL	25.0
4. Dion Lewis, NE	24.8
4. Akeem Hunt, KC	24.4
Most Overall Return Yards in 2017 (PR an	d KOR)
Player	Yards
Player 1. Pharoh Cooper, LA	
1. Pharoh Cooper, LA	<u> Yards</u>
	<u>Ýards</u> 1,331
1. Pharoh Cooper, LA 2. Tyler Lockett, SEA	<u>Ýards</u> 1,331 1,186
1. Pharoh Cooper, LA 2. Tyler Lockett, SEA 3. Andre Roberts, ATL	<u>Ýards</u> 1,331 1,186 1,061

JOHNNY ON THE SPOT

Johnny Hekker posted the third-best net average in NFL history with a 44.3 net average during the 2017 regular season, the second-best average of Hekker's career. Tennessee punter Brett Kern led the league in 2017 with a 44.6 yard net average.

Hekker enjoyed a record-breaking 2016 season, recording the most punts downed inside opponents' 20-yard line in NFL history. Additionally, Hekker broke his own NFL single-season net punting average record (46.0).

Hekker booted a then career-long 75-yard punt against the Carolina Panthers in the Rams' 2016 Week 9 contest, and bested himself a week later with a 78-yarder against the New York Jets.

The Oregon State product finished the 2016 season with 98 punts, a 47.8 yard gross punting average, 51 punts inside opponents 20-yard line with only one touchback. As a unit, the Rams punt coverage team limited opponents to 152 return yards on 35 attempts and limited opponents to a league-best 4.3-yard average. With the outstanding coverage unit and directional punting, Hekker posted a 46.0-yard net average on the season, the best in NFL history.

Hekker led the NFL in 2015 in net average (43.7), gross average (47.9) and punts downed inside the opponents' 20 yard-line (41). Since the NFL began tracking punts inside 20 yard-line in 1976 Hekker is the first player to lead the league in gross, net and punts placed inside the 20-yard line in the same season.

Highest Net Punting Average	ge in a Sea	ason (Since 1976)
Player	Punts	Net Avg
1. Johnny Hekker, LA - 2016	98	46.0
2. Brett Kern, TEN - 2017	75	44.6
3. Johnny Hekker - LA - 2017	65	44.3
4t. Johnny Hekker, LA- 2013	78	44.2
4t. Sam Martin, DET - 2016	62	44.2
5. Andy Lee, SF - 2011	78	44.0

PINNING THEM DEEP

5



P Johnnv Hekker

P Johnny Hekker pinned 46.15 percent of his punts in 2017 inside the 20-yard line, the third-best mark in the NFL

Of Hekker's 65 punts, he pinned 30 inside the 20-yard line with only four touchbacks.

Opponents only posted 152 punt return yards against the Rams last season, the fifth-fewest yards in the NFL a season ado.

Last season, Hekker punted 65 times covering 3,113 yards for a 47.9-yard average and a net average of 44.3 yards, which is the second-best net average in the league during the 2017 season.

Hekker's 65 punts finished tied for the 25th-most last season

among punters that appeared in every game.

Percentage of Punts Inside Opponents' 20-yard line (Minimum of 30 punts)

Player	120/P	l20%
1. Chris Jones, DAL	34/66	51.52
2. Sam Koch, BAL	40/84	47.62
3. Johnny Hekker, LA	30/65	46.15
4. Dustin Colquitt, KC	29/65	44.62
5. Thomas Morstead, NO	26/60	43.33

RAMS SPECIAL TEAMS NOTES



5

FLIPPING FIELDS

P Johnny Hekker continues to be not only one of the most accurate punters in the NFL, but has developed into a complete special teams weapon at flipping the field.

Hekker became the first punter in the NFL to record a 75-plus yard punt in back-to-back games since Patriots' P Luke Prestridge in 1984.

The Oregon State product established a career-long 75-yard punt in the team's 2016 Week 9 contest against the Carolina Panthers, a record that stuck for a week before he booted a 78-yarder against the New York Jets in the Rams' Week 10 contest. On the season, Hekker had three punts over 75 yards.



P Johnny Hekker

There were only nine 70-plus yard punts during the 2016 NFL campaign, Hekker and Jaguars' Brad Norton each had a 78-yarder to their name. There had not been one 70-yard punt through the first three weeks of the 2017 season.

Hekker's 46.0-yard net average led the league in 2016, and ranks first in NFL history for a single season. Previously, the 16-game record was 44.2, a record Hekker himself set in 2013.

Since the NFL went to a 16-game season in 1978, the lowest opponent punt return average, with a minimum of 25 returns, is 2.6 yards, set by the Rams in 2013. The 2016 version of the Rams saw its opponents return 35 punts for just a 4.3 yards per return average.

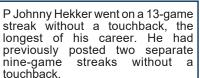
Longest Punts Since 2012

Distance
84
79
79
79
78
78



Rams Special Teams Coordinator John Fassel

ONE 'HEK' OF A RECORD



In the team's 2016 Week 16 game against the San Francisco 49ers, Hekker recorded four punts inside the 20-yard line, moving him in to sole possession of the single-season record with 51 punts downed inside opponents' 20-yard line. The punts downed inside the 20 aided his 46.0 net yard average, the best in league history.


The record was previously held by

P Johnny Hekker

Arizona punter Dave Zastudil, who amassed 46 punts inside opponents territory during the 2012 season. Zastudil needed 112 punting attempts to reach the record and also recorded eight touchbacks. Hekker reached 51 punts inside the 20 with 98 punting attempts and only committed one touchback during the 2016 season. Hekker punted a careerhigh 98 times in 2016.

Single Season Punts Inside the 20 Record Player Punts Inside 20

Flayer	Funts	Inside ZU
1. Johnny Hekker, LA - 2016	98	51
2. Dave Zastudil, ARI - 2012	112	46
3. Dustin Colquitt, KC - 2012	83	45



SHORT CHANGED RETURN

The Rams special teams units have flourished since Special Teams Coordinator John Fassel took over prior to the 2012 season. During the 2017 regular season, the Rams opponents have averaged 6.1 yards per return, the ninth-best mark in the league, while P Johnny Hekker's 44.3 net yard average was the second-best total last season.

Hekker and the Rams coverage units have backed opponents up deep in their own territory and limited opponents to average just 6.4 yards per punt return, which is the lowest average in the NFL since the start of the 2012 season.

LS Jake McQuaide

2012-Present Team Punting Leaders	Avg. Opp. Return
1. Los Angeles Rams	6.4
2. New England Patriots	7.2
3t. Green Bay Packers	7.3
3t. Kansas City Chiefs	7.4
3t. San Francisco 49ers	7.4
6. Minnesota Vikings	7.6
2017 Team Punting Leaders	Avg. Opp. Return
1t. San Francisco 49ers	4.2
1t. Dallas Cowboys	4.2
1t. Indianapolis Colts	4.2
4. New England Patriots	4.6
5. Buffalo Bills	5.5
6t. Green Bay Packers	5.7
6t. Tampa Bay Buccaneers	5.7
8. Carolina Panthers	5.9
9. Los Angeles Rams	6.1

RAMS 2018 PRESEASON STATS



Won 2, Los	t 1								Rushing J.Kelly	No. 46	Yds 197	Avg 4.3	Long 40	TD 3
8/9		L	3	3-7	at Ba	ltimore	Ravens		J.Davis	7	41	5.9	17	0
8/18		Ŵ		9-15		akland			N.Holley	16	38	2.4	13	Õ
8/26		Ŵ		1-20		ouston			M.Brown	16	34	2.1	6	Õ
									B.Allen	6	12	2.0	10	Õ
			R	ams		Op	ponent		Rams	91	322	3.5	40	3
Total First	Downs		42	2		53	•		Opponents	74	338	4.6	36	3
Rushing			10	6		16								
Passing			20	0		26			Receiving	No.	Yds	Avg	Long	TD
Penalty			6			11			F.Brown	9	59	6.6	10	0
3rd Down: N	/lade/A	tt	1	7/46		7/3	3		K.Hodge	7	93	13.3	47	1
3rd Down P	ct.		3	7.0%		21.	2%		P.Cooper	6	25	4.2	13	1
4th Down: N	/lade/A	tt	1/	3		3/4			J.Kelly	6	18	3.0	12	0
4th Down P	ct.		3	3.3%		75.	0%		S.Mitchell	4	29	7.3	22	0
Possession	ו Avg.		32	2:43		27:	17		T.Hemingway	4	10	2.5	6	0
Total Net Ya	ards		6	33		912	2		J.Natson	3	25	8.3	11	0
Avg. Per Ga	ame		2	11.0		304	1.0		J.Mundt	3	17	5.7	8	0
Total Plays			18	83		176	6		H.Krieger-Coble	2	45	22.5	35	0
Avg. Per Pla				.5		5.2			M.Thomas	2	21	10.5	17	0
Net Yards F	Rushin	g		22		338			C.McElroy	1	11	11.0	11	0
Avg. Per Ga				07.3		112	2.7		K.Thompson	1	8	8.0	8	0
Total Rushe			9			74			J.Reynolds	1	6	6.0	6	0
Net Yards F		g		11		574			M.Brown	1	5	5.0	5	0
Avg. Per Ga				03.7		191			Rams	50	372	7.4	47	2
Sacked/Yar				61		9/5			Opponents	53	632	11.9	43	5
Gross Yards			-	72		632			•					
Attempts/Co		ons		5/50		93/			Interceptions	No.	Yds	Avg	Long	TD
Completion				8.8%		57.	0%		S.Shields	1	13	13.0	13	0
Had Interce			3	0/40 E		2	44.0		L.Joyner	1	0	0.0	0	0
Punts/Aver				9/40.5 7.8		38.	44.6		Rams	2 3	13	6.5	13	0
Net Punting Penalties/Y			-	6/226			186		Opponents	3	36	12.0	15	0
Fumbles/B		•	3			3/2			Punting N	o Yds	A.v.a	Net TB	In L	a D
Touchdowr		L	5			8			J.Hekker 13		Avg 41.9	38.8 2		Lg B
Rushing	15		3			3			S.Ficken 6	224	37.3	35.7 0		48 0
Passing			2			5			Rams 19		40.5	37.8 2		58 O
Returns			Ō			0			Opponents 14		44.6	38.1 0		58 0
Score By P	eriods			Q2	Q3	Q4	ОТ	Pts	Punt Returns	Ret		′ds Avg	Long	TD
Rams		7		20	10	10	0	47	J.Natson	7		2 11.7	29	0
Opponents		2	4	13	9	22	0	68	P.Cooper	1	2 9		9	0
									Rams	7		2 11.7	29	0
Scoring	TD	Ru	Pa	Rt	PAT	FG	2Pt	Pts	Opponents	3	4 0	0.0	0	0
J.Kelly	3	3	0	0	0/0	0/0	0	18						
G.Zuerlein	0	0	0	0	3/3	2/3	0	9	Kickoff Returns		Yds	Avg	Long	TD
S.Ficken	0	0	0	0	2/2	2/2	0	8	J.Natson	10	233	23.3	27	0
P.Cooper	1	0	1	0	0/0	0/0	0	6	Rams	10	233	23.3	27	0
K.Hodge	1	0	1	0	0/0	0/0	0	6	Opponents	3	95	31.7	45	0
Rams	5	3	2	0	5/5	4/5	0	47						
Opponents	8	3	5	0	5/5	5/9	0	68	Field Goals	1-19	20-29		40-49	50+
		Dem	0/0	0	ant- C	10			G.Zuerlein	0/0	1/1	0/0	1/2	0/0
2-Pt. Conve							0 NA NA	$r_{\rm nbv} = 1.0$	S.Ficken	0/0	0/0	2/2	0/0	0/0
Sacks: E.W									Rams Opponents	0/0	1/1 1/2	2/ 2 1/ 1	1/ 2 3/ 3	0/0

2-Pt. Conversions: Rams 0/0, Opponents: 0/3 Sacks: E.Westbrooks 3.0, M.Martin 1.0, E.Price 1.0, M.Murphy 1.0, J.Franklin 1.0, J.Lawler 1.0, M.Longacre 1.0. **Team: 9.0, Opponents: 7.0**

Fumbles Lost: B. Allen 1, Total: 1

0/0

Opponents

Opponent Fumble Recoveries: R.Wilson 1, B.Hager 1 Total: 2

1/ 2

1/1

0/0 1/ 2 3/ 3

0/3

Rams	Att	Cmp	Yds	Cmp%	Yds/Att	TD	TD%	Int	Int%	Long	Sack /Lost	Rating
	39	26	204	66.7%	5.2	1	2.6%	1	2.6%	35	4/47	77.3
	46	24	168	52.2%	3.7	1	2.2%	2	4.3%	47	3/14	49.9
	85	50	372	58.8%	4.4	2	2.4%	3	3.5%	47	7/61	62.5
	93	53	632	57.0%	6.8	5	5.4%	2	2.2%	43	9/58	86.8

RAMS 2017 REGULAR SEASON STATS



Won 11, Lost 5 9/10 W 9/17 L 9/21 (Thur.) W 10/1 W 10/15 W 10/15 W 10/15 W 11/12 W 11/12 W 11/26 W 12/3 W	27-20 vs 41-39 at 35-30 at 16-10 vs 27-17 at 33-0 vs 51-17 at 33-7 vs 24-7 at 26-20 vs	s. Indianpolis Colts s. Washington Redskins San Francisco 49ers t Dallas Cowboys s. Seattle Seahawks Jacksonville Jaguars s. Arizona Cardinals (Lot New York Giants s. Houston Texans t Minnesota Vikings s. New Orleans Saints f Arizona Cardinals		Rushing T.Gurley II T.Austin M.Brown J.Goff L.Dunbar G.Everett R.Woods P.Cooper J.Davis S.Mannion Rams Opponents	No. 279 59 63 28 11 2 1 2 4 54 417	Yds 1,305 270 246 51 13 12 6 1 -2 1,953 1,959	Avg 4.7 4.6 3.9 1.8 4.6 13.0 6.0 6.0 6.0 1.0 -0.2 4.3 4.7	Long 57t 27t 20 22 12 13 8 6 1 3 57t 75t	TD 13 1 1 0 0 0 0 17 15
12/3 W 12/10 L 12/17 W 12/24 W 12/31 L	43-35 vs 42-9 at 27-23 at	S. Philadelphia Eagles Seattle Seahawks Tennessee Titans S. San Francisco 49ers Opponent		Receiving T.Gurley II C.Kupp R.Woods S.Watkins T.Higbee	No. 64 62 56 39 25 16	Yds 788 869 781 593 295	Avg 12.3 14.0 13.9 15.2 11.8	Long 80t 64 94t 67t 38	TD 6 5 5 8
Total First Downs Rushing Passing Penalty 3rd Down: Made/Att 3rd Down Pct. 4th Down: Made/Att 4th Down Pct. Possession Avg. Total Net Yards Avg. Per Game	311 97 185 29 88/214 41.1% 5/12 41.7% 30:06 5,784 361.5	300 86 181 33 86/227 37.9% 9/15 60.0% 29:54 5,434 339.6		G.Everett T.Austin J.Reynolds P.Cooper M.Brown D.Carrier M.Thomas L.Dunbar Rams Opponents	16 13 11 11 9 8 5 1 320 324	244 47 104 84 53 71 93 1 4,023 3,799	15.3 3.6 9.5 7.6 5.9 8.9 18.6 1.0 12.6 11.7	69 13 28 26 16 17 50 1 94t 65t	TD 65581201 201 0000 28 21
Avg. Per Plays Avg. Per Play Net Yards Rushing Avg. Per Game Total Rushes Net Yards Passing Avg. Per Game Sacked/Yards Lost Gross Yards Attempts/Completions Completion Pct. Had Intercepted Punts/Average Net Punting Avg. Penalties/Yards	1,000 5.8 1,953 122.1 454 3,831 239.4 28/192 4,023 518/320 61.8% 7 65/47.9 44.3 107/922	1,020 5.3 1,959 122.4 417 3,475 217.2 48/324 3,799 555/324 58.4% 18 80/44.5 37.3 102/808		Interceptions L.Joyner M.Barron N.Robey K.Peterson T.Johnson J.Johnson A.Ogletree B.Countess C.Littleton C.Davis K.Webster Rams Opponents	No. 3 2 2 1 1 1 1 1 1 1 8 7	Yds 104 29 56 42 39 69 41 19 2 0 0 401 80	Avg 34.7 9.7 28.0 21.0 19.5 69.0 41.0 19.0 2.0 0.0 0.0 22.3 11.4	Long 46 15 31 38 39t 69 41t 19 2 0 0 69 39	TD 1 0 0 1 0 1 0 0 0 0 3 0
Fumbles/Ball Lost Touchdowns Rushing Passing Returns	29/14 51 17 28 6	23/10 38 15 21 2		PuntingNoJ.Hekker65Rams65Opponents80	Yds 3,113 3,113 3,113 3,561	AvgNe47.944.47.944.44.537.	3 4 3 4	ln Lg 30 70 30 70 22 67	0 3
Score By Periods Q' Rams 11 Opponents 71 Scoring TD	9 161 11	1 100 0 33	Pts 78 29 Pts	Punt Returns P.Cooper T.Austin T.Johnson C.Kupp Rams	32 8 12 1 1 0	53	Avg 12.5 4.4 6.0 0 10.2	Long 53 12 6 0 53	TD 0 0 0 0
G.Zuerlein 0 0 T.Gurley 19 13 S.Watkins 8 0 R.Woods 5 0 C.Kupp 5 0 M.Brown 2 1 G.Everett 2 0 S.Ficken 0 0 B.Countess 1 0 J.Goff 1 1	0 0 44/ 6 0 0/ 5 0 0/ 5 0 0/ 5 0 0/ 0 1 0/ 2 0 0/ 0 0 4/ 0 0 4/ 0 0 0/	'46 38/40 0 1 '0 0/0 0 1 '0 0/0 0 1 '0 0/0 0 1 '0 0/0 0 1 '0 0/0 0 1 '0 0/0 0 1 '0 0/0 0 1 '0 0/0 0 1 '0 0/0 0 1 '0 0/0 0 1	58 14 48 30 30 12 12 10 6 6	Kains Opponents Kickoff Returns P.Cooper D.Carrier M.Thomas T.Austin M.Longacre Rams Opponents	25 1	2 152 Yds 932 41 15 13 0 1,001 520	6.1 Avg 27.4 13.7 15.0 13.0 0.0 25.0 22.6	18 Long 103t 14 15 13 0 103t 57	0 TD 1 0 0 0 0 1 0
T.Higbee 1 0 P.Cooper 1 0 L.Dunbar 1 1 L.Joyner 1 0 T.Austin 1 1 A.Ogletree 1 0 T.Johnson 1 0	$ \begin{array}{cccccccccccccccccccccccccccccccccccc$	(0 0/0 0 (0 0/0 0 (0 0/0 0 (0 0/0 0 (0 0/0 0 (0 0/0 0	6 6 6 6 6 6 6 6	Field Goals G.Zuerlein S.Ficken Rams Opponents	1-19 1/ 1 0/ 0 1/ 1 0/ 0	20-29 8/ 8 2/ 2 10/ 10 6/ 6	30-39 11/ 12 0/ 1 11/ 13 7/ 11	40-49 12/ 12	50+ 6/ 7 0/ 0 6/ 7 3/ 6
J.Reynolds 1 0 M.Fox 0 0 Rams 51 17	1 0 0/ 0 0 0/ 28 6 48/ 21 2 32/	/0 0/0 0 /0 0/0 0 / 51 40/43 0 4	6 2 78 29	Fumbles Lost: T.A R.Woods 1, P.Coc	oper 1, G.E	verett 1, C.Ku	pp 1 Total:	14	n 1
Opponents 38 15 2-Pt. Conversions: Rams Sacks: A.Donald 11.0. R.			23	Opponent Fumble N.Robey 1, A.Ogle 1, M.Fox 1 Total:	etree 1, A.D				

2-Pt. Conversions: Rams 0/0, Opponents: 0/3 Sacks: A.Donald 11.0, R.Quinn 8.5, M.Longacre 5.5, C.Barwin 5.0, M.Brockers 4.5, E.Westbrooks 4.0, M.Fox 2.5, S.Ebukam 2.0, A.Ogletree 2.0, T.Walker 1.0, C.Littleton 1.0, M.Barron 1.0 **Team: 48.0, Opponents: 27.0**

Passing	Att	Cmp	Yds	Cmp%	Yds/Att	TD	TD%	Int	Int%	Long	Sack /Lost	Rating
J.Goff	477	296	3,804	62.1%	8.0	28	5.9%	7	1.5%	94t	25/172	100.5
S.Mannion	37	22	185	59.5%	5.0	0	0.0%	0	0.0%	50	3/20	72.5
J.Hekker	3	2	34	66.7%	11.3	0	0.0%	0	0.0%	28	0/0	104.8
C.Kupp	1	0	0	0.0%	0.0	0	0.0%	0	0.0%	0	0/0	39.6
Rams	518	320	4,023	61.8%	7.8	28	5.4%	7	1.4%	94t	28/192	98.3
Opponents	555	324	3,799	58.4%	6.8	21	3.8%	18	3.2%	65t	48/324	78.4

Row Labels Tot Tackle SOLO AST TFLs Sack QBHit PBU INT FF FR DTD 52-Ogletree 26-Barron 43-Johnson 22-Johnson 90-Brockers 4.5 20-Joyner 99-Donald 23-Robey 98-Barwin 21-Webster 50-Ebukam 94-Quinn 8.5 58-Littleton 93-Westbrooks 96-Longacre 5.5 95-Walker 38-Davis 97-Fox 2.5 31-Alexander 92-Smart 32-Hill 24-Countess 47-Peterson 54-Hager 41-Christian 27-I. Johnson 36-Hatfield 53-C. Thompson 55-Lynch **Grand Total** 662 395 65 98 18 17 9

RAMS 2017 REGULAR SEASON DEFENSIVE STATS

Based on coaches' film review

2017 REGULAR SEASON SPECIAL TEAMS STATS 🔨

Based on coaches' film review

	Tackles
24-Countess	8
50-Ebukam	8
58-Littleton	7
43-Johnson III	5
41-Christian	4
54-Hager	4
23-Robey-Coleman	4
38-Davis	3
86-Carrier	3
6-Hekker	2
83-Reynolds	2
47-Peterson	2
44-McQuaide	1
32-Hill	1
31-Alexander	1
26-Barron	1
53-Thompson	1
88-Thomas	1
27-I. Johnson	1
53-C. Thompson	1

RAMS 2017 POSTSEASON STATS

Rushing

No.

Yds

Avg



Long

Won 0, Lost 1

1/7/18		L	2	6-13	vs. A	tlanta F	alcons		T.Gurley II M.Brown	14 2	101 14	7.2 7.0	33 11	0
				lams			ponent		Rams Opponents	16 39	115 124	7.2 3.2	33 22	0 1
Total First Do Rushing Passing Penalty 3rd Down: Ma 3rd Down Pct. 4th Down Pct. Possession A Total Net Yary	de/At de/At		2 5 3 1 3 2	2		1/1	.3% 0.0% : 35		Receiving R.Woods C.Kupp T.Gurley II S.Watkins T.Higbee G.Everett Rams Opponents	No. 9 4 1 1 24 21	Yds 142 69 10 23 11 4 259 218	Avg 15.8 8.6 2.5 23.0 11.0 4.0 10.8 10.4	Long 38 15 4 23 11 4 38 52	TD 0 1 0 0 0 0 1 1
Avg. Per Gam Total Plays	е		3	61.0 4		322 72	2.0		Interceptions N/A	No.	Yds	Avg	Long	TD
Avg. Per Play Net Yards Ru Avg. Per Gam Total Rushes Net Yards Par	shing e ssing		1 1 1 2	.6 15 15.0 6 46		4.5 12 4 39 19 8	4 4.0 B		PuntingNJ.Hekker5Rams5Opponents5	o Yds 218 218 218 258	43.6 43.6	NetTB42.8042.8050.20	56	.g B 36 0 36 0 30 0
Avg. Per Gam Sacked/Yards Gross Yards Attempts/Com Completion Po Had Intercepte	Lost pletic		3 2 4	46.0 /13 59 5/24 3.3%		198 3/2 218 30/ 70. 0	20 B		Punt Returns P.Cooper B.Countess Rams Opponents	Ret 4 1 45 25	0 7 0 0 11 4		Long 9 0 53 18	TD 0 0 0 0
Punts/Averac Net Punting A Penalties/Yar Fumbles/Ball	je Avg. ds	t	5 4 5 2	/43.6 2.8 /45 /2		5/5 50. 4/5 0/0	51		Kickoff Returns P.Cooper Rams Opponents	s No. 6 6 3	Yds 120 120 32	Avg 20.0 20.0 10.7	Long 26 26 18	TD 0 0 0
Touchdowns Rushing Passing Returns			1 0 1 0			2 1 1 0			Field Goals S.Ficken Rams Opponents	1-19 0/ 0 0/ 0 0/ 0	20-29 0/ 0 0/ 0 2/ 2	9 30-39 2/ 2 2/ 2 2/ 2 0/ 0	40-49 0/ 0 0/ 0 0/ 0	50+ 0/ 0 0/ 0 2/ 2
Score By Per Rams	iods	Q		Q2 10	Q3 0	Q4 3	OT	Pts 13	Fumbles Lost: E	.Countes	s 1, P.Coop	er 1 Total: 2		
Opponents		6	6	7	6	7	0	26	Opponent Fumb	le Recove	eries: Tota	I: 0		
Scoring S.Ficken C.Kupp Rams Opponents	TD 0 1 1 2	Ru 0 0 0 1	Pa 0 1 1 1	Rt 0 0 0 0	PAT 1/1 0/0 1/1 2/2	FG 2/2 0/0 2/2 4/4	2Pt 0 0 0 0	Pts 7 6 13 26						
2-Pt. Conversi Sacks: R Ouir							M Fox (15						

Sacks: R.Quinn 1.0, M.Brockers 0.5, A.Donald 0.5, M.Fox 0.5, C.Barwin 0.5 **Team: 3.0, Opponents: 3.0**

Passing	Att	Cmp	Yds		Yds/Att	TD	TD%	Int	Int%	Long	Sack /Lost	
J.Goff	45	24	259	53.3%	5.8	1	2.2%	0	0.0%	38	3/13	77.9
Rams	45	24	259	53.3%	5.8	1	2.2%	0	0.0%	38	3/13	77.9
Opponents	30	21	218	70.0%	7.3	1	3.3%	0	0.0%	52	3/20	101.8

LOS ANGELES RAMS PRONUNCIATION



00		
	Austin BLYTHE	
68		,
41	MARQUI Christian	
10	PHAROH Cooper	
64	JAMIL DEMBY	
50	Samson EBUKAM	,
30	Todd GURLEY	
54	Bryce HAGER	
79	Rob HAVENSTEIN	
	TEMARRICK Hemingway	
48	TRAVIN Howard	
71		0
61B	Jeremiah KOLONE	Ka-low-knee
47	······································	
35	AFOLABI LAGUDA	.ah-foe-lobby/la-goo-duh
44	Jake McQUAIDE	Mc-KWAYD
33	Curtis MIKELL	Michael
31	TAUREAN Nixon	TOR-ee-an
45	OGBONNIA OKORONKWO	o-BO-ny-uh/o-kor-RON-kwo
9	LUIS Perez	Lou-EE-s
51	EJUAN Price	Juan
47W	RAMON Richards	ruh-moan
23	NICKELL ROBEY-Coleman	Nick-ELL/Robe-EE
46	TEGRAY Scales	TEE-gray
93	NDAMUKONG SUH	En-dom-ah-ken/Soo
21	AQIB TALIB	UH-keeb/TUH-leeb
63	DARRELL Williams	DARE-uhl
52	RAMIK Wilson	
62	Brian WOMAC	WOW-mack
49	TREVON Young	TRAH-von
4	Greg ZUERLEIN	
	•	

LOS ANGELES RAMS UNOFFICIAL DEPTH CHART 🤜

Unofficial Depth Chart as of 8/20/18

Underlined denotes rookies, (parenthesis) denotes injured

_					
WR	18 Cooper Kupp	10 Pharoh Cooper	86 Steven Mitchell	19 JoJo Natson	
TE	89 Tyler Higbee	81 Gerald Everett	84 Temarrick Hemingway	82 Johnny Mundt	87 Henry Krieger-Coble 47B Codey McElroy
LT	77 Andrew Whitworth	73 Cornelius Lucas	70 Joseph Noteboom		
LG	76 Rodger Saffold	72 Aaron Neary	64 <u>Jamil Demby</u>		
С	65 John Sullivan	66 Austin Blythe	55 <u>Brian Allen</u>		
RG	68 Jamon Brown	60 Jake Eldrenkamp	61B Jeremiah Kolone		
RT	79 Rob Havenstein	63 Darrell Williams			
WR	12 Brandin Cooks	88 Michael Thomas	11 <u>KhaDarel Hodge</u>		
WR	17 Robert Woods	83 Josh Reynolds	13 Fred Brown	15 <u>Kendal Thompson</u>	
QB	16 Jared Goff	14 Sean Mannion	8 Brandon Allen	9 <u>Luis Perez</u>	
НВ	30 Todd Gurley II	34 Malcolm Brown	33 Justin Davis	42 <u>John Kelly</u>	25B <u>Nick Holley</u>
	ENSE				
DLI	LINOL				
DE	90 Michael Brockers	57 John Franklin-Myers	67 Chunky Clements	56 Marcus Martin	97 Morgan Fox
		57 <u>John Franklin-Myers</u> 94 Omarius Bryant	67 Chunky Clements 69 <u>Sebastian Joseph-Day</u>	56 Marcus Martin	97 Morgan Fox
DE	90 Michael Brockers	·	5	56 <u>Marcus Martin</u> 61W <u>McKay Murphy</u>	97 Morgan Fox 91 Dominique Easley 71 <u>Lord Hyeamang</u>
DE NT DT	90 Michael Brockers 93 Ndamukong Suh	94 Omarius Bryant	69 <u>Sebastian Joseph-Day</u>		
DE NT DT WILI	90 Michael Brockers93 Ndamukong Suh99 Aaron Donald	94 Omarius Bryant 95 Ethan Westbrooks	69 <u>Sebastian Joseph-Day</u> 92 Tanzel Smart	61W McKay Murphy	91 Dominique Easley 71 <u>Lord Hyeamang</u>
DE NT DT WILI	90 Michael Brockers93 Ndamukong Suh99 Aaron Donald96 Matt Longacre	94 Omarius Bryant 95 Ethan Westbrooks 51 Ejuan Price	69 <u>Sebastian Joseph-Day</u> 92 Tanzel Smart 49 <u>Trevon Young</u>	61W McKay Murphy	91 Dominique Easley 71 <u>Lord Hyeamang</u>
DE NT DT WILI OLE	90 Michael Brockers93 Ndamukong Suh99 Aaron Donald96 Matt Longacre50 Samson Ebukam	94 Omarius Bryant 95 Ethan Westbrooks 51 Ejuan Price 53 <u>Justin Lawler</u>	 69 <u>Sebastian Joseph-Day</u> 92 Tanzel Smart 49 <u>Trevon Young</u> 98 Ryan Davis 	61W McKay Murphy	91 Dominique Easley 71 <u>Lord Hyeamang</u>
DE NT DT WILI OLE ILB ILB	 90 Michael Brockers 93 Ndamukong Suh 99 Aaron Donald 96 Matt Longacre 50 Samson Ebukam 58 Cory Littleton 	 94 Omarius Bryant 95 Ethan Westbrooks 51 Ejuan Price 53 <u>Justin Lawler</u> 54 Bryce Hager 	 69 <u>Sebastian Joseph-Day</u> 92 Tanzel Smart 49 <u>Trevon Young</u> 98 Ryan Davis 59 <u>Micah Kiser</u> 	61W <u>McKay Murphy</u> 62 <u>Brian Womac</u>	91 Dominique Easley 71 <u>Lord Hyeamang</u> 45 <u>(Ogbonnia Okoronkwo)</u>
DE NT DT WILI OLE ILB LCE	 90 Michael Brockers 93 Ndamukong Suh 99 Aaron Donald 96 Matt Longacre 50 Samson Ebukam 58 Cory Littleton 26 Mark Barron 	 94 Omarius Bryant 95 Ethan Westbrooks 51 Ejuan Price 53 Justin Lawler 54 Bryce Hager 52 Ramik Wilson 	 69 <u>Sebastian Joseph-Day</u> 92 Tanzel Smart 49 <u>Trevon Young</u> 98 Ryan Davis 59 <u>Micah Kiser</u> 48 <u>Travin Howard</u> 	61W <u>McKay Murphy</u> 62 <u>Brian Womac</u> 46 <u>Tegray Scales</u>	91 Dominique Easley 71 <u>Lord Hyeamang</u> 45 <u>(Ogbonnia Okoronkwo)</u>
DE NT DT WILI OLE ILB LCE	 90 Michael Brockers 93 Ndamukong Suh 99 Aaron Donald 96 Matt Longacre 50 Samson Ebukam 58 Cory Littleton 26 Mark Barron 22 Marcus Peters 	 94 Omarius Bryant 95 Ethan Westbrooks 51 Ejuan Price 53 Justin Lawler 54 Bryce Hager 52 Ramik Wilson 37 Sam Shields 	 69 <u>Sebastian Joseph-Day</u> 92 Tanzel Smart 49 <u>Trevon Young</u> 98 Ryan Davis 59 <u>Micah Kiser</u> 48 <u>Travin Howard</u> 32 Troy Hill 	61W <u>McKay Murphy</u> 62 <u>Brian Womac</u> 46 <u>Tegray Scales</u>	91 Dominique Easley 71 <u>Lord Hyeamang</u> 45 <u>(Ogbonnia Okoronkwo)</u>
DE NT DT WILI OLE ILB ILB LCE RCE	 90 Michael Brockers 93 Ndamukong Suh 99 Aaron Donald 96 Matt Longacre 50 Samson Ebukam 58 Cory Littleton 26 Mark Barron 22 Marcus Peters 21 Aqib Talib 	 94 Omarius Bryant 95 Ethan Westbrooks 51 Ejuan Price 53 Justin Lawler 54 Bryce Hager 52 Ramik Wilson 37 Sam Shields 23 Nickell Robey-Coleman 	 69 <u>Sebastian Joseph-Day</u> 92 Tanzel Smart 49 <u>Trevon Young</u> 98 Ryan Davis 59 <u>Micah Kiser</u> 48 <u>Travin Howard</u> 32 Troy Hill 31 Taurean Nixon 	61W <u>McKay Murphy</u> 62 <u>Brian Womac</u> 46 <u>Tegray Scales</u> 36 Dominique Hatfield	91 Dominique Easley 71 <u>Lord Hyeamang</u> 45 <u>(Ogbonnia Okoronkwo)</u> 9 33w <u>Curtis Mikell</u>

P 6 Johnny Hekker
K 4 Greg Zuerlein 5 Sam Ficken
H 6 Johnny Hekker
LS 44 Jake McQuaide
PR 10 Pharoh Cooper 18 Cooper Kupp
KR 10 Pharoh Cooper 88 Michael Thomas

OFFENSE

LOS ANGELES RAMS ALPHABETICAL ROSTER

NO	PLAYER	POS	HT	WT	DOB	AGE	FYD	COLLEGE	H.S. HOMETOWN	ACQUIRED
			6-2	209		25				
8	Allen, Brandon	QB			9/5/1992		1	Arkansas	Fayetteville, Ark.	FA-'17
55	Allen, Brian	С	6-2	303	10/11/1995	22	R	Michigan State	Hinsdale, III.	D4A-'18
26	Barron, Mark	LB	6-2	230	10/27/1989	28	7	Alabama	Mobile, Ala.	T(TB)-'14
66	Blythe, Austin	С	6-3	298	6/16/1992	26	3	Iowa	Williamsburg, Iowa	W(IND)-'17
90	Brockers, Michael	DL	6-5	305	12/21/1990	27	7	LSU	Houston, Texas	D1-'12
13	Brown, Fred	WR	6-1	195	12/1/1993	24	1	Mississippi State	Jackson, Miss.	FA-'17
68	Brown, Jamon	G	6-4	340	3/15/1993	25	4	Louisville	Louisville, Ky.	D3A-'15
34	Brown, Malcolm	RB	5-11	222	5/15/1993	25	3	Texas	Cibolo, Texas	FA-'15
94	Bryant, Omarius	DT	6-3	310	10/26/1994	23	1	Western Kentucky	Byram, Miss.	FA-'17
	Christian, Marqui	S	5-11	207	10/27/1994	23	3	Midwestern State	Spring, Texas	W(AZ) - '16
67	Clements, Chunky	DT	6-2			23				
	-			301	12/3/1994		1	Illinois	Dayton, Ohio	FA-'18
12	Cooks, Brandin	WR	5-10	183	9/25/1993	24	5	Oregon State	Stockton, Calif.	T(NE) - '18
10	Cooper, Pharoh	WR	5-11	208	3/7/1995	23	3	South Carolina	Havelock, N.C.	D4B-'16
24	Countess, Blake	DB	5-10	191	8/8/1993	25	3	Auburn	Owings Mills, MD	FA-'16
33B	Davis, Justin	RB	6-1	199	11/11/1995	22	2	Southern California	Stockton, Calif.	FA-'17
98	Davis, Ryan	DE	6-2	260	2/24/1989	29	6	Bethune-Cookman	Tampa, Fla.	FA-'18
64	Demby, Jamil	OL	6-5	321	6/20/1996	22	R	Maine	Vineland, N.J.	D6B-'18
91	Easley, Dominique	DT	6-2	263	4/28/1992	26	4	Florida	Staten Island, N.Y.	FA-'16
50	Ebukam, Samson	OLB	6-3	245	5/9/1995	23	2	Eastern Washington	Portland, Ore.	D4B-'17
60	Eldrenkamp, Jake	OL	6-5	305	3/4/1994	24	1	Washington	Medina, Wash.	FA-'17
		TE	6-3	240		24	2	South Alabama		
81	Everett, Gerald				6/25/1994				Decatur, Ga.	D2-'17
5	Ficken, Sam	K	6-1	192	12/14/1992	25	1	Penn State	Valparaiso, Ind.	FA-'17
97	Fox, Morgan	DE	6-3	275	9/12/1994	23	3	Colorado State Pueblo	Colorado Springs, Colo	FA-'16
57	Franklin-Myers, John	DL	6-4	288	9/26/1996	21	R	Stephen F. Austin	Greenville, Texas	D4B-'18
16	Goff, Jared	QB	6-4	222	10/14/1994	23	3	California	Novato, Calif.	D1-'16
30	Gurley II, Todd	RB	6-1	224	8/3/1994	24	4	Georgia	Tarboro, N.C.	D1-'15
54	Hager, Bryce	LB	6-1	237	5/4/1992	26	4	Baylor	Austin, Texas	D7A-'15
36	Hatfield, Dominique	CB	5-10	178	12/13/1994	23	2	Utah	Los Angeles, Calif.	FA-'17
79	Havenstein, Rob	Т	6-8	330	5/13/1992	26	4	Wisconsin	Mount Airy, Md.	D2-'15
6	Hekker, Johnny	Р	6-5	241	2/8/1990	28	7	Oregon State	Bothell, Wash.	FA-'12
84	Hemingway, Temarrick	TE	6-5	246	7/30/1993	25	2	South Carolina State	Loris, S.C.	D6A-'16
89	Higbee, Tyler	TE	6-6	255	1/1/1993	25	3	Western Kentucky	Clearwater, Fla.	D4A-'16
	Hill, Troy	CB	5-11	183	8/29/1991	26	4	Oregon	Youngstown, Ohio	W(NE) - '15
11	Hodge, KhaDarel	WR	6-2	205	1/3/1995	23	R	Prarie View A&M	D'Lo, Miss.	FA-'18
	Holley, Nate	DB	6-0	203	12/5/1993	23	R	Kent State	Toledo, Ohio	FA-'18
		RB	5-10		12/5/1994	23	R	Kent State		FA-'18
25B	Holley, Nick			195					Toledo, Ohio	
48	Howard, Travin	LB	6-1	219	5/10/1996	22	R	Texas Christian	Longview, Texas	D7A-'18
71	Hyeamang, Lord	DT	6-4	285	12/31/1996	21	R	Columbia	Lakeville, Minn.	FA-'18
27	Johnson, Isaiah	DB	6-1	210	5/16/1992	26	3	Georgia Tech	Columbus, Ohio	FA-'16
43	Johnson III, John	S	6-0	209	12/19/1995	22	2	Boston College	West Hyattsville, Md.	D3B-'17
69	Joseph-Day, Sebastian	DT	6-4	310	3/21/1995	23	R	Rutgers	Stroudsburg, Pa.	D6C-'18
20	Joyner, Lamarcus	S	5-8	191	11/27/1990	27	5	Florida State	Miami, Fla.	D2-'14
42B	Kelly, John	RB	5-10	205	10/4/1996	21	R	Tennessee	Detroit, Mich.	D6A-'18
59	Kiser, Micah	LB	6-0	244	1/25/1995	23	R	Virginia	Baltimore, Md.	D5A-'18
61B	Kolone, Jeremiah	OL	6-3	316	10/23/1994	23	R	San Jose State	Fallbrook, Calif.	FA-'18
87	Krieger-Coble, Henry	TE	6-4	246	6/12/1992	26	1	lowa	Mount Pleasant, Iowa	FA-'17
18	Kupp, Cooper	WR	6-2	208	6/15/1993	25	2	Eastern Washington	Yakima, Wash.	D3A-'17
35	Laguda, Afolabi	DB	6-1	214	7/28/1995	23	R	Colorado	Snellville, Ga.	FA-'18
53	Lawler, Justin	DL	6-4	265	12/23/1994	23	R	SMU	Pottsboro, Texas	D7B-'18
58	Littleton, Cory	LB	6-3	203	11/18/1993	24	3	Washington	Spring Valley, Calif.	FA-'16
		OLB	6-3			24	4	Northwest Missouri State		
96	Longacre, Matt			265	9/21/1991				Omaha, Neb.	FA-'15
73	Lucas, Cornelius	Т	6-9	328	7/18/1991	26	4	Kansas State	New Orleans, La.	FA-'17
14	Mannion, Sean	QB	6-6	223	4/25/1992	26	4	Oregon State	Pleasanton, Calif.	D3B-'15
56	Martin, Marcus	DE	6-2	255	2/16/1995	23	R	Slippery Rock	West Mifflin, Pa.	FA-'18
47B	McElroy, Codey	TE	6-6	258	12/13/1992	25	R	SE Oklahoma State	Frederick, Okla.	FA-'18
44	McQuaide, Jake	LS	6-2	235	12/7/1987	30	8	Ohio State	Cincinnati, Ohio	FA-'11
33W	Mikell, Curtis	DB	5-8	181	11/25/1995	22	R	Southern Miss	Bassfield, Miss.	FA-'18
86	Mitchell, Steven	WR	5-10	186	5/2/1994	24	R	Southern California	Pasadena, Calif.	FA-'18
82	Mundt, Johnny	TE	6-4	233	11/23/1994	23	1	Oregon	Modesto, Calif.	FA-'17
61W	Murphy, McKay	DT	6-4	295	9/5/1991	26	R	Weber State	Alpine, Utah	FA-'18
19	Natson, JoJo	WR	5-7	153	2/1/1994	24	2	Akron	Fort Lauderdale, Fla.	FA-'18
	Neary, Aaron	OL	6-4	299		25	1	Eastern Washington	Richland, Wash.	W(PHI)-'17
31	Nixon, Taurean	CB	5-10	185	2/7/1991	27	1	Tulane	Baton Rouge, La.	FA-'17
70	Noteboom, Joseph	Т	6-5	321	6/19/1995	23	Ŕ	Texas Christian	Plano, Texas	D3-'18
38	Parker, Steven	DB	6-1	210	12/14/1995	22	R	Oklahoma	Tulsa, Okla.	FA-'18
9	Perez, Luis	QB	6-3	210	8/26/1994	24	R	Texas A&M-Commerce	Chula Vista, Calif.	FA-'18
	Peters, Marcus	CB	6-0	195	1/9/1993	25	4	Washington	Oakland, Calif.	T(KC)-'18
	Price, Ejuan	OLB	5-11	255	1/30/1993	25	1	Pittsburgh	Rankin, Pa.	D7-'17
83	Reynolds, Josh	WR	6-3	255 196	2/16/1995	23	2	Texas A&M	San Antonio, Texas	D7-17 D4A-'17
	Richards, Ramon	CB	5-11	188	11/29/1995	23	R	Oklahoma State	San Antonio, Texas	FA-'18
23	Robey-Coleman, Nickell	CB	5-8	180	1/17/1992	26	6	Southern California	Frostproof, Fla.	FA-10 FA-'17
	Saffold III, Rodger						9		Bedford, Ohio	D2-'10
76 46	Saffold III, Rodger Scales, Tegray	G LB	6-5 6-0	323 227	6/6/1988 5/10/1996	30 22	9 R	Indiana Indiana	Cincinnati, Ohio	FA-'18
46 37	Scales, Tegray Shields, Sam	CB	6-0 5-11	178	12/8/1987	22 30	7	Miami	Sarasota, Fla	FA-18 FA-'18
37 92	Smart, Tanzel	DT	5-11 6-1	295	12/8/1987 11/6/1994	30 23	2	Tulane	Baton Rouge, La.	D6A-'17
93	Suh, Ndamukong	DT	6-4	313	1/6/1987	31	9	Nebraska	Portland, Ore.	FA-'18
	Sullivan, John	C	6-4	312	8/8/1985	33	11	Notre Dame	Old Greenwich, Conn.	FA-'17
21	Talib, Agib	СВ	6-1	209	2/13/1986	32	11	Kansas	Richardson, Texas	T(DEN)-'18
88	Thomas, Michael	WR	6-1	189	8/16/1994	32 24	3	Southern Mississippi	Chicago, III.	D6C-'16
							3 1		Oklahoma City, Okla.	
15	Thompson, Kendal	WR	6-2	196	5/14/1992	26		Utah		FA-'18
95	Westbrooks, Ethan	DL	6-4	287	11/15/1990	27	5	West Texas A&M	Oakland, Calif.	FA-'14
	Whitworth, Andrew	Т	6-7	330	12/12/1981	36	13		Monroe, La.	FA-'17
	Williams, Darrell	Т	6-5	303	8/3/1993	24	3	South Florida	Orlando, Fla.	FA-'15
	Wilson, Ramik	LB	6-2	238	8/19/1992	26	4	Georgia	Tampa, Fla.	FA-'18
62	Womac, Brian	DE	6-2	250	1/19/1995	23	R	Rice	Houston, Texas	FA-'18
17	Woods, Robert	WR	6-0	195	4/10/1992	26	6	Southern California	Gardena, Calif.	FA-'17
49	Young, Trevon	OLB	6-4	259	4/1/1995	23	R	Louisville	Des Moines, Iowa	D6D-'18
4	Zuerlein, Greg	ĸ	6-0	191	12/27/1987	30	7	Missouri Western	Lincoln, Neb.	D6-'12
	, v									
Active	Physically Unable to Perfor	m (PUP)								
45	Okoronkwo, Ogbonnia	OLB	6-2	253	4/24/1995	23	R	Oklahoma	Houston, Texas	D5B-'18
-				-						
	ve/Did Not Report									
	Donald, Aaron	DT	6-1	280	5/23/1991	27	5	Pittsburgh	Pittsburgh, Pa.	D1B-'14
								-	~	Active Roster: 90
Reser	ve/Injured									
	Peterson, Kevin	CB	5-11	185	3/22/1994	24	2	Oklahoma State	Muskogee, Okla.	FA-'16

LOS ANGELES RAMS NUMERICAL ROSTER 🔦

NO.	PLAYER	POS	HT	WT	DOB	AGE	EXP	COLLEGE	H.S. HOMETOWN	ACQUIRED
4	Greg Zuerlein	К	6-0	191	12/27/1987	30	7	Missouri Western	Lincoln, Neb.	D6-'12
5	Sam Ficken	K	6-1	192	12/14/1992	25	1	Penn State	Valparaiso, Ind.	FA-'17
6 8	Johnny Hekker Brandon Allen	P	6-5 6-2	241 209	2/8/1990	28 25	7 1	Oregon State	Bothell, Wash.	FA-'12 FA-'17
9	Luis Perez	QB QB	6-3	209	9/5/1992 8/26/1994	23	R	Arkansas Texas A&M-Commerce	Fayetteville, Ark. Chula Vista, Calif.	FA-17 FA-'18
-	Pharoh Cooper	WR	5-11	208	3/7/1995	23	3	South Carolina	Havelock, N.C.	D4B-'16
11	KhaDarel Hodge	WR	6-2	205	1/3/1995	23	R	Prarie View A&M	D'Lo, Miss.	FA-'18
12	Brandin Cooks	WR	5-10	183	9/25/1993	24	5	Oregon State	Stockton, Calif.	T(NE) - '18
13	Fred Brown	WR	6-1	195	12/1/1993	24	1	Mississippi State	Jackson, Miss.	FA-'17
14	Sean Mannion	QB	6-6	223	4/25/1992	26	4	Oregon State	Pleasanton, Calif.	D3B-'15
15	Kendal Thompson	WR	6-2	196	5/14/1992	26	1	Utah	Oklahoma City, Okla.	FA-'18
16	Jared Goff	QB	6-4	222	10/14/1994	23	2	California	Novato, Calif.	D1-'16
17	Robert Woods	WR	6-0	195	4/10/1992	26	6	Southern California	Gardena, Calif	FA-'17
18 19	Cooper Kupp JoJo Natson	WR WR	6-2 5-7	208 153	6/15/1993 2/1/1994	25 24	2 2	Eastern Washington Akron	Yakima, Wash. Fort Lauderdale, Fla.	D3A-'17 FA-'18
20	Lamarcus Joyner	S	5-8	191	11/27/1990	24	4	Florida State	Miami, Fla.	D2-'14
21	Aqib Talib	CB	6-1	209	2/13/1986	32	11	Kansas	Richardson, Texas	T(DEN)-'18
22	Marcus Peters	CB	6-0	195	1/9/1993	25	4	Washington	Oakland, Calif.	T(KC)-'18
23	Nickell Robey-Coleman	CB	5-8	180	1/17/1992	26	6	Southern California	Frostproof, Fla.	FA-'17
24 25B	Blake Countess	DB RB	5-10 5-10	191 195	8/8/1993	25 23	3 R	Auburn Kent State	Owings Mills, MD	FA-'16 FA-'18
25B 26	Nick Holley Mark Barron	LB	6-2	230	12/5/1994 10/27/1989	23 28	7	Alabama	Toledo, Ohio Mobile, Ala.	T(TB)-'14
27	Isaiah Johnson	DB	6-1	210	5/16/1992	26	3	Georgia Tech	Columbus, Ohio	FA-'16
30	Todd Gurley II	RB	6-1	224	8/3/1994	24	4	Georgia	Tarboro, N.C.	D1-'15
31	Taurean Nixon	CB	5-10	185	2/7/1991	27	1	Tulane	Baton Rouge, La.	FA-'17
32	Troy Hill	CB	5-11	183	8/29/1991	26	4	Oregon	Youngstown, Ohio	W(NE) - '15
	Justin Davis Curtis Mikell	RB DB	6-1 5-8	199 181	11/11/1995 11/25/1995	22 22	2 R	Southern California Southern Miss	Stockton, Calif. Bassfield, Miss.	FA-'17 FA-'18
34	Malcolm Brown	RB	5-0 5-11	222	5/15/1993	22	3	Texas	Cibolo, Texas	FA-16 FA-'15
35	Afolabi Laguda	DB	6-1	214	7/28/1995	23	R	Colorado	Snellville, Ga.	FA-'18
36	Dominique Hatfield	CB	5-10	178	12/13/1994	23	2	Utah	Los Angeles, Calif.	FA-'17
37	Sam Shields	CB	5-11	178	12/8/1987	30	7	Miami	Sarasota, Fla	FA-'18
38	Steven Parker	DB	6-1 5-11	210	12/14/1995	22 23	R	Oklahoma Miducatorn State	Tulsa, Okla.	FA-'18
	Marqui Christian John Kelly	S RB	5-11 5-10	207 205	10/27/1994 10/4/1996	23 21	3 R	Midwestern State Tennessee	Spring, Texas Detroit, Mich.	W(AZ) - '16 D6A-'18
42W	Nate Holley	DB	6-0	200	12/5/1994	23	R	Kent State	Toledo, Ohio	FA-'18
43	John Johnson III	S	6-0	209	12/19/1995	22	R	Boston College	West Hyattsville, Md.	D3B-'17
44	Jake McQuaide	LS	6-2	235	12/7/1987	30	8	Ohio State	Cincinnati, Ohio	FA-'11
	Tegray Scales	LB	6-0	227	5/10/1996	22	R	Indiana	Cincinnati, Ohio	FA-'18
	Codey McElroy Ramon Richards	TE CB	6-6 5-11	258 188	12/13/1992	25 22	R	SE Oklahoma State Oklahoma State	Frederick, Okla.	FA-'18 FA-'18
47 00	Travin Howard	LB	6-1	219	11/29/1995 5/10/1996	22	R	Texas Christian	San Antonio, Texas Longview, Texas	D7A-'18
49	Trevon Young	OLB	6-4	259	4/1/1995	23	R	Louisville	Des Moines, Iowa	D6D-'18
50	Samson Ebukam	OLB	6-3	245	5/9/1995	23	2	Eastern Washington	Portland, Ore.	D4B-'17
51	Ejuan Price	OLB	5-11	255	1/30/1993	25	1	Pittsburgh	Rankin, Pa.	D7-'17
52	Ramik Wilson	LB	6-2	238	8/19/1992	26	4	Georgia	Tampa, Fla.	FA-'18
53	Justin Lawler	DL	6-4 6-1	265	12/23/1994	23	R	SMU	Pottsboro, Texas	D7B-'18
54 55	Bryce Hager Brian Allen	LB C	6-2	237 303	5/4/1992 10/11/1995	26 22	4 R	Baylor Michigan State	Austin, Texas Hinsdale, III.	D7A-'15 D4A-'18
56	Marcus Martin	DE	6-2	255	2/16/1995	23	R	Slippery Rock	West Mifflin, Pa.	FA-'18
57	John Franklin-Myers	DL	6-4	288	9/26/1996	21	R	Stephen F. Austin	Greenville, Texas	D4B-'18
58	Cory Littleton	LB	6-3	228	11/18/1993	24	3	Washington	Spring Valley, Calif.	FA-'16
59	Micah Kiser	LB	6-0	244	1/25/1995	23	R	Virginia	Baltimore, Md.	D5A-'18
60 61B	Jake Eldrenkamp Jeremiah Kolone	OL OL	6-5 6-3	305 316	3/4/1994 10/23/1994	24 23	1 R	Washington San Jose State	Medina, Wash. Fallbrook, Calif.	FA-'17 FA-'18
61W	McKay Murphy	DT	6-4	295	9/5/1991	26	R	Weber State	Alpine, Utah	FA-'18
62	Brian Womac	DE	6-2	250	1/19/1995	23	R	Rice	Houston, Texas	FA-'18
63	Darrell Williams	Т	6-5	303	8/3/1993	24	3	South Florida	Orlando, Fla.	FA-'15
64	Jamil Demby	OL	6-5	321	6/20/1996	22	R	Maine	Vineland, N.J.	D6B-'18
65	John Sullivan	C C	6-4 6-3	312 298	8/8/1985 6/16/1992	33 26	<u>11</u> 3	Notre Dame	Old Greenwich, Conn.	FA-'17
66 67	Austin Blythe Chunky Clements	DT	6-3 6-2	298 301	12/3/1992	20 23	3 1	Iowa Illinois	Williamsburg, Iowa Dayton, Ohio	W(IND)-'17 FA-'18
68	Jamon Brown	G	6-2 6-4	340	3/15/1994	23 25	4	Louisville	Louisville, Ky.	D3A-'15
69	Sebastian Joseph-Day	DT	6-4	310	3/21/1995	23	R	Rutgers	Stroudsburg, Pa.	D6C-'18
70	Joseph Noteboom	Т	6-5	321	6/19/1995	23	R	Texas Christian	Plano, Texas	D3-'18
71	Lord Hyeamang	DT	6-4	285	12/31/1996	21	R	Columbia	Lakeville, Minn.	FA-'18
72 73	Aaron Neary Cornelius Lucas	OL T	6-4 6-9	299 328	11/15/1992 7/18/1991	25 26	1 4	Eastern Washington Kansas State	Richland, Wash. New Orleans, La.	W(PHI)-'17 FA-'17
73 76	Rodger Saffold III	G	6-9 6-5	328 323	6/6/1988	26 30	4 9	Indiana	Bedford, Ohio	D2-'10
77	Andrew Whitworth	Т	6-7	330	12/12/1981	36	13	LSU	Monroe, La.	FA-'17
79	Rob Havenstein	Т	6-8	330	5/13/1992	26	4	Wisconsin	Mount Airy, Md.	D2-'15
81 82	Gerald Everett	TE	6-3 6-4	240 233	6/25/1994 11/23/1994	24 23	2	South Alabama	Decatur, Ga. Modesto, Calif	D2-'17 FA-'17
82 83	Johnny Mundt Josh Reynolds	TE WR	6-4 6-3	233 196	2/16/1995	23 23	1 2	Oregon Texas A&M	Modesto, Calif. San Antonio, Texas	PA-17 D4A-'17
84	Temarrick Hemingway	TE	6-5	246	7/30/1993	25	2	South Carolina State	Loris, S.C.	D4A-17 D6A-'16
86	Steven Mitchell	WR	5-10	186	5/2/1994	24	R	Southern California	Pasadena, Calif.	FA-'18
	Henry Krieger-Coble	TE	6-4	246	6/12/1992	26	1	lowa	Mount Pleasant, Iowa	FA-'17
88	Michael Thomas	WR	6-1	189	8/16/1994	24	3	Southern Mississippi	Chicago, III.	D6C-'16
	Tyler Higbee	TE	6-6	255	1/1/1993	25	3	Western Kentucky	Clearwater, Fla.	D4A-'16
90	Michael Brockers	DL DT	6-5 6-2	305 263	12/21/1990	27 26	7	LSU Florida	Houston, Texas Staten Island, N.Y.	D1-'12
91 92	Dominique Easley Tanzel Smart	DT	6-2 6-1	263 295	4/28/1992 11/6/1994	26 23	4	Tulane	Staten Island, N.Y. Baton Rouge, La.	FA-'16 D6A-'17
	Ndamukong Suh	DT	6-4	313	1/6/1987	31	9	Nebraska	Portland, Ore.	FA-'18
94	Omarius Bryant	DT	6-3	310	10/26/1994	23	1	Western Kentucky	Byram, Miss.	FA-'17
95	Ethan Westbrooks	DL	6-4	287	11/15/1990	27	5	West Texas A&M	Oakland, Calif.	FA-'14
96	Matt Longacre	OLB	6-3	265	9/21/1991	26	4	Northwest Missouri State	Omaha, Neb.	FA-'15
97 98	Morgan Fox Ryan Davis	DE	6-3	275	9/12/1994	23	3 6	Colorado State Pueblo	Colorado Springs, Colo.	FA-'16
30	Nyali Davis	DE	6-2	260	2/24/1989	29	0	Bethune-Cookman	Tampa, Fla.	FA-'18
	/Physically Unable to Perfor	m (PUP)								
Active		OLB	6-2	253	4/24/1995	23	R	Oklahoma	Houston, Texas	D5B-'18
Active 45	Ogbonnia Okoronkwo									
45	-									
45 Reser	ve/Did Not Report	DT	6-1	280	5/23/1991	27	5	Pittsburgh	Pittsburgh, Pa.	D1B-'14

 Reserve/Injured

 25W Kevin Peterson
 CB
 5-11
 185
 3/22/1994
 24
 2
 Oklahoma State
 Muskogee, Okla.

. FA-'16

LOS ANGELES RAMS EXPERIENCE ROSTER 🤜

Na Nu et /r 77 Minecul, 200 76 6 - 20 20 Li Lui Macron, 1. Partir Miner (2) 75 Shaka, Jashi C 6 - 6 20 11 Nones, 1. Differential Correr Differen			PLAYER	POS	HT	WT	DOB	AGE	EXP	COLLEGE	H.S. HOMETOWN	ACQUIRED
1 1 1 Muter 3 2 Status Optic Constraints Part 1 Mine 20 5 Status	13th Year (1)	77	Whitworth, Andrew	Т	6-7	330	12/12/1981	36	13	LSU	Monroe, La.	FA-'17
Mit Marin (1) Solution Solution Solution Solution Point Mit Mart Marin (1) 4 Advance (1) 5 6 2 2 100000 7 Messach (2) Continue (1) Point (2) Mit Mart Mart Mart Mart Mart Mart Mart Mar	11th Year (2)	21	Talib, Aqib	CB	6-1	209	2/13/1986	32	11	Kansas	Richardson, Texas	T(DEN)-'18
Bit Network Bit Network For Processing Automation Proteined Processing Pr		65	Sullivan, John	С	6-4	312	8/8/1985	33	11	Notre Dame	Old Greenwich, Conn.	FA-'17
Bit Number Bit Number First Number Protected	9th Year (2)	76	Saffold III. Rodger	G	6-5	323	6/6/1988	30	Q	Indiana	Bedford Ohio	D2-'10
Minuters 4 Zardeth Care K 6 9 Monor Human Boost Math Dir 20 Barro, Math 5 6 6 9 1227967 7 Monor Math Dir Tit Up 14 Dir Tit Up 14 Dir	5th Four (2)											
Minuters 4 Zardeth Care K 6 9 Monor Human Boost Math Dir 20 Barro, Math 5 6 6 9 1227967 7 Monor Math Dir Tit Up 14 Dir Tit Up 14 Dir	8th Vear (1)	11	McQuaide, Jake	19	6-2	235	12/7/1087	30	8	Ohio State	Cincinnati Ohio	EA_'11
B Hecker, Johnson P 6 5 2019/050 20 7 Organ Shah Bottel, Wash. PT-12 M North Mark D Dockers, Marka Docker							12/1/1007					
20 Barren, Mar. LB 6.2 2.0 2.0 A Main Mount Description Description 60 Process. Robert LD 6.9 2.0 2.0 2.0 7 LSU 60 Process. Robert Concess. Robert Robert Robert <	7th Year (5)											
0 Dischers, Mole Dit Discher, Johnson Dit / 2 Product, Trease Dit / 2 (a) Norm 27 Discher, Communication State Construct, Caliform Generation												
Bit Par (I) 7 Young, Tables, Hanali With 5 41 Calibration Grades, Calibration FA-17 Bit Yer (I) 12 Costs, Baarin Clin 5 20010 Pain Paint FA-17 Bit Yer (I) 12 Costs, Baarin Clin 5 10011 Paint Bastance Costs Baarin FA-17 Bit Yer (I) 12 Costs, Baarin Clin 12 Paint Bastance Costs Baarin FA-17 Bit Yer (I) 14 Clin 12 Paint Bastance Costs Baarin Dis 14 Dis 14 14 Clin Clin 10 Clin Dis 14												
20 Bit Detry Column, Nichel CB CB 80 Borthurs-Column Frequest, Fia. FA-17 9h Ter (h) 12 Cooks, Burnin WK 6.0 100 600/110/11 5 64 111/11/20 27 5 Folde Side Bathward-Column Fach 18 D2-14 80 Docald, Barrow D0 6.4 200 W/11/11/11/11/11/11/11/11/11/11/11/11/11		00										
B Davis, Flyan DE CE 20 20 D Behame. Construm Temps, Fils The '10 BH Yeri (1) 20 Sport, Lance.Construm S 5.8 10 110/27180 7 5 Priors, Status 20 20/21-11	6th Year (3)											
20 30 30 8 101 112/1780 27 5 Finise State Memin File D2-14 40 Versit Taus Advance Descrit 21 Versit Taus Advance Descrit D2-14 40 Versit Taus Advance Descrit 21 Versit Taus Advance Descrit D2-14 40 Versit Taus Advance Descrit 4 Descrit Probability Descrit D2-16 20 Davis To Taus Distric Distric Distric Distric Distric 20 Davis To Tau Distric Distric Distric Distric Distric Distric 20 Davis To Tau Distric Distric Distric Distric Distric Distric 21 Distric Distric Distric Distric Distric Distric Distric 21 Distric Distric Distric Distric Distric Distric Distric 21 DistriS DistriS												
20 30 30 8 101 112/1780 27 5 Finise State Memin File D2-14 40 Versit Taus Advance Descrit 21 Versit Taus Advance Descrit D2-14 40 Versit Taus Advance Descrit 21 Versit Taus Advance Descrit D2-14 40 Versit Taus Advance Descrit 4 Descrit Probability Descrit D2-16 20 Davis To Taus Distric Distric Distric Distric Distric 20 Davis To Tau Distric Distric Distric Distric Distric Distric 20 Davis To Tau Distric Distric Distric Distric Distric Distric 21 Distric Distric Distric Distric Distric Distric Distric 21 Distric Distric Distric Distric Distric Distric Distric 21 DistriS DistriS	5th Year (4)	12	Cooks Brandin	WR	5-10	183	9/25/1993	24	5	Oregon State	Stockton Calif	T(NE) - '18
09 Densit A. 2000 Description Description Description Description Description dBh Yer (1) d1 Autorian Sear CB 6.4 242 Parts Manage CB 6.4 242 Parts Manage CB 1.13 242 244 Case Manage 244	•••• •••• (•)		Joyner, Lamarcus	S	5-8	191	11/27/1990	27	5	Florida State	Miami, Fla.	D2-'14
Ah Yer (1) I. Marnon, Sam OB 6.0 C22 4/21/1002 21 4 Orogon State Peakance, Calif. D38-15 20 Carrey, N. F. Gall CB 6.1 22 4/21102 21 4 Company, M. Coll D38-15 D38-15 20 Carrey, N. F. Gall CB 5.1 12 4/21102 21 4 Company, M. Coll D38-15 D38-15 20 Carrey, N. F. Gall CB 5.1 12 221102 12 Carrey, M. Coll D38-15 D38-15 <td></td>												
22 Deters, Marcula CB 61 95 91 91 92 4 Washington Ockataria, Catton, N.C. Theorem THCD-118 25 Witson, Romin, CLB 6 2.38 671/1922 2.4 6 corgin Tamps, Pin, Pin, Pin, Pin, Pin, Pin, Pin, Pin										-		
3D Guiley II, Tordu FB 6-1 224 6-1 6-1 6-2 6-2 6-2 6-2 1-15 1-15 54 Hager, Dyoe LB 6-1 27 5-10 2-4 6-0000 Y-00000 Y-000000 Y-0000000 Y-0000000 Y-0000000 Y-0000000 Y-0000000 Y-0000000 Y-0000000 Y-0000000 Y-00000000 Y-00000000 Y-000000000 Y-000000000 Y-0000000000000 Y-0000000000000000000000000 Y-000000000000000000000000000000000000	4th Year (11)											
52 Witon, Banki, LB 6-1 238 #11992 24 Bargin Tamps, Far. FA-116 16 Borom, Jaman G 6-4 840 311992 24 Laberline			Gurley II, Todd				8/3/1994			Georgia	Tarboro, N.C.	D1-'15
54 Hager, Borch. Jahron G. 6 6.27 6/4/192 2.6 4 Lackaff Lackaff Texas D7A-15 91 Easine, Journo G 6.4 33 11/1922 6 4 Lackaff Lackaff Nature PA-15 91 Easine, Dorringou DT 6-2 32 8 Visconian Statin histor, N.Y. FA-16 95 Langaren, Marta DE 6-2 23 8 Statin frame Statin histor, N.Y. FA-16 96 Copper, Pharm MR 6-1 22 97/195 3 Automa Ontal Automa Automa PA-15 91 Statin Histor, Marta DE 5-1 22 97/1916 3 Automa North Copper, Pharm PA-16 PA-16 32 Statin Histor, Marta DE 5-1 22 97/1916 3 Automa Statin Histor Diratin Histor PA-16 33 Marta Statin Histor Diratin Histor Diratin Histor												
73 Lucas, Commilia T 6-3 287 (1919) 20 4 Kamas Stale New Origins, La. FA-17 3d Yar (12) 10 Cooport, Multi DT 6-2 233 421002 20 4 Wilssoun State State Durata, Not. FA-18 3d Yar (12) 10 Cooport, Multi Cooport, Multi Cooport, Multi State Durata, Not. <			Hager, Bryce	LB	6-1	237	5/4/1992	26		Baylor	Austin, Texas	D7A-'15
70 Havensien, Rob T 6-8 305 671992 20 4 Visionsin Mont Any Mod. D2-15 Par Yerr (1) 10 Cooper, Pinton WR 5-11 208 371992 20 4 Visionsin Mont Measure Island Not Any Mod. D2-15 Par Yerr (1) 10 Cooper, Pinton WR 5-11 208 371992 20 3 Califormia Mont Measure Island DB-16 D2-16 D3-16 D3-16 <thd3-16< th=""> D3-16 <thd3-16< td=""><td></td><td></td><td></td><td></td><td></td><td></td><td></td><td></td><td></td><td></td><td></td><td></td></thd3-16<></thd3-16<>												
90 Longace, Multi OUB 6.3 25.0 97/199 20 4 Northwest Missouri State Omain, Meth. F.A-15 20 10 Coorar, Florin WR 6.4 222 11/41934 23 3 California Novide, Calif. DH2-16 31 Boom, Malcion B 5.1 210 51/61902 28 3 Georgia Tech Colucion, Exasta FA-16 31 Boom, Malcion B 5.1 210 51/61902 24 3 Kasta State FA-16 F												
Jef Ver (12) 10 Cooper, Phanch WR 5-1 200 37/1996 23 3 South Carolina Hevelock, N.C. D43-16 2 Countass lakak GB 5-10 201 618/1993 20 3 South Carolina March Data FA-16 3 Brown, Matchin FB 5-11 220 516/1990 20 3 Georgia Tech Columbus, OM FA-16 3 Brown, Matchin FB 5-11 220 516/1990 20 3 Meestion South Fortia Global South Sou												
16 Caff. Jeed OB 6-4 222 U1/16 Notice, Calif. D1/16 27 Johnson, Isaahh DB 6-1 210 Georgia Tech Columba, Share, Origin Mar, Origin Mar, Or		90	Longacie, Matt	OLB	0-3	205	9/21/1991	20	4	Northwest Missouri State	Offidila, Neb.	FA- 15
24 Countess, Binke DB 5-10 101 88/11902 25 3 Auburn Optimizer, Sample,	3rd Year (12)											
34 Brown, Makoolm RB 5-11 22 STArais Charais March Facts 35 Littleon, Cary LB 63 220 11/18/1963 24 3 Washington Spring, Texas WASH 36 Littleon, Cary LB 63 220 11/18/1963 24 3 Washington Spring, Texas WASH 36 Tornas, Michael WR 6-1 158 Plaffield 24 3 Southern Mississippi Clanavater, Fai. DAL-16 37 Fox, Morgan WR 6-7 153 21/1764 24 3 Colorado State Pueblo Colorado State Pueblo<												
41 Christian, Marqui S 6-11 207 1027/1994 23 Midwestmastane Spring, Taxas W(A2)-'16 68 Byte, Austin C 6-3 284 Mishington Spring, Taxas W(APD)-'17 69 Byte, Austin C 6-3 284 Spring, Taxas W(APD)-'17 76 Williams, Londell T 6-3 280 Spring, Taxas W(APD)-'17 89 Higbes, Tyler TE 6-3 275 String, W(AP)-'16 Colorado State Pueblo												
B8 Littleton, Cory LB 6-3 28 11/18/199 24 3 Washington WilliamsLarge FA-16 80 Williams, Darrell WT 6-5 280 61/198 24 3 South Florids Chacao, II DC-16 80 Thomas, Muchael WT 6-5 205 91/21194 23 South Florids Chacao, II DC-16 90 For, Morgan DE 6-5 275 91/21194 23 Colorado State Pubbio		÷ .										
63 Williams, Darrell T 6.5 80/15/03 2 3 South Floridas Chicago, III, Director, Jier FA 5 South Floridas Chicago, III, Director, Jier FA Director, FI Director, FI <td< td=""><td></td><td>58</td><td>Littleton, Cory</td><td>LB</td><td>6-3</td><td>228</td><td>11/18/1993</td><td>24</td><td>3</td><td>Washington</td><td>Spring Valley, Calif.</td><td>FA-'16</td></td<>		58	Littleton, Cory	LB	6-3	228	11/18/1993	24	3	Washington	Spring Valley, Calif.	FA-'16
88 Thomas, Michael WR 6-1 198 2/11/198 24 3 Southern Mississippi Chicago, III. DBC-'16 2nd Year (10) 18 Kapp, Coopen WR 6-3 257 9/12/1994 23 Colorado State Pueblo Colorado Springs, Colo. DA'-16 2nd Year (10) 18 Kapp, Coopen WR 6-3 257 9/12/1994 24 2 Akron 30 Davis, Justin RB 6-3 256 1/1994 23 2 Usin Southern Escakny Mash. Fort Lauderdis, Fla. FA'-17 30 Edutam, Samson OLB 6-3 246 5/91/1995 22 Escath Mashington Desk.'17 Desk.'17 Desk.'17 Baton Roling Desk.'17 Desk.												
97 Fox, Morgan DE 6-3 27.8 91/2/1994 23 3 Colorado State Pueblo Colorado Springs, Colo. FA-16 2nd Year (10) 18 Kupp, Cooper WR 6-2 208 61/5/1993 25 2 Eastern Washington Fort Lauderdale, Fla. DBA-117 31 Davis, Justin R8 6-1 199 11/11/1995 22 2 Southern California Stockton, Calif. FA-17 33 Davis, Justin R8 6-1 109 11/11/1995 22 2 Southern California Stockton, Calif. FA-17 40 Everent, Cenard TE 5 240 75/1994 23 2 Eastern Washington Deckton, Calif. FA-17 43 Reynolds, Joah WR 6-3 240 75/1992 23 2 Totane Baton Rouge, La Deckton Deckton <td></td> <td>88</td> <td>Thomas, Michael</td> <td>WR</td> <td>6-1</td> <td>189</td> <td>8/16/1994</td> <td>24</td> <td>3</td> <td>Southern Mississippi</td> <td>Chicago, III.</td> <td>D6C-'16</td>		88	Thomas, Michael	WR	6-1	189	8/16/1994	24	3	Southern Mississippi	Chicago, III.	D6C-'16
2nd Yer (10) 18 Kupp, Coper 19 WR 6-2 208 6/15/193 25 2 Eastern Washington 20 Yakima, Wash. D3A-17 19 Nation, Jobo RB 6-1 199 11/11/1995 2 2 Akron Southen California												
19 Natson, Jobo WR 5-7 133 2/1/1949 24 2 Arron Fort Lauderdale, Fla. FA-17 36 Haffled, Domingue GB 5-10 19 12/11/1949 23 2 Utah Los Angeles, Calif. FA-17 36 Haffled, Domingue GB 5-0 209 12/11/1949 23 2 Boston College West Hystsville, MD DB4-17 50 Exerctt, Gerald TE 5-23 25/21/194 24 South Ablaman Decatur, Ga D2/17 51 Regnolds, Josh WF 6-3 240 5/21/194 23 2 Totas Ablaman Decatur, Ga D2/17 51 Regnolds, Josh WF 6-1 295 11/8/194 23 2 Tulane Baton Rouge, La D6/17 52 Smarth, Tanzel DB 6-2 209 19/11/198 23 2 Tulane Baton Rouge, La D6/17 53 Brown, Fred WR 6-1 155 129/11/198 24 1 Mistason, Miss. FA-17 <tr< td=""><td></td><td></td><td></td><td></td><td></td><td></td><td></td><td></td><td></td><td></td><td></td><td></td></tr<>												
33 Davis, Justin RB 6-1 199 1/1/1/1998 22 2 Southern California Los Angeles, Calif. FA-17 43 Johnson III, John S 6-0 209 12/10/1995 22 2 Eastern Washington Portand, Ore. DBA-17 81 Everati, Geraid TE 6-3 245 50/19/19 22 2 Eastern Washington Dectatr, Ga. D2/17 81 Reyrolds, John WR 6-3 245 7/10/1992 22 2 Faush AdM San Antonio, Texas DAA-16 82 Santar, Tarzeri TE 6-3 245 7/10/1992 25 2 South Carolina State Loris, S.C. DBA-17 1st Yeer (12) 8 Allen, Brandon GB 6-2 200 9/17/4052 24 1 Matanasa Faustanasa <	2nd Year (10)											
43 Johnson III, John S 6-6 209 12/19/199 22 2 Boston College West Hyattsville, Md. D38-17 81 Everett, Gerald TE 6-8 24/6 6/25/1994 24 2 South Alabama Decatur, Ga. D2/17 81 Reyrolds, John WR 6-3 16/2 2/16/1995 22 2 South Alabama Decatur, Ga. D2/17 84 Hemingway, Temarick TE 6-5 246 7/30/1983 25 2 South Carolina State Loris, S. C. D8/-16 55 Freens State South Carolina State Loris, S. C. D8/-17 D4/17 1st Year (12) 8 Allen, Srandon CB 6-2 209 9/5/1982 25 1 Artansas Fayettaville, Ark. FA-17 1st Year (12) 8 Allen, Srandon CB 6-1 12/11/1992 25 1 Artansas Fayettaville, Ark. FA-17 1st Year (12) 8 Allen, Srandon Res Fa/11 State Jarkson, Miss. FA-17 1s		33	Davis, Justin	RB	6-1	199	11/11/1995	22	2	Southern California	Stockton, Calif.	FA-'17
50 Ebukam, Sameon OLB 6-3 245 59/1969 23 2 Eastern Washington Portland, Ore. D48-'17 88 Reynolds, Josh WR 6-3 196 2/16/196 23 2 Toxas ASM San Atnoino, Toxas D4A-'17 84 Heningway, Tomarrick E 5 246 7/301933 24 Toxas ASM San Atnoino, Toxas D6A-'17 1st Year (12) 8 Allen, Brandon OB 6-2 209 9/5/199 23 1 Interovina Status Fayetteville, Ark. FA-'17 1st Year (12) 8 Allen, Brandon OB 6-2 209 9/5/1992 25 1 Arkansas Fayetteville, Ark. FA-'17 1st Year (12) 5 Fichon, Stand WR 6-1 192 12/1/193 24 1 Utah OtAlatorna C/N, Oka. FA-'17 13 Nxon, Taurean CB 5-10 182 2/1/191 27 1 <tulane< td=""> Baton Rouge, La FA-'17 62 Deary, Charator OL 6-2 201 1/2/1/1994<</tulane<>												
83 Reynolds, Josh WR 63 190 21/61/1995 23 2 Texas A&M San Atomic Texas D4A-17 84 Hemingway, Temarick DT 6-1 295 11/61/1994 23 2 Tulane Baton Rouge, La. D6A-17 151 Sinorn, Fred WR 6-1 195 12/11/1993 24 1 Arkansas Fayetteville, Ark. FA-17 15 Toronson, Fred WR 6-1 195 12/11/1993 24 1 Missispipi State Jackson, Miss. FA-17 15 Toronson, Kendal WR 6-1 195 12/11/1992 21 1 Ulan Oklahoma Chity, Okla. FA-17 16 Diricenkamp, Jake OL 6-5 305 13/1994 24 1 Washington Melna, Wash. FA-17 16 Dirinnius Dirital 21/10/1992 25 1 Eastern Washington Modeland, Wash. FA-17 17 Reger-Cable, Henry TE <td></td> <td>50</td> <td>Ebukam, Samson</td> <td>OLB</td> <td>6-3</td> <td>245</td> <td>5/9/1995</td> <td>23</td> <td>2</td> <td>Eastern Washington</td> <td>Portland, Ore.</td> <td>D4B-'17</td>		50	Ebukam, Samson	OLB	6-3	245	5/9/1995	23	2	Eastern Washington	Portland, Ore.	D4B-'17
84 Heimingway, Temarikk TE 6-5 246 730/1993 25 2 South Carolina State Loris, S.C. D6A-16 92 Smart, Tanzel DT 6-1 295 11/6/1994 23 2 Tulane Baton Rouge, La D6A-17 15 Ficken, Sam K 6-1 192 12/11/192 25 1 Arkansas Fayetteville, Ark. FA-17 15 Tompson, Kendal WR 6-2 196 5/1/1992 26 1 Utah Oklahoma City, Okla. FA-17 15 Tompson, Kendal WR 6-2 196 5/1/1992 26 1 Utah Oklahoma City, Okla. FA-17 15 Tompson, Kendal WR 6-2 196 5/1/1992 25 1 Elakerukou Paking PA-17 7 Cements, Chunky DT 6-2 301 10/2/1994 23 1 Weinty Paking PA-177 8 Bryant, Omarius DT												
fat Year (12) 8 Alten, Brandon OB 6-2 209 9/5/1992 25 1 Arkansas Fayetteville, Ark. FA-17 3 Brown, Fred WR 6-1 192 12/14/1992 25 1 Penn State Valparaiso, Ind. FA-17 13 Brown, Fred WR 6-1 152 1/14/1992 28 1 Utah Oklahoma City, Okla. FA-17 15 Thompson, Kendal WR 6-2 106 5/1/1992 22 1 Tulane Baton Rouge, La. FA-17 15 Triore, Ejuan OLB 5-11 255 1/3/01993 25 1 Pittsburgh Rankin, Pa. D7-17 60 Eldrenkmen, Jake OL 6-3 3/1/394 23 1 Witsburgh Rickal, Withhitsburgh FA-17 7 Nandt, Johnny TE 6-4 233 11/23/1994 23 1 Western Kentucky Byram, Miss. FA-17 8 Bryant, Omarius DT 6-3 218 8/26/1944 24 R Triosa & & Miconmet					6-5							
5 Fickern, Sam K 6-1 192 12/14/1992 25 1 Penn State Valparaiso, Ind. FA-17 13 Brown, Freid WR 6-1 195 12/14/1992 26 1 Utah Oktahoma City, Okta. FA-18 31 Nixon, Taurean GB 5-10 195 27/1991 27 1 Tulane Baton Rouge, La. FA-17 60 Eldrenkamp, Jake OL 5-11 255 13/0/1993 25 1 Pittsburgh Rankin, Fa. D7-17 60 Eldrenkamp, Jake OL 6-5 305 3/41994 23 1 Binois Dayon, Ohio FA-17 7 Nerger, Cabuk TI 6-4 29 11/15/1992 25 1 Eastern Washington Michiand, Wash. W(PHI)+17 7 Mardi, Johny TE 6-4 246 6/12/1992 24 R Texas A&M-Commerce Chula Vista, Calif. FA-17 8 Byant, Okck		92	Smart, Tanzel	DT	6-1	295	11/6/1994	23	2	Tulane	Baton Rouge, La.	D6A-'17
13 Brown, Fred WR 6-1 195 12/1/193 24 1 Mississip State Jackson, Miss. FA-17 13 Thompson, Kendal WR 6-2 196 5/1/1991 27 1 Tulan Oklamona City, Okla. FA-17 14 Nixton, Taurean CB 5-10 185 27/1991 27 1 Tulan Baton Rouge, La. FA-17 16 Eddrenkamp, Jake OL 6-5 305 30/1904 24 1 Washington Medina, Wash. FA-17 67 Clements, Chunky DT 6-2 201 12/3/1942 23 1 Crepton Modesto, Calif. FA-17 72 Neary, Aaron OL 6-4 230 11/23/1942 23 1 Crepton Modesto, Calif. FA-17 74 Krieger-Coble, Henry TE 6-4 230 10/23/1992 23 R Texas A&M-Commerce Chula Vista, Calif. FA-17 74 H synan, Omarius DT 6-50 195 12/5/1994 23 R Kent State </td <td>1st Year (12)</td> <td></td> <td></td> <td></td> <td></td> <td></td> <td></td> <td></td> <td></td> <td></td> <td>Fayetteville, Ark.</td> <td></td>	1st Year (12)										Fayetteville, Ark.	
15 Thompson, Kendal WPR 62.2 196 61/41/192 26 1 Utah Oklahoma City, Okla. FA-'18 31 Nixon, Taurean OLB 5.11 125 1/30/1991 27 1 Tulane Baton Rouge, La. FA-'17 60 Eidrenkamp, Jake OL 6.5 305 3/4/1994 23 1 Washington Media, Wash. FA-'18 72 Neary, Aaron OL 6.4 299 11/15/1992 25 1 Eastern Washington Richand, Wash. W(PHI)'17 80 Mundt, Johnny TE 6.4 230 11/23/1994 23 1 Oregon Mount Pleasant, lowa FA-'17 9 Perez, Luis OB 6.3 218 8/26/1994 24 R Texas A&M-Commerce Chula Vista, Calif. FA-'17 9 Perez, Luis OB 6.5 218 8/26/1994 24 R Texas A&M-Commerce Chula Vista, Calif. FA-'18 11 Hodge, KhaDarel WR 5-2 205 1/3/1994 23 R												
51 Price, Ejuan OLB 5-11 255 1/30/1993 25 1 Pittsurgh Rakin, Pa. D7-17 65 Eldrenkmp, Jake OL 6-5 305 3/19/1942 23 1 Washington Medina, Wash. FA-117 72 Neary, Aaron OL 6-4 293 11/31/1992 23 1 Diragon Modesto, Calif. FA-117 72 Neary, Aaron DT 6-3 310 10/201/94 23 1 Oregon Modesto, Calif. FA-117 74 Krieger-Cobie, Henry TE 6-4 243 61/21/1992 28 1 loward Mount Pleasant, lowa FA-117 74 Baryan, Nick RB 5-10 195 12/51/944 24 R Texas A&M-Commerce Chula Vista, Calif. FA-118 75 Krieger-Cobie, KhaDarel WR 6-2 205 1/31/95 23 R Crairo Vew A&M Dlo, Miss. FA-118 30W Mikell, Curtis DB 5-8 181 1/25/1995 22 R Colorado<			Thompson, Kendal									
60 Eldrenkamp. Jake C Clements, Chunky OL 6-5 305 3/4/1994 24 1 Washington Medina, Wash. FA-'17 7 Clements, Chunky DT 6-2 301 12/10/1994 23 1 Illinois Dayton, Ohio FA-'18 7 Neary, Azron OL 6-4 233 11/23/1994 23 1 Oregon Modesto, Calif. FA-'17 7 Krieger, Coble, Henry TE 6-4 243 11/23/1994 23 1 Ioregon Mount Pleasant, Iowa FA-'17 9 Perez, Luis OB 6-3 218 8/26/1994 23 R Rate A&AM-Commerce Chula Vista, Calif. FA-'18 25B Holley, Nick RB 5-10 195 12/5/1994 23 R Kate Toledoo, Ohio FA-'18 35B Laguda, Afolabi DB 6-1 214 7/28/1995 23 R Colerado Snellville, Ga. FA-'18 303 Parker, Steve				00	0.0					raiano		
72 Neary, Aaron OL 6-4 299 11/15/1992 25 1 Eastern Washington Richland, Wash. W(PHI)-17 82 Mundt, Johnny TE 6-4 233 11/23/1994 23 1 Oregon Modesto, Calif. FA-17 9 Bryant, Omarius DT 6-3 310 10/26/1994 23 1 Iowa Mount Pleasant, Iowa FA-17 1 Hodge, KhaDarel WR 6-3 218 8/26/1994 24 R Texas A&M-Commerce Chula Vista, Calif. FA-17 1 Hodge, KhaDarel WR 6-2 205 17/31995 23 R Fraire View A&M Died, Ohio FA-18 33W Mikell, Curtis DB 5-8 181 11/25/1995 22 R Colorado Snelville, Ga. FA-18 33W Mikell, Curtis DB 6-1 210 12/14/1995 22 R Colorado Snelville, Ga. FA-18 428 Kelly, John R 6-1 210 12/14/1995 23 R Colorado Snelville, Ga. </td <td></td>												
82 Mundi, Johnny TE 6.4 243 1 (J2/1994 23 1 Oregon Modesto. Calif. FÅ-17 87 Krieger-Coble, Henry TE 6.4 246 6/12/1992 23 1 Ivea Mount Pleasant, Iowa FÅ-17 87 Krieger-Coble, Henry DT 6.3 310 O/26/1994 24 R Texas A&M-Commerce Chula Vista, Calif. FÅ-17 80okie (27) 9 Perez, Luis QB 6.3 218 8/26/1994 24 R Texas A&M-Commerce Chula Vista, Calif. FÅ-18 25B Hollev, Nick RB 5-10 155 12/51/1994 23 R Kent State Toleo, Ohio FÅ-18 33W Mikell, Curtis DB 5-8 181 11/25/1995 23 R Southerm Miss Bassfield, Miss. FA-18 33W Mikell, Curtis DB 5-10 12/51/1994 23 R Oklahoma Tulas, Okla. FA-18 42B Kelly, John												
94 Bryant, Omarius DT 6-3 310 10/26/1994 23 1 Western Kentucky Byram, Miss. FA-'17 Rookie (27) 9 Perze, Luis QB 6-3 218 8/26/1994 24 R Texas A&M-Commerce Chula Vista, Calif. FA-'18 11 Hodge, KhaDarel WR 6-2 205 1/3/1995 23 R Prarie View A&M D'Lo, Miss. FA-'18 25B Holley, Nick RB 5-10 195 12/14/1995 22 R Southern Miss Bassfield, Miss. FA-'18 38 Parker, Steven DB 6-1 210 12/14/1995 22 R Oklahoma Tuisa, Okla. FA-'18 42B Kenty, Nate DB 6-1 210 12/14/1995 23 R Colorado Southern Miss. DB-'18 42B Kelny, Nate DB 6-2 253 4/24/1995 23 R Colahoma Tuisa, Okla. FA-'18 42												
Rookie (27) 9 Perez, Luis QB 6-3 218 8/26/1994 24 R Texas A&M-Commerce Chula Vista, Calif. FA-'18 25B Holley, Nick RB 5-10 195 12/5/1994 23 R Prarie View A&M D'Lo, Miss. FA-'18 33W Mikell, Curtis DB 6-1 214 7/28/1995 23 R Colorado Sneliville, Ga. FA-'18 33W Mikell, Curtis DB 6-1 214 7/28/1995 23 R Colorado Sneliville, Ga. FA-'18 38 Parker, Steven DB 6-1 214 7/28/1995 23 R Colorado Sneliville, Ga. FA-'18 42W Holley, Nate DB 6-0 209 12/5/1994 23 R Kent State Toledo, Ohio FA-'18 45 Okoronkwo, Ogbonnia* OLB 6-2 255 71/3/1992 25 R Sdkahoma State Frederick, Okla. FA-'18 47W Richards, Ramon CB												
11 Hodge, KhaDarel WR 6-2 205 1/3/1995 23 R Prare View A&M D'Lo, Miss. FA-'18 25B Holley, Nick RB 5-10 195 12/5/1994 23 R Kent State Toledo, Ohio FA-'18 33W Mikell, Curtis DB 5-8 181 11/25/1995 23 R Colorado Snellville, Ga. FA-'18 38 Parker, Steven DB 6-1 210 12/14/1995 22 R Southern Miss Bassfield, Miss. FA-'18 42B Kelly, John RB 5-10 205 10/4/1996 21 R Tennessee Detroit, Mich. D6A-'18 42W Holley, Nate DB 6-0 209 12/5/1994 23 R Kent State Toledo, Ohio FA-'18 42W Holley, Nate DB 6-0 209 12/5/1994 23 R Kent State Toledo, Ohio FA-'18 42W Holley, Nata DB 6-2 257 1/10/1996 22 R Indiana Cincinnati, Ohio FA-'18		94	oryani, Onianus	וט	0-3	310	10/20/1994	23	1	VVESIEITI NETILUCKY	byrann, iviiss.	1 A- 17
25B Holley, Nick RB 5-10 195 12/5/1994 23 R Kent State Toledo, Ohio FA-'18 33W Mikell, Curtis DB 5-8 181 11/25/1995 23 R Southern Miss Bassfield, Miss. FA-'18 38 Parker, Steven DB 6-1 210 12/14/1995 23 R Colorado Snellville, Ga. FA-'18 42B Kelly, John RB 5-10 205 10/4/1995 23 R Colorado Detroit, Mich. D6A-'18 42W Holley, Nate DB 6-0 209 12/5/1994 23 R Kent State Toledo, Ohio FA-'18 45 Okoronkwo, Ogbonnia* OLB 6-2 253 4/24/1995 23 R Kent State Toledo, Ohio FA-'18 470 McElroy, Codey TE 6-6 257 12/13/1992 25 R SE Oklahoma State San Antonio, Texas D7A-'18 47W Richards, Ramon CB 5-11 188 11/29/1995 23 R Louisville	Rookie (27)											
33W Mikeil, Curits DB 5-8 181 11/25/1995 22 R Southern Miss Bassfield, Miss. FA-'18 35 Laguda, Afolabi DB 6-1 214 7/28/1995 22 R Colorado Snellville, Ga. FA-'18 38 Parker, Steven DB 6-1 214 7/28/1995 22 R Coldrado Snellville, Ga. FA-'18 42B Kelly, John RB 5-10 205 10/4/1996 21 R Tennessee Detroit, Mich. D6A-'18 42W Holley, Nate DB 6-0 291 12/5/1994 23 R Coldahoma Houston, Texas D5B-'18 45 Scoronkwo, Ogbonnia' OLB 6-2 257 12/13/1992 22 R Indiana Cincinnati, Ohio FA-'18 47B McElroy, Codey TE 6-6 257 12/13/1992 22 R Oklahoma State San Antonio, Texas FA-'18 47W Wokards, Ramon CB 5-11 12/3 /1994 23 R SMU Des Moines, Iowa <t< td=""><td></td><td></td><td></td><td></td><td></td><td></td><td></td><td></td><td></td><td></td><td></td><td></td></t<>												
38 Parker, Steven DB 6-1 210 12/14/1995 22 R Oklahoma Tulsa, Okla FA-'18 42B Kelly, John RB 5-10 205 10/4/1996 22 R Nennessee Detroit, Mich. D6A-'18 42W Holley, Nate DB 6-0 209 12/5/1996 23 R Kent State Toledo, Ohio FA-'18 45 Okoronkwo, Ogbonnia* OLB 6-2 253 4/24/1995 23 R Kent State Toledo, Ohio FA-'18 47B McElroy, Codey TE 6-6 257 12/13/1992 25 R Se Oklahoma State Frederick, Okla. FA-'18 47W Richards, Ramon CB 5-11 188 11/29/1995 22 R Noklahoma State San Antonio, Texas FA-'18 47W Richards, Ramon CB 5-11 188 11/29/1995 23 R Louisville Dengview, Texas D7A-'18 49 Young, Trevon OLB 6-4 259 12/1/1995 23 R <				DB	5-8	181	11/25/1995	22	R	Southern Miss	Bassfield, Miss.	FA-'18
428 Kelly, John RB 5-10 205 10/4/196 21 R Tennessee Detroit, Mich. D6A-'18 42W Holley, Nate DB 6-0 209 12/5/1994 23 R Kent State Toledo, Ohio FA'18 45 Okoronkwo, Ogbonnia' OLB 6-2 23 4/21/995 23 R Oklahoma Houston, Texas D5B-'18 46 Scales, Tegray LB 6-0 227 5/10/1996 22 R Noklahoma State Frederick, Okla. FA'18 47B McElroy, Codey TE 6-6 257 12/13/1992 22 R Oklahoma State San Antonio, Texas FA'18 47W Richards, Ramon CB 5-11 188 11/2/9196 22 R Oklahoma State San Antonio, Texas D7A'18 48 Howard, Travin LB 6-1 19 4/11/1995 23 R SMU Des Moines, Iowa D6D-'18 53 Lawler, Justin DL 6-4 259 1/11/1995 23 R SMU Det Moines, Iowa												
45 Okoronkwo, Ogbonnia* OLB 6-2 253 4/24/1995 23 R Oklahoma Houston, Texas D5B-'18 46 Scales, Tegray LB 6-0 227 5/10/1996 22 R Indiana Cincinnati, Ohio FA-'18 47B McElroy, Codey TE 6-6 257 12/13/1995 22 R Scales, Tegray Frederick, Okla. FA-'18 47W Richards, Ramon CB 5-11 188 11/29/1995 22 R Scolkahoma State San Antonio, Texas FA-'18 48 Howard, Travin LB 6-1 219 5/10/1996 22 R Oklahoma State San Antonio, Texas D7A-'18 49 Young, Trevon OLB 6-4 265 12/23/1994 23 R SML Pottsboro, Texas D7A-'18 53 Lawler, Justin DL 6-4 265 12/23/1994 23 R SML Pottsboro, Texas D7B-'18 54 Allen, Brian C 6-2 203 10/11/1995 23 R		42B	Kelly, John	RB	5-10	205	10/4/1996	21	R	Tennessee	Detroit, Mich.	D6A-'18
46 Scales, Tegray LB 6-0 227 5/10/1996 22 R Indiana Cincinnati, Ohio FA-'18 47D McElroy, Codey TE 6-6 257 12/13/1992 22 R SE Oklahoma State Frederick, Okla. FA-'18 47W Richards, Ramon CB 5-11 188 11/2/91995 22 R SE Oklahoma State Sna Antonio, Texas FA-'18 48 Howard, Travin LB 6-1 219 5/10/1996 22 R Texas Christian Longview, Texas D7A-'18 53 Lawler, Justin DL 6-4 259 4/1/1995 22 R Michigan State Hinsdale, III. D4A-'18 55 Allen, Brian C 6-2 203 10/11/1995 22 R Michigan State Hinsdale, III. D4A-'18 56 Martin, Marcus DE 6-2 255 2/16/1995 23 R Silppery Rock West Mifflin, Pa, FA-'18 59 Kiser, Micah LB 6-0 244 125/1995 23 <td< td=""><td></td><td></td><td></td><td></td><td></td><td></td><td></td><td></td><td></td><td></td><td></td><td></td></td<>												
47W Richards, Ramon CB 5-11 188 11/29/1995 22 R Oklahoma State San Antonio, Texas FA-'18 48 Howard, Travin LB 6-1 219 5/10/1996 22 R R Texas Christian Longview, Texas D7A-'18 49 Young, Trevon OLB 6-4 265 12/23/1994 23 R Louisville Des Moines, Iowa D6D-'18 53 Lawler, Justin DL 6-4 265 12/23/1994 23 R SMU Pottsboro, Texas D7B-'18 55 Allen, Brian C 6-2 203 10/11/1995 22 R Michigan State Hinsdale, III. D4A-'18 56 Martin, Marcus DE 6-2 255 216/1995 23 R Stippery Rock West Mifflin, Pa. FA-'18 57 Franklin-Myers, John DL 6-4 288 9/26/1996 21 R Stappen F. Austin Greenville, Texas D4B-'18 59 Kiser, Micah LB 6-0 244 1/25/1994 23 R		46	Scales, Tegray	LB		227		22		Indiana	Cincinnati, Ohio	FA-'18
48 Howard, Travin LB 6-1 219 5/10/1996 22 R Texas Christian Longview, Texas D7A-'18 49 Young, Trevon OLB 6-4 259 4/1/1995 22 R Kouisviile Des Moines, Iowa D6D-'18 51 Lawler, Justin DL 6-4 259 4/1/1995 23 R SMU Pottsboro, Texas D7B-'18 55 Allen, Brian C 6-2 303 10/1/1/1995 22 R Michigan State Hinsdale, III. D4A-'18 56 Martin, Marcus DE 6-2 255 2/16/1995 23 R Stephen F. Austin Greenville, Texas D4A-'18 59 Kiser, Micah LB 6-0 244 1/25/1995 23 R Stephen F. Austin Greenville, Texas D4A-'18 61B Kolone, Jeremiah OL 6-3 316 10/23/1994 23 R San Jose State Falbrook, Calif. FA-'18 61W Murphy, McKay DT 6-4 29 9/5/1996 23 R <td></td>												
53 Lawler, Justin DL 6-4 265 12/23/1994 23 R SMU Pottsboro, Texas D7B-'18 55 Allen, Brian C 6-2 233 10/11/1995 23 R Michigan State Hinsdale, III. D4A-'18 56 Matrin, Marcus DE 6-2 255 21/61/1995 23 R Silppery Rock West Mifflin, Pa. FA-'18 57 Franklin-Myers, John DL 6-4 288 9/26/1996 21 R Stephen F. Austin Greenville, Texas D4B-'18 59 Kiser, Micah LB 6-0 244 1/25/1995 23 R San Jose State Falltrook, Calif. FA-'18 611 Kolone, Jerermiah OL 6-3 216 11/9/1994 23 R San Jose State Alpine, Utah FA-'18 611 Murphy, McKay DT 6-4 295 9/5/1991 26 R Neaber State Alpine, Utah FA-'18 62 Womac, Brian DE 6-2 250 11/9/1995 23 R												
55 Allen, Brian C 6-2 303 10/11/1995 22 R Michigan State Hinsdale, III. D4A-'18 56 Martin, Marcus DE 6-2 255 2/16/1995 23 R Michigan State Hinsdale, III. D4A-'18 57 Franklin-Myers, John DL 6-4 288 9/26/1996 21 R Steppen F. Austin Greenville, Texas D4A-'18 59 Kiser, Micah LB 6-0 244 1/25/1995 23 R Steppen F. Austin Greenville, Texas D5A-'18 6118 Kolone, Jeremiah OL 6-3 316 10/23/1994 23 R San Jose State Fallbrook, Calif. FA-'18 611W Murphy, McKay DT 6-4 255 9/5/1991 26 R Weber State Alpine, Utah FA-'18 62 Womac, Brian DE 6-2 250 1/19/1995 23 R Rice Houston, Texas FA-'18 64 Demby, Jamil OL 6-5 251 6/20/1996 28 R <td></td>												
56 Martin, Marcus DE 6-2 255 2/16/1995 23 R Slippery Rock West Mifflin, Pa. FA-'18 57 Franklin-Myers, John DL 6-4 28 9/26/1996 21 R Stephen F. Austin Greenville, Texas D4B-'18 58 Kiser, Micah LB 6-0 24 1/25/1995 23 R Virginia Baltimore, Md. D5A-'18 611B Kolone, Jeremiah OL 6-3 316 10/23/1994 23 R San Jose State Fallbrook, Calif. FA-'18 611W Murphy, McKay DT 6-4 295 9/5/1991 26 R Weber State Alpine, Utah FA-'18 62 Womac, Brian DE 6-2 250 1/19/1995 23 R Rice Houston, Texas FA-'18 64 Demby, Jamil OL 6-5 321 6/20/196 22 R Maine Vineland, N.J. D6G-'18 69 Joseph-Day, Sebastian DT 6-4 310 3/21/1995 23 R Rut												
59 Kiser, Mican LB 6-0 244 1/25/1995 23 R Virginia Baltimore, Md. D5A-'18 61B Kolone, Jeremiah OL 6-3 316 10/23/1994 23 R San Jose State Fallbrock, Calif. FA-'18 61W Murphy, McKay DT 6-4 25 9/5/1995 23 R Weber State Alpine, Utah FA-'18 62 Womac, Brian DE 6-2 250 1/19/1995 23 R Rice Houston, Texas FA-'18 64 Demby, Jamil OL 6-5 321 6/21/996 23 R Rutgers Stroudsburg, Pa. D66-'18 69 Joseph-Day, Sebastian DT 6-4 310 3/21/1995 23 R Rutgers Stroudsburg, Pa. D66-'18 70 Noteboom, Joseph T 6-5 321 6/19/1995 23 R Texas Chirat D3-'18 71 Hyeamang, Lord DT 6-4 285 12/31/1996 21 R Columbia Lakeville,		56	Martin, Marcus	DE	6-2	255	2/16/1995	23	R	Slippery Rock	West Mifflin, Pa.	FA-'18
61B Kolone, Jeremiah OL 6-3 316 10/23/1994 23 R San Jose State Fallbrock, Calif. FA.'18 61W Murphy, McKay DT 6-4 295 9/5/1991 26 R Weber State Alpine, Utah FA.'18 62 Womac, Brian DE 6-2 250 1/19/1996 22 R Rice Houston, Texas FA.'18 64 Demby, Jamil OL 6-5 321 6/20/1996 22 R Maine Vineland, N.J. D6B-'18 69 Joseph-Day, Sebastian DT 6-4 310 3/21/1995 23 R Rutgers Stroudsburg, Pa. D6C-'18 70 Noteboom, Joseph T 6-5 321 6/19/1995 23 R Texas Christian Plano, Texas D3.'18 71 Hyeamang, Lord DT 6-4 285 12/31/1996 21 R Columbia Lakeville, Minn. FA.'18 8 Mitchell, Steven												
62 Womac, Brian DE 6-2 250 1/19/1995 23 R Rice Houston, Texas FA-'18 64 Demby, Jamil OL 6-5 321 6/20/1996 22 R Maine Vineland, N.J. D6B-'18 69 Joseph-Day, Sebastian DT 6-4 310 3/21/1995 23 R Rutgers Stroudsburg, Pa. D6C-'18 70 Noteboom, Joseph T 6-5 321 6/19/1995 23 R Texas Christian Plano, Texas D3-'18 71 Hyeamang, Lord DT 6-4 25 12/31/1996 21 R Columbia Lakeville, Minn. FA-'18 86 Mitchell, Steven WR 5-10 186 5/2/1994 24 R Southern California Pasadena, Calif. FA-'18		61B	Kolone, Jeremiah	OL	6-3	316	10/23/1994	23	R	San Jose State	Fallbrook, Calif.	FA-'18
64 Demby, Jamil OL 6-5 321 6/20/1996 22 R Maine Vineland, N.J. D6B-'18 69 Joseph-Day, Sebastian DT 6-4 310 3/21/1995 23 R Rutgers Stroudsburg, Pa. D6C-'18 70 Noteboom, Joseph T 6-5 321 6/19/1995 23 R Texas Christian Plano, Texas D3'18 71 Hyeamang, Lord DT 6-4 52 12/31/1996 21 R Columbia Lakeville, Minn. FA-'18 86 Mitchell, Steven WR 5-10 186 5/2/1994 24 R Southerm California Pasadena, Calif. FA-'18												
70 Noteboom, Joseph T 6-5 321 6/19/1995 23 R Texas Christian Plano, Texas D3-'18 71 Hyeamang, Lord DT 6-4 285 12/31/1996 21 R Columbia Lakeville, Minn. FA-'18 86 Mitchell, Steven WR 5-10 186 5/2/1994 24 R Southern California Pasadena, Calif. FA-'18		64	Demby, Jamil	OL	6-5	321	6/20/1996	22	R	Maine	Vineland, N.J.	D6B-'18
71 Hyeamang, Lord DT 6-4 285 12/31/1996 21 R Columbia Lakeville, Minn. FA-'18 86 Mitchell, Steven WR 5-10 186 5/2/1994 24 R Southern California Pasadena, Calif. FA-'18										-	-	
86 Mitchell, Steven WR 5-10 186 5/2/1994 24 R Southern California Pasadena, Calif. FA-'18												
					5-10	186	5/2/1994	24	R	Southern California		

& Denotes Reserve/Did Not Report

LOS ANGELES RAMS POSITIONAL ROSTER

9 F 14 N 16 C 20100101 BA 2050 F 30 C 33 C 33 C 33 C 33 C 33 C 33 C 33 C 34 E 42 K VIDE RECEN VIDE RECEN 10 C 11 F 12 C 13 E 15 T 17 V 18 K 19 S 17 V 18 K 19 S 18 K 19 S 17 V 18 K 19 S 17 V 18 K 19 S 10 C 10 C 17 V 18 K 19 S 10 C 10 C 17 V 18 K 19 S 10 C 10 C	Holley, Nick Gurley II, Todd Davis, Justin Brown, Malcolm Kelly, John WERS (11) Cooper, Pharoh Hodge, KhaDarel Cooks, Brandin Brown, Fred Thompson, Kendal Woods, Robert Kupp, Cooper Natson, JoJo Reynolds, Josh Mitchell, Steven Thomas, Michael	QB QB QB RB RB RB RB RB WR WR WR WR WR	6-2 6-3 6-6 6-4 5-10 6-1 5-11 5-11 5-10 5-11 6-2	209 218 223 222 195 224 199 222 205	9/5/1992 8/26/1994 4/25/1992 10/14/1994 12/5/1994 8/3/1994 11/11/1995 5/15/1993 10/4/1996	25 24 26 23 23 24 22 25	1 R 4 3 R 4 2	Arkansas Texas A&M-Commerce Oregon State California Kent State Georgia	Fayetteville, Ark. Chula Vista, Calif. Pleasanton, Calif. Novato, Calif. Toledo, Ohio Tarboro, N.C. Stockton, Calif.	FA-'17 FA-'18 D3B-'15 D1-'16 FA-'18 D1-'15 FA-'17
14 N 16 C 25B F 33 C 33 C 34 E 42 K 10 C 11 F 12 C 13 E 15 T 17 V 18 K 19 N 83 F 86 N 478 N 82 N 84 H 87 K 87 F 87 F 87 F 87 F 87 F 87 F 84 F 87 F 87 F 84 F 87 F 87 F 87 F <tr td=""> 84 F</tr>	Mannion, Sean Goff, Jared AcKS (5) Holley, Nick Gurley II, Todd Davis, Justin Brown, Malcolm Kelly, John WFRS (11) Cooper, Pharoh Hodge, KhaDarel Cooks, Brandin Brown, Fred Thompson, Kendal Woods, Robert Kupp, Cooper Natson, JoJo Reynolds, Josh Mitchell, Steven Thomas, Michael	QB QB RB RB RB RB RB RB WR WR WR WR	6-6 6-4 5-10 6-1 5-11 5-10 5-11	223 222 195 224 199 222	4/25/1992 10/14/1994 12/5/1994 8/3/1994 11/11/1995 5/15/1993	26 23 23 24 22	4 3 R 4	Oregon State California Kent State Georgia	Pleasanton, Calif. Novato, Calif. Toledo, Ohio Tarboro, N.C.	D3B-'15 D1-'16 FA-'18 D1-'15
16 C 25B H 30 C 33 E 34 E 42 K WIDE RECEN I 10 C 13 E 15 T 12 C 13 E 15 T 17 V 83 F 86 N 88 T 16HT ENDS A 87 K 82 N 84 H 87 K 88 T 84 K <td>Goff, Jared ACKS (5) Holley, Nick Gurley II, Todd Davis, Justin Brown, Malcolm Kelly, John WERS (11) Cooper, Pharoh Hodge, KhaDarel Cooks, Brandin Brown, Fred Thompson, Kendal Woods, Robert Kupp, Cooper Natson, Jolo Reynolds, Josh Mitchell, Steven Thomas, Michael</td> <td>QB RB RB RB RB WR WR WR WR WR</td> <td>6-4 5-10 6-1 5-11 5-10 5-11</td> <td>222 195 224 199 222</td> <td>12/5/1994 8/3/1994 11/11/1995 5/15/1993</td> <td>23 23 24 22</td> <td>R 4</td> <td>California Kent State Georgia</td> <td>Novato, Calif. Toledo, Ohio Tarboro, N.C.</td> <td>FA-'18 D1-'15</td>	Goff, Jared ACKS (5) Holley, Nick Gurley II, Todd Davis, Justin Brown, Malcolm Kelly, John WERS (11) Cooper, Pharoh Hodge, KhaDarel Cooks, Brandin Brown, Fred Thompson, Kendal Woods, Robert Kupp, Cooper Natson, Jolo Reynolds, Josh Mitchell, Steven Thomas, Michael	QB RB RB RB RB WR WR WR WR WR	6-4 5-10 6-1 5-11 5-10 5-11	222 195 224 199 222	12/5/1994 8/3/1994 11/11/1995 5/15/1993	23 23 24 22	R 4	California Kent State Georgia	Novato, Calif. Toledo, Ohio Tarboro, N.C.	FA-'18 D1-'15
25B F 30 C 33 C 34 E 34 F 34 F 10 C 11 F 12 C 13 E 15 T 17 V 18 K 19 N 83 F 86 N 88 T 81 E 82 N 84 F 87 K 87 K 89 F S7 K S9 F S9 F <tr td=""></tr>	Holley, Nick Gurley II, Todd Davis, Justin Brown, Malcolm Kelly, John WERS (11) Cooper, Pharoh Hodge, KhaDarel Cooks, Brandin Brown, Fred Thompson, Kendal Woods, Robert Kupp, Cooper Natson, JoJo Reynolds, Josh Mitchell, Steven Thomas, Michael	RB RB RB WR WR WR WR	6-1 6-1 5-11 5-10 5-11	224 199 222	8/3/1994 11/11/1995 5/15/1993	24 22	4	Georgia	Tarboro, N.C.	D1-'15
30 C 33 E 34 E 42 K VIDE RECEN 10 C 11 F 12 C 13 E 15 T 17 V 18 K 19 N 88 T 16HT ENDS 86 M 88 T 16HT ENDS 87 K 82 N 84 H 87 K 89 H 87 K 89 H	Gurley II, Todd Davis, Justin Brown, Malcolm Kelly, John WERS (11) Cooper, Pharoh Hodge, KhaDarel Cooks, Brandin Brown, Fred Thompson, Kendal Woods, Robert Kupp, Cooper Natson, Jolo Reynolds, Josh Mitchell, Steven Thomas, Michael	RB RB RB WR WR WR WR	6-1 6-1 5-11 5-10 5-11	224 199 222	8/3/1994 11/11/1995 5/15/1993	24 22	4	Georgia	Tarboro, N.C.	D1-'15
33 E 34 E 42 k VIDE RECEN 10 C 11 h 12 C 13 E 15 T 17 V 18 k 19 N 88 T 18 K 19 N 88 T 10HT ENDS 47B N 81 E 82 N 81 E 82 N 84 h 87 k 87 k 87 k 87 k 87 k	Davis, Justin Brown, Malcolm Kelly, John WERS (11) Cooper, Pharoh Hodge, KhaDarel Cooks, Brandin Brown, Fred Thompson, Kendal Woods, Robert Kupp, Cooper Natson, JoJo Reynolds, Josh Mitchell, Steven Thomas, Michael	RB RB WR WR WR WR	6-1 5-11 5-10 5-11	199 222	11/11/1995 5/15/1993	22				
42 K VIDE RECEN 10 C 11 H 12 C 13 E 15 T 17 V 18 K 19 N 83 F 86 N 83 F 86 N 88 T 19 N 83 F 86 N 84 H 82 N 84 H 87 K 87 K	Kelly, John WERS (11) Cooper, Pharoh Hodge, KhaDarel Cooks, Brandin Brown, Fred Thompson, Kendal Woods, Robert Kupp, Cooper Natson, JoJo Reynolds, Josh Mitchell, Steven Thomas, Michael	RB WR WR WR WR	5-10 5-11			25		Southern California		
VIDE RECEN 10 C 11 F 12 C 13 E 15 T 17 V 18 K 19 N 83 F 86 N 104 E 47B N 81 E 82 F 84 F 87 K 84 F 87 K 89 F 9 F 9 F 9 F 9 F 9 F 9 F 9 F 9 F 9 F 9 F 9 F	VERS (11) Cooper, Pharoh Hodge, KhaDarel Cooks, Brandin Brown, Fred Thompson, Kendal Woods, Robert Kupp, Cooper Natson, JoJo Reynolds, Josh Mitchell, Steven Thomas, Michael	WR WR WR WR	5-11	205	10/4/1990	21	3 R	Texas Tennessee	Cibolo, Texas Detroit, Mich.	FA-'15 D6A-'18
10 C 11 F 12 C 13 E 15 T 17 V 18 K 19 N 83 F 83 F 83 F 84 F 84 F 84 F 87 K 84 F 87 K 89 F DFFENSIVE I	Cooper, Pharoh Hodge, KhaDarel Cooks, Brandin Brown, Fred Thompson, Kendal Woods, Robert Kupp, Cooper Natson, JoJo Reynolds, Josh Mitchell, Steven Thomas, Michael	WR WR WR				21	R	rennessee	Detroit, Mich.	D0A- 18
12 C 13 E 15 T 17 V 18 K 19 N 88 T 19 N 88 T 19 N 88 T 19 N 88 T 10HT ENDS 47 B 81 E 82 N 84 F 82 N 84 F 87 K 89 F 0FFENSIVE I	Cooks, Brandin Brown, Fred Thompson, Kendal Woods, Robert Kupp, Cooper Natson, JoJo Reynolds, Josh Mitchell, Steven Thomas, Michael	WR WR	6-2	208	3/7/1995	23	3	South Carolina	Havelock, N.C.	D4B-'16
13 E 15 T 17 V 18 K 19 N 83 F 86 N 88 T 1GHT ENDS 47B N 81 E 82 N 84 F 82 N 84 F 87 K 89 F	Brown, Fred Thompson, Kendal Woods, Robert Kupp, Cooper Natson, JoJo Reynolds, Josh Mitchell, Steven Thomas, Michael	WR		205	1/3/1995	23	R	Prarie View A&M	D'Lo, Miss.	FA-'18
15 T 17 V 18 K 19 N 83 F 86 M 88 T TIGHT ENDS 47 B 82 M 84 H 87 K 89 F DFFENSIVE I	Thompson, Kendal Woods, Robert Kupp, Cooper Natson, JoJo Reynolds, Josh Mitchell, Steven Thomas, Michael		5-10 6-1	183 195	9/25/1993 12/1/1993	24 24	5 1	Oregon State Mississippi State	Stockton, Calif. Jackson, Miss.	T(NE) - '18 FA-'17
18 K 19 N 83 F 86 N 88 T TIGHT ENDS 47B N 81 E 82 K 84 F 87 K 89 F 0FFENSIVE	Kupp, Cooper Natson, JoJo Reynolds, Josh Mitchell, Steven Thomas, Michael		6-2	196	5/14/1992	26	1	Utah	Oklahoma City, Okla.	FA-'18
19 N 83 F 86 N 88 T 10HT ENDS 47B N 81 E 82 N 84 H 87 K 89 H 0FFENSIVE I	Natson, JoJo Reynolds, Josh Mitchell, Steven Thomas, Michael	WR	6-0	195	4/10/1992	26	6	Southern California	Gardena, Calif.	FA-'17
83 F 86 M 88 T 1GHT ENDS 47B M 81 E 82 M 84 F 87 K 89 F DFFENSIVE I	Reynolds, Josh Mitchell, Steven Thomas, Michael	WR WR	6-2 5-7	208 153	6/15/1993 2/1/1994	25 24	2 2	Eastern Washington Akron	Yakima, Wash. Fort Lauderdale, Fla.	D3A-'17 FA-'18
88 T 1GHT ENDS 47B M 81 E 82 M 84 H 87 K 89 H DFFENSIVE I	Thomas, Michael	WR	6-3	196	2/16/1995	23	2	Texas A&M	San Antonio, Texas	D4A-'17
A7B M 47B M 81 E 82 M 84 H 87 K 89 H DFFENSIVE I		WR	5-10	186	5/2/1994	24 24	R	Southern California	Pasadena, Calif.	FA-'18
47B M 81 E 82 M 84 H 87 K 89 H		WR	6-1	189	8/16/1994	24	3	Southern Mississippi	Chicago, III.	D6C-'16
82 N 84 H 87 K 89 H	McElroy, Codey	TE	6-6	258	12/13/1992	25	R	SE Oklahoma State	Frederick, Okla.	FA-'18
84 H 87 K 89 H DFFENSIVE I	Everett, Gerald	TE	6-3	240	6/25/1994	24	2	South Alabama	Decatur, Ga.	D2-'17
87 K 89 F DFFENSIVE I	Mundt, Johnny Hemingway, Temarrick	TE TE	6-4 6-5	233 246	11/23/1994 7/30/1993	23 25	1 2	Oregon South Carolina State	Modesto, Calif. Loris, S.C.	FA-'17 D6A-'16
OFFENSIVE I	Krieger-Coble, Henry	TE	6-4	246	6/12/1992	26	1	lowa	Mount Pleasant, Iowa	FA-'17
	Higbee, Tyler	TE	6-6	255	1/1/1993	25	3	Western Kentucky	Clearwater, Fla.	D4A-'16
	LINE (14) Allen, Brian	С	6-2	303	10/11/1995	22	R	Michigan State	Hinsdale, III.	D4A-'18
60 E	Eldrenkamp, Jake	OL	6-5	305	3/4/1994	24	1	Washington	Medina, Wash.	FA-'17
61B K	Kolone, Jeremiah	OL	6-3	316	10/23/1994	23	R	San Jose State	Fallbrook, Calif.	FA-'18
	Williams, Darrell Demby, Jamil	T OL	6-5 6-5	303 321	8/3/1993 6/20/1996	24 22	3 R	South Florida Maine	Orlando, Fla. Vineland, N.J.	FA-'15 D6B-'18
	Sullivan, John	С	6-4	312	8/8/1985	33	11	Notre Dame	Old Greenwich, Conn.	FA-'17
	Blythe, Austin	С	6-3	298	6/16/1992	26	3	lowa	Williamsburg, Iowa	W(IND)-'17
	Brown, Jamon Noteboom, Joseph	G T	6-4 6-5	340 321	3/15/1993 6/19/1995	25 23	4 R	Louisville Texas Christian	Louisville, Ky. Plano, Texas	D3A-'15 D3-'18
72 N	Neary, Aaron	OL	6-4	299	11/15/1992	25	1	Eastern Washington	Richland, Wash.	W(PHI)-'17
73 L	Lucas, Cornelius	Т	6-9	328	7/18/1991	26	4	Kansas State	New Orleans, La.	FA-'17
	Saffold III, Rodger	G T	6-5 6-7	323 330	6/6/1988 12/12/1981	30 36	9 13	Indiana LSU	Bedford, Ohio	D2-'10 FA-'17
	Whitworth, Andrew Havenstein, Rob	т	6-8	330	5/13/1992	36 26	4	Wisconsin	Monroe, La. Mount Airy, Md.	D2-'15
DEFENSIVE		·	00	000	0/10/1002	20			mount / my, mu.	52 10
	Lawler, Justin	DL	6-4	265	12/23/1994	23	R	SMU	Pottsboro, Texas	D7B-'18
56 N	Martin, Marcus	DE	6-2	255	2/16/1995	23	R	Slippery Rock	West Mifflin, Pa.	FA-'18
57 F	Franklin-Myers, John	DL	6-4	288	9/26/1996	21	R	Stephen F. Austin	Greenville, Texas	D4B-'18
	Murphy, McKay	DT	6-4	295	9/5/1991	26	R	Weber State	Alpine, Utah	FA-'18
	Womac, Brian	DE	6-2	250	1/19/1995	23	R	Rice	Houston, Texas	FA-'18
	Clements, Chunky	DT	6-2	301	12/3/1994	23	1	Illinois	Dayton, Ohio	FA-'18
	Joseph-Day, Sebastian Hyeamang, Lord	DT DT	6-4 6-4	310 285	3/21/1995 12/31/1996	23 21	R R	Rutgers Columbia	Stroudsburg, Pa. Lakeville, Minn.	D6C-'18 FA-'18
	Brockers, Michael	DL	6-5	305	12/21/1990	27	7	LSU	Houston, Texas	D1-'12
	Easley, Dominique	DT	6-2	263	4/28/1992	26	4	Florida	Staten Island, N.Y.	FA-'16
	Smart, Tanzel	DT	6-1	295	11/6/1994	23	2	Tulane	Baton Rouge, La.	D6A-'17
93 5	Suh, Ndamukong	DT	6-4	313	1/6/1987	31	9	Nebraska	Portland, Ore.	FA-'18
	Bryant, Omarius	DT	6-3	310	10/26/1994	23	1	Western Kentucky	Byram, Miss.	FA-'17
	Westbrooks, Ethan	DL	6-4	287	11/15/1990	27	5	West Texas A&M	Oakland, Calif.	FA-'14
	Fox, Morgan Davis, Ryan	DE DE	6-3 6-2	275 260	9/12/1994 2/24/1989	23 29	3 6	Colorado State Pueblo Bethune-Cookman	Colorado Springs, Colo. Tampa, Fla.	FA-'16 FA-'18
	Donald, Aaron&	DT	6-1	280	5/23/1991	27	5	Pittsburgh	Pittsburgh, Pa.	D1B-'14
INEBACKER										
	Barron, Mark	LB	6-2	230	10/27/1989	28	7	Alabama	Mobile, Ala.	T(TB)-'14
	Okoronkwo, Ogbonnia*	OLB	6-2	253	4/24/1995	23	R	Oklahoma	Houston, Texas	D5B-'18
	Scales, Tegray	LB	6-0	227	5/10/1996	22	R	Ingiana	Cincinnati, Ohio	FA-'18
	Howard, Travin	LB	6-1	219	5/10/1996	22	R	Texas Christian	Longview, Texas	D7A-'18
	Young, Trevon Ebukam, Samson	OLB OLB	6-4 6-3	259 245	4/1/1995 5/9/1995	23 23	R 2	Louisville Eastern Washington	Des Moines, Iowa Portland, Ore.	D6D-'18 D4B-'17
	Ebukam, Samson Price, Ejuan	OLB	6-3 5-11	245 255	5/9/1995 1/30/1993	23 25	2	Pittsburgh	Portland, Ore. Rankin, Pa.	D4B-17 D7-'17
	Wilson, Ramik	LB	6-2	233	8/19/1992	26	4	Georgia	Tampa, Fla.	FA-'18
	Hager, Bryce	LB	6-1	230	5/4/1992	26	4	Baylor	Austin, Texas	D7A-'15
58 L	Littleton, Cory	LB	6-3	228	11/18/1993	24	3	Washington	Spring Valley, Calif.	FA-'16
	Kiser, Micah	LB	6-0	244	1/25/1995	23	R	Virginia	Baltimore, Md.	D5A-'18
96 L SECONDARY	Longacre, Matt Y (17)	OLB	6-3	265	9/21/1991	26	4	Northwest Missouri State	Omaha, Neb.	FA-'15
	Joyner, Lamarcus	S	5-8	191	11/27/1990	27	5	Florida State	Miami, Fla.	D2-'14
	Talib, Aqib	СВ	6-1	209	2/13/1986	32	11	Kansas	Richardson, Texas	T(DEN)-'18
	Peters, Marcus	CB	6-0	195	1/9/1993	25	4	Washington	Oakland, Calif.	T(KC)-'18
	Robey-Coleman, Nickell	CB	5-8	180	1/17/1992	26	6	Southern California	Frostproof, Fla.	FA-'17
	Countess, Blake	DB	5-10 6 1	191	8/8/1993 5/16/1992	25 26	3	Auburn Georgia Tech	Owings Mills, MD Columbus, Ohio	FA-'16
	Johnson, Isaiah Nixon, Taurean	DB CB	6-1 5-10	210 185	5/16/1992 2/7/1991	26	3 1	Georgia Tech Tulane	Columbus, Ohio Baton Rouge, La.	FA-'16 FA-'17
	Hill, Troy	CB	5-11	183	8/29/1991	26	4	Oregon	Youngstown, Ohio	W(NE) - '15
	Mikell, Curtis	DB	5-8	181	11/25/1995	22	R	Southern Miss	Bassfield, Miss.	FA-'18
0000 10	Laguda, Afolabi	DB	6-1	214	7/28/1995	23	R	Colorado	Snellville, Ga.	FA-'18
35 L	Hatfield, Dominique	CB	5-10	178	12/13/1994	23	2	Utah	Los Angeles, Calif.	FA-'17
35 L 36 ⊦	Shields, Sam	CB	5-11	178	12/8/1987	30	7	Miami	Sarasota, Fla	FA-'18
35 L 36 H 37 S	Parker, Steven	DB	6-1	210	12/14/1995	22	R	Oklahoma	Tulsa, Okla.	FA-'18
35 L 36 H 37 S 38 F		S DB	5-11	207	10/27/1994	23	3 R	Midwestern State	Spring, Texas	W(AZ) - '16
35 L 36 H 37 S 38 F 41 C	Christian, Marqui	DR	6-0	209 209	12/5/1994	23 22	R 2	Kent State Boston College	Toledo, Ohio West Hyattsville, Md.	FA-'18 D3B-'17
35 L 36 H 37 S 38 F 41 C 42W H	Holley, Nate	.9	6-0							
35 L 36 H 37 S 38 F 41 C 42W H 43 J	Holley, Nate Johnson III, John	S CB	6-0 5-11		12/19/1995 11/29/1995			Oklahoma State		
35 L 36 H 37 S 38 F 41 C 42W H 43 J	Holley, Nate Johnson III, John Richards, Ramon	S CB	6-0 5-11	188	11/29/1995	22	R	Oklahoma State	San Antonio, Texas	FA-'18
35 L 36 H 37 S 38 F 41 C 42W H 43 J 47W F SPECIALISTS 4 Z	Holley, Nate Johnson III, John Richards, Ramon 'S (4) Zuerlein, Greg	СВ	5-11 6-0	188 191	11/29/1995	22 30	R 7	Missouri Western	San Antonio, Texas Lincoln, Neb.	FA-'18 D6-'12
35 L 36 H 37 S 38 F 41 C 42W H 43 J 47W F SPECIALISTS 4 Z 5 F	Holley, Nate Johnson III, John Richards, Ramon 'S (4)	СВ	5-11	188	11/29/1995	22	R		San Antonio, Texas	FA-'18

Denotes on the Active/Physically Unable to Perform (PUP) & Denotes Reserve/Did Not Report

LOS ANGELES RAMS 2018 TRANSACTIONS

DATE NAME January 8 WR Fred Brown January 8 DT Omarius Brvant C Jake Eldrenkamp January 8 January 8 CB Dominique Hatfield January 8 TE Henry Krieger-Coble January 8 TE Johnny Mundt January 8 CB Taurean Nixon January 8 OLB Ejuan Price January 8 **RB** Sam Rogers Januarv 8 **CB** Marcus Savles February 22 T Michael Dunn March 6 S Lamarcus Jovner DB Sam Shields March 8 March 9 LS Jake McQuaide March 12 **RB** Malcolm Brown March 12 K Sam Ficken CB Troy Hill March 12 March 12 OLB Matt Longacre March 14 **CB** Marcus Peters March 14 CB Aqib Talib OLB Robert Quinn March 14 LB Alec Ogletree March 14 March 19 DT Dominique Easley March 22 C John Sullivan March 26 I B Ramik Wilson April 5 WR Brandon Cooks April 6 April 6 CB Kayvon Webster DT Ndamukong Suh April 12 April 16 DB Marcus Sayles T Cornelius Lucas T Darrell Williams RB Malcolm Brown April 16 April 16 K Sam Ficken April 16 April 16 CB Trov Hill . May 1 WR LaQuvionte Gonzalez May 1 WR Ricky Jeune G Jeremiah Kolone May 1 May 1 May 1 WR Steven Mitchell DT McKay Murphy May 2 DB Curtis Mickell May 2 LB Tegray Scales May 4 May 14 CB Ramon Richards OLB Carlos Thompson May 14 May 14 **RB** Nick Holley DB Afolabi Laguda May 14 May 14 TE Codey McElroy DB Steven Parker May 14 QB Luis Perez May 14 May 15 DE Brian Womac FB Sam Rogers May 15 **RB** Lenard Tillery May 15 DT Dalton Keen DB Chucky Williams May 15 May 15 RB Larry Rose III May 17 May 21 DT Dalton Keene DT Chunky Clements June 5 T Michael Dunn DB Nate Holley June 8 June 8 C Brian Allen G Jamil Demby June 8 June 8 DE John Franklin LB Travin Howard June 8 NT Sebastian Joseph June 8 RB John Kelly June 8 June 8 I B Micha Kise DE Justin Lawler June 8 T Joseph Noteboom June 8 LB Ogbonnia Okoronkwo June 8 LB Trevon Young June 8 June 18 RB Larry Rose III June 18 DB Chucky Williams Julv 24 WR LaQuvionte Gonzalez WR Ricky Jeune July 24 July 24 DT Dominique Easley July 24 OLB Ogbonnia Okoronkwo July 24 OL Jeremiah Kolone S Lamarcus Joyner July 25 July 26 S Lamarcus Jovner DT Aaron Donald July 27 July 28 OL Jeremiah Kolone July 30 WR Aaron Lacombe July 30 WR Kendal Thompson Aug. 4 Aug. 6 **OLB Garrett Sickels** DE Marcus Martin Aug. 11 Aug. 11 DB Kevin Peterson DT Lord Hyeamang Aug. 20 DT Dominique Easley

MOVE Signed Reserves/Futures Contract Signed Designated Franchise Player Signed Signed Tendered Tendered Tendered Tendered Acquired Via Trade From KC Acquired Via Trade From DEN Traded to MIA Traded to NYG Signed Signed Signed Acquired Via Trade From NE Terminated, Vested Veteran, all contracts Signed Waived Signed Signed Signed Exclusive Rights Contract Signed Exclusive Rights Contract Signed Exclusive Rights Contract Signed Signed Signed Signed Signed Signed Signed Signed Waived/Injured Signed Signed Signed Signed Signed Signed Waived Waived Signed Signed Awarded Off Waivers Waived Signed Waived Signed Draft Selection Signed Waived Waived Waived Waived Declared Physically Unable Perform Declared Physically Unable Perform Declared Non-Football Injury Declared Non-Football Injury Passed Physical Declared Did Not Report Passed Physical Waived/injured, Prior to cut to 53 Signed Waived/Injured Prior to cut to 53 Signed Reserve/Injured; prior to cut to 53 Signed

Passed Physical

HOW THE 2018 LOS ANGELES RAMS WERE BUILT

	DRAFTEES (33)	FREE /	AGENTS (49)	TRAD	DES/WAIVERS (8)
2018	T Joseph Noteboom (3)	DT	Chunky Clements (FA)	WR	Brandin Cooks (T-NE)
	OL Brian Allen (4a)	DE	Ryan Davis (FA)	СВ	Marcus Peters (T-KC)
	DE John Franklin-Myers (4b)	WR	KhaDarel Hodge (FA)		Aqib Talib (T-DEN)
	LB Micah Kiser (5a)	DB	Nate Holley (UDFA)		,
	OLB Ogbonnia Okoronkwo (5b)	RB	Nick Holley (UDFA)		
	RB John Kelly (6a)	DT	Lord Hyeamang (FA)		
	OL Jamil Demby (6b)	C	Jeremiah Kolone (UDFA)		
	DL Sebastian Joseph (6c)	S	Afolabi Laguda (UDFA)		
	OLB Trevon Young (6d)	DE	Marcus Martin (FA)		
	LB Travin Howard (7a)	TE	Codey McElroy (UDFA)		
	DL Justin Lawler (7b)	CB	Curtis Mikell (UDFA)		
		WR	Steven Mitchell (UDFA)		
		DT	McKay Murphy (UDFA)		
		WR	JoJo Natson (FA)		
		S	Steven Parker (UDFA)		
		QB	Luis Perez (UDFA)		
		CB	Ramon Richards (UDFA)		
		LB	Tegray Scales (UDFA)		
		СВ	Sam Shields (FA)		
		DT	Ndamukong Suh (FA)		
		WR	Kendal Thompson (FA)		
		LB	Ramik Wilson (FA)		
		DE	Brian Womac (UDFA)		
2017	TE Gerald Everett (2)	QB	Brandon Allen (FA)	С	Austin Blythe (W-IND)
	WR Cooper Kupp (3a)	WR	Fred Brown (FA)	C/G	Aaron Neary (W-PHI)
	S John Johnson III (3b)	DT	Omarius Bryant (UDFA)		,
	WR Josh Reynolds (4a)	RB	Justin Davis (UDFA)		
	OLB Samson Ebukam (4b)	C	Jake Eldrenkamp (UDFA)		
	DT Tanzel Smart (6)	ĸ	Sam Ficken (FA)		
	OLB Ejuan Price (7)	CB	Dominique Hatfield (UDFA)		
		TE	Henry Krieger-Coble (FA)		
		T	Cornelius Lucas (FA)		
		TE	Johnny Mundt (UDFA)		
		CB	Taurean Nixon (FA)		
		CB	Nickell Robey-Coleman (FA)		
		С	John Sullivan (FA)		
		Т	Andrew Whitworth (FA)		
		WR	Robert Woods (FA)		
016	OB lared $Ooff(1)$	CD	Blake Countage (EA)	e	Margui Christian (M/ AZ)
2016	QB Jared Goff (1)	CB	Blake Countess (FA)	S	Marqui Christian (W-AZ)
	TE Tyler Higbee (4a)	DT	Dominique Easley (FA)		
	WR Pharoh Cooper (4b)	DE	Morgan Fox (UDFA)		
	TE Temarrick Hemingway (6a)	CB	Isaiah Johnson (FA)		
	WR Michael Thomas (6c)	OLB	Cory Littleton (UDFA)		
2015	RB Todd Gurley II (1)	RB	Malcolm Brown (UDFA)	CB	Troy Hill (W-NE)
	T Rob Havenstein (2)	LB	Matt Longacre (UDFA)		
	G Jamon Brown (3a)	Т	Darrell Williams (UDFA)		
	QB Sean Mannion (3b)		· · ·		
	LB Bryce Hager (7)				
2014	CB Aaron Donald (1)	DE	Ethan Westbrooks (UDFA)	LB	Mark Barron (T-TB)
	S Lamarcus Joyner (2)			20	(1,12)
2012	DL Michael Brockers (1)	Р	Johnny Hekker (UDFA)		
012	DL Michael Brockers (1) K Greg Zuerlein (6)	Ρ	Johnny Hekker (UDFA)		

2010 OL Rodger Saffold (2)

FA - Free Agent; UFA - Unrestricted Free Agent; UDFA - Undrafted Free Agent; RFA - Restricted Free Agent; W - Waivers; T - Trade

National Football League Game Summary

NFL Copyright © 2018 by The National Football League. All rights reserved. This summary and play-by-play is for the express purpose of assisting media in their coverage of the game; any other use of this material is prohibited without the written permission of the National Football League. Updated: 8/26/2018

	day, 8/25/2	2018			Houston Texans a at Los Angeles Memori	-				5	Start Time: 1:07	
					Game Day	Weather —						
	ther: Sunny door on Tur							Temp: 80	° F (26.7° C) Hu		v: 56%, Wind: S\ Dutdoor Weather	
					Offi	cials						
Re	eferee: Hoo	chuli, Sh	awn (83)		Umpire: Elliso	n, Rov (81)			Down Judge: (Camp,	Ed (134)	
	Judge: Bra				Field Judge: Hill,				Side Judge: I			
Back	Judge: Ma	rtinez, R	ich (39)		Replay Official: Made	en, Carl (0)						
					Lin	eups						
		ŀ	louston Texans			•		١٥	s Angeles Ram	16		
	Offens				Defense			Offense		15	Defense	
WR	10 D.Hopki	ns	RDE	95	C.Covington	WR	10	P.Cooper		DE	90 M.Brockers	
	70 J.Daven				D.Reader	TE		T.Hemingway			93 N.Suh	
	64 S.Kelem	•	LDE	99	J.Watt	LT		J.Noteboom		DT 9	95 E.Westbrooks	5
С	66 N.Martir	า	S	38	J.Reid	LG	72	A.Neary	W	ILL 9	96 M.Longacre	
RG	73 Z.Fulton	ı	MIKE	55	B.McKinney	С		A.Blythe	C	OLB !	50 S.Ebukam	
RT	74 K.Lamm	ı	WILL	41	Z.Cunningham	RG		J.Brown		ILB !	58 C.Littleton	
TE	84 R.Griffin	n			J.Clowney	WR	11	K.Hodge		ILB !	52 R.Wilson	
WR	13 B.Miller		LCB		J.Joseph	WR		F.Brown	L	LCB 2	22 M.Peters	
QB	4 D.Watso	on	RCB	20	J.Bademosi	RT	63	D.Williams	F	RCB 2	21 A.Talib	
	83 J.Thoma	as	FS	32	T.Mathieu	QB	14	S.Mannion			43 J.Johnson	
RB	26 L.Miller		SS	25	K.Jackson	НВ	34	M.Brown		FS 2	20 L.Joyner	
			C									
Bray, WR 3 K.Drumr 4 D.Virgin, Swanson,	R 12 B.Elling mond, RB 28 , CB 37 A.Cl , S 43 C.Mo	ton, WR 8 A.Blue hachere, ore, CB	17 V.Smith, WR 18 , S 29 A.Hal, S 31 T S 39 I.Campbell, R 14 B.Jones, FB 45 J	3 S.C Dec B 40 .Pros	sch, LS 46 J.Weeks, ILB	15 K.Thomp B.Countess, 33 C.Mikell, S.Parker, S	son, RB 2 DB 3 41 M	WR 18 C.Kupp 5 Ni.Holley, DE 5 A.Laguda, Cl .Christian, DB	, WR 19 J.Natso 27 I.Johnson, (3 36 D.Hatfield, 2 N.Holley, RB	8 B.Alle n, CB CB 31 CB 37 42 J.K	en, WR 12 B.Coo 23 N.Robey, DB T.Nixon, CB 32 ⁻ S.Shields, DB 38 elly, LS 44 J.McQ	24 F.Hill, D 3 Quaide,
2.Bray, WR 3 K.Drumr 4 D.Virgin 5.Swanson, 7 K.Gilchri 8.Peters, O 6.Opara, C/ 1T 67 M.Ha 7 D.Quess 4.Pruitt, W	x 12 B.Elling mond, RB 2 , CB 37 A.Cl , S 43 C.Moo ist, OLB 48 LB 53 D.Ejic /G 61 K.Full ardison, DE senberry, C/ R 86 J.Wea	ton, WR 8 A.Blue, hachere, ore, CB D.Bellam ofor, OLE er, G/T 6 68 N.Th G 78 A.C h, TE 88	K 6 N.Rose, P 8 T.I 17 V.Smith, WR 18 , S 29 A.Hal, S 31 T S 39 I.Campbell, R 44 B.Jones, FB 45 J 19, ILB 49 J.Keyes, J 57 B.Scarlett, OLE 52 C.Slade, T 63 R.J urman, T 72 J.Jone Coyle, TE 81 J.Robir	S.C Dec B 40 Pros ILB 58 John s-Sn son /atki	oates, RB 21 T.Ervin, S coud, RB 33 T.Pope, CB) L.Coleman, RB 42 sch, LS 46 J.Weeks, ILB 50 B.Heeney, ILB 52 P.Kalambayi, NT 60 son, C/G 65 G.Mancz, hith, T 75 M.Rankin, G , TE 82 M.Lengel, TE 85 ns, NT 92 B.Dunn, DE	15 K.Thomp B.Countess, 33 C.Mikell, S.Parker, S 4 LB 46 T.Sca T.Young, OL J.Franklin, L J.Kolone, DE S.Joseph, D	son, RB 2 DB 3 41 M es, 0 B 51 B 59 5 62 I T 71	WR 18 C.Kupp 5 Ni.Holley, DE 5 A.Laguda, CE Christian, DB 4 28 47 R.Richarc E.Price, DL 53 M.Kiser, OL 60 3.Womac, OL 6 L.Hyeamang, T	5 J.Hekker, QB 8 , WR 19 J.Natso 3 27 I.Johnson, 6 3 36 D.Hatfield, 42 N.Holley, RB 4 Is, TE 47 C.McEl J.Lawler, LB 54 J.Eldrenkamp, 4 J.Demby, DT	8 B.Alle n, CB CB 31 CB 37 42 J.K roy, L B.Haq DT 61 67 C.C 82 J.I	23 N.Robey, DB T.Nixon, CB 32 S.Shields, DB 38	24 F.Hill, D Juaide, DLB 49 h, DL 57 1 Mitchell
2.Bray, WR 23 K.Drumr 34 D.Virgin 5.Swanson, 47 K.Gilchri 3.Peters, O 4.Opara, C/ 17 67 M.Ha 77 D.Quess 4.Pruitt, W	x 12 B.Elling mond, RB 2 , CB 37 A.Cl , S 43 C.Moo ist, OLB 48 LB 53 D.Ejic /G 61 K.Full ardison, DE senberry, C/ R 86 J.Wea	ton, WR 8 A.Blue, hachere, ore, CB D.Bellam ofor, OLE er, G/T (68 N.Th G 78 A.C h, TE 88 Kamalu,	K 6 N.Rose, P 8 T.I 17 V.Smith, WR 18 , S 29 A.Hal, S 31 T S 39 I.Campbell, R 14 B.Jones, FB 45 J 19, ILB 49 J.Keyes, 3 57 B.Scarlett, OLE 52 C.Slade, T 63 R.J urman, T 72 J.Jone Coyle, TE 81 J.Robir J.Akins, DE 91 C.W NT 96 D.Kilgo, DE 9	3 S.C Dec B 40 Pros ILB 5 3 58 John s-Sm s-Sm nson /atki 97 A	oates, RB 21 T.Ervin, S coud, RB 33 T.Pope, CB) L.Coleman, RB 42 sch, LS 46 J.Weeks, ILB 50 B.Heeney, ILB 52 P.Kalambayi, NT 60 son, C/G 65 G.Mancz, hith, T 75 M.Rankin, G , TE 82 M.Lengel, TE 85 ns, NT 92 B.Dunn, DE	15 K.Thomp B.Countess, 33 C.Mikell, S.Parker, S 4 LB 46 T.Sca T.Young, OL J.Franklin, L J.Kolone, DB S.Joseph, D TE 87 H.Krie	son, RB 2 DB 3 41 M es, 0 B 51 B 59 5 62 I T 71	WR 18 C.Kupp 5 Ni.Holley, DE 5 A.Laguda, CE Christian, DB 4 28 47 R.Richard E.Price, DL 53 M.Kiser, OL 60 3.Womac, OL 6 L.Hyeamang, T Coble, DT 91 D	5 J.Hekker, QB & WR 19 J.Natso 27 I.Johnson, G 36 D.Hatfield, 2 N.Holley, RB 4 Is, TE 47 C.McEl J.Lawler, LB 54 J.Eldrenkamp, I 4 J.Demby, DT 73 C.Lucas, TE .Easley, DT 92 T	8 B.Alle n, CB CB 31 CB 37 42 J.K roy, L B.Hag DT 61 67 C.C 82 J.I F.Sma	23 N.Robey, DB T.Nixon, CB 32 S.Shields, DB 38 elly, LS 44 J.McC B 48 T.Howard, 0 ger, C 55 Br.Aller M.Murphy, OL 6 Clements, DT 69 Mundt, WR 86 S. rt, DT 94 O.Brya	24 F.Hill, D Juaide, DLB 49 h, DL 57 1 Mitchell nt, DE 9
2.Bray, WR 23 K.Drumr 34 D.Virgin, 5.Swanson, 47 K.Gilchri 3.Peters, O 4.Opara, C/ MT 67 M.Ha 77 D.Quess 4.Pruitt, W 03 J.Heath, 4. Colvin, Ri 4.Colvin, Ri	R 12 B.Elling mond, RB 2 , CB 37 A.Cl , S 43 C.Moo ist, OLB 48 LB 53 D.Ejio /G 61 K.Full ardison, DE senberry, C/ R 86 J.Wea , OLB 94 U.H airn, WR 14 B 27 D.Fore ewis, OLB 5	ton, WR 8 A.Blue hachere, ore, CB ⁴ D.Bellam ofor, OLE er, G/T (68 N.Th G 78 A.C h, TE 88 Kamalu, C.Thom man, CB 9 W.Mer	K 6 N.Rose, P 8 T.I 17 V.Smith, WR 18 , S 29 A.Hal, S 31 T S 39 I.Campbell, R 44 B.Jones, FB 45 J by, ILB 49 J.Keyes, J 57 B.Scarlett, OLE 52 C.Slade, T 63 R.J urman, T 72 J.Jone Coyle, TE 81 J.Robir J.Akins, DE 91 C.W NT 96 D.Kilgo, DE 9 - Did Not Play — pson, WR 15 W.Ful J 30 K.Johnson, CB cilus, T 76 S.Hende	3 S.C .Dec B 40 .Pros ILB 58 John s-Sn s-Sn hson /atki 97 A ller, 35 J erson	Coates, RB 21 T.Ervin, S coud, RB 33 T.Pope, CB D L.Coleman, RB 42 sch, LS 46 J.Weeks, ILB 50 B.Heeney, ILB 52 P.Kalambayi, NT 60 son, C/G 65 G.Mancz, nith, T 75 M.Rankin, G , TE 82 M.Lengel, TE 85 ns, NT 92 B.Dunn, DE Blackson WR 16 K.Coutee, CB 22 Kelly, ILB 51 D.Cole, n, G 79 M.Gentry, TE 89	15 K.Thomp B.Countess, 33 C.Mikell, S.Parker, S 4 LB 46 T.Sca T.Young, OL J.Franklin, L J.Kolone, DE S.Joseph, D TE 87 H.Krie R.Davis QB 9 L.Peree RB 33 J.Dav R.Saffold, T J.Reynolds,	son, RB 2 DB 3 11 M es, C B 51 B 59 6 62 I F 71 c, QE c, QE is, O 77 A WR 8	WR 18 C.Kupp 5 Ni.Holley, DE 5 A.Laguda, CE Christian, DB 4 28 47 R.Richard E.Price, DL 53 M.Kiser, OL 60 3.Womac, OL 6 L.Hyeamang, 1 Coble, DT 91 D 4 16 J.Goff, WR LB 45 O.Okorou Whitworth, T 28 M.Thomas, 7	5 J.Hekker, QB 8 WR 19 J.Natso 27 I.Johnson, 0 36 D.Hatfield, 2 N.Holley, RB 4 s, TE 47 C.McEl J.Lawler, LB 54 J.Eldrenkamp, I 4 J.Demby, DT 73 C.Lucas, TE Easley, DT 92 T Did Not Play 17 R.Woods, LE hkwo, DE 56 M.I 79 R.Havenstein TE 89 T.Higbee,	B B.Alle n, CB CB 31 CB 31 CB 37 A2 J.K roy, L1 B.Hag DT 61 67 C.C 82 J.I T.Sma 3 26 M Martin , TE 8 DE 97	23 N.Robey, DB T.Nixon, CB 32 S.Shields, DB 38 elly, LS 44 J.McQ B 48 T.Howard, 0 ger, C 55 Br.Aller M.Murphy, OL 6 Clements, DT 69 Mundt, WR 86 S. rt, DT 94 O.Brya 1.Barron, RB 30 T , C 65 J.Sullivan, 1 G.Everett, WR 7 M.Fox	24 F.Hill, D Juaide, DLB 49 n, DL 57 1 Mitchell nt, DE 9 G 76 83
2.Bray, WR 3 K.Drumr 4 D.Virgin, 5.Swanson, 7 K.Gilchri 8.Peters, O 6.Opara, C/ 1T 67 M.Ha 7 D.Quess 1.Pruitt, W 3 J.Heath, 6 7 K.Fairba 6.Colvin, Rf 0LB 54 L.Le	R 12 B.Elling mond, RB 2 , CB 37 A.Cl , S 43 C.Moo ist, OLB 48 LB 53 D.Ejio /G 61 K.Full ardison, DE senberry, C/ R 86 J.Wea , OLB 94 U.H airn, WR 14 B 27 D.Fore ewis, OLB 5	ton, WR 8 A.Blue hachere, ore, CB D.Bellam ofor, OLE er, G/T (6 68 N.Th G 78 A.C h, TE 88 Kamalu, C.Thom man, CB	K 6 N.Rose, P 8 T.I 17 V.Smith, WR 18 , S 29 A.Hal, S 31 T S 39 I.Campbell, R 44 B.Jones, FB 45 J by, ILB 49 J.Keyes, J 57 B.Scarlett, OLE 52 C.Slade, T 63 R.J urman, T 72 J.Jone Coyle, TE 81 J.Robir J.Akins, DE 91 C.W NT 96 D.Kilgo, DE 9 - Did Not Play — pson, WR 15 W.Ful J 30 K.Johnson, CB cilus, T 76 S.Hende	3 S.C .Dec B 40 .Pros ILB 58 John s-Sn s-Sn hson /atki 97 A ller, 35 J erson	Coates, RB 21 T.Ervin, S coud, RB 33 T.Pope, CB D L.Coleman, RB 42 sch, LS 46 J.Weeks, ILB 50 B.Heeney, ILB 52 P.Kalambayi, NT 60 son, C/G 65 G.Mancz, hith, T 75 M.Rankin, G , TE 82 M.Lengel, TE 85 ns, NT 92 B.Dunn, DE .Blackson WR 16 K.Coutee, CB 22 .Kelly, ILB 51 D.Cole,	15 K.Thomp B.Countess, 33 C.Mikell, S.Parker, S 4 LB 46 T.Sca T.Young, OL J.Franklin, L J.Kolone, DE S.Joseph, D TE 87 H.Krie R.Davis QB 9 L.Peree RB 33 J.Dav R.Saffold, T J.Reynolds,	son, RB 2 DB 3 11 M es, C B 51 B 59 6 62 I F 71 c, QE c, QE is, O 77 A WR 8	WR 18 C.Kupp 5 Ni.Holley, DE 5 A.Laguda, CE Christian, DB 4 28 47 R.Richard E.Price, DL 53 M.Kiser, OL 60 3.Womac, OL 6 L.Hyeamang, 1 Coble, DT 91 D 4 16 J.Goff, WR LB 45 O.Okorou Whitworth, T 28 M.Thomas, 7	5 J.Hekker, QB 8 WR 19 J.Natso 27 I.Johnson, 0 36 D.Hatfield, 2 N.Holley, RB 4 s, TE 47 C.McEl J.Lawler, LB 54 J.Eldrenkamp, I 4 J.Demby, DT 73 C.Lucas, TE Easley, DT 92 T Did Not Play 17 R.Woods, LE hkwo, DE 56 M.I 79 R.Havenstein TE 89 T.Higbee,	B B.Alle n, CB CB 31 CB 31 CB 37 A2 J.K roy, L1 B.Hag DT 61 67 C.C 82 J.I T.Sma 3 26 M Martin , TE 8 DE 97	23 N.Robey, DB T.Nixon, CB 32 S.Shields, DB 38 elly, LS 44 J.McQ B 48 T.Howard, 0 ger, C 55 Br.Aller M.Murphy, OL 6 Clements, DT 69 Mundt, WR 86 S. rt, DT 94 O.Brya 1.Barron, RB 30 T , C 65 J.Sullivan, 1 G.Everett, WR 7 M.Fox	24 F.Hill, D Juaide, DLB 49 n, DL 57 1 Mitchell nt, DE 9 G 76 83
2.Bray, WR 23 K.Drumr 34 D.Virgin, 5.Swanson, 47 K.Gilchri 3.Peters, O (Copara, C/ NT 67 M.Ha 77 D.Quess 4.Pruitt, W 33 J.Heath, 3 J.Heath, Colvin, Rf DLB 54 L.Le	R 12 B.Elling mond, RB 2 , CB 37 A.Cl , S 43 C.Moo ist, OLB 48 LB 53 D.Ejio /G 61 K.Full ardison, DE senberry, C/ R 86 J.Wea , OLB 94 U.H airn, WR 14 B 27 D.Fore ewis, OLB 5	ton, WR 8 A.Blue hachere, ore, CB ⁴ D.Bellam ofor, OLE er, G/T (68 N.Th G 78 A.C h, TE 88 Kamalu, C.Thom man, CB 9 W.Mer	K 6 N.Rose, P 8 T.I 17 V.Smith, WR 18 , S 29 A.Hal, S 31 T S 39 I.Campbell, R 44 B.Jones, FB 45 J by, ILB 49 J.Keyes, J 57 B.Scarlett, OLE 52 C.Slade, T 63 R.J urman, T 72 J.Jone Coyle, TE 81 J.Robir J.Akins, DE 91 C.W NT 96 D.Kilgo, DE 9 - Did Not Play — pson, WR 15 W.Ful J 30 K.Johnson, CB cilus, T 76 S.Hende	3 S.C .Dec B 40 .Pros ILB 58 John s-Sn s-Sn hson /atki 97 A ller, 35 J erson	oates, RB 21 T.Ervin, S coud, RB 33 T.Pope, CB D L.Coleman, RB 42 sch, LS 46 J.Weeks, ILB 50 B.Heeney, ILB 52 P.Kalambayi, NT 60 son, C/G 65 G.Mancz, nith, T 75 M.Rankin, G , TE 82 M.Lengel, TE 85 ns, NT 92 B.Dunn, DE Blackson WR 16 K.Coutee, CB 22 Kelly, ILB 51 D.Cole, n, G 79 M.Gentry, TE 89	15 K.Thomp B.Countess, 33 C.Mikell, S.Parker, S 4 LB 46 T.Sca T.Young, OL J.Franklin, L J.Kolone, DE S.Joseph, D' TE 87 H.Krie R.Davis QB 9 L.Pere: RB 33 J.Dav R.Saffold, T J.Reynolds,	son, RB 2 DB 3 41 M es, C B 51 B 59 52 I F 71 gger r r, QE is, O 77 A WR 8	WR 18 C.Kupp 5 Ni.Holley, DE 5 A.Laguda, CE Christian, DB 4 28 47 R.Richard E.Price, DL 53 M.Kiser, OL 60 3.Womac, OL 6 L.Hyeamang, T Coble, DT 91 D 6 16 J.Goff, WR LB 45 O.Okoroi Whitworth, T 38 M.Thomas,	5 J.Hekker, QB & WR 19 J.Natso 27 I.Johnson, G 36 D.Hatfield, 2 N.Holley, RB 4 Is, TE 47 C.McEl J.Lawler, LB 54 J.Eldrenkamp, I 4 J.Demby, DT 73 C.Lucas, TE Easley, DT 92 T Did Not Play 17 R.Woods, LE Iskwo, DE 56 M.I 79 R.Havenstein TE 89 T.Higbee, Not Active	B B.Alle n, CB CB 31 CB 37 42 J.K B.Haq DT 61 67 C.C 82 J.I T.Sma 3 26 M Martin, , TE 8 DE 97	23 N.Robey, DB T.Nixon, CB 32 S.Shields, DB 38 elly, LS 44 J.McQ B 48 T.Howard, 0 ger, C 55 Br.Aller M.Murphy, OL 6 Clements, DT 69 Mundt, WR 86 S. rt, DT 94 O.Brya 1.Barron, RB 30 T , C 65 J.Sullivan, 1 G.Everett, WR 7 M.Fox	24 F.Hill, D Juaide, DLB 49 n, DL 57 1 Mitchell nt, DE 9 G 76 83
2.Bray, WR 3 K.Drumr 4 D.Virgin, 5.Swanson, 7 K.Gilchri 8.Peters, O (.Opara, C/ 17 67 M.Ha 7 D.Quess 4.Pruitt, W 3 J.Heath, 3 J.Heath, Colvin, Rf 0.LB 54 L.Le 6.Anderson	R 12 B.Elling mond, RB 2 , CB 37 A.Cl , S 43 C.Moo ist, OLB 48 LB 53 D.Ejio /G 61 K.Full ardison, DE senberry, C/ R 86 J.Wea , OLB 94 U.H airn, WR 14 B 27 D.Fore ewis, OLB 5	ton, WR 8 A.Blue hachere, ore, CB ⁴ D.Bellam ofor, OLE er, G/T (68 N.Th G 78 A.C h, TE 88 Kamalu, C.Thom man, CB 9 W.Mer	K 6 N.Rose, P 8 T.I 17 V.Smith, WR 18 , S 29 A.Hal, S 31 T S 39 I.Campbell, R 44 B.Jones, FB 45 J by, ILB 49 J.Keyes, J 57 B.Scarlett, OLE 52 C.Slade, T 63 R.J urman, T 72 J.Jone Coyle, TE 81 J.Robir J.Akins, DE 91 C.W NT 96 D.Kilgo, DE 9 - Did Not Play — pson, WR 15 W.Ful J 30 K.Johnson, CB cilus, T 76 S.Hende	3 S.C. Dec B 4(.Pros ILB 5 3 58 John s-Sm s-Sm John s Sm John s Sm John s Sm John s Sm John s Sm John s Sm John s Sm John s Sm John s Sm John s Sm John s Sm John s Sm Sm John s Sm Sm Sm Sm Sm Sm Sm Sm S Sm Sm Sm Sm S	Coates, RB 21 T.Ervin, S coud, RB 33 T.Pope, CB D L.Coleman, RB 42 sch, LS 46 J.Weeks, ILB 50 B.Heeney, ILB 52 P.Kalambayi, NT 60 son, C/G 65 G.Mancz, nith, T 75 M.Rankin, G , TE 82 M.Lengel, TE 85 ns, NT 92 B.Dunn, DE Blackson WR 16 K.Coutee, CB 22 Kelly, ILB 51 D.Cole, n, G 79 M.Gentry, TE 89	15 K.Thomp B.Countess, 33 C.Mikell, S.Parker, S 4 LB 46 T.Sca T.Young, OL J.Franklin, L J.Kolone, DE S.Joseph, D' TE 87 H.Krie R.Davis QB 9 L.Pere: RB 33 J.Dav R.Saffold, T J.Reynolds,	son, RB 2 DB 3 41 M es, C B 51 B 59 52 I F 71 gger r r, QE is, O 77 A WR 8	WR 18 C.Kupp 5 Ni.Holley, DE 5 A.Laguda, CE Christian, DB 4 28 47 R.Richard E.Price, DL 53 M.Kiser, OL 60 3.Womac, OL 6 L.Hyeamang, T Coble, DT 91 D 6 16 J.Goff, WR LB 45 O.Okoroi Whitworth, T 38 M.Thomas,	5 J.Hekker, QB & WR 19 J.Natso 27 I.Johnson, G 36 D.Hatfield, 2 N.Holley, RB 4 Is, TE 47 C.McEl J.Lawler, LB 54 J.Eldrenkamp, I 4 J.Demby, DT 73 C.Lucas, TE Easley, DT 92 T Did Not Play 17 R.Woods, LE Iskwo, DE 56 M.I 79 R.Havenstein TE 89 T.Higbee, Not Active	B B.Alle n, CB CB 31 CB 37 42 J.K B.Haq DT 61 67 C.C 82 J.I T.Sma 3 26 M Martin, , TE 8 DE 97	23 N.Robey, DB T.Nixon, CB 32 S.Shields, DB 38 elly, LS 44 J.McQ B 48 T.Howard, 0 ger, C 55 Br.Aller M.Murphy, OL 6 Clements, DT 69 Mundt, WR 86 S. rt, DT 94 O.Brya 1.Barron, RB 30 T , C 65 J.Sullivan, 1 G.Everett, WR 7 M.Fox	24 F.Hill, D Juaide, DLB 49 n, DL 57 1 Mitchell nt, DE 9 G 76 83
2.Bray, WR 23 K.Drumr 34 D.Virgin, 5.Swanson, 47 K.Gilchri 3.Peters, O (Copara, C/ NT 67 M.Ha 77 D.Quess 4.Pruitt, W 33 J.Heath, 3 J.Heath, Colvin, Rf DLB 54 L.Le	R 12 B.Elling mond, RB 2 , CB 37 A.Cl , S 43 C.Moo ist, OLB 48 LB 53 D.Ejio /G 61 K.Full ardison, DE senberry, C/ R 86 J.Wea , OLB 94 U.H airn, WR 14 B 27 D.Fore ewis, OLB 5	ton, WR 8 A.Blue hachere, ore, CB ⁴ D.Bellam ofor, OLE er, G/T (68 N.Th G 78 A.C h, TE 88 Kamalu, C.Thom man, CB 9 W.Mer	K 6 N.Rose, P 8 T.I 17 V.Smith, WR 18 , S 29 A.Hal, S 31 T S 39 I.Campbell, R 44 B.Jones, FB 45 J y, ILB 49 J.Keyes, J 357 B.Scarlett, OLE 52 C.Slade, T 63 R.J urman, T 72 J.Jone Coyle, TE 81 J.Robir J.Akins, DE 91 C.W NT 96 D.Kilgo, DE 9 - Did Not Play — upson, WR 15 W.Ful 30 K.Johnson, CB cilus, T 76 S.Hende	3 S.C. Dec B 4(.Pros ILB 5 3 58 John s-Sm s-Sm John s Sm John s Sm John s Sm John s Sm John s Sm John s Sm John s Sm John s Sm John s Sm John s Sm John s Sm John s Sm Sm John s Sm Sm Sm Sm Sm Sm Sm Sm S Sm Sm Sm Sm S	oates, RB 21 T.Ervin, S coud, RB 33 T.Pope, CB D L.Coleman, RB 42 sch, LS 46 J.Weeks, ILB 50 B.Heeney, ILB 52 P.Kalambayi, NT 60 son, C/G 65 G.Mancz, nith, T 75 M.Rankin, G , TE 82 M.Lengel, TE 85 ns, NT 92 B.Dunn, DE Blackson WR 16 K.Coutee, CB 22 Kelly, ILB 51 D.Cole, n, G 79 M.Gentry, TE 89	15 K.Thomp B.Countess, 33 C.Mikell, S.Parker, S 4 LB 46 T.Sca T.Young, OL J.Franklin, L J.Kolone, DE S.Joseph, D' TE 87 H.Krie R.Davis QB 9 L.Pere: RB 33 J.Dav R.Saffold, T J.Reynolds,	son, RB 2 DB 3 41 M es, C B 51 B 59 52 I F 71 gger r r, QE is, O 77 A WR 8	WR 18 C.Kupp 5 Ni.Holley, DE 5 A.Laguda, CE Christian, DB 4 28 47 R.Richard E.Price, DL 53 M.Kiser, OL 60 3.Womac, OL 6 L.Hyeamang, T Coble, DT 91 D 6 16 J.Goff, WR LB 45 O.Okoroi Whitworth, T 38 M.Thomas,	5 J.Hekker, QB & WR 19 J.Natso 27 I.Johnson, G 36 D.Hatfield, 2 N.Holley, RB 4 s, TE 47 C.McEl J.Lawler, LB 54 J.Eldrenkamp, I 4 J.Demby, DT 73 C.Lucas, TE Easley, DT 92 Did Not Play 17 R.Woods, LE hkwo, DE 56 M.I 79 R.Havenstein E 89 T.Higbee, Not Active	B B.Alle n, CB CB 31 CB 37 42 J.K B.Haq DT 61 67 C.C 82 J.I T.Sma 3 26 M Martin, , TE 8 DE 97	23 N.Robey, DB T.Nixon, CB 32 S.Shields, DB 38 elly, LS 44 J.McQ B 48 T.Howard, 0 ger, C 55 Br.Aller M.Murphy, OL 6 Clements, DT 69 Mundt, WR 86 S. rt, DT 94 O.Brya 1.Barron, RB 30 T , C 65 J.Sullivan, 1 G.Everett, WR 7 M.Fox	24 F.Hill, D Juaide, DLB 49 h, DL 57 1 Mitchel nt, DE 9 F.Gurley G 76 83
2.Bray, WR 23 K.Drumr 24 D.Virgin, 7 K.Gilchri 3.Peters, O 4.Opara, C/ 17 67 M.Ha 7 D.Quess 4.Pruitt, W 13 J.Heath, 1.Colvin, Rf 0.LB 54 L.Le 5.Anderson	R 12 B.Elling mond, RB 2i , CB 37 A.Cl , S 43 C.Mor ist, OLB 48 LB 53 D.Ejic /G 61 K.Full ardison, DE senberry, C/ R 86 J.Wea , OLB 94 U.I airn, WR 14 B 27 D.Fore ewis, OLB 5	ton, WR 8 A.Blue hachere, ore, CB ⁴ D.Bellam ofor, OLE er, G/T (68 N.Th G 78 A.C h, TE 88 Kamalu, C.Thom man, CB 9 W.Mer	K 6 N.Rose, P 8 T.I 17 V.Smith, WR 18 , S 29 A.Hal, S 31 T S 39 I.Campbell, R 44 B.Jones, FB 45 J 19, ILB 49 J.Keyes, J 52 C.Slade, T 63 R.J urman, T 72 J.Jone Coyle, TE 81 J.Robir J.Akins, DE 91 C.W NT 96 D.Kilgo, DE 9 - Did Not Play pson, WR 15 W.Ful 30 K.Johnson, CB cilus, T 76 S.Hende - Not Active — 28LU 57	3 S.C. Dec B 4(.Pros ILB 5 3 58 John s-Sm s-Sm John s Sm John s Sm John s Sm John s Sm John s Sm John s Sm John s Sm John s Sm John s Sm John s Sm John s Sm John s Sm Sm John s Sm Sm Sm Sm Sm Sm Sm Sm S Sm Sm Sm Sm S	oates, RB 21 T.Ervin, S coud, RB 33 T.Pope, CB D L.Coleman, RB 42 sch, LS 46 J.Weeks, ILB 50 B.Heeney, ILB 52 P.Kalambayi, NT 60 son, C/G 65 G.Mancz, nith, T 75 M.Rankin, G , TE 82 M.Lengel, TE 85 ns, NT 92 B.Dunn, DE Blackson WR 16 K.Coutee, CB 22 Kelly, ILB 51 D.Cole, n, G 79 M.Gentry, TE 89	15 K.Thomp B.Countess, 33 C.Mikell, S.Parker, S 4 LB 46 T.Sca T.Young, OL J.Franklin, L J.Kolone, DE S.Joseph, D TE 87 H.Krie R.Davis QB 9 L.Pere: RB 33 J.Dav R.Saffold, T J.Reynolds, ade () & miss 1 7	son, RB 2 DB 3 41 M es, C B 51 B 59 52 I F 71 gger r r, QE is, O 77 A WR 8	WR 18 C.Kupp 5 Ni.Holley, DE 5 A.Laguda, Cf Christian, DB 4 B 47 R.Richarc E.Price, DL 53 M.Kiser, OL 60 3.Womac, OL 6 L.Hyeamang, T Coble, DT 91 D 4 16 J.Goff, WR LB 45 O.Okorou Whitworth, T 28 M.Thomas, T	5 J.Hekker, QB & WR 19 J.Natso 3 27 I.Johnson, G 3 6 D.Hatfield, 2 N.Holley, RB 4 Is, TE 47 C.McEl J.Lawler, LB 54 J.Eldrenkamp, I 4 J.Demby, DT 73 C.Lucas, TE Easley, DT 92 T Did Not Play 17 R.Woods, LE Not Active Not Active	B B.Alle n, CB CB 31 CB 37 42 J.K Iroy, L B.Hag DT 61 67 C.C 82 J.I T.Sma 3 26 M Martin 5, TE 8 DE 97	23 N.Robey, DB T.Nixon, CB 32 S.Shields, DB 38 elly, LS 44 J.McQ B 48 T.Howard, 0 ger, C 55 Br.Aller M.Murphy, OL 6 Clements, DT 69 Mundt, WR 86 S. rt, DT 94 O.Brya 1.Barron, RB 30 T , C 65 J.Sullivan, 1 G.Everett, WR 7 M.Fox	24 F.Hill, D 20 20 20 20 20 20 20 20 20 20
2.Bray, WR 23 K.Drumr 24 D.Virgin, 7 Swanson, 7 K.Gilchri 8.Peters, O 4.Opara, C/ 7 D.Quess 4.Pruitt, W 23 J.Heath, 23 J.Heath, 24 Colvin, Ri 25 Anderson 4.Rose 4.Rose	R 12 B.Elling mond, RB 28 , CB 37 A.Cl , S 43 C.Moo ist, OLB 48 LB 53 D.Ejic /G 61 K.Full ardison, DE senberry, C/ R 86 J.Wea , OLB 94 U.H airn, WR 14 B 27 D.Fore ewis, OLB 5	iton, WR 8 A.Blue hachere, ore, CB 4 D.Bellam ofor, OLE er, G/T 6 68 N.Th G 78 A.C h, TE 88 Kamalu, C.Thom man, CB 9 W.Mer	K 6 N.Rose, P 8 T.I 17 V.Smith, WR 18 , S 29 A.Hal, S 31 T S 39 I.Campbell, R 44 B.Jones, FB 45 J y, ILB 49 J.Keyes, J 357 B.Scarlett, OLE 52 C.Slade, T 63 R.J urman, T 72 J.Jone Coyle, TE 81 J.Robir J.Akins, DE 91 C.W NT 96 D.Kilgo, DE 9 - Did Not Play — upson, WR 15 W.Ful 30 K.Johnson, CB cilus, T 76 S.Hende - Not Active — 28LU 57	3 S.C. Dec B 4(.Pros ILB 5 3 58 John s-Sm s-Sm John s Sm John s Sm John s Sm John s Sm John s Sm John s Sm John s Sm John s Sm John s Sm John s Sm John s Sm John s Sm Sm John s Sm Sm Sm Sm Sm Sm Sm Sm S Sm Sm Sm Sm S	oates, RB 21 T.Ervin, S coud, RB 33 T.Pope, CB D L.Coleman, RB 42 sch, LS 46 J.Weeks, ILB 50 B.Heeney, ILB 52 P.Kalambayi, NT 60 son, C/G 65 G.Mancz, nith, T 75 M.Rankin, G , TE 82 M.Lengel, TE 85 ns, NT 92 B.Dunn, DE Blackson WR 16 K.Coutee, CB 22 Kelly, ILB 51 D.Cole, n, G 79 M.Gentry, TE 89	15 K.Thomp B.Countess, 33 C.Mikell, S.Parker, S 4 LB 46 T.Sca T.Young, OL J.Franklin, L J.Kolone, DE S.Joseph, D TE 87 H.Krie R.Davis QB 9 L.Pere: RB 33 J.Dav R.Saffold, T J.Reynolds, ade () & miss	son, RB 2 DB 3 41 M es, C B 51 B 59 52 I F 71 gger r r, QE is, O 77 A WR 8	WR 18 C.Kupp 15 Ni.Holley, DE 5 A.Laguda, CE Christian, DB 4 18 47 R.Richard E.Price, DL 53 M.Kiser, OL 60 3.Womac, OL 60 4.Hyeamang, T 5.Womac, OL 60 5.Womac, OL 6	5 J.Hekker, QB & WR 19 J.Natso 3 27 I.Johnson, G 3 6 D.Hatfield, 2 N.Holley, RB 4 Is, TE 47 C.McEl J.Lawler, LB 54 J.Eldrenkamp, I 4 J.Demby, DT 73 C.Lucas, TE Easley, DT 92 T Did Not Play 17 R.Woods, LE Newo, DE 56 M.I 79 R.Havenstein TE 89 T.Higbee, Not Active 3 0	B B.Alle n, CB CB 31 CB 37 42 J.K Troy, Ll B.Haq 67 C.C 82 J.I T.Sma 3 26 M Martin 3, TE 8 DE 97 4	23 N.Robey, DB T.Nixon, CB 32 S.Shields, DB 38 elly, LS 44 J.McQ B 48 T.Howard, G ger, C 55 Br.Aller M.Murphy, OL 6 Clements, DT 69 Mundt, WR 86 S. rt, DT 94 O.Brya 1.Barron, RB 30 T , C 65 J.Sullivan, 1 G.Everett, WR 7 M.Fox OT	24 F.Hill, D 20 20 20 20 20 20 20 20 20 20
2.Bray, WR 23 K.Drumr 24 D.Virgin, 7 Swanson, 7 K.Gilchri 8.Peters, O 4.Opara, C/ 7 D.Quess 4.Pruitt, W 23 J.Heath, 23 J.Heath, 24 Colvin, Ri 25 Anderson 4.Rose 4.Rose	R 12 B.Elling mond, RB 28 , CB 37 A.Cl , S 43 C.Moo ist, OLB 48 LB 53 D.Ejic /G 61 K.Full ardison, DE senberry, C/ R 86 J.Wea , OLB 94 U.H airn, WR 14 B 27 D.Fore ewis, OLB 5	Iton, WR 8 A.Blue hachere, ore, CB 4 D.Bellam ofor, OLE er, G/T 6 68 N.Th G 78 A.C h, TE 88 Kamalu, C.Thom man, CB 9 W.Mer	K 6 N.Rose, P 8 T.I 17 V.Smith, WR 18 , S 29 A.Hal, S 31 T S 39 I.Campbell, R 44 B.Jones, FB 45 J y, ILB 49 J.Keyes, J 357 B.Scarlett, OLE 52 C.Slade, T 63 R.J urman, T 72 J.Jone Coyle, TE 81 J.Robir J.Akins, DE 91 C.W NT 96 D.Kilgo, DE 9 - Did Not Play — upson, WR 15 W.Ful 30 K.Johnson, CB cilus, T 76 S.Hende - Not Active — 28LU 57	3 S.C. Dec B 4(.Pros ILB 5 3 58 John s-Sm s-Sm John s Sm John s Sm John s Sm John s Sm John s Sm John s Sm John s Sm John s Sm John s Sm John s Sm John s Sm John s Sm Sm John s Sm Sm Sm Sm Sm Sm Sm Sm S Sm Sm Sm Sm S	Coates, RB 21 T.Ervin, S coud, RB 33 T.Pope, CB D L.Coleman, RB 42 Sch, LS 46 J.Weeks, ILB 50 B.Heeney, ILB 52 P.Kalambayi, NT 60 son, C/G 65 G.Mancz, nith, T 75 M.Rankin, G , TE 82 M.Lengel, TE 85 ns, NT 92 B.Dunn, DE Blackson WR 16 K.Coutee, CB 22 Kelly, ILB 51 D.Cole, n, G 79 M.Gentry, TE 89 Field Goals (ma	15 K.Thomp B.Countess, 33 C.Mikell, S.Parker, S 4 LB 46 T.Sca T.Young, OL J.Franklin, L J.Kolone, DE S.Joseph, D TE 87 H.Krie R.Davis QB 9 L.Pere: RB 33 J.Dav R.Saffold, T J.Reynolds, ade () & miss 1 7	son, RB 2 DB 3 41 M es, C B 51 B 59 52 I F 71 gger r r, QE is, O 77 A WR 8	WR 18 C.Kupp 15 Ni.Holley, DE 5 A.Laguda, CE Christian, DB 4 18 47 R.Richard E.Price, DL 53 M.Kiser, OL 60 3.Womac, OL	5 J.Hekker, QB & WR 19 J.Natso 3 27 I.Johnson, G 3 6 D.Hatfield, 2 N.Holley, RB 4 Is, TE 47 C.McEl J.Lawler, LB 54 J.Eldrenkamp, I 4 J.Demby, DT 73 C.Lucas, TE Easley, DT 92 T Did Not Play 17 R.Woods, LE Not Active Not Active	B B.Alle n, CB CB 31 CB 37 42 J.K Troy, Li B.Haq DT 61 67 C.C 82 J.I T.Sma 3 26 M Martin 5, TE 8 DE 97 DE 97 4 6	23 N.Robey, DB T.Nixon, CB 32 S.Shields, DB 38 elly, LS 44 J.McQ B 48 T.Howard, G ger, C 55 Br.Aller M.Murphy, OL 6 Clements, DT 69 Mundt, WR 86 S. rt, DT 94 O.Brya 1.Barron, RB 30 7 , C 65 J.Sullivan, 1 G.Everett, WR 7 M.Fox OT 0	24 F.Hill, D 2 2 2 2 2 2 2 2 4 9 2 2 2 2 2 2 2 2 2 2 2 2 2
2.Bray, WR 23 K.Drumr 24 D.Virgin, 7.Swanson, 17 K.Gilchri 13.Peters, O (Copara, C/ NT 67 M.Ha 77 D.Quess 4.Pruitt, W 13 J.Heath, 20 J.Heath, 21 K.Fairba A.Colvin, Rf DLB 54 L.Le S.Anderson	R 12 B.Elling mond, RB 28 , CB 37 A.Cl , S 43 C.Moo ist, OLB 48 LB 53 D.Ejic /G 61 K.Full ardison, DE senberry, C/ R 86 J.Wea , OLB 94 U.H airn, WR 14 B 27 D.Fore ewis, OLB 5	iton, WR 8 A.Blue hachere, ore, CB 4 D.Bellam ofor, OLE er, G/T 6 68 N.Th G 78 A.C h, TE 88 Kamalu, C.Thom man, CB 9 W.Mer	K 6 N.Rose, P 8 T.I 17 V.Smith, WR 18 , S 29 A.Hal, S 31 T S 39 I.Campbell, R 44 B.Jones, FB 45 J 19, ILB 49 J.Keyes, J 357 B.Scarlett, OLE 22 C.Slade, T 63 R.J urman, T 72 J.Jone Coyle, TE 81 J.Robir J.Akins, DE 91 C.W NT 96 D.Kilgo, DE 9 - Did Not Play — pson, WR 15 W.Ful 30 K.Johnson, CB cilus, T 76 S.Hende - Not Active — 28LU 57 ⁻ xans s Rams	S.C. Dec B 4(.Pros B 4(.Pros B 58 John s-Sn John Jatki John Jatki John Jatki WR	Coates, RB 21 T.Ervin, S coud, RB 33 T.Pope, CB D L.Coleman, RB 42 Sch, LS 46 J.Weeks, ILB 50 B.Heeney, ILB 52 P.Kalambayi, NT 60 son, C/G 65 G.Mancz, nith, T 75 M.Rankin, G , TE 82 M.Lengel, TE 85 ns, NT 92 B.Dunn, DE Blackson WR 16 K.Coutee, CB 22 Kelly, ILB 51 D.Cole, n, G 79 M.Gentry, TE 89 Field Goals (ma	15 K.Thomp B.Countess, 33 C.Mikell, S.Parker, S 4 LB 46 T.Sca T.Young, OL J.Franklin, L J.Kolone, DE S.Joseph, D TE 87 H.Krie R.Davis QB 9 L.Pere: RB 33 J.Dav R.Saffold, T J.Reynolds, ade () & miss 1 7 7 7	son, RB 2 DB 3 41 M es, C B 51 B 59 52 I F 71 gger r r, QE is, O 77 A WR 8	WR 18 C.Kupp 15 Ni.Holley, DE 5 A.Laguda, CE Christian, DB 4 18 47 R.Richard E.Price, DL 53 M.Kiser, OL 60 3.Womac, OL	5 J.Hekker, QB & WR 19 J.Natso 3 27 I.Johnson, G 3 6 D.Hatfield, 2 N.Holley, RB 4 Is, TE 47 C.McEl J.Lawler, LB 54 J.Eldrenkamp, I 4 J.Demby, DT 73 C.Lucas, TE Easley, DT 92 T Did Not Play 17 R.Woods, LE Not Active Not Active	B B.Alle n, CB CB 31 CB 37 42 J.K Troy, Li B.Haq DT 61 67 C.C 82 J.I T.Sma 3 26 M Martin 5, TE 8 DE 97 DE 97 4 6	23 N.Robey, DB T.Nixon, CB 32 S.Shields, DB 38 elly, LS 44 J.McQ B 48 T.Howard, G ger, C 55 Br.Aller M.Murphy, OL 6 Clements, DT 69 Mundt, WR 86 S. rt, DT 94 O.Brya 1.Barron, RB 30 7 , C 65 J.Sullivan, 1 G.Everett, WR 7 M.Fox OT 0	24 F.Hill, D 2 2 2 2 2 2 2 4 9 2 2 2 2 2 2 2 2 2 2 2 2 2
2.Bray, WR 2.Bray, WR 23 K.Drumr 34 D.Virgin, 7.Swanson, 47 K.Gilchri 3.Peters, O (Copara, C/ WT 67 M.Ha 77 D.Quess 4.Pruitt, W 93 J.Heath, 93 J.Heath, 62 K.Fairba 63 A.Colvin, RE 94 B.54 L.Le 63 Anderson N.Rose VISITOR: 40 ME:	R 12 B.Elling mond, RB 24 , CB 37 A.Cl , S 43 C.Moo ist, OLB 48 LB 53 D.Ejic /G 61 K.Full ardison, DE senberry, C/ R 86 J.Wea , OLB 94 U.H airn, WR 14 B 27 D.Fore ewis, OLB 5 h Hoo Los	iton, WR 8 A.Blue, hachere, ore, CB 4 D.Bellam ofor, OLE er, G/T 6 68 N.Th G 78 A.C h, TE 88 Kamalu, C.Thom man, CB 9 W.Mer 9 W.Mer uston Te s Angeles Time	K 6 N.Rose, P 8 T.I 17 V.Smith, WR 18 5 29 A.Hal, S 31 T 3 39 I.Campbell, R 44 B.Jones, FB 45 J by, ILB 49 J.Keyes, J 3 57 B.Scarlett, OLE 2 C.Slade, T 63 R.J urman, T 72 J.Jone Coyle, TE 81 J.Robir J.Akins, DE 91 C.W NT 96 D.Kilgo, DE 9 - Did Not Play — pson, WR 15 W.Ful 30 K.Johnson, CB cilus, T 76 S.Hende - Not Active — 28LU 57 ^r xans s Rams	S.C. Dec B 40 .Pros ILB 1 3 58 John Jatki 97 A ller, 1 35 J erson WR	Coates, RB 21 T.Ervin, S coud, RB 33 T.Pope, CB D L.Coleman, RB 42 sch, LS 46 J.Weeks, ILB 50 B.Heeney, ILB 52 P.Kalambayi, NT 60 son, C/G 65 G.Mancz, nith, T 75 M.Rankin, G , TE 82 M.Lengel, TE 85 ns, NT 92 B.Dunn, DE Blackson WR 16 K.Coutee, CB 22 Kelly, ILB 51 D.Cole, n, G 79 M.Gentry, TE 89 Field Goals (ma	15 K.Thomp B.Countess, 33 C.Mikell, S.Parker, S 4 LB 46 T.Sca T.Young, OL J.Franklin, L J.Kolone, DE S.Joseph, D TE 87 H.Krie R.Davis QB 9 L.Pere: RB 33 J.Dav R.Saffold, T J.Reynolds, ade () & miss 1 7 7 7	son, RB 2 DB 3 41 M es, C B 51 B 59 52 I F 71 gger r r, QE is, O 77 A WR 8	WR 18 C.Kupp 15 Ni.Holley, DE 5 A.Laguda, CE Christian, DB 4 18 47 R.Richard E.Price, DL 53 M.Kiser, OL 60 3.Womac, OL	5 J.Hekker, QB & WR 19 J.Natso 3 27 I.Johnson, G 3 6 D.Hatfield, 2 N.Holley, RB 4 Is, TE 47 C.McEl J.Lawler, LB 54 J.Eldrenkamp, I 4 J.Demby, DT 73 C.Lucas, TE Easley, DT 92 T Did Not Play 17 R.Woods, LE Not Active Not Active	B B.Alle n, CB CB 31 CB 37 42 J.K Troy, Li B.Haq DT 61 67 C.C 82 J.I T.Sma 3 26 M Martin 5, TE 8 DE 97 DE 97 4 6	23 N.Robey, DB T.Nixon, CB 32 S.Shields, DB 38 elly, LS 44 J.McQ B 48 T.Howard, G ger, C 55 Br.Aller M.Murphy, OL 6 Clements, DT 69 Mundt, WR 86 S. rt, DT 94 O.Brya 1.Barron, RB 30 T , C 65 J.Sullivan, 1 G.Everett, WR 7 M.Fox OT 0 0	24 F.Hill, DI 3 2 2 2 2 2 3 2 2 2 3 2 2 2 2 2 2 2 2 2 2 2 2 2
2.Bray, WR 2.Bray, WR 23 K.Drumr 34 D.Virgin, 7.Swanson, 47 K.Gilchri 3.Peters, O (Copara, C/ 47 D.Quess 4.Pruitt, W 3 J.Heath, 03 J.Heath, 3.Colvin, RI 0.LB 54 L.Le 5.Anderson 4.Rose 4.Rose 4.Rose 4.Rose 4.Rose 4.Rose	R 12 B.Elling mond, RB 2i , CB 37 A.Cl , S 43 C.Moo ist, OLB 48 LB 53 D.Ejic /G 61 K.Full ardison, DE senberry, C/ R 86 J.Wea , OLB 94 U.I airn, WR 14 B 27 D.Fore ewis, OLB 5 Hou Los	Iton, WR 8 A.Blue, hachere, ore, CB 4 D.Bellam ofor, OLE er, G/T 6 68 N.Th G 78 A.C h, TE 88 Kamalu, C.Thom man, CB 9 W.Mer 9 W.Mer uston Te s Angeles Time 7:10	K 6 N.Rose, P 8 T.I 17 V.Smith, WR 18 , S 29 A.Hal, S 31 T S 39 I.Campbell, R 44 B.Jones, FB 45 J y, ILB 49 J.Keyes, J 3 57 B.Scarlett, OLE 2 C.Slade, T 63 R.J urman, T 72 J.Jone Coyle, TE 81 J.Robir J.Akins, DE 91 C.W NT 96 D.Kilgo, DE 9 - Did Not Play — pson, WR 15 W.Ful 30 K.Johnson, CB cilus, T 76 S.Hende - Not Active — 28LU 57 ⁷ xans s Rams Play Descriptior A.Blue 3 yd. run (S.C. Dec B 40 .Pros ILB 1 S 58 John /atki 97 A /atki 97 A /atki / / / / / / / / / / / / / / / / / / /	Coates, RB 21 T.Ervin, S coud, RB 33 T.Pope, CB D L.Coleman, RB 42 Sch, LS 46 J.Weeks, ILB 50 B.Heeney, ILB 52 P.Kalambayi, NT 60 son, C/G 65 G.Mancz, nith, T 75 M.Rankin, G , TE 82 M.Lengel, TE 85 ns, NT 92 B.Dunn, DE Blackson WR 16 K.Coutee, CB 22 Kelly, ILB 51 D.Cole, o, G 79 M.Gentry, TE 89 Field Goals (mage) Scoria stra Point) (Drive Info	15 K.Thomp B.Countess, 33 C.Mikell, S.Parker, S 4 LB 46 T.Sca T.Young, OL J.Franklin, L J.Kolone, DE S.Joseph, D TE 87 H.Krie R.Davis QB 9 L.Pere: RB 33 J.Dav R.Saffold, T J.Reynolds, ade () & miss 1 7 7 9	son, RB 2 DB 3 41 M es, (B 51 B 59 5 62 I F 71 F 71 ger t, QE r, QE r, QE r, QE r, QE ed) _	WR 18 C.Kupp 15 Ni.Holley, DE 5 A.Laguda, CE Christian, DB 4 28 47 R.Richarc E.Price, DL 53 M.Kiser, OL 60 3.Womac, OL 6 2.Womac, OL 6 1.Hyeamang, 1 Coble, DT 91 D 16 J.Goff, WR LB 45 O.Okorou .Whitworth, T 18 M.Thomas, - 2 7 7 7	5 J.Hekker, QB & WR 19 J.Natso 3 27 I.Johnson, G 3 6 D.Hatfield, 2 N.Holley, RB 4 Is, TE 47 C.McEl J.Lawler, LB 54 J.Eldrenkamp, I 4 J.Demby, DT 73 C.Lucas, TE Easley, DT 92 T Did Not Play 17 R.Woods, LE Not Active Not Active	B B.Alle n, CB CB 31 CB 37 42 J.K Troy, Li B.Haq DT 61 67 C.C 82 J.I T.Sma 3 26 M Martin 5, TE 8 DE 97 DE 97 4 6	23 N.Robey, DB T.Nixon, CB 32 S.Shields, DB 38 elly, LS 44 J.McQ B 48 T.Howard, 0 ger, C 55 Br.Aller M.Murphy, OL 6 Clements, DT 69 Mundt, WR 86 S. rt, DT 94 O.Brya 1.Barron, RB 30 T , C 65 J.Sullivan, 1 G.Everett, WR 7 M.Fox OT 0 0 Visitor	24 F.Hill, DI 2 2 2 2 2 2 2 2 4 9 2 2 2 2 2 2 2 2 2 2 2 2 2

National Football League Game Summary

NFL Copyright © 2018 by The National Football League. All rights reserved. This summary and play-by-play is for the express purpose of assisting media in their coverage of the game; any other use of this material is prohibited without the written permission of the National Football League. Updated: 8/26/2018

Texans	2	0:30 B.Miller 7 yd. pass from B.Weeden (N.Rose kick) (6	-75, 1:24)	14	14
Rams	3	2:54 J.Kelly 15 yd. run (S.Ficken kick) (19-75,12:06)		14	21
Texans	4	5:54 Q.Bray 3 yd. pass from J.Webb (pass failed) (6-50,	2:41)	20	21
Paid Attendanc	e: 60,862			Time	: 3:02

Final Individual Statistics

	Но	uston	Теха	ns							Lo	s Ange	eles R	ams			
RUSHING			ATT	YDS	AVG	6	LG	TD	RUSHING			j .	ATT	YDS	AVG	LG	TD
A.Blue			5	45	9.0)	36	1	J.Kelly				15	64	4.3	15	2
L.Coleman			5	22	4.4	1	10	0	Ni.Holley				11	40	3.6	13	0
L.Miller			3	8	2.7	7	4	0	B.Allen				2	14	7.0	10	0
D.Watson			1	5	5.0)	5	0	M.Brown				6	11	1.8	4	0
J.Webb			1	3	3.0	0	3	0									
T.Swanson			2	1	0.5	5	1	0									
T.Pope			4	0	0.0)	4	0									
Total			21	84	4.(0	36	1	Total				34	129	3.8	15	2
PASSING	ATT	СМР	YDS	SK/YD	TD	LG	IN	RT	PASSING		ATT	СМР	YDS	SK/YD	TD	LG IN	RT
B.Weeden	17	10	108	1/5	1	32	1	72.7	S.Mannion		17	11	68	0/0	1	13 1	67.8
J.Webb	10	7	93	1/9	1	43	0	132.5	B.Allen		13	10	63	1/12	0	22 0	86.4
D.Watson	6	3	15	0/0	0	8	1	16.7									
Total	33	20	216	2/14	2	43	2	74.8	Total		30	21	131	1/12	1	22 1	75.8
PASS RECEIVING		TAR	REC	YDS	AVG	6	LG	TD	PASS REC	EIVING		TAR	REC	YDS	AVG	LG	TD
M.Pruitt	-	4	4	29	7.3	3	10	0	F.Brown			6	5	35	7.0	10	0
J.Weah		3	3	34	11.3	3	16	0	S.Mitchell			5	3	23	7.7	22	0
B.Miller		5	3	26	8.7	7	16	1	P.Cooper			4	3	22	7.3	13	1
Q.Bray		3	2	21	10.5	5	18	1	K.Hodge			4	3	22	7.3	8	0
T.Ervin		3	2	12	6.0)	6	0	J.Mundt			3	2	9	4.5	5	0
T.Pope		3	2	7	3.5	5	4	0	J.Kelly			2	2	0	0.0	0	0
V.Smith		3	1	43	43.0)	43	0	J.Natson			2	1	11	11.0	11	0
S.Coates		2	1	32	32.0)	32	0	C.McElroy			1	1	11	11.0	11	0
L.Miller		1	1	8	8.0)	8	0	T.Hemingw	/ay		3	1	-2	-2.0	-2	0
D.Hopkins		1	1	4	4.0)	4	0									
B.Ellington		3	0	0	0.0)	0	0									
J.Akins		1	0	0	0.0)	0	0									
M.Lengel		1	0	0	0.0	0	0	0									
Total		33	20	216	10.8	3	43	2	Total			30	21	131	6.2	22	1
INTERCEPTIONS			NO	YDS	AVG	6	LG	TD	INTERCE	PTIONS			NO	YDS	AVG	LG	TD
K.Jackson			1	12	12.0	0	12	0	S.Shields				1	13	13.0	13	0
Total			1	12	12.0	D	12	0	L.Joyner Total				1 2	0 13	0.0 6.5	0 13	0 0
PUNTING	NO	YDS	AVG	NET	ТЕ	а т	N20	LG	PUNTING		NC	YDS	AVG	NET	тв	IN20	LG
S.Lechler	2	89	44.5	40.0))	0	49	S.Ficken			_	40.7	37.3	0	2	48
T.Daniel	1	40	40.0	40.0)	1	40	J.Hekker				39.3	39.3	0	1	43
Total	3	129	43.0	40.0	(5	1	49	Total		e		40.0	38.3	0	3	48
PUNT RETURNS		NO	YDS	AVG	FC	2	LG	TD	PUNT RET	URNS		NO	YDS	AVG	FC	LG	TD
Q.Bray		1	10	10.0	1	1	10	0	P.Cooper			1	9	9.0	0	9	0
T.Ervin		0	0	0.0		1	0	0	J.Natson			0	0	0.0	1	0	0
[DOWNED]		2	0	0.0)	0	0	[DOWNED]			1	0	0.0	0	0	0
[OUT OF BOUNDS]		1	0	0.0)	0	0									
Total		1	10	10.0	2	2	10	0	Total			1	9	9.0	1	9	0
KICKOFF RETURNS		NO	YDS	AVG	FC	2	LG	TD	KICKOFF	RETURN	S	NO	YDS	AVG	FC	LG	TD
T.Pope		1	45	45.0	(D	45	0	J.Natson			1	25	25.0	0	25	0
S.Coates		1	24	24.0	(C	24	0	[TOUCHBA	CK]		3	0	0.0	0	0	0
[TOUCHBACK]		2	0	0.0	()	0	0									
Total		2	69	34.5	(C	45	0	Total			1	25	25.0	0	25	0
Houston Tex	ans					CT	~			F0.04			VDC	TP		BDC	
FUMBLES				FUM		ST 0	0	VN-REC			0 OP	P-REC	YDS	TD	OUT-		
Total				U	,	U		C	, , , , ,	J	U	U	U	U		U	
Los Angeles FUMBLES	Rams			FUM		ST	٥v	VN-RFC	YDS TD	FORC	ED OP	P-REC	YDS	TD	OUT-	BDS	

Final Team Statistics

	Visitor	Home
	Texans	Rams
TOTAL FIRST DOWNS	20	18
By Rushing	4	8
By Passing	11	9
By Penalty	5	1
THIRD DOWN EFFICIENCY	2-9-22%	11-17-65%
FOURTH DOWN EFFICIENCY	2-3-67%	0-0-0%
TOTAL NET YARDS	286	248
Total Offensive Plays (inc. times thrown passing)	56	65
Average gain per offensive play	5.1	3.8
NET YARDS RUSHING	84	129
Total Rushing Plays	21	34
Average gain per rushing play	4.0	3.8
Tackles for a loss-number and yards	3-8	1-1
NET YARDS PASSING	202	119
Times thrown - yards lost attempting to pass	2-14	1-12
Gross yards passing	216	131
PASS ATTEMPTS-COMPLETIONS-HAD INTERCEPTED	33-20-2	30-21-1
Avg gain per pass play (inc.# thrown passing)	5.8	3.8
KICKOFFS Number-In End Zone-Touchbacks	4-4-3	4-4-2
PUNTS Number and Average	3-43.0	6-40.0
Had Blocked	0	0
FGs - PATs Had Blocked	0-0	0-0
Net Punting Average	40.0	38.3
TOTAL RETURN YARDAGE (Not Including Kickoffs)	22	22
No. and Yards Punt Returns	1-10	1-9
No. and Yards Kickoff Returns	2-69	1-25
No. and Yards Interception Returns	1-12	2-13
PENALTIES Number and Yards	5-29	10-95
FUMBLES Number and Lost	0-0	0-0
TOUCHDOWNS	3	3
Rushing	1	2
Passing	2	1
EXTRA POINTS Made-Attempts	2-3	3-3
Kicking Made-Attempts	2-2	3-3
Passing Made-Attempts	0-1	0-0
FIELD GOALS Made-Attempts	0-2	0-0
RED ZONE EFFICIENCY	3-5-60%	3-3-100%
GOAL TO GO EFFICIENCY	3-4-75%	2-2-100%
SAFETIES	0	0
FINAL SCORE	20	21
	24:22	35:38

Ball Possession And Drive Chart

Houston Texans

#	Time Recd	Time Lost		How Ball Obtained	Drive Began	# Play	Yds Gain	Yds Pen	Net Yds	1st Down	Last Scrm	How Given Up
1	15:00	13:36	1:24	Kickoff	HST 25	3	6	0	6	0	HST 31	Punt
2	12:49	11:26	1:23	Punt	HST 25	4	12	0	12	1	HST 37	Interception
3	10:32	7:58	2:34	Punt	LA 46	3	10	-10	0	0	LA 46	Punt
4	7:14	7:10	0:04	Interception	LA 3	1	3	0	3	1	* LA 3	Touchdown
5	3:57	3:07		Punt	HST 13	2	2	0	2	0	HST 15	Interception
6	1:42	14:47		Kickoff	HST 38	6	42	10	52	2	* LA 10	Missed FG
7	9:05	7:03	2:02	Punt	HST 4	3	5	-3	2	0	HST 6	Punt
8	1:54	0:30	1:24	Kickoff	HST 25	6	46	29	75	4	* LA 7	Touchdown
9	2:54	10:11	7:43	Kickoff	HST 18	15	72	5	77	5	* LA 11	Downs
10	8:35	5:54	2:41	Punt	50	6	47	3	50	3	* LA 3	Touchdown
11	2:22	0:00	2:22	Punt	HST 15	9	41	5	46	4	LA 39	Missed FG

(364) Average HST 33

Lo	s Angele	es Rams										
#	Time Recd	Time Lost		How Ball Obtained	Drive Began	# Play	Yds Gain	Yds Pen	Net Yds	1st Down	Last Scrm	How Given Up
1	13:36	12:49	0:47	Punt	LA 29	3	3	0	3	0	LA 32	Punt
2	11:26	10:32	0:54	Interception	LA 13	3	-1	0	-1	0	LA 12	Punt
3	7:58	7:14	0:44	Punt	LA 6	2	0	-3	-3	0	LA 3	Interception
4	7:10	3:57	3:13	Kickoff	LA 25	6	26	0	26	1	HST 49	Punt
5	3:07	1:42		Interception	HST 13	3	13	0	13	1	* HST 6	Touchdown
6	14:47	9:05		Missed FG	LA 20	8	41	-10	31	3	HST 49	Punt
7	7:03	1:54	5:09	Punt	HST 46	9	46	0	46	4	* HST 4	Touchdown
8	0:30	0:00	0:30	Kickoff	LA 24	1	3	0	3	0	LA 24	End of Half
9	15:00	2:54		Kickoff	LA 25	19	79	-4	75	7	* HST 15	Touchdown
10	10:11	8:35		Downs	LA 5	3	7	0	7	0	LA 12	Punt
11	5:54	2:22	3:32	Kickoff	LA 25	8	31	0	31	2	HST 44	Punt

(313) Average LA 28

* inside opponent's 20 Time of Possession by Quarter 1st 2nd 3rd 4th ОТ Total Visitor Houston Texans 7:57 2:54 9:52 24:22 3:39 Home Los Angeles Rams 7:03 11:21 12:06 5:08 35:38 **Kickoff Drive No.-Start Average** Texans: 4 - HST 26 Rams: 4 - LA 25

Final Defensive Statistics

Houston Texans			R	egular	Defens	ive Pl	ays	5				S	Special ⁻	Team	S			Misc		
	TKL	AST	СОМВ	SK	/ YDS	TFL	Q	IN	PD	FF	FR	TKL	AST	FF	FR	BL	TKL	AST	FF	FR
J.Keyes	4	3	7	0	0	0	() () 0	0	0	0	1	0	0	0	0	0	0	0
D.Virgin	4	1	5	0	0	0	() () 0	0	0	0	0	0	0	0	0	0	0	0
A.Chachere	4	1	5	0	0	0	() () 0	0	0	0	0	0	0	0	0	0	0	0
B.Dunn	4	1	5	0	0	0	() () 0	0	0	0	0	0	0	0	0	0	0	0
I.Campbell	2	3	5	0	0	0	() () 0	0	0	0	0	0	0	0	0	0	0	0
B.Scarlett	4	0	4	0	0	0	() () 0	0	0	0	0	0	0	0	0	0	0	0
B.Peters	3	0	3	0	0	0	() () 0	0	0	0	0	0	0	0	0	0	0	0
J.Bademosi	3	0	3	0	0	0	() () 0	0	0	0	0	0	0	0	0	0	0	0
K.Drummond	3	0	3	0	0	0	() () 0	0	0	0	0	0	0	0	0	0	0	0
C.Watkins	1	2	3	0	0	0	() () 0	0	0	0	0	0	0	0	0	0	0	0
B.Jones	1	2	3	0	0	1	() () 0	0	0	0	0	0	0	0	0	0	0	0
J.Heath	2	0	2	0	0	0	() () 1	0	0	0	0	0	0	0	0	0	0	0
K.Gilchrist	1	1	2	0	0	0	() () 0	0	0	0	1	0	0	0	0	0	0	0
C.Moore	1	1	2	0	0	1	() () 0	0	0	0	0	0	0	0	0	0	0	0
T.Decoud	1	1	2	0	0	0	() () 0	0	0	0	0	0	0	0	0	0	0	0
N.Thurman	1	1	2	0	0	0	() () 0	0	0	0	0	0	0	0	0	0	0	0
M.Hardison	1	0	1	1	12	1	1	1 () 0	0	0	0	0	0	0	0	0	0	0	0
J.Watt	1	0	1	0	0	0	() () 0	0	0	0	0	0	0	0	0	0	0	0
C.Covington	1	0	1	0	0	1	() () 0	0	0	0	0	0	0	0	0	0	0	0
Z.Cunningham	1	0	1	0	0	0	() () 0	0	0	0	0	0	0	0	0	0	0	0
A.Blackson	1	0	1	0	0	0	() () 0	0	0	0	0	0	0	0	0	0	0	0
B.Heeney	1	0	1	0	0	0	() () 0	0	0	0	0	0	0	0	0	0	0	0
D.Kilgo	1	0	1	0	0	0	() () 0	0	0	0	0	0	0	0	0	0	0	0
J.Reid	0	1	1	0	0	0	() () 0	0	0	0	0	0	0	0	0	0	0	0
P.Kalambayi	0	1	1	0	0	0	() () 0	0	0	0	0	0	0	0	0	0	0	0
J.Clowney	0	0	0	0	0	0	() () 1	0	0	0	0	0	0	0	0	0	0	0
K.Jackson	0	0	0	0	0	0	() :	. 1	0	0	0	0	0	0	0	0	0	0	0
D.Ejiofor	0	0	0	0	0	0	() () 0	0	0	1	0	0	0	0	0	0	0	0
B.Ellington	0	0	0	0	0	0	() () 0	0	0	0	0	0	0	0	1	0	0	0
A.Blue	0	0	0	0	0	0	() () 0	0	0	0	0	0	0	0	1	0	0	0
Total	46	19	65	1	12	4	1	L 1	. 3	0	0	1	2	0	0	0	2	0	0	0

TKL = Tackle AST = Assist COMB = Combined QH=QB Hit IN = Interception PD = Pass Defense FF = Forced Fumble FR = Fumble Recovery

Final Defensive Statistics

Los Angeles Rams			- D	ogular	Defens					L			pecial 1	Foam				Misc		
	TKL	AST	СОМВ	SK	/ YDS		<u>он</u>	IN	PD	FF	FR	TKL	AST	FF	FR	BL	TKL	AST	FF	FR
T.Nixon	5	2	7	0	,	0	0	0	0	0	0	1	0	0	0	0	0	0	0	0
M.Kiser	5	1	6	0	0	1	0	0	2	0	0	0	0	0	0	0	0	0	0	0
A.Laguda	2	2	4	0	0	0	0	0	0	0	0	0	0	0	0	0	0	0	0	0
B.Hager	3	0	3	0	0	0	0	0	1	0	0	0	0	0	0	0	0	0	0	0
R.Wilson	3	0	3	0	0	0	0	0	0	0	0	0	0	0	0	0	0	0	0	0
T.Howard	2	1	3	0	0	0	0	0	0	0	0	0	0	0	0	0	0	0	0	0
J.Lawler	1	2	3	0	0	0	0	0	0	0	0	0	0	0	0	0	0	0	0	0
S.Joseph	1	1	2	0	0	0	0	0	0	0	0	0	0	0	0	0	0	0	0	0
M.Longacre	1	0	1	1	5	1	1	0	0	0	0	0	0	0	0	0	0	0	0	0
M.Murphy	1	0	1	1	9	1	1	0	0	0	0	0	0	0	0	0	0	0	0	0
E.Westbrooks	1	0	1	0	0	1	1	0	0	0	0	0	0	0	0	0	0	0	0	0
E.Price	1	0	1	0	0	1	1	0	0	0	0	0	0	0	0	0	0	0	0	0
T.Scales	1	0	1	0	0	0	0	0	0	0	0	0	1	0	0	0	0	0	0	0
J.Johnson	1	0	1	0	0	0	0	0	0	0	0	0	0	0	0	0	0	0	0	0
C.Littleton	1	0	1	0	0	0	0	0	0	0	0	0	0	0	0	0	0	0	0	0
B.Countess	1	0	1	0	0	0	0	0	0	0	0	0	0	0	0	0	0	0	0	0
T.Hill	1	0	1	0	0	0	0	0	0	0	0	0	0	0	0	0	0	0	0	0
R.Richards	1	0	1	0	0	0	0	0	0	0	0	0	0	0	0	0	0	0	0	0
S.Parker	1	0	1	0	0	0	0	0	0	0	0	0	0	0	0	0	0	0	0	0
M.Christian	0	1	1	0	0	0	1	0	0	0	0	0	0	0	0	0	0	0	0	0
J.Franklin	0	1	1	0	0	0	0	0	1	0	0	0	0	0	0	0	0	0	0	0
S.Ebukam	0	1	1	0	0	0	0	0	0	0	0	0	0	0	0	0	0	0	0	0
M.Brockers	0	1	1	0	0	0	0	0	0	0	0	0	0	0	0	0	0	0	0	0
T.Smart	0	1	1	0	0	0	0	0	0	0	0	0	0	0	0	0	0	0	0	0
N.Suh	0	0	0	0	0	0	1	0	0	0	0	0	0	0	0	0	0	0	0	0
C.Clements	0	0	0	0	0	0	1	0	0	0	0	0	0	0	0	0	0	0	0	0
N.Robey	0	0	0	0	0	0	0	0	1	0	0	0	0	0	0	0	0	0	0	0
L.Joyner	0	0	0	0	0	0	0	1	1	0	0	0	0	0	0	0	0	0	0	0
S.Shields	0	0	0	0	0	0	0	1	1	0	0	0	0	0	0	0	0	0	0	0
T.Young	0	0	0	0	0	0	0	0	1	0	0	0	0	0	0	0	0	0	0	0
B.Womac	0	0	0	0	0	0	0	0	0	0	0	1	0	0	0	0	0	0	0	0
N.Holley	0	0	0	0	0	0	0	0	0	0	0	0	1	0	0	0	0	0	0	0
J.Mundt	0	0	0	0	0	0	0	0	0	0	0	0	0	0	0	0	1	0	0	0
Total	33	14	47	2	14	5	7	2	8	0	0	2	2	0	0	0	1	0	0	0

First Half Summary

		PF	RIOD SC	ORES							u		-	of Posse	SSIC	ΟN						
Texans				' = 14				٦	Texan	S			11112	11:36								
Rams				' = 14					Rams					18:24								
									Scol	ring	Plays -											
Team Qt	tr Ti	ime	Play De	scripti	on (Ext	ra Po	int) ((Drive	e Inf	o)									,	Visito	or I	Home
Texans	1 7	7:10	A.Blue 3	yd. rur	n (N.Rose	e kick)) (1-3	, 0:04)												7	0
Rams	1 1	1:42	P.Cooper	6 yd.	pass fror	n S.M	annio	n (G.Z	Zuerle	ein ki	ick) (3-1	13, 1	:25)								7	7
Rams	2 1	1:54	J.Kelly 4	yd. rur	n (G.Zuer	lein k	ick) (9-46,	5:09))											7	14
Texans	2 (0:30	B.Miller 7	7 yd. pa	ass from	B.We	eden	(N.Ro	se ki	ck) (6-75, 1:	24)								1	.4	14
														Hous	ston ⁻	Texan	S		Los	Angel	es Ra	ams
TOTAL FIRST DO	WNS																8			0		9
First Downs	Rushing-	Passir	ng-by Pe	nalty											2	2 - 4 -	2				4 - 5	; - 0
THIRD DOWN EF	FICIENC	Y													(0-4-09	%			4	4-8-5	60%
TOTAL NET YAR	DS															12	6					131
Total Offensi	ive Plays															2	7					35
NET YARDS RUS	HING															5	4					63
NET YARDS PAS	SING															7	2					68
Gross Yards	Passing															7	7					68
Times throw	n-yards lo	ost atte	empting	to pass	i											1-	5					0-0
Pass Attempts-C	-														16	6 - 8 -	2			17	7 - 11	- 1
· Punts-Number ar	•			•												3 - 4	3				4 - 4	10.8
Penalties-Numbe		-														3 - 1	8				6 -	- 67
umbles-Number	r and Los	st														0 -) - 0
Red Zone Efficier															2-	3-679				2	-2-10)0%
Average Drive St	-															IST 3				_		32
		н	ouston	Toyan	6												es Ran	ne				
			ouston				_				DUCUT			-	03 A	ingen			•			
RUSHING				ATT	YDS	AVO		LG	TE		RUSHI	NG					ATT	YDS	AV		LG	
A.Blue				5	45	9.		36			J.Kelly						8	34		l.3	11	
L.Miller				3	8	2.		4			Ni.Holle						4	18		1.5	13	
D.Watson				1	5	5.		5			M.Brow	n					6	11	1	8	4	ł
T.Pope				1	-4	-4.		-4)									_	_		
Total				10	54	5.4	4	36		1	Total						18	63	3	8.5	13	8
PASSING		ATT	СМР	YDS	SK/YD	TD	LG	IN	R	<u> </u>	PASSI	NG		AT	то	CMP	YDS	SK/YD	TD	LG	IN	R
B.Weeden		10	5	62	1/5	1	32	1	63.3		S.Manni	ion		1	7	11	68	0/0	1	13	1	67.8
D.Watson		6	3	15	0/0	0	8	1	16.7													
Total		16	8	77	1/5	1	32	2	45.1		Total			1	7	11	68	0/0	1	13	1	67.
PASS RECEIVIN	IG		TAR	REC	YDS	AVG	G	LG	т)	PASS R	RECE	IVING			TAR	REC	YDS	AV	G	LG	т
B.Miller			5	3	26	8.	7	16	:	1	P.Coope	er				4	3	22	7	'.3	13	;
T.Pope			3	2	7	3.	5	4	()	F.Browr	ı				4	3	21	7	'.O	10	
S.Coates			2	1	32	32.	0	32	()	K.Hodge	e				3	2	16	8	8.0	8	; (
L.Miller			1	1	8	8.	0	8	()	J.Mundt					3	2	9	4	1.5	5	
D.Hopkins			1	1	4	4.	0	4	()	J.Kelly					1	1	0	0	0.0	0) (
B.Ellington			3	0	0	0.	0	0	(T.Hemir	ngwa	ay			2	0	0	0	0.0	0) (
J.Akins			1	0	0	0.	0	0	()		5	,									
Total			16	8	77	9.		32			Total					17	11	68	6	i.2	13	3
Houston Texans	;				Regu	lar D	efens	sive F	Plays					Specia	al Te	ams				Misc		
		ТК	L AST	СОМ	-			TFL	-	IN	I PD	FF	FR	-	ST	FF	FR	BL TI	KL	AST	FF	FR
B.Scarlett			4 0		4	0	C		00			0	0	0	0	0	0	0	0	0	0	0
J.Bademosi			3 0		3	0	C		0 0		0 0	0	0	0	0	0	0	0	0	0	0	0
K.Drummond			3 0		3	0	C		00			0	0	0	0	0		0	0	0	0	
			5 0		J	0	Ľ	,	0 0	, c	5 0	0	υļ	U	U	U	U	0	U	U	U	U

B.Dunn

Total

0 0

0 0

0 0

0 0

0 0

0 0

0 0

First Half Summary

											_									
Los Angeles Rams			R	egular	Defens	ive Pla	ays					S	pecial [·]	Team	าร			Misc		
	TKL	AST	СОМВ	SK	/ YDS	TFL (QH	IN	PD	FF	FR	TKL	AST	FF	FR	BL	TKL	AST	FF	FR
B.Hager	3	0	3	0	0	0	0	0	1	0	0	0	0	0	0	0	0	0	0	0
R.Wilson	3	0	3	0	0	0	0	0	0	0	0	0	0	0	0	0	0	0	0	0
B.Countess	1	0	1	0	0	0	0	0	0	0	0	0	0	0	0	0	0	0	0	0
T.Hill	1	0	1	0	0	0	0	0	0	0	0	0	0	0	0	0	0	0	0	0
Total	8	0	8	0	0	0	0	0	1	0	0	0	0	0	0	0	0	0	0	0

Play	By	Play
------	----	------

8/25/2018

P1

R2

P1

Houston Texans vs Los Angeles Rams at Los Angeles Memorial Coliseum **First Quarter** LA wins the coin toss and elects to defer. HST elects to Receive, and LA elects to defend the east goal. G.Zuerlein kicks 65 yards from LA 35 to end zone, Touchback. Houston Texans at 15:00 1-10-HST 25 (15:00) (Shotgun) D.Watson pass short left to D.Hopkins to HST 29 for 4 yards (J.Johnson). 2-6-HST 29 (14:30) L.Miller up the middle to HST 31 for 2 yards (C.Littleton). 3-4-HST 31 (13:52) (Shotgun) D.Watson pass incomplete short left to B.Ellington (N.Robey). 4-4-HST 31 (13:47) S.Lechler punts 49 yards to LA 20, Center-J.Weeks. P.Cooper ran ob at LA 29 for 9 yards (D.Ejiofor). Los Angeles Rams at 13:36 1-10-LA 29 (13:36) M.Brown right guard to LA 32 for 3 yards (J.Watt). 2-7-LA 32 (13:05) S.Mannion pass incomplete short left to F.Brown. 3-7-LA 32 (13:01) (Shotgun) S.Mannion pass incomplete short left to P.Cooper. 4-7-LA 32 (12:57) J.Hekker punts 43 yards to HST 25, Center-B.Hager, out of bounds. Houston Texans at 12:49 1-10-HST 25 (12:49) (Shotgun) L.Miller left tackle to HST 29 for 4 yards (S.Ebukam; M.Brockers). 2-6-HST 29 (12:19) (Shotgun) D.Watson pass short middle to L.Miller to HST 37 for 8 yards (R.Wilson). 1-10-HST 37 (11:44) D.Watson pass incomplete deep right to B.Miller. 2-10-HST 37 (11:38) (Shotgun) D.Watson pass deep left intended for B.Ellington INTERCEPTED by L.Joyner [N.Suh] at LA 13. L.Joyner to LA 13 for no gain (B.Ellington). Los Angeles Rams at 11:26 1-10-LA 13 (11:26) M.Brown right guard to LA 12 for -1 yards (C.Covington). 2-11-LA 12 (10:52) S.Mannion pass incomplete short middle to T.Hemingway (J.Clowney). 3-11-LA 12 (10:46) (Shotgun) S.Mannion pass incomplete short right to T.Hemingway. (10:40) J.Hekker punts 39 yards to HST 49, Center-B.Hager, fair catch by T.Ervin. 4-11-LA 12 PENALTY on LA-B.Hager, Ineligible Downfield Kick, 5 yards, enforced at HST 49. Houston Texans at 10:32 1-10-LA 46 (10:32) (Shotgun) D.Watson pass short left to B.Miller to LA 43 for 3 yards (R.Wilson). 2-7-LA 43 (9:58) L.Miller up the middle to LA 41 for 2 yards (J.Franklin; T.Smart). 3-5-LA 41 (9:13) (Shotgun) D.Watson pass short right to R.Griffin to LA 31 for 10 yards (B.Countess). PENALTY on HST-K.Lamm, Offensive Holding, 10 yards, enforced at LA 41 - No Play. 3-15-HST 49 (8:42) (Shotgun) D.Watson scrambles left end pushed ob at LA 46 for 5 yards (B.Hager). Penalty on HST-J.Davenport, Offensive Holding, declined. 4-10-LA 46 (8:08) T.Daniel punts 40 yards to LA 6, Center-J.Weeks, downed by HST-D.Ejiofor. Los Angeles Rams at 7:58 1-10-LA 6 (7:58) PENALTY on LA-T. Hemingway, False Start, 3 yards, enforced at LA 6 - No Play. 1-13-LA 3 (7:58) M.Brown right tackle to LA 3 for no gain (Z.Cunningham). 2-13-LA 3 (7:25) S.Mannion pass short right intended for K.Hodge INTERCEPTED by K.Jackson at LA 15. K.Jackson pushed ob at LA 3 for 12 yards (J.Mundt). Houston Texans at 7:14 1-3-LA 3 (7:14) A.Blue right tackle for 3 yards, TOUCHDOWN. N.Rose extra point is GOOD, Center-J.Weeks, Holder-S.Lechler. HST 7 LA 0, 1 plays, 3 yards, 0:04 drive, 7:50 elapsed

N.Rose kicks 65 yards from HST 35 to end zone, Touchback.

Los Angeles Rams at 7:10

1-10-LA 25	(7:10) M.Brown right tackle to LA 28 for 3 yards (B.Scarlett).
2-7-LA 28	(6:31) M.Brown left end to LA 32 for 4 yards (B.Peters).
3-3-LA 32	(5:56) (Shotgun) S.Mannion pass short left to P.Cooper pushed ob at LA 45 for 13 yards (D.Virgin).
<u>1-10-LA 45</u>	(5:30) M.Brown right tackle to LA 47 for 2 yards (B.Scarlett).
2-8-LA 47	(4:50) S.Mannion pass short left to J.Mundt to HST 49 for 4 yards (A.Chachere).
3-4-HST 49	(4:11) (Shotgun) S.Mannion pass incomplete short left to J.Mundt.
4-4-HST 49	(4:07) J.Hekker punts 36 yards to HST 13, Center-H.Krieger-Coble, downed by LA-M.Kiser.

Houston Texans at 3:57

1-10-HST 13 (3:57) A.Blue left tackle to HST 15 for 2 yards (J.Lawler).

2-8-HST 15	(3:16) (Shotgun) B.Weeden pass short middle intended for S.Coates INTERCEPTED by S.Shields [E.Westbrooks] at HST 26. S.Shields ran ob at HST 13 for 13 vards (A.Blue).	
Los Angeles Rams	at 3:07	
1-10-HST 13	(3:07) S.Mannion pass short left to J.Mundt to HST 8 for 5 yards (J.Bademosi).	
2-5-HST 8	(2:30) J.Kelly up the middle to HST 6 for 2 yards (C.Watkins; J.Reid).	
3-3-HST 6	(1:47) (Shotgun) S.Mannion pass short left to P.Cooper for 6 yards, TOUCHDOWN. The Replay Official reviewed the runner broke the plane ruling, and the play was Upheld. The ruling on the field was confirmed. G.Zuerlein extra point is GOOD, Center-H.Krieger-Coble, Holder-J.Hekker.	P2
	HST 7 LA 7, 3 plays, 13 yards, 1:25 drive, 13:18 elapsed	
G.Zuerlein kicks 72	yards from LA 35 to HST -7. T.Pope ran ob at HST 38 for 45 yards (T.Nixon).	
Houston Texans at	1:42, (1st play from scrimmage 1:37)	
1-10-HST 38	(1:37) (Shotgun) B.Weeden pass short left to T.Pope to HST 41 for 3 yards (R.Wilson).	

2-7-HST 41 (1:03) (Shotgun) B.Weeden pass incomplete short left to S.Coates (T.Nixon).

PENALTY on LA-T.Nixon, Defensive Pass Interference, 10 yards, enforced at HST 41 - No Play.

<u>1-10-LA 49</u> (:58) A.Blue up the middle to LA 13 for 36 yards (B.Countess).

1-10-LA 13 (:22) (No Huddle) A.Blue left guard to LA 10 for 3 yards (B.Hager).

END OF QUARTER		Time	First Downs				Efficiencies	
	Score	Poss	R	Р	Х	Т	3 Down	4 Down
Houston Texans	7	7:57	2	1	1	4	0/2	0/0
Los Angeles Rams	7	7:03	0	2	0	2	2/5	0/0

X3

R4

	Houston Texans vs Los Angeles Rams at Los Angeles Memorial Coliseum	
Play By Play	Second Quarter	8/25/2018
Houston Texans co	-	0/23/2010
2-7-LA 10	(15:00) (Shotgun) B.Weeden pass incomplete short right to T.Pope.	
3-7-LA 10	(14:56) (Shotgun) B.Weeden pass incomplete short left to J.Akins.	
4-7-LA 10	(14:51) N.Rose 28 yard field goal is No Good, Hit Left Upright, Center-J.Weeks, Holder-T.Daniel.	
Los Angeles Rams		
1-10-LA 20	(14:47) (Shotgun) S.Mannion pass short right to K.Hodge to LA 28 for 8 yards (K.Gilchrist).	
2-2-LA 28	(14:04) J.Kelly left tackle to LA 31 for 3 yards (B.Scarlett).	R3
1-10-LA 31	(13:22) J.Kelly left end to LA 42 for 11 yards (J.Bademosi).	R4
1-10-LA 42	(12:38) J.Kelly up the middle to LA 44 for 2 yards (B.Scarlett).	
2-8-LA 44	(12:00) (Shotgun) S.Mannion pass short middle to F.Brown to HST 48 for 8 yards (A.Chachere).	P5
1-10-HST 48	(11:21) S.Mannion pass short left to J.Kelly to HST 37 for 11 yards (J.Bademosi).	
	PENALTY on LA-J.Noteboom, Offensive Holding, 10 yards, enforced at HST 48 - No Play.	
1-20-LA 42	(10:47) (Shotgun) S.Mannion pass short left to J.Kelly to LA 42 for no gain (J.Heath).	
2-20-LA 42	(10:23) J.Kelly right end to LA 47 for 5 yards (K.Drummond).	
	Penalty on LA-P.Cooper, Offensive Holding, declined.	
3-15-LA 47	(9:59) (Shotgun) J.Kelly up the middle to HST 49 for 4 yards (A.Blackson).	
4-11-HST 49	(9:20) S.Ficken punts 45 yards to HST 4, Center-H.Krieger-Coble, downed by LA-R.Richards.	
Houston Texans at	9:05	
1-10-HST 4	(9:05) (Shotgun) A.Blue left guard to HST 5 for 1 yard (B.Hager).	
	Timeout #1 by HST at 08:17.	
2-9-HST 5	(8:17) (Shotgun) B.Weeden pass short right to B.Miller to HST 9 for 4 yards (D.Hatfield).	
	PENALTY on HST, Illegal Motion, 3 yards, enforced at HST 5 - No Play.	
2-12-HST 2	(7:57) (Shotgun) B.Weeden pass short left to T.Pope to HST 6 for 4 yards (T.Nixon).	
3-8-HST 6	(7:16) (Shotgun) B.Weeden pass incomplete short right to B.Ellington (B.Hager).	
4-8-HST 6	(7:12) S.Lechler punts 40 yards to HST 46, Center-J.Weeks, fair catch by J.Natson.	
Los Angeles Rams	at 7:03	
1-10-HST 46	(7:03) Ni.Holley up the middle to HST 44 for 2 yards (B.Dunn; C.Watkins).	
2-8-HST 44	(6:28) S.Mannion pass short right to P.Cooper to HST 41 for 3 yards (K.Drummond).	
3-5-HST 41	(5:48) (Shotgun) S.Mannion pass short middle to K.Hodge to HST 33 for 8 yards (K.Drummond).	P6
<u>1-10-HST 33</u>	(5:06) Ni.Holley right tackle to HST 31 for 2 yards (B.Dunn).	
2-8-HST 31	(4:26) Ni.Holley left tackle to HST 18 for 13 yards (B.Heeney, C.Moore).	R7
<u>1-10-HST 18</u>	(3:48) (Shotgun) S.Mannion pass short right to F.Brown to HST 15 for 3 yards (D.Virgin).	
2-7-HST 15	(3:07) Ni.Holley up the middle to HST 14 for 1 yard (B.Dunn).	
3-6-HST 14	(2:28) (Shotgun) S.Mannion pass short right to F.Brown to HST 4 for 10 yards (J.Bademosi).	P8
Two-Minute Warni	ng	
<u>1-4-HST 4</u>	(2:00) J.Kelly up the middle for 4 yards, TOUCHDOWN.	R9
	G.Zuerlein extra point is GOOD, Center-H.Krieger-Coble, Holder-J.Hekker.	
	HST 7 LA 14, 9 plays, 46 yards, 5:09 drive, 13:06 elapsed	
G.Zuerlein kicks 74	yards from LA 35 to HST -9. T.Pope to HST 17 for 26 yards (T.Nixon).	
PENALTY on LA-C	Mikell, Offside on Free Kick, 5 yards, enforced at LA 35 - No Play.	
G.Zuerlein kicks 70	yards from LA 30 to end zone, Touchback.	
Houston Texans at	t 1:54, (1st play from scrimmage 1:49)	
1-10-HST 25	(1:49) (Shotgun) T.Pope right end to HST 21 for -4 yards (E.Westbrooks).	

2-14-HST 21 (1:25) (Shotgun) B.Weeden sacked at HST 16 for -5 yards (M.Longacre). Timeout #2 by HST at 01:17. 3-19-HST 16 (1:17) (Shotgun) B.Weeden pass incomplete deep left to S.Coates. PENALTY on LA-T.Nixon, Defensive Pass Interference, 34 yards, enforced at HST 16 - No Play. X5 <u>1-10-50</u> (1:10) (Shotgun) B.Weeden pass deep left to S.Coates ran ob at LA 18 for 32 yards. P6 <u>1-10-LA 18</u> (1:04) (Shotgun) B.Weeden pass short right to B.Miller to LA 2 for 16 yards (T.Hill, M.Christian). P7

```
(:39) (Shotgun) B.Weeden pass incomplete short right to B.Miller (J.Franklin) [M.Christian].
<u>1-2-LA 2</u>
```

2-2-LA 2 (:35) (Shotgun) PENALTY on HST-M.Rankin, False Start, 5 yards, enforced at LA 2 - No Play.

2-7-LA 7 (:35) (Shotgun) B.Weeden pass short left to B.Miller for 7 yards, TOUCHDOWN.

N.Rose extra point is GOOD, Center-J.Weeks, Holder-S.Lechler.

HST 14 LA 14, 6 plays, 75 yards, 1 penalty, 1:24 drive, 14:30 elapsed

N.Rose kicks 66 yards from HST 35 to LA -1. J.Natson to LA 24 for 25 yards (J.Keyes; K.Gilchrist).

Los Angeles Rams at 0:30, (1st play from scrimmage 0:22)

1-10-LA 24 (:22) J.Kelly up the middle to LA 27 for 3 yards (C.Watkins).

END OF QUARTER		Time	First Downs				Efficiencies		
	Score	Poss	R	Р	Х	Т	3 Down	4 Down	
Houston Texans	14	3:39	0	3	1	4	0/2	0/0	
Los Angeles Rams	14	11:21	4	3	0	7	2/3	0/0	

Play By Play

Third Quarter

LA elects to Receive, and HST elects to defend the goal.

N.Rose kicks 65 yards from HST 35 to end zone, Touchback.

Los Angeles Rams at 15:00

0		
1-10-LA 25	(15:00) J.Kelly up the middle to LA 26 for 1 yard (B.Dunn).	
2-9-LA 26	(14:22) (Shotgun) B.Allen pass short right to F.Brown pushed ob at LA 34 for 8 yards (D.Virgin).	
3-1-LA 34	(13:51) J.Kelly right tackle to LA 37 for 3 yards (B.Dunn).	R10
<u>1-10-LA 37</u>	(13:11) J.Kelly right tackle to LA 41 for 4 yards (J.Heath).	
2-6-LA 41	(12:31) B.Allen pass short left to J.Kelly to LA 41 for no gain (J.Keyes).	
3-6-LA 41	(11:48) (Shotgun) B.Allen pass short right to F.Brown to LA 47 for 6 yards (D.Virgin).	P11
<u>1-10-LA 47</u>	(11:02) J.Kelly up the middle to LA 48 for 1 yard (B.Peters).	
2-9-LA 48	(10:27) (Shotgun) B.Allen pass short left to K.Hodge pushed ob at HST 46 for 6 yards (A.Chachere, I.Campbell).	
3-3-HST 46	(9:51) (Shotgun) PENALTY on LA-J.Kolone, False Start, 5 yards, enforced at HST 46 - No Play.	
3-8-LA 49	(9:23) (Shotgun) B.Allen pass deep left to S.Mitchell to HST 29 for 22 yards (I.Campbell, A.Chachere).	P12
<u>1-10-HST 29</u>	(8:36) B.Allen scrambles right end ran ob at HST 25 for 4 yards (B.Peters).	
2-6-HST 25	(7:54) B.Allen pass incomplete short middle to S.Mitchell (J.Heath).	
3-6-HST 25	(7:50) (Shotgun) B.Allen scrambles up the middle to HST 15 for 10 yards (I.Campbell).	R13
<u>1-10-HST 15</u>	(7:08) J.Kelly up the middle to HST 11 for 4 yards (J.Keyes, I.Campbell).	
2-6-HST 11	(6:26) B.Allen pass short right to S.Mitchell to HST 15 for -4 yards (C.Moore).	
3-10-HST 15	(5:41) (Shotgun) B.Allen pass short left to J.Natson to HST 4 for 11 yards (J.Keyes).	P14
<u>1-4-HST 4</u>	(4:58) J.Kelly up the middle to HST 2 for 2 yards (B.Jones; I.Campbell).	
	PENALTY on HST-D.Virgin, Illegal Use of Hands, 1 yard, enforced at HST 2.	X15
<u>1-1-HST 1</u>	(4:26) B.Allen pass short right to T.Hemingway to HST 3 for -2 yards (B.Jones).	
2-3-HST 3	(3:44) (Shotgun) B.Allen sacked at HST 15 for -12 yards (M.Hardison).	
3-15-HST 15	(3:02) J.Kelly up the middle for 15 yards, TOUCHDOWN.	R16
	S.Ficken extra point is GOOD, Center-H.Krieger-Coble, Holder-J.Hekker.	
	HST 14 LA 21, 19 plays, 75 yards, 1 penalty, 12:06 drive, 12:06 elapsed	
.Ficken kicks 71 y	ards from LA 35 to HST -6. S.Coates to HST 18 for 24 yards (N.Holley; T.Scales).	
ouston Texans at	t 2:54, (1st play from scrimmage 2:48)	

on).

2-6-HST 22	(2:17) T.Pope right tackle to HST 24 for 2 yard	s (J.Lawler; M.Kiser).
------------	---	------------------------

3-4-HST 24 (1:40) (Shotgun) B.Weeden pass short right to J.Weah to HST 34 for 10 yards (T.Nixon, A.Laguda).

<u>1-10-HST 34</u> (1:03) T.Pope up the middle to HST 32 for -2 yards (E.Price).

2-12-HST 32 (:22) (Shotgun) B.Weeden pass short left to J.Weah to HST 40 for 8 yards (R.Richards).

END OF QUARTER		Time	First Downs				Efficiencies		
	Score	Poss	R	Р	Х	Т	3 Down	4 Down	
Houston Texans	14	2:54	0	1	0	1	1/1	0/0	
Los Angeles Rams	21	12:06	3	3	1	7	6/6	0/0	

8/25/2018

P9

	Houston Texans vs Los Angeles Rams at Los Angeles Memorial Coliseum	
Play By Play	Fourth Quarter	8/25/2018
Houston Texans co	ntinued.	
3-4-HST 40	(15:00) (Shotgun) B.Weeden pass short middle to Q.Bray to LA 42 for 18 yards (S.Parker).	P10
<u>1-10-LA 42</u>	(14:24) L.Coleman right tackle to LA 32 for 10 yards (T.Nixon; J.Lawler).	R11
<u>1-10-LA 32</u>	(13:40) (Shotgun) L.Coleman up the middle to LA 25 for 7 yards (S.Joseph; A.Laguda).	
2-3-LA 25	(13:10) (Shotgun) L.Coleman up the middle to LA 18 for 7 yards (S.Joseph).	R12
<u>1-10-LA 18</u>	(12:33) (Shotgun) L.Coleman up the middle to LA 18 for no gain (A.Laguda).	
2-10-LA 18	(11:53) (Shotgun) B.Weeden pass short middle to M.Pruitt to LA 14 for 4 yards (A.Laguda).	
3-6-LA 14	(11:11) (Shotgun) B.Weeden pass incomplete short left to Q.Bray (D.Hatfield).	
	PENALTY on LA-D.Hatfield, Defensive Holding, 5 yards, enforced at LA 14 - No Play.	X13
<u>1-9-LA 9</u>	(11:05) L.Coleman left guard to LA 11 for -2 yards (M.Kiser).	
2-11-LA 11	(10:27) (Shotgun) B.Weeden pass incomplete short right to Q.Bray [C.Clements].	
3-11-LA 11	(10:22) (Shotgun) B.Weeden pass incomplete short left to T.Ervin.	
4-11-LA 11	(10:18) (Shotgun) B.Weeden pass short right to T.Ervin to LA 5 for 6 yards (T.Nixon).	
Los Angeles Rams	s at 10:11	
1-10-LA 5	(10:11) Ni.Holley up the middle to LA 8 for 3 yards (D.Virgin; P.Kalambayi).	
2-7-LA 8	(9:34) Ni.Holley left tackle to LA 12 for 4 yards (D.Kilgo, J.Keyes).	
3-3-LA 12	(8:51) (Shotgun) B.Allen pass incomplete short right to S.Mitchell.	
4-3-LA 12	(8:47) S.Ficken punts 48 yards to HST 40, Center-H.Krieger-Coble. Q.Bray to 50 for 10 yards (B.Womac).	
Houston Texans a	t 8:35	
1-10-50	(8:35) (Shotgun) T.Swanson up the middle to LA 49 for 1 yard (M.Kiser).	
2-9-LA 49	(7:58) (Shotgun) J.Webb pass deep right to V.Smith to LA 6 for 43 yards (T.Nixon).	P14
<u>1-6-LA 6</u>	(7:09) (Shotgun) J.Webb pass incomplete short right to J.Robinson.	
1-6-LA 6	Penalty on HST, Illegal Formation, offsetting, enforced at LA 6 - No Play. Penalty on LA-T.Nixon, Defensive Pass Interference, offsetting. (7:04) (Shotgun) J.Webb sacked at LA 19 for -13 yards (E.Price).	
	PENALTY on LA-M.Kiser, Roughing the Passer, 3 yards, enforced at LA 6 - No Play.	X15
<u>1-3-LA 3</u>	(6:43) (Shotgun) T.Swanson up the middle to LA 3 for no gain (T.Scales).	
2-3-LA 3	(6:10) J.Webb pass incomplete short right to M.Lengel (T.Young, M.Kiser).	
3-3-LA 3	(6:04) (Shotgun) J.Webb pass incomplete short middle to V.Smith.	
4-3-LA 3	(5:59) (Shotgun) J.Webb pass short left to Q.Bray for 3 yards, TOUCHDOWN.	P16
	Timeout #1 by HST at 05:54.	
	TWO-POINT CONVERSION ATTEMPT. J. Webb is sacked. ATTEMPT FAILS.	
	HST 20 LA 21, 6 plays, 50 yards, 1 penalty, 2:41 drive, 9:06 elapsed	
N.Rose kicks 65 ya	ards from HST 35 to end zone, Touchback.	
Los Angeles Rams	s at 5:54	
1-10-LA 25	(5:54) Ni.Holley left end to LA 26 for 1 yard (J.Keyes; K.Gilchrist).	
2-9-LA 26	(5:07) (Shotgun) B.Allen pass short middle to C.McElroy to LA 37 for 11 yards (T.Decoud).	P17
<u>1-10-LA 37</u>	(4:20) Ni.Holley up the middle to LA 40 for 3 yards (B.Jones; N.Thurman).	
2-7-LA 40	(3:35) (Shotgun) B.Allen pass short right to S.Mitchell ran ob at LA 45 for 5 yards (A.Chachere).	
	Timeout #1 by LA at 03:29.	
3-2-LA 45	(3:29) (Shotgun) Ni.Holley left guard to 50 for 5 yards (J.Keyes). Timeout #2 by HST at 03:22.	R18
<u>1-10-50</u>	(3:22) Ni.Holley up the middle to HST 47 for 3 yards (N.Thurman). Timeout #3 by HST at 03:18.	

4-4-HST 44 (2:28) S.Ficken punts 29 yards to HST 15, Center-H.Krieger-Coble, fair catch by Q.Bray.

Houston Texans at 2:22

1-10-HST 15	(2:22) (Shotgun) J.Webb pass short right to M.Pruitt to HST 25 for 10 yards (T.Nixon; T.Howard).	P17

³⁻⁴⁻HST 44 (2:33) (Shotgun) B.Allen pass incomplete short left to J.Natson.

	He	ouston Tex	ans vs	Los An	geles Ra	ms at Los An	geles Memoria	al Coliseum	
2-10-HST 25	(1:54) (Shotgun) J.Webb pass	incomplet	e deep r	niddle t	o J.Weah	[S.Joseph].			
	PENALTY on LA-S.Joseph, Re	oughing the	e Passer	r, 15 ya	ds, enfo	rced at HST 25	- No Play.		X18
<u>1-10-HST 40</u>	(1:49) (Shotgun) J.Webb scrat	mbles left e	end to H	IST 43 1	or 3 yard	ls (M.Kiser).			
2-7-HST 43 <u>1-10-50</u>	(1:18) (No Huddle, Shotgun) The Replay Official reviewed (:53) (Shotgun) J.Webb pass i	the first do	wn ruli	ng, and	the play			· · · · · · · · · · · · · · · · · · ·	P19
	PENALTY on HST-A.Coyle, C	Offensive H	olding,	10 yard	s, enforc	ed at 50 - No F	Play.		
1-20-HST 40	(:46) (Shotgun) J.Webb sacke	d at HST 3	1 for -9	yards (M.Murpl	ıy).			
2-29-HST 31	(:21) (No Huddle, Shotgun) J.	Webb pass	short le	eft to J.V	Weah to 1	HST 47 for 16	yards (M.Kise	r).	
3-13-HST 47	(:16) (Shotgun) J.Webb pass s	short left to	T.Ervii	n to LA	47 for 6	yards (M.Kise	r).		
4-7-LA 47 1-10-LA 39	(:09) (Shotgun) J.Webb pass s The Replay Official reviewed (:04) N.Rose 57 yard field goa	the pass co	ompletic	on ruling	g, and the	e play was Uph	held. The ruling	g on the field was confirmed.	P20
END OF QUARTE		Time		rst Dow		·	ciencies		
END OF QUARTER	Score	Poss	R		к т	3 Down	4 Down		
Houston Texans	20	9:52	2	6	3 11	1/4	2/3		
Los Angeles Rams	21	5:08	1	1	0 2	1/3	0/0		

Miscellaneous Statistics Report

Houston Texans vs Los Angeles Rams 8/25/2018 at Los Angeles Memorial Coliseum

<u>Ten Lo</u>	Ten Longest Plays for Houston Texans							
Yards	Qtr	Play Start	Play Description					
43	4	2-9-LA 49	(7:58) (Shotgun) J.Webb pass deep right to V.Smith to LA 6 for 43 yards (T.Nixon).					
36	1	1-10-LA 49	(:58) A.Blue up the middle to LA 13 for 36 yards (B.Countess).					
32	2	1-10-50	(1:10) (Shotgun) B.Weeden pass deep left to S.Coates ran ob at LA 18 for 32 yards.					
18	4	3-4-HST 40	(15:00) (Shotgun) B.Weeden pass short middle to Q.Bray to LA 42 for 18 yards (S.Parker).					
16	2	1-10-LA 18	(1:04) (Shotgun) B.Weeden pass short right to B.Miller to LA 2 for 16 yards (T.Hill, M.Christian).					
16	4	2-29-HST 31	(:21) (No Huddle, Shotgun) J.Webb pass short left to J.Weah to HST 47 for 16 yards (M.Kiser).					
10	3	3-4-HST 24	(1:40) (Shotgun) B.Weeden pass short right to J.Weah to HST 34 for 10 yards (T.Nixon, A.Laguda).					
10	4	1-10-LA 42	(14:24) L.Coleman right tackle to LA 32 for 10 yards (T.Nixon; J.Lawler).					
10	4	1-10-HST 15	(2:22) (Shotgun) J.Webb pass short right to M.Pruitt to HST 25 for 10 yards (T.Nixon; T.Howard).					
8	1	2-6-HST 29	(12:19) (Shotgun) D.Watson pass short middle to L.Miller to HST 37 for 8 yards (R.Wilson).					
<u>Ten Lo</u>	ngest	Plays for Los A	Angeles Rams					
Yards	Qtr	Play Start	Play Description					
22	3	3-8-LA 49	(9:23) (Shotgun) B.Allen pass deep left to S.Mitchell to HST 29 for 22 yards (I.Campbell, A.Chachere).					
15	3	3-15-HST 15	(3:02) J.Kelly up the middle for 15 yards, TOUCHDOWN.					
13	1	3-3-LA 32	(5:56) (Shotgun) S.Mannion pass short left to P.Cooper pushed ob at LA 45 for 13 yards (D.Virgin).					
13	2	2-8-HST 31	(4:26) Ni.Holley left tackle to HST 18 for 13 yards (B.Heeney, C.Moore).					
	-							

- 11 2 1-10-LA 31 (13:22) J.Kelly left end to LA 42 for 11 yards (J.Bademosi).
- 11 3 3-10-HST 15 (5:41) (Shotgun) B.Allen pass short left to J.Natson to HST 4 for 11 yards (J.Keyes).
- 11 4 2-9-LA 26 (5:07) (Shotgun) B.Allen pass short middle to C.McElroy to LA 37 for 11 yards (T.Decoud).
- 10 2 3-6-HST 14 (2:28) (Shotgun) S.Mannion pass short right to F.Brown to HST 4 for 10 yards (J.Bademosi).
- 10 3 3-6-HST 25 (7:50) (Shotgun) B.Allen scrambles up the middle to HST 15 for 10 yards (I.Campbell).
- 8 2 1-10-LA 20 (14:47) (Shotgun) S.Mannion pass short right to K.Hodge to LA 28 for 8 yards (K.Gilchrist).

Touchdown Sco	ring Information	Offense	Defense	Special Teams
VISITOR	Houston Texans	3	0	0
HOME	Los Angeles Rams	3	0	0

Playe	er Scoring Information														
Club	Player	TD	Rush TD	Rec KO TD	D TD	Punt Int TD	t TD	Fum TD	Misc TD	FG	ХР	2Pt Rush	2Pt Rec	Sfty	Points
HST	A.Blue	0	1	0	0	0	0	0	0	0	0	0	0	0	6
HST	B.Miller	0	0	1	0	0	0	0	0	0	0	0	0	0	6
HST	Q.Bray	0	0	1	0	0	0	0	0	0	0	0	0	0	6
HST	N.Rose	0	0	0	0	0	0	0	0	0	2	0	0	0	2
LA	J.Kelly	0	2	0	0	0	0	0	0	0	0	0	0	0	12
LA	P.Cooper	0	0	1	0	0	0	0	0	0	0	0	0	0	6
LA	G.Zuerlein	0	0	0	0	0	0	0	0	0	2	0	0	0	2
LA	S.Ficken	0	0	0	0	0	0	0	0	0	1	0	0	0	1

Possession Detail	First H	alf	Second	Half	Game	2
	Visitor	Home	Visitor	Home	Visitor	Home
Largest Lead	7	7	0	7	7	7
Drives Leading	2	0	0	2	2	2
Time of Possession Leading	0:54	0:00	0:00	5:08	0:54	5:08
Largest Deficit	-7	-7	-7	0	-7	-7
Drives Trailing	1	2	3	0	4	2
Time of Possession Trailing	1:24	4:38	12:46	0:00	14:10	4:38
Times Score Tied Up		2		0		2

Playtime Percentage Percent of playtime per player on offense, defense and special teams

	Н	nusto	Perc n Texa		playtii	me per pla	iyer on	offense, defense and	•		eles Ra	mc			
			ense	Defe		Special	Toome		LUS	_	ense		ense	Special	Toome
	6			Dere	iise	-			-			Der	ense	-	
D Quessenberry	G	56	84%			4		J Noteboom	Т	57				3	12%
C Slade	G	48	72%			4		K Hodge	WR	57	84%			3	12%
K Fuller	G T	43	64%			4	16%	A Neary	C	48	71%			3	12%
M Rankin	T	37	55%					T Hemingway	TE	39	57%			16	64%
B Weeden	QB T	37	55%			4	1.00/	B Allen	С	39	57%				
R Johnson	Т	35	52%			4		A Blythe	С	37	54%			2	8%
Q Bray	WR	35	52%			2	8%	D Williams	Т	37	54%			2	8%
V Smith	WR T	35	52%			2	8%	P Cooper	WR	37	54%			2	8%
K Lamm	T	32	48%			2	1.70/	S Mannion	QB	37	54%				
J Weah	WR	31				3		J Kelly	RB	34	50%			7	28%
B Miller	WR	31				1	4%	H Krieger-Coble	TE	32	47%			7	28%
B Ellington M Pruitt	WR	26				1	4%	J Demby	G	31	46%			3	12%
	TE	23	34%			17	68%	F Brown	WR	31	46%			1	4%
T Ervin	RB	23	34%			3	12%	J Kolone	G	31	46%			1	4%
G Mancz	G		31%			0	260/	C Lucas	Т	31	46%			1	4%
T Pope	RB	19	28%			9	36%	B Allen	QB	31	46%				
J Webb	QB T	19	28%			7	28%	S Mitchell	WR	25	37%			10	40%
A Coyle	Т	19	28%			4	16%	J Natson	WR	22	32%			5	20%
S Coates	WR	18	27%			6	24%	N Holley	RB	19	28%			4	16%
J Akins	TE		25%			9	36%	J Brown	G	18	26%			1	4%
M Lengel	TE	16	24%			1	4%	M Brown	RB	15	22%			2	8%
D Hopkins	WR	12						K Thompson	WR	11	16%			2	8%
S Kelemete	G	11						J Eldrenkamp	С	11	16%			2	8%
Z Fulton	G		16%					J Mundt	TE	10	15%			6	24%
D Watson	QB T		16%					C McElroy	WR	8	12%			6	24%
J Davenport	T	11						T Nixon	CB			52	78%	7	28%
N Martin L Miller	C RB		16% 15%					D Hatfield	CB			48	72%	4	16%
R Griffin	TE		13%			1	4%	M Kiser	LB			35	52%	14	56%
J Thomas	TE	9 7				I	470	R Richards	DB			31	46%	10	40%
A Blue	RB		10% 9%			12	48%	S Ebukam	LB			30	45%	3	12%
J Robinson	TE	6 6	9%			12	4070	A Laguda	DB			25	37%	7	28%
L Coleman	RB	5	5% 7%					B Countess	SS			25	37%	7	28%
T Swanson	RB	4	6%			1	4%	B Hager	LB			25	37%	7	28%
J Prosch	FB	ד 2	3%			7	28%	S Parker	DB			25	37%	5	20%
D Virgin	CB	2	570	53	78%	8	32%	T Smart	DT			25	37%	5	20%
A Chachere	DB				76%	10	40%	S Joseph	NT			25	37%	4	16%
J Keyes	LB			52 43	63%	9	36%	T Hill	СВ			24	36%	7	28%
							48%	J Lawler	DE			24	36%	3	12%
B Scarlett C Moore	LB SS				62% 57%	12 12	48% 48%	M Christian	SS			23	34%	6	24%
C Moore K Drummond						12	48% 48%	O Bryant	DT			23	34%	-	
	SS				51%		48% 24%	T Howard	LB			22	33%	17	68%
I Campbell B Peters	FS LB			34 32	50% 47%	6 11	24% 44%		DE				33%	2	8%
J Bademosi	СВ				47%	6		C Clements	DT			21	31%	1	4%
								I Johnson	FS				30%	7	28%
U Kamalu	LB			20	44%	6	24%	1 John John	15			20	5070	1	2070

B Jones	CB	27	40%	5	20%	N Holley	DB	19	28%	16	64%
M Hardison	DT	27	40%			R Wilson	LB	19	28%	3	12%
C Watkins	DE	24	35%	3	12%	J Franklin	DE	18	27%	3	12%
J Heath	DE	23	34%	3	12%	E Price	LB	18	27%	1	4%
D Bellamy	LB	22	32%	2	8%	T Young	LB	17	25%	1	4%
P Kalambayi	LB	20	29%	12	48%	B Womac	DE	13	19%	3	12%
K Gilchrist	LB	19	28%	4	16%	M Longacre	DE	11	16%	2	8%
A Blackson	DE	19	28%	3	12%	C Mikell	DB	10	15%	6	24%
J Reid	DB	18	26%	6	24%	M Murphy	DT	9	13%	1	4%
B Dunn	NT	18	26%	3	12%	T Scales	LB	8	12%	11	44%
D Kilgo	NT	17	25%			D Easley	DT	8	12%		
B Heeney	LB	16	24%	3	12%	S Shields	СВ	7	10%	5	20%
T Decoud	CB	11	16%	3	12%	M Brockers	DT	7	10%		
D Ejiofor	LB	9	13%	4	16%	A Talib	СВ	7	10%		
Z Cunningham	LB	9	13%	3	12%	N Suh	DT	7	10%		
K Jackson	CB	9	13%	1	4%	L Joyner	FS	7			
J Watt	DE	9	13%			, M Peters	СВ	7	10%		
J Joseph	CB	9	13%			J Johnson	SS	7	10%		
T Mathieu	FS	9	13%			C Littleton	LB	7	10%		
J Clowney	LB	9	13%			N Robey	CB	4	6%	1	4%
C Covington	DE	9	13%			R Davis	DE	1	1%	-	170
D Reader	NT	9	13%			L Hyeamang	DT	1	1%		
B McKinney	LB	7	10%			G Zuerlein	K	-	170	6	24%
N Thurman	DE	6	9%			J Hekker	P			6	24%
K Opara	NT	1	1%			S Ficken	K			5	24%
N Rose	К			8	32%	3 FICKEII	ĸ			5	2070
J Weeks	LS			7	28%						
S Lechler	Р			4	16%						
J Jones-Smith	Т			4	16%						
T Daniel	Р			3	12%						



On January 12, 2017, Los Angeles Rams Owner/Chairman E. Stanley Kroenke named Sean McVay the 23rd full-time head coach in franchise history. McVay became the youngest coach in modern NFL history.

In his first season guiding the Rams, McVay completed one of the greatest offensive turnarounds in NFL history. He helped the Rams move from the 32nd-ranked scoring offense in 2016 to the league's top-scoring team in 2017, marking the first time in league history a team has gone from last to first in scoring. The first-year head coach led the Rams to an 11-5 record and their first NFC West title since the 2003 season, earning the team's first playoff berth since 2004.

Following his first season in L.A., McVay was named The Associated Press Coach of the Year, becoming the youngest head coach to ever win the award. RB Todd Gurley II brought home Offensive Player of the Year honors, while DT Aaron Donald was named the Defensive Player of the Year, marking the first time in the 45 year history of the awards there was a sweep of three of the league's top awards. The Rams placed eight players in the 2018 Pro Bowl, the most in a single season by the franchise since the 1999 campaign.

Under McVay's guidance in 2017, second-year QB Jared Goff flourished, earning his first Pro Bowl appearance. Goff completed 296-of-477 (62.1 percent) of his passes for 3,804 yards with 28 touchdowns and seven interceptions posting a 100.5 QB rating on the season. Gurley led the league in scrimmage yards finishing the year with 2,093 yards, including 1,305 rushing yards and 788 receiving yards. Additionally, Gurley was the league's highest scoring non-kicker posting 19 total touchdowns on the season.

The Rams defense posted the fourth-most sacks (48.0), tied for sixth in interceptions (18) and finished the 2017 campaign fifth in total takeaways with 28 on the season. The 28 takeaways directly resulted in 126 points for L.A., the second-best total in the NFL.

In his first season as head coach, the Rams special teams unit played an integral part in the team's success and was rewarded with a total of four special teamers being named to the Pro Bowl. The L.A. special teams unit was a top-10 finisher in 18 of the 22 statistical categories in the 2017 special-teams rankings.

Before joining the Rams, McVay completed his third season as the Redskins' offensive coordinator in 2016 after initially being promoted to the position on January 15, 2014. Prior to his promotion during the 2014 offseason, McVay spent three seasons as the team's tight ends coach (2011-13) and one as an offensive assistant (2010).

The 2016 Redskins' offensive unit broke many franchise records and ranked in the top-three in a number of statistical categories. The Washington offense became the first unit in franchise history to average over 400 yards per game (403.4) and notched a franchise record 6,545 total net yards. Quarterback Kirk Cousins finished the year with single-season team records in completions (406) and passing yards (4,917) and matched his team record for 300-yard passing games (seven). His 4,917 passing yards ranked third in the NFL in 2016 and are the 15th-most in a season in NFL history. Cousins closed out the season ranked second in the NFL in passing yards per game (297.4), passing yards per play (7.84) and yards per play (6.4), in addition to being the league's third ranked offensive team, averaging 403.4 yards per game.

From 2015-16, Cousins threw for 9,083 yards, the fourth highest output by a quarterback trailing only Drew Brees (10,078), Matt Ryan (9,535) and Philip Rivers (9,178).

The Redskins offense had eight players finish the season with at least 500 yards from scrimmage (DeSean Jackson, Pierre Garcon, Jamison Crowder, Rob Kelley, Chris Thompson, Jordan Reed, Vernon Davis and Matt Jones), tying the 2011 New Orleans Saints for the most in a single season in NFL history.

McVay's group posted a breakout campaign in his second year as offensive coordinator in 2015, including record- setting performances by quarterback Kirk Cousins and tight end Jordan Reed. McVay's scheme and tutelage helped Cousins break Redskins records for attempts (543), completions (379), passing yards (4,166) and 300- yard passing games (seven) in a single season. Reed has been a direct beneficiary of McVay's work, spending 2013 as a member of his unit during McVay's time as tight ends coach and being a focal point of the offense in 2015, as Reed recorded 87 receptions for 952 yards (both team records for a tight end) with 11 receiving touchdowns (one shy of the team record) in 2015.

Collectively, McVay's 2015 offense recorded Top 10 rankings in third down percentage (43.5, fifth in the NFL), red zone scoring percentage (61.2, eighth), yards per play (5.6, 10th) and points per game (24.3, 10th). The Redskins also led the NFL with a team-record 69.5 completion percentage in 2015, leading the league in the category for the 11th time in team history and the first time since 1970.

In his first season as offensive coordinator in 2014, McVay helped the offense to a Top 10 league ranking in yards per play (5.7) despite starting three different quarterbacks. His work with the three passers was instrumental in setting a team record for completion percentage (66.5 percent, later broken in 2015) and helping facilitate the explosive debut season of wide receiver DeSean Jackson. Jackson averaged a league-best 20.9 yards per reception and became only the fourth player in team history to lead the NFL in that category.

In 2013, McVay played a crucial role in Reed's development, as the then-rookie compiled 45 receptions for 499 yards – both Redskins' single-season rookie tight end records – despite Reed playing in only nine games. Under McVay's tutelage, Reed joined Chris Cooley (2004) as the only Redskins tight ends named to the PFWA All-Rookie Team. In addition, McVay helped tight end Logan Paulsen from an undrafted free agent into a 30-game starter from 2010-13, with Paulsen increasing his reception total each season.

During Washington's NFC East championship season in 2012, McVay's unit was productive despite losing starting tight end Fred Davis to a torn Achilles tendon in Week 7. Davis had led the team in both receptions (24) and receiving yards (325) through seven games before being placed on the reserve/injured list.

In 2011, McVay played an integral role in Davis' emergence, as the then fourth-year tight end surpassed his previous career highs despite playing in only 12 games. Davis caught 59 passes for 796 yards, the second-highest total on the team in both categories. Before missing the final four games of the season, Davis was on pace to set a franchise record in receiving yards by a tight end and was on pace to post the first 1,000-yard receiving season by a tight end in Redskins' history.

McVay served as an offensive assistant to the Redskins in 2010 in addition to working with the tight ends during the final four weeks of the season following coach Jon Embree's departure. The Redskins offense ranked eighth in the NFL in passing yards per game (244.6) and tight end Chris Cooley ranked second among NFL tight ends in receptions (77) and third in receiving yards (849). The offensive unit also set a franchise record for completions in a season (349), and registered a touchdown pass in 15 consecutive games for the first time in team history.

McVay joined the Redskins prior to the 2010 season after an undefeated regular season with the Florida Tuskers of the United Football League (UFL). The Tuskers finished a perfect 6-0 before losing in the UFL's inaugural championship game. McVay originally entered the National Football League as an offensive assistant with the Tampa Bay Buccaneers in 2008.

During his time in Tampa Bay, McVay worked closely with wide receiver Antonio Bryant, who recorded career highs in receptions (83), receiving yards (1,248), and touch- downs (seven), en route to winning The Sporting News Comeback Player of the Year Award.

McVay graduated from Miami University (Ohio) where he played wide receiver from 2004-07, earning Miami's Scholar-Athlete Award in 2007. His grandfather, John, served in various roles – including vice president/director of football operations from 1983-94 – for the San Francisco 49ers from 1979-95, overseeing five Super Bowl championship squads and earning induction into the 49ers Hall of Fame in 2013.

SEAN McVAY, AT A GLANCE



2017-	LOS ANGELES RAMS Head Coach	2010	WASHINGTON REDSKINS Offensive Assistant	
2014-16	WASHINGTON REDSKINS Offensive Coordinator	2009	FLORIDA TUSKERS Tight Ends	
2011-13	WASHINGTON REDSKINS Tight Ends	2008	TĂMPA BAY BUCCANEERS Coaching Assistant	

DEFENSIVE COORDINATOR

College: Houston NFL Coaching Year: 41 Rams Coaching Year: 2

Wade Phillips, who is in his 49th year of coaching, enters his second season with the Rams as defensive coordinator on Head Coach Sean McVay's staff.

A veteran coach entering his 41st NFL season, Phillips owns 36 years of experience as a defensive coordinator or head coach. Phillips continued his streak of helping teams to the playoffs in his first season with the organization when the Rams clinched the NFC West, marking the eighth-straight team that has made the postseason in Phillips' first year with the organization.

In his first season with the Rams in 2017, he guided a defense that finished fourth in sacks (48.0), tied for sixth in interceptions (18) and finished fifth in total takeaways with 28 on the season. The 28 takeaways directly resulted in 126 points for L.A., the second-best total in the NFL.

DT Aaron Donald was named *The Associated Press* Defensive Player of the Year for his efforts. Donald became the first player in Rams history to ever earn the distinction of AP Defensive Player of the Year. In 2017, Donald racked up 52 tackles, 31 solo (according to coaches' stats), 11.0 sacks for 95 yards, five forced fumbles, one fumble recovery and two passes defensed, despite playing in only 14 games. Donald had team highs in sacks (11.0), quarterback hits (27) and forced fumbles (5).

Prior to joining the Rams, Phillips served as defensive coordinator for the Denver Broncos (2015-16), which was his second stint with the club after serving the same role from 1989-92, and also as head coach from 1993-94.

Phillips has been a part of 21 different top-10 defensive units during his NFL career and has coached a total of 31 Pro Bowlers, including Pro Football Hall of Famers Elvin Bethea, Curley Culp, Rickey Jackson, Bruce Smith and Reggie White.

He is one of three individuals in NFL history to be named Assistant Coach of the Year multiple times by the Pro Football Writers of America, being honored with that distinction in 2011 with Houston and in 2015 with Denver. Phillips also received the Paul "Dr. Z" Zimmerman Award from the PFWA in 2016 (lifetime achievement as an NFL assistant coach).

Denver finished the 2016 season at the top of the league in several key categories with Phillips at the helm of the defense. The Broncos ranked first in the NFL in pass defense, yards per play and interception return yards, as well as fourth in total defense and scoring defense. The unit tied for third in the NFL with 42 sacks and ranked second in the league with 113 quarterback hits in 2016. Several players earned consecutive Pro Bowl nods in Von Miller, Chris Harris Jr., and Aqib Talib, while Darian Stewart notched his first such honor.

In his first year back with the Broncos in 2015, Phillips directed a historic defense that finished as the top unit (283.1 ypg) in the NFL for the first time in team history. Featuring four Pro Bowlers—linebackers Von Miller and DeMarcus Ware as well as cornerbacks Chris Harris Jr. and Aqib Talib—Denver's defense posted a league-high 52 sacks while contributing five defensive scores in the regular season. During the Broncos' postseason run, the defense recorded 14 sacks and six forced fumbles while limiting the league's No. 1, No. 3 and No. 4 scoring offenses to nearly half (50.7 percent) of their average regular-season point totals and a combined 7-of-42 (16.7 percent) on third down attempts. Miller posted 2.5 of Denver's seven sacks in their Super Bowl 50 win against Carolina to become just the 10th defensive player to earn Super Bowl MVP honors.

Prior to returning to Denver, Phillips was the defensive coordinator on Gary Kubiak's staff in Houston from 2011-13. He took over the league's 30th-ranked unit in 2011 and guided the defense to a No. 2 overall ranking (285.7 ypg) in his first year with the club to earn PFW/PFWA Assistant Coach of the Year honors. The Texans ranked seventh in total defense (323.3 ypg) in 2012, paced by Associated Press NFL Defensive Player of the Year J.J. Watt, who led the league with a franchise-record 20.5 sacks and added 16 passes defensed.

Phillips served as interim head coach of the Texans for the team's final three weeks in 2013, representing the third time in his career he assumed that role to close out a season for an NFL team.

His longest head-coaching tenure came with Dallas from 2007-10 as he compiled a 34-22 (.607) regular-season record and led the Cowboys to NFC East Division titles following the 2007 and 2009 seasons.

Before arriving in Dallas, Phillips spent three years as defensive coordinator for San Diego (2004-06). During that time, the Chargers ranked second in the league in run defense (88.9 ypg) and sacks (136) while twice finishing first in the AFC West standings.

In his two seasons with Atlanta from 2002-03, Phillips' defense was one of the best in the NFL in forcing turnovers, tying for sixth in the league with 63 takeaways (34 INT, 29 FR) in that period. He was named interim head coach for the final three weeks of the 2003 season, guiding the Falcons to a 2-1 record.

Phillips was with the Buffalo Bills for a six-year stretch from 1995-2000, spending three seasons as the club's defensive coordinator before being promoted to vice president of football operations/head coach for three additional campaigns. His defenses finished no worse than ninth in the NFL during five of his six years with the Bills, including consecutive top-three finishes in 1999 and 2000. Bruce Smith tied for third in the NFL with 55 sacks during his final five seasons (1995-99) in Buffalo, helping the Bills rank second in total quarterback take downs (223) in that period.

Phillips led Buffalo to a 29-19 (.604) regular-season record in his three years at the helm, helping the Bills to their two most recent playoff appearances and double-digit win seasons (1998, '99). In addition to coaching defensive standouts like Bruce Smith, Bryce Paup and Ted Washington, Phillips coached a talented trio of future offensive Hall of Famers: quarterback Jim Kelly, wide receiver Andre Reed and running back Thurman Thomas. As the 10th head coach in Broncos history from 1993-94, Phillips recorded a 16-16 (.500) regular-season record. His initial 1993 squad finished 9-7 and earned a wild card playoff berth as quarterback John Elway piloted the AFC's top-ranked scoring offense (23.3 ppg) and led the conference in attempts (551), completions (348), passing yards (4,030), touchdown passes (25), completion percentage (63.2) and passer rating (92.8).

Phillips also coached tight end Shannon Sharpe and tackle Gary Zimmerman, as the pair teamed with fellow future Hall of Famer Elway to lead the Broncos to a third-place NFL offensive ranking (341.1 ypg) from 1993-94.

During his four seasons as Denver's defensive coordinator (1989-92), Phillips coached safety Steve Atwater, linebacker Michael Brooks, defensive tackle Greg Kragen, linebacker Karl Mecklenburg and safety Dennis Smith to Pro Bowl honors.

The Broncos finished fifth in total defense (284.3 ypg) in 1991 as Denver advanced to the AFC Championship Game for the fourth time in six seasons. Phillips' most complete defense was the Broncos' 1989 Super Bowl unit that ranked in the top five in the NFL in total defense (3rd), scoring defense (1st), run defense (6th), pass defense (3rd), takeaways (2nd) and sacks (4th).

Before his first stint in Denver, Phillips spent three seasons (1986-88) as defensive coordinator in Philadelphia. The Eagles posted the second-most takeaways (128) in the league during that stretch and ranked third in the NFL with 152 sacks—including 57 quarterbacks take downs by White to represent the highest three-year total in history.

Phillips' first coordinator position came with New Orleans from 1981-85, working under his father and Head Coach Bum

Phillips. Led by Jackson, who was selected by the club in the second round (51st overall) of the 1981 NFL Draft, Phillips' defenses were among the best in the league, especially during a three-year stretch from 1982-84 when the Saints ranked second in total defense (297.9 ypg) and fifth in sacks (142).

He served as interim head coach for the Saints during the last four games of the 1985 season, earning a 29-3 win against the Los Angeles Rams in his head coaching debut on Dec. 1, 1985.

Phillips began his NFL career as linebackers coach for Bum Phillips and the Houston Oilers in 1976 before moving on to coach the club's defensive line from 1977-80. Houston advanced to the AFC Championship Game in 1978 and 1979 as Elvin Bethea earned Pro Bowl selections following both of those years playing for Phillips.

A linebacker at the University of Houston from 1966-68, Phillips began his coaching career with his alma mater as a graduate assistant in 1969.

He spent three years (1970-72) as defensive coordinator at Orange (Texas) High School before working as an assistant coach at Oklahoma State University (1973-74) and the University of Kansas (1975).

Phillips, who was born on June 21, 1947, in Orange, Texas, played linebacker at Port Neches-Grove High School in Port Neches, Texas. Phillips and his wife, Laurie, have a son, Wesley, the tight ends coach for the Washington Redskins, and a daughter, Tracy, who is a professional actress, dancer and choreographer in Hollywood, Calif.



S Steve Atwater (1990-94), DE Elvin Bethea (1978-79), LB Robert Brazile (1976), LB Keith Brooking (2002-03), LB Michael Brooks (1992), DE Bruce Clark (1984), LB Sam Cowart (2000), DT Curley Culp (1977-78), DT Aaron Donald (2017), LB Greg Ellis (2007), S Ken Hamlin (2007), CB Chris Harris Jr. (2015-16), LB Rickey Jackson (1983-85), CB Mike Jenkins (2009), CB Johnathan Joseph (2011-12), DT Greg Kragen (1989), LB Karl Mecklenburg (1989, '91, '93), LB Shawne Merriman (2005-06), LB Von Miller (2015-16), CB Terence Newman (2007, '09), LB Bryce Paup (1995-97), NT Jay Ratliff (2008-10), DE Bruce Smith (1995-98), S Dennis Smith (1989-91, '93), S Darian Stewart (2016), CB Aqib Talib (2015-16), LB DeMarcus Ware (2007-10, '15), NT Ted Washington (1997-98, 2000), DE J.J. Watt (2012-13), DE Reggie White (1986-88), DT Jamal Williams (2005-06), S Roy Williams (2007). *as head coach, coordinator or primary position coach



WADE PHILLIPS, AT A GLACE

2017-	LOS ANGELES RAMS	1989-92	DENVER BRONCOS
	Defensive Coordinator		Defensive Coordinator
2015-16	DENVER BRONCOS	1986-88	PHILADELPHIA EAGLES
	Defensive Coordinator		Defensive Coordinator
2013	HOUSTON TEXANS (Weeks 15-17)	1985	NEW ORLEANS SAINTS (Weeks 14-17)
	Interim Head Coach		Interim Head Coach
2011-13	HOUSTON TEXANS	1981-85	NEW ORLEANS SAINTS
	Defensive Coordinator		Defensive Coordinator
2007-10	DALLAS COWBOYS	1977-80	HOUSTON OILERS
	Head Coach		Defensive Line
2004-06	SAN DIEGO CHARGERS	1976	HOUSTON OILERS
	Defensive Coordinator		Linebackers
2003	ATLANTA FALCONS (Weeks 15-17)	1975	UNIVERSITY OF KANSAS JAYHAWKS
	Interim Head Coach		Defensive Line
2002-03	ATLANTA FALCONS	1973-74	OKLAHOMA STATE UNIVERSITY COWBOYS
	Defensive Coordinator		Linebackers
1998-2000	BUFFALO BILLS	1970-72	ORANGE (TEXAS) HIGH SCHOOL
	V.P. of Football Operations/Head Coach		Defensive Coordinator
1995-97	BUFFALO BILLS	1969	UNIVERSITY OF HOUSTON COUGARS
	Defensive Coordinator		Graduate Assistant
1993-94	DENVER BRONCOS		
	Head Coach		



Joe Barry enters his second season as the Rams' assistant head coach/linebackers in 2018.

In his first season with the Rams, Barry oversaw a linebacking corps that saw Alec Ogletree (128) and Mark Barron (108) each post over 100 tackles. Ogletree led the Rams in tackles for the fourth time in the previous five seasons. Barron's three interceptions were tied for the most on the team in 2017 and were tied for the most in the NFL amongst linebackers.

Under Barry's leadership, outside linebackers Connor Barwin and Samson Ebukam each were able to carve out a role in the Rams defense in their first season with the organization, combining for 7.0 sacks between the pair.

Prior to joining the Rams, Barry spent the previous two seasons as the Washington Redskins' defensive coordinator. In 2016, Barry's defense had two players finish in the top-10 in the NFC in sacks, including LB Ryan Kerrigan, whose 11.0 sacks ranked eighth in the NFL. His first season in Washington saw Barry's defense record 26 takeaways in the final 14 weeks of the regular season, ranking in a tie for third in the NFL.

Before joining Washington in 2015, Barry spent three seasons as the linebackers coach of the San Diego Chargers. In his first season with the Chargers in 2012, Barry's linebackers were part of a unit that tied for sixth in the AFC in sacks.

Prior to his time in San Diego, Barry returned to his alma mater for his second stint at USC. For two seasons from 2010-11, Barry was the linebackers coach for the Trojans. Barry helped tutor LB Malcolm Smith, who went on to be named MVP of Super Bowl XLVIII. Additionally, following the 2012 season, Barry saw another one of his USC linebackers – Nick Perry – become a first-round draft pick by the Packers.

Barry came to USC after one season as the linebackers coach of the Buccaneers in 2009, his second stint in Tampa Bay.

From 2007-08, Barry was the defensive coordinator for the Detroit Lions. In 2007, the Lions' defense ranked third in the NFL in takeaways. Additionally in 2007, LBs Ernie Sims and Paris Lenon led the Detroit defense in tackles, each recording more than 115 on the season.

In 2001, Barry began his first stop with the Tampa Bay Buccaneers as the club's linebackers coach through 2006. In his six seasons with the Buccaneers, Barry's linebackers helped the defense to allow the fewest passing yards per game, and rank second in fewest yards allowed per game and second-fewest points allowed per game. Barry helped Tampa Bay linebackers earn seven Pro Bowl berths in his six seasons.

Barry's second season in Tampa Bay saw his linebacker unit help the club to its first Super Bowl in franchise history as well as LB Derrick Brooks being named the NFL's Defensive Player of the Year.

In 2000, Barry got his start in the NFL as defensive quality control coach for the San Francisco 49ers. Prior to his NFL coaching career, Barry was on the defensive coaching staff at UNLV (1999) and Northern Arizona (1996-98).

Barry began his coaching career at his alma mater, USC, serving as the Trojans' graduate assistant/defensive line coach for the 1995 season. Following that season, DE Israel Ifeanyi was a second-round draft pick.

Barry was a linebacker at Michigan for two seasons, before transferring to USC for his final three seasons from 1991-93.

Barry and his wife, Chris, are the parents of four children – daughters, Camryn and Lauren and sons, Nick and Sam. Camryn is a member of the Penn State swimming team.

JOE BARRY, AT A GLANCE



2017-	LOS ANGELES RAMS Assistant Head Coach/Linebackers	2001-06	TAMPA BAY BUCCANEERS Linebackers
2015-16	WASHINGTON REDSKINS Defensive Coordinator	2000	SAN FRANCISCO 49ERS Defensive Quality Control
2012-14	SAN DIEGO CHARGERS Linebackers	1999	UNLV REBELS Linebackers
2010-11	SOUTHERN CALIFORNIA TROJANS Linebackers	1996-98	NORTHERN ARIZONA LUMBERJACKS Linebackers/Defensive Ends
2009	TAMPA BAY BUCCANEERS Linebackers	1995	SOUTHERN CALIFORNIA TROJANS Graduate Assistant/Defensive Line
2007-08	DETROIT LIONS Defensive Coordinator		

SPECIAL TEAMS COORDINATOR

College: Weber State NFL Coaching Year: 14 Rams Coaching Year: 7

The Rams have developed a reputation for delivering the unexpected in the kicking game, and special teams coordinator John Fassel is at the helm of the trickery that has helped the Rams become one of the NFL's best when it comes to special teams.

In 2017, the special teams unit played an integral part in the Rams success and was rewarded with a total of four special teamers being named to the Pro Bowl in PR/KR Pharoh Cooper, P Johnny Hekker, LS Jake McQuaide and K Greg Zuerlein. Zuerlein led the league in scoring (158 points), despite playing in only 14 games before being placed on season-ending injured reserved.

The Rams special teams unit was a top-10 finisher in 18 of the 22 statistical categories in the 2017 special-teams rankings.

There were only 11 punts blocked league-wide on the season, and the Rams had three of them. LB Cory Littleton was the only player in the NFL to block two punts. In total, the Rams blocked a total of five kicks in 2017.

The 2016 season was another record-breaking year for Fassel's special teams unit. Hekker earned his third trip to the Pro Bowl after setting an NFL record for punts downed inside the 20 (51). Hekker also established a new NFL record for single-season net punting average (46.0), breaking the previous record that Hekker himself set in 2013. Hekker also moved into second place in Rams history, with 434 career punts. Zuerlein moved into eighth-place in Rams history in points scored, passing WR Torry Holt. McQuaide became the first long snapper in franchise history to earn a Pro Bowl berth.

From 2013-17, KR Benny Cunningham averaged 27.1-yards per kickoff return (95-2,575), which is the franchise record in the category.

In addition to his special teams duties, Fassel served as Interim Head Coach for the final three games of the 2016 season.

Fassel's special teams unit returned in 2015 to deliver another compelling season. Hekker produced one of the best punting seasons in NFL history, to earn his second Pro Bowl honor. The fourth-year pro led the NFL in punts (96), gross average (47.9), net average (43.7) and punts downed inside the 20-yard line (41). He's the first player to lead the league in all three categories since the NFL began tracking punts inside the 20 in 1976.

Hekker also completed a 20-yard pass to S Cody Davis on a fake punt play against the Packers. Under Fassel's guidance, Hekker has completed seven passes for 103 yards off trick plays since 2012.

The Rams return game was ignited by Cunningham and WR Tavon Austin. Cunningham finished fourth in the NFL in kickoff return average, highlighted by a 102 yard return in Week 15. Austin led a punt return team that saw opponents net 38.8 yards per punt, the 10th lowest in the NFL this season.

In Fassel's 2014 campaign, his units finished among the league's best in several categories. As a team, St. Louis was fifth in net punt average (41.8) and second in punt return average (13.0). The team's net punting average was the third highest ever by a Rams special teams unit.

Individually, WR Tavon Austin finished fifth in punt return average (11.2) and was an alternate to the Pro Bowl, while Cunningham led the NFC and was fifth in the NFL in kick return average (27.5).

In the Rams' win over the then defending Super Bowl champion Seahawks, Fassel's men scored on a trick punt return and executed a fake punt in the final minutes to help St. Louis narrowly escape with a victory.

On the punt return, Austin pretended to track a punt down the left sideline while the Rams return team raced towards Austin in attempt to set up a return. In actuality, Seattle had punted the ball to the St. Louis right. WR Stedman Bailey fielded the punt over his shoulder, turned and raced 90 yards for a touchdown. The play was the longest punt return in the NFL last season and is tied for the third longest in Rams history.

The fake punt came with 2:55 remaining in the game and was daringly called from the Rams own 18-yard line. On fourthand-3, Cunningham slipped out of the backfield and caught a Hekker pass for an 18-yard gain that allowed the Rams to run out the clock and preserve a 28-26 win.

Hekker also completed a pass on a fake punt in Week 12 that helped keep a potential go-ahead drive alive in the fourth quarter of a game at San Diego, and the Rams scored two points on a fake PAT when Hekker, the holder on kicks, rolled out and hit TE Cory Harkey in the end zone.

The 2013 campaign was also a good one for Fassel's crew. He oversaw a punt team that, led by Hekker, set a new singleseason NFL record for net punting average (44.2). Hekker was named First-Team All-Pro and made his first trip to the Pro Bowl at the conclusion of the season.

Despite having one of the NFL's youngest units for a second season in a row, St. Louis enjoyed success in every area of the kicking game. Rams opponents averaged just 2.6 yards per punt return, which was the lowest in the NFL. In addition, K Greg Zuerlein was 26-of-28 on field goals. In Fassel's first two seasons, the Rams did not allow a special teams touchdown.

In 2012, a total of 18 rookies or first year players contributed to the Rams special teams, including Zuerlein, Hekker and leading tackler S Rodney McLeod. Despite their youth, the Rams were one of just two teams in the NFL that did not allow a return touchdown nor a blocked kick. Zuerlein connected on his first 15 field goal attempts of his career and set a new team record with eight field goals from 50 yards or more. Hekker's 45.8 gross average and 39.9 net average were both the fourth highest single-season totals in team history. Fassel joined the Rams after spending the past three years in the same capacity with the Oakland Raiders. The Raiders saw much success under Fassel's leadership, garnering some of the league's top special teams accomplishments. His units led the NFL in special teams takeaways, turnover differential and points scored in 2009 and 2010. Fassel also oversaw the advancement of returner Jacoby Ford, leading to a breakout rookie season with three kickoff returns for touchdowns in 2010 and one in 2011.

Under Fassel's tutelage, P Shane Lechler earned a Pro Bowl spot in three consecutive years. In 2009, he led the NFL with a Raider record 51.1-yard average per attempt. His net average of 43.9 yards per punt also set an all-time NFL record and surpassed his own record set in 2008. In addition, K Sebastian Janikowski achieved a career single-season high 89.7 field goal percentage, missing only three attempts (47, 57 and 66 yards) in 2011. Janikowski also converted on the third-longest field goal in NFL history, a Raiders team record 61-yarder at Cleveland in December 2009, and tied an NFL record with a 63-yarder in 2011. Under Fassel's direction, LS Jon Condo earned two Pro Bowl berths as a "need" player.

In 2008, Fassel helped tutor one of the top units in the NFL as the Raiders ranked ninth in the league in kickoff returns (receiving team) with an average start of 28.8 and 10th in the league in kickoff coverage (kicking team) with a 26.4 average start for opponents. As for the punt return unit, he helped guide the Raiders to the second-best punt return average in the NFL

at 13 yards per return. In addition, Fassel's unit contributed five touchdowns on returns and included Lechler, who led the NFL with a 41.2 net punting average and earned a Pro Bowl berth. From 2005-07, Fassel was Baltimore's assistant special teams coach. He helped the Ravens to top-10 finishes in punt and kickoff return average in 2006 and 2007 and his units returned five kicks for touchdowns in two seasons.

From 2003-04, he was the head coach and assistant athletic director at New Mexico Highlands University. Fassel also served six months as the school's interim athletic director and taught undergraduate and graduate courses.

He earned a master's degree in athletic administration at Idaho State University, where he was a graduate assistant and sports science instructor from 2000-01. In 1999 and 2001, Fassel coached wide receivers and recruited for Bucknell. In Spring 2000, Fassel was the strength and conditioning and wide receivers coach for the Amsterdam Admirals of NFL Europe.

Fassel played wide receiver at Weber State, graduating in 1999 with a degree in Exercise Science. He was signed as a rookie free agent wide receiver with the Indianapolis Colts.

Fassel is the son of former NFL coach Jim Fassel, a longtime NFL coach who guided the New York Giants to the Super Bowl during the 2000 season. John is a triathlete who has finished three Ironman distance triathlons. He and his wife, Elizabeth, have two daughters: Lilah and Avery.

JOHN FASSAEL, AT A GLANCE



2012-	LOS ANGELES/ST. LOUIS RAMS Special Teams Coordinator	2002	BUCKNELL BUCKNELL UNIVERSITY BISON Wide Receivers
	*Interim Head Coach Weeks 16-18 (2016)	2001	IDAHO STATE BENGALS
2008-11	OAKLAND RAIDERS		Graduate Assistant/ Sports Science Instructor
	Special Teams Coordinator	2000	(Spring) AMSTERDAM ADMIRALS
2005-07	BALTIMORE RAVENS		Strength & Conditioning/ Wide Receivers BUCKNELL UNIVERSITY BISON
	Assistant Special Teams	1999	
2003-04	NEW MEXICO HIGHLANDS UNIVERSITY COWBOYS		Wide Receivers
	Head Coach/ Assistant Athletic Director	I	

DEFENSIVE QUALITY CONTROL THAD BOGARDUS

College: Elon NFL Coaching Year: 5 Rams Coaching Year: 2

Thad Bogardus enters his fifth year working in professional sports and second serving as the defensive quality control coach for the Los Angeles Rams.

During the 2017 season, Bogardus primarily worked with the defensive line. DT Aaron Donald led L.A. with 11.0 sacks and became the first Ram to be named The Associated Press Defensive Player of the year.

Bogardus came to Los Angeles previously serving as a defensive coaching assistant with the Denver Broncos for the 2016 season. Prior to assuming the position, Bogardus served as a coaching intern for the Super Bowl-winning Denver Broncos during the 2015 season.

In addition, Bogardus worked on the Buffalo Bills coaching staff as a defensive quality control coach in 2014.

At Ball State University, Bogardus spent 2011-12 as a football operations graduate assistant, and served as the defensive graduate assistant in 2012-13 and 2013-14 while earning his MBA.

A native of Redding, Conn., Bogardus earned a degree in finance from Elon University in 2011. He is married to Lauren Bogardus.

2017-	LOS ANGELES RAMS Defensive Quality Control	2014	BUFFALO BILLS Defensive Quality Control
2016	DENVER BRONCOS Defensive Coaching Assistant	2012-13	BALL STATE UNIVERSITY CARDINALS Defensive Assistant
2015	DENVER BRONCOS Coaching Intern	2011-12	BALL STATE UNIVERSITY CARDINALS Graduate Assistant for Football Operations/ Recruiting



Liam Coen joined the Los Angeles Rams as assistant wide receivers in February 2018 after spending the 2016-17 seasons serving as the offensive coordinator for the University of Maine.

Coen was the signal caller for Maine for two years under Joe Harasymiak and was instrumental in quarterback Dan Collin's emergence in 2016, as well as the growth of freshman quarterback Chris Ferguson in 2017.

Under Coen in 2017, the Black Bears had the fourth-best scoring offense in the Colonial Athletic Association (CAA), which was spearheaded by RB Josh Mack who led the FCS in rush yards. Mack rushed for 1,335 yards and nine touchdowns, averaging 5.5 yards per carry and 133.9 rushing yards per game during the 2017 campaign. As a unit, the Black Bears averaged 24.6 points and 388.4 total yards per game during the 2017 season, after putting up 22.3 points and 357.6 total yards per contest in 2016.

Prior to his time at Maine, Coen spent the 2014-15 season as the pass game coordinator and quarterbacks coach at the University of Massachusetts, where he mentored first-team All Mid-American Conference QB Blake Frohnapfel.

He previously served as the quarterbacks coach at Brown University in 2010 and from 2012-2013 and as the pass game coordinator and quarterbacks coach at the University of Rhode Island in 2011.

Coen earned his bachelor's degree in communications from UMass in 2008 and was a four-year starter at quarterback for the Minutemen.

LIAM COEN, AT A GLANCE

2018- 2016-17	LOS ANGELES RAMS Assistant Wide Receivers MAINE BLACK BEARS	2012-13 2011	BROWN UNIVERSITY BEARS Quarterbacks RHODE ISLAND UNIVERSITY RAMS
2014-15	Offensive Coordinator MASSACHUSETTS MINUTEMEN Pass Game Coordinator	2010	Quarterbacks BROWN UNIVERSITY BEARS Quarterbacks



After originally signing with the Rams organization as an undrafted free agent in 2012, Matt Daniels received his first NFL coaching opportunity with the Los Angeles Rams in February 2018. Daniels joins the staff as the assistant special teams coach after a four-year stint as a player in the NFL. Daniels joins Rams Special Teams Coordinator John Fassel, who held the same position during Daniels' playing career with the Rams.

In addition to the Rams, Daniels spent time on the Jacksonville Jaguars practice squad, as well as time with the San Diego Chargers primarily as a practice squad player.

The Fayetteville, Ga., native played in seven NFL games, six with the Rams and one with the Chargers.

Collegiately, Daniels earned First-Team All-ACC and Second-Team All-America honors as a senior after leading Duke in tackles with 126. In his final season as a Blue Devil, he finished third in the balloting for ACC Defensive Player of the Year accolades. Daniels played in 46 career games and compiled totals of 324 tackles, 13.0 tackles for loss, four interceptions, seven caused fumbles, three fumble recoveries and 27 pass breakups. He was named a team captain for the 2011 season.

Daniels broke into the coaching ranks as a defensive graduate assistant at the University of Colorado during the 2017 season.

As a prep, Daniel was a three-time all-region pick and two-time all-county choice in high school. Additionally, he was named Fayette County's Offensive and Defensive Player of the Year as both a junior and senior, setting the Fayetteville High School single-game rushing record with 348 yards.

Daniels also participated in track and field in H.S. and was honored with the Watkins Award, an honor presented annually to the top African-American high school student-athlete in the country.

Daniels holds a degree in public policy studies from Duke. He is married to Tiffany Daniels.

MATT DANIELS, AT A GLANCE

2018- LOS

LOS ANGELES RAMS Assistant Special Teams 2017

COLORADO BUFFALOES Defensive Graduate Assistant



Andy Dickerson enters his seventh season as the Rams' assistant offensive line coach in 2018. He came to the Rams after serving in similar roles with the Cleveland Browns and New York Jets.

With the assistance of Dickerson, the Rams offensive line paved the way for one of the biggest offensive turnarounds in NFL history, helping the team improve from the 32nd-ranked scoring offense in 2016 to the league's top-scoring team in 2017.

During the 2017 campaign, the offensive line provided time for QB Jared Goff to have a break-out campaign and allowed RB Todd Gurley II to lead the league in total touchdowns (19) and scrimmage yards (2,093) en route to earning AP Offensive Player of the Year accolades.

Dickerson helped coach an offensive line that protected QB Case Keenum, who set career-highs in attempts, completions, completion percentage, passing yards and passing touchdowns in 2016.

For the third-consecutive year, the Rams boasted one of the NFL's top rookie runners in 2015. The Rams' offensive line blocked for Offensive Rookie of the Year and rookie Pro Bowler Todd Gurley to rush for 1,106 yards, which placed him third in the NFL in rushing yards. The Rams finished seventh in the NFL in rushing offense and allowed the fewest sacks in the league (18).

With the help of the St. Louis offensive line, RB Tre Mason finished second among all rookies and led the Rams with 765 rushing yards in 2015. As a team, St. Louis averaged 102.2 rushing yards per game, giving them at least 100 yards per game in each of Dickerson's three seasons with the Rams.

In 2013, St. Louis averaged 21.8 points per game, the club's highest point total since 2006, and the team's offensive line had a great impact on the team's play. RB Zac Stacy rushed for 973 yards, third most by a rookie in team history. Over the last 11 games, only six NFL backs rushed for more yards than Stacy. In the passing game, the Rams allowed 36 sacks in 2014, the eighth lowest total in the NFL.

In his first season with the Rams, Dickerson helped guide an offensive line that allowed just 35 sacks after giving up 55 the previous year. St. Louis' offensive line was forced to deal with its share of adversity as nine different linemen started at least one game. The unit led the league in sacks allowed after seeing significant action from five rookies.

Dickerson spent the 2011 season with the Jets as a coaches' assistant. He first broke into coaching as a member of their staff from 2006-08, with coaches' assistant and defensive quality control responsibilities. He also spent two years with the Cleveland Browns, serving as assistant offensive line coach in 2010 and defensive quality control in 2009.

Before joining the Jets staff, Dickerson worked in the operations department of the New England Patriots, first as an intern in 2004 and then on a full-time basis the following year. He began his NFL career with the Washington Redskins as a training camp intern in 2003 before spending that season as a graduate assistant on the offensive staff at Tufts University.

Dickerson played collegiate football at Tufts from 1999-2002. He also performed in the shot put, discus and hammer throw on the school's track and field squad. Before that, he was a three-sport captain in football, wrestling, and track and field at Tower Hill School in his hometown of Wilmington, Del.

ANDY DICKERSON, AT A GLANCE



2012-	LOS ANGELES/ST. LOUIS RAMS Assistant Offensive Line	2006-08	NEW YORK JETS Coaches' Assistant/Defensive Quality Control
2011	NEW YORK JETS Coaches' Assistant	2004-05	NEW ENGLAND PATRIOTS Operations Intern/Assistant
2010	CLEVELAND BROWNS Assistant Offensive Line	2003	TUFTS UNIVERSITY JUMBOS Graduate Assistant
2009	CLEVELAND BROWNS Defensive Quality Control		



Ejiro Evero (pronounced e-JEE-row EV-uh-row) is entering his second season with the Los Angeles Rams coaching safeties in 2018.

Evero coached a safety group that helped contribute to the Rams defense ranking fifth in the NFL with 28 total takeaways. Under Evero's guidance, Lamarcus Joyner played his first professional season at the safety position, while rookie John Johnson III thrived in a starting role in his first NFL season.

Before joining the Rams, Evero spent the 2016 season as the Green Bay Packers' defensive quality control coach after spending five years on the San Francisco 49ers' coaching staff.

While at Green Bay, Evero worked closely with defensive coordinator Dom Capers and was responsible for breaking down opponent game film and analyzing their offensive tendencies, playbook development, compiling team and player reports, and coordinating the opponent scout teams the starting defense will face at practice. In 2016, Evero was a part of a Green Bay team that finished the year on a six-game winning streak, earning them a playoff in the NFC Wild Card game. It marked the team's longest winning streak to end the season since a nine-game streak in 1941. Defensively, Evero helped contribute to the team's top-10 league rankings in interceptions (fourth, tied), sacks (sixth, tied) and rush defense (eighth).

After joining San Francisco as a quality control coach (2011), Evero spent two seasons as an offensive assistant (2012-13). During this span, Evero was part of an offensive rushing attack that ranked fourth in 2012 (155.7 ypg) and third in 2013 (137.6 ypg) in the NFL in rushing yards per game. In 2012, the offensive unit ranked fifth in touchdown/interception ratio (2.88) and fourth in passer rating (101.2). Evero capped off his time with San Francisco serving as defensive assistant (2014-15), where he spent time assisting the linebacker position. Evero helped direct a defensive unit that finished fifth in both total defense (321.4 ypg) and pass defense (220.7 ypg) and ranked first in interceptions (23) in 2014.

Prior to his time with San Francisco, he spent the 2010 season at the University of Redlands as the special teams coordinator and safeties coach.

Evero broke into the NFL in Tampa Bay, where he served as the defensive quality control coach for three seasons (2007-09). In his first year with the Buccaneers, Evero was part of a staff that helped the defense rank second in the NFL in total defense (278.4 ypg) and first in pass defense (170.5 ypg). In 2008, he helped the defense finish in the top 10 in total defense for a second consecutive season, ranking ninth in the NFL (306.1 ypg).

Evero's first job in the collegiate ranks came as an assistant coach (2005-06) at the University of California-Davis, where he helped lead the Aggies to the Great West Conference championship in 2005. Evero interned for the football program in 2004, while also serving as an assistant coach for the Davis High School junior varsity squad.

As a player, Evero lettered all four years as a safety at UC-Davis. A two-time captain for the Aggies, he was twice named a Division II All-American (2002-03). Evero signed with the Oakland Raiders as an undrafted free agent following his college career in 2004.

Born Jan. 6, 1981, in Colchester, England, and raised in Rancho Cucamonga, Calif., Evero was a three-sport standout at Alta Loma High School in Rancho Cucamonga, Calif. In addition to playing basketball his freshman year, Evero lined up at running back and linebacker while also running track all four years. He and his wife, Natalie, have one son and reside in Los Angeles, Calif.

EJIRO EVERO, AT A GLANCE



2017-	LOS ANGELES RAMS Safeties	2011	SAN FRANCISCO 49ERS Quality Control
2016	GREEN BAY PACKERS	2010	UNIVERSITY OF REDLANDS BULLDOGS
	Defensive Quality Control		Special Teams Coordinator/Safeties
2014-15	SAN FRANCISCO 49ERS	2007-09	TAMPA BAY BUCCANEERS
	Defensive Assistant		Defensive Quality Control
2012-13	SAN FRANCISCO 49ERS	2005-06	UC DAVIS AGGIÉS
	Offensive Assistant		Assistant Coach



Jedd Fisch was hired as senior offensive assistant for the Los Angeles Rams in January 2018. Fisch joins the Rams after a one year stint at UCLA where he was hired as the offensive coordinator in January 2017. He finished the 2017 campaign as the team's interim head coach leading the Bruins to a 1-1 record in their final two games.

At UCLA, the fast-paced offense flourished under Fisch as the Bruins posted the nation's fourth-best passing offense and ranked eighth in plays per minute, averaging 2.83 plays per minute of game play. During the 2017 campaign, the Bruins threw for 4,478 yards and averaged 344.5 passing yards per game, both of which are program records. The UCLA offense improved from the 96th overall scoring offense and 91st in total offense in 2016, to the 36th ranked and 22nd ranked offense respectively in 2017, with Fisch calling the plays.

In his lone season at UCLA, Fisch was instrumental in the development of QB Josh Rosen, who had his best collegiate season with Fisch calling the plays. Considered a top prospect in the 2018 NFL Draft, Rosen completed 283-of-452 passing attempts (62.6 percent) for a program-record 3,756 yards with 26 touchdowns and 10 interceptions. Against Texas A&M, UCLA found itself down 34 points in the third quarter and completed the largest comeback win in school history, Rosen finished the contest with 491 yards passing and four touchdowns. Rosen threw for over 350 yards passing in six games during the 2017 season, an accomplishment no other Bruin passer has achieved.

Fisch arrived in Westwood, Calif. after spending two seasons as the passing game coordinator and quarterbacks/wide receivers coach at the University of Michigan. Fisch has nearly two decades of coaching experience, working alongside collegiate and NFL head coaches alike, including Steve Spurrier, Dom Capers, Brian Billick, Mike Shanahan, Pete Carroll, Gus Bradley and Jim Harbaugh, among others.

The Michigan offense flourished in year two of the Fisch tenure in 2016. The Wolverines led the Big Ten in scoring and red zone offense and ranked second in pass efficiency. Record-setting Mackey Award winning tight end Jake Butt earned consensus All-America honors while 10 offensive players earned All-Big Ten honors, including wide receiver Amara Darboh and quarterback Wilton Speight. Wide receiver Jehu Chesson garnered honorable mention Big Ten accolades.

Under his guidance in 2015, Wolverines quarterback Jake Rudock became the second quarterback in school history to pass for 3,000 yards (3,017) and Jake Butt, Jehu Chesson and Amara Darboh became the first trio of receivers in school history to eclipse the 50-reception and 500-yard receiving mark in a season. The offense surpassed 3,000 passing yards for the sixth time in school history, as the 3,090 yards lists fifth all-time at Michigan. U-M threw for over 250 yards in five straight games to finish the season and in six total games.

Before heading to Michigan, Fisch served as the offensive coordinator for the Jacksonville Jaguars. Fisch mentored rookie

quarterback Blake Bortles in 2014, helping him to a 58.9 completion percentage and nearly 3,000 yards of passing in 13 starts. Bortles led all NFL QBs with a 7.48 average per rush, and under Fisch's tutelage, cut down his interceptions to three over the last six games of the season after throwing 14 in his first eight games. Bortles also completed 37 passes of 25-plus yards, second-most among rookie quarterbacks. Fisch developed two rookie receivers in 2014 that did something no one else had done in NFL history: Allen Hurns (51-677, six touchdowns) and Allen Robinson (48-548, two touchdowns) became the first rookie duo in NFL history with at least 48 receptions each.

In his first season with the Jaguars, Fisch guided the offense to improvements in nearly every category from the first eight games to the final eight games, including 31st to eighth in red zone offense and doubling its points per game total.

Fisch spent the two prior seasons (2011-12) at the University of Miami as offensive coordinator/quarterbacks coach. In 2012, the Hurricanes scored more than 40 points on six occasions and averaged 31.4 points and 440.2 yards per game. Under Fisch's direction in 2012, quarterback Stephen Morris threw for a career-high 3,345 passing yards and set a single-season total offense record with 3,415 yards as a first-year starter. In his first season, Fisch tutored quarterback Jacory Harris, who solidified himself as one of the best signal-callers in Miami and ACC history. Harris finished with a single-season school record 65.0 completion percentage while throwing for 20 touchdowns and only nine interceptions. Miami's offense averaged 26.5 points per game and amassed 4,533 yards of total offense in 2011.

Prior to joining Miami, Fisch served as quarterbacks coach for the Seattle Seahawks in 2010 and worked with three-time Pro Bowler Matt Hasselbeck. Fisch joined the Seahawks after serving the 2009 season as the offensive coordinator/ quarterbacks coach at the University of Minnesota, where he helped the team earn a spot in the Insight Bowl.

In 2008, Fisch was the wide receivers coach at Denver under Mike Shanahan where he tutored Pro Bowl wideout Brandon Marshall to a then career-high 104 receptions for 1,265 yards and six touchdowns. Prior to joining the Broncos, Fisch spent four seasons in Baltimore (2004-07). He was the Ravens' assistant quarterbacks coach in 2007 after serving as the assistant quarterbacks/wide receivers coach from 2005-06 and offensive assistant in 2004. In 2006, the Ravens posted a 13-3 record and won the AFC North. Steve McNair received Pro Bowl honors after setting a franchise record for completion percentage (64.0).

Fisch began his NFL coaching career with the Houston Texans where he served three seasons (2001-03) as an assistant to head coach Dom Capers. Fisch served two seasons (1999-2000) as a graduate assistant under Steve Spurrier at the University of Florida while obtaining a master's degree in sports management. During those two seasons, the Gators advanced to the Citrus (1999) and Sugar (2000) bowls in addition to winning the SEC championship in 2000.

A native of Livingston, N.J., Fisch earned a degree in criminology from Florida in 1998. From 1997-98, Fisch was the defensive coordinator for P.K. Yonge High School in Gainesville, and he then spent one year (1998) with the New Jersey Red Devils of the Arena Football League as a wide receivers/quality control coach.

Fisch and his wife Amber have three daughters: Zaylee, Ashlee and Kendall.

JEDD FISCH, AT A GLANCE



2018-	LOS ANGELES RAMS	2009	MINNESOTA GOLDEN GOPHERS
2017	Senior Offensive Assistant	2008	Offensive Coordinator/Quarterbacks DENVER BRONCOS
2017	Interim Head Coach UCLA BRUINS	2004-07	Wide Receivers BALTIMORE RAVENS
2015-16	Offensive Coordinator/Quarterbacks MICHIGAN WOLVERINES	2001-03	Assistant Quarterbacks/Assistant Wide Receivers HOUSTON TEXANS
	Quarterbacks/Wide Receivers/Pass Game Coordinator	1999-00	Defensive Quality Control FLORIDA GATORS
2013-14	JACKSONVILLE JAGUARS		Graduate Assistant
	Offensive Coordinator	1998	NEW JERSEY RED DOGS (ARENA LEAGUE)
2011-12	MIAMI HURRICANES		Wide Receivers/Quality Control
	Offensive Coordinator/Quarterbacks	1997	PK YONGE DRS GAINESVILLE (H.S.)
2010	SEATTLE SEAHAWKS Quarterbacks		Defensive Coordinator

ASSISTANT STRENGTH & CONDITIONING EDWARD GRAYER

College: Montclair State University NFL Coaching Year: 2 Rams Coaching Year: 2

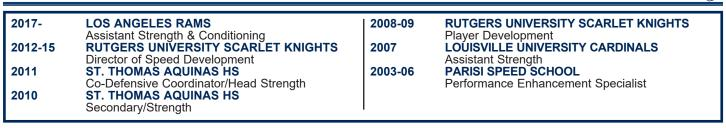
Edward Grayer enters his second season serving as the assistant strength and conditioning coach for the Los Angeles Rams in 2018.

In his first year with the Rams in 2017, Grayer was a part of the strength and conditioning staff led by Ted Rath, who was named the Strength Coach of the Year by the Professional Football Strength and Conditioning Association, an award voted on by the strength and conditioning coaches throughout the league.

Prior to joining the Rams, Grayer spent six years at Rutgers University in two separate stretches. Most recently, he served four seasons as the director of speed development. Grayer started his first Rutgers stretch in player development under Head Coach Greg Schiano from 2008-09. In between Rutgers stints, Grayer spent two seasons at St. Thomas Aquinas High School, where they won the 2010 High School National Championship. During his tenure, Grayer served as the secondary/strength coach before being promoted to co-defensive coordinator following the championship season. In addition, Grayer spent one season as an assistant strength coach at The University of Louisville. The New Jersey native began his professional career as a performance enhancement specialist at Parisi Speed School in Fair Lawn, N.J.

Grayer graduated from Montclair State University with a degree in physical education/adult fitness. Grayer was a Division 3 All-American at Linebacker, an All-Conference Defensive MVP, and served as a team captain for the MSU football team. He is married to Dr. Nicole Grayer, together they have a daughter and a son.

EDWARD GRAYER, AT A GLANCE



DEFENSIVE LINE **BILL JOHNSON**

College: Northwestern State NFL Coaching Year: 18 Rams Coaching Year: 2

Bill Johnson is in his second season as defensive line coach for the Los Angeles Rams in 2018 after an eight year stint in the same capacity with the New Orleans Saints. Johnson brings a wealth of knowledge and experience to the Rams as he is in his fourth decade as a coach in the collegiate and professional ranks.

In Johnson's first season overseeing the Rams defensive line, DT Aaron Donald was named The Associated Press Defensive Player of the Year, becoming the first player in franchise history to be honored with that award and the first DT to be named DPOY since 1999. On the season, Donald tallied 11.0 sacks in addition to 91 QB pressures which was 12 more than any edge rusher and 21 more than any other defensive lineman.

Johnson's eight years in charge of the Saints' defensive line saw numerous achievements and records set in New Orleans. In 2015, DE Cameron Jordan became the ninth player in team history to record multiple seasons with double-digit sacks. In addition, under Johnson's guidance, Jordan earned two Pro Bowl appearances. In his third NFL season in 2012, Jordan finished fifth in the NFL with 12.5 sacks.

In Johnson's debut season with the Saints in 2009, DE Will Smith finished the year fifth in the NFL with a career-high 13.0 sacks en route to a Super Bowl XLIV victory.

In his stop before New Orleans, Johnson spent the 2007-08 seasons as the defensive line coach with the Denver Broncos. In 2007, DE Elvis Dumervil's 12.5 sacks ranked sixth in the NFL.

Johnson had a six-year stint in Atlanta as defensive line coach of the Falcons. In two of his six seasons with the Falcons, Johnson's defensive lines helped the defense rank in the top-10 in fewest yards allowed and fewest yards per rush. Johnson also tutored Patrick Kerney and Rod Coleman to Pro Bowl appearances. Coleman led all NFL defensive tackles in sacks from 2004-06 and Kerney had 53.0 sacks from 2004-06.

The Falcons made an appearance in the 2004 NFC Championship Game after Johnson's defensive line led the NFL in sacks during the 2004 regular season.

Before entering the NFL ranks, Johnson spent one season as the defensive line coach at Arkansas – his second stint with the Razorbacks.

Prior to his time in Fayetteville, Johnson was the defensive line coach at Texas A&M from 1992-99. In his eight seasons at Texas A&M, Johnson had nine defensive linemen selected in the NFL Draft.

Johnson was the defensive line coach for two years during his first stint at Arkansas from 1990-91 after working at Louisiana Tech from 1988-89.


During the 1987 season, Johnson worked under College Football Hall of Fame coach Jimmy Johnson at the University of Miami as a graduate assistant. He worked on the Hurricanes' team that would go on to be crowned 1987 National Champions.

Johnson spent two years on the defensive coaching staff at McNeese State, first as the defensive line coach, followed by a year guiding the team's outside linebackers.

Northwestern State, Johnson's alma mater, gave him his first start in coaching in 1980 as a graduate assistant. He would then be elevated to defensive ends/outside linebackers coach from 1982-84.

At Northwestern State, Johnson was a two-year starter at center and was on the team from 1976-79.

BILL JOHNSON, AT A GLANCE



RUN GAME COORDINATOR

College: Miami (Ohio) NFL Coaching Year: 18 Rams Coaching Year: 2

Aaron Kromer begins his second season with the Los Angeles Rams, his first season serving as the team's run game coordinator.

In his first season with the Rams, Kromer served as the offensive line coach overseeing the most stable offensive line unit in the NFL during the 2017 season. With the help of Kromer and the offensive coaching staff, the Rams improved from the 32nd ranked scoring team in 2016 to the league's top-scoring team in 2017.

Under Kromer's guidance, the offensive line blocked for RB Todd Gurley II, who was named The Associated Press Offensive Player of the Year after leading the league in scrimmage yards (2,093) and total touchdowns (19).

A veteran of more than 17 years as an offensive line coach, Kromer came to Los Angeles prior to the 2017 season after serving the past two seasons in the same capacity with the Buffalo Bills. In his 18 years as an NFL offensive line coach or coordinator, Kromer has helped 16 players earn a total of 23 Pro Bowl appearances.

The Bills offensive line helped to pave the way for the club to have the top-ranked rush offense in both of Kromer's years in Buffalo. In 2016, the Bills rushed for 164.4 yards per game the season after having an offense that averaged 152.0 yards per game in 2015. Also for the second consecutive year in 2016, the Bills had three players rush for 500 or more yards – LeSean McCoy (1,267), Tyrod Taylor (580) and Mike Gillislee (577). When the Bills accomplished the feat in 2015, it had not happened since 1962.

Before his two seasons in Buffalo, Kromer served as the offensive coordinator of the Chicago Bears from 2013-14 as well as the offensive coordinator/offensive line coach his first season in Chicago in 2013. G Kyle Long was named to the Pro Bowl in both of the seasons he played for Kromer in Chicago. Long

was the first Bears offensive lineman to earn a Pro Bowl berth in seven seasons.

Kromer's longest stop in the NFL came in New Orleans, where he was the offensive line coach/running game coordinator from 2008-12. In his five seasons with the Saints, Kromer helped five offensive linemen earn 10 Pro Bowl nods.

New Orleans' high-powered offense was bolstered by Kromer's offensive line allowing the fewest number of sacks during his time in charge of the unit. In his first season with the Saints, Kromer coached an offensive line that helped to block for the NFL's No. 1-ranked offense in total yards and scoring en route to a Super Bowl XLIV victory.

Prior to his time with the Saints, Kromer spent three seasons with the Tampa Bay Buccaneers, joining the club as a senior assistant in 2005 before being named senior assistant/offensive line coach for his final two seasons. In his first two seasons, Kromer helped two Buccaneer offensive linemen to All-Rookie honors.

Kromer got his start in the NFL in Oakland, first as the assistant offensive line coach in 2001 before being elevated to offensive line coach from 2002-04. Kromer helped two Raiders offensive linemen earn three Pro Bowl berths as well as helping Oakland represent the AFC in Super Bowl XXXVII.

Before making the jump to the NFL, Kromer was the offensive line coach at Northwestern University from 1999-00. After his four seasons as an offensive tackle at Miami (Ohio), Kromer began his coaching career spending nine seasons at his alma mater in a variety of positions, starting as a graduate assistant in 1990.

Kromer and his wife, Dawn, have two children – a son, Zak and a daughter, Brooke.

AARON KROMER, AT A GLANCE



2018-	LOS ANGELES RAMS	2006-07	TAMPA BAY BUCCANEERS
	Run Game Coordinator		Senior Assistant/Offensive Line
2017	LOS ANGELES RAMS	2005	TAMPA BAY BUCCANEERS
	Offensive Line		Senior Assistant
2015-16	BUFFALO BILLS	2002-04	OAKLAND RAIDERS
	Offensive Line		Offensive Line
2014	CHICAGO BEARS	2001	OAKLAND RAIDERS
	Offensive Coordinator		Assistant Offensive Line
2013	CHICAGO BEARS	1999-00	NORTHWESTERN UNIVERSITY WILDCATS
	Offensive Coordinator/Offensive Line		Offensive Line
2012	NEW ORLEANS SAINTS	1990-98	MIAMI (OHIO) REDHAWKS
	Interim Head Coach (Weeks 1-6)		Graduate Assistant/TEs/H-Backs/Offensive Line
2008-12	NEW ORLEANS SAINTS		
	Offensive Line/Running Game Coordinator		



Zak Kromer enters his third NFL season, second with the Los Angeles Rams as offensive quality control.

During his first season with the Rams in 2017, Kromer primarily worked with the offensive line. With the help of Kromer, the offensive line anchored one of the most productive offenses in the NFL.

Kromer spent the 2016 season with the Buffalo Bills as an entrylevel coaching assistant. Prior to the Bills, he spent four seasons at the University of Oklahoma as a student assistant for the football program.

Kromer earned a bachelor of arts degree in communications.

He is the son of the Rams' offensive line coach Aaron Kromer, who is in his 18th season coaching in the NFL.

Kromer and his wife, Emily, got married in June 2018.



2017- LOS ANGELES RAMS Offensive Quality Control 2016 BUFFALO BILLS Coaching Assistant



College: Whitworth University NFL Coaching Year: 3 Rams Coaching Year: 3

Fernando Noriega enters his third season with the Los Angeles Rams, his second as strength assistant in 2018 after originally joining the organization as an intern in the same discipline in 2016.

Noriega was a member of the strength and conditioning staff led by Ted Rath, who was named the Strength Coach of the Year by the Professional Strength and Conditioning Coaches Association in his first season guiding the Rams strength and conditioning program.

Noriega came to the Rams from Cal State Long Beach where he served as a strength and conditioning intern while earning his master's degree in kinesiology and exercise science. At the same time, Noriega spent the 2015 season as a strength and conditioning coach for the football program at El Monte (Calif.) High School.

Originally, Noriega began his career in coaching at EM Speed and Power Training where he was a strength and conditioning coach from 2013-14.

A graduate of Whitworth University with a bachelor's in kinesiology and exercise science, Noriega was a three-year starter on the gridiron and voted a team captain. His on the field accolades include honorable mention All Northwest Conference.

Noriega and his wife, Claudette, have two children: Ethan and Alonzo

FERNANDO NORIEGA, AT A GLANCE



2017-	LOS ANGELES RAMS	2015	
2016	Strength Assistant LOS ANGELES RAMS	2013-14	Strength & Conditioning Intern EM SPEED & POWER TRAINING
2015	Strength & Conditioning Intern EL MONTE HS		Strength & Conditioning Coach
	Strength & Conditioning Coach		



Skip Peete, a veteran of 19 seasons as an NFL assistant, coaches the Rams' running backs. Peete's group is led by Todd Gurley II, who has compiled 3,296 rushing yards and 1,303 receiving yards in 44 games.

During the 2017 campaign, Peete worked directly with Gurley, who was an MVP candidate and brought home *Associated Press* Offensive Player of the Year accolades after a career-year in his third NFL season. Gurley became the first Ram to win Offensive Player of the Year since Marshall Faulk won the award in 2001.

In 2017, Gurley led the NFL in touchdowns (19), points scored among non-kickers (114) and scrimmage yards (2,093), in addition to finishing second in rushing yards (1,305). The former Georgia Bulldog was among the best receiving backs in the NFL, finishing second in the league in receiving yards by a running back (788) and posting the best reception average among running backs (12.3 yards per reception). On the season, Gurley averaged 6.1 yards per touch.

Prior to his arrival in Los Angeles, Peete spent two seasons as the running backs coach for the Chicago Bears. In his two years with the Bears (2013-14), Matt Forte led the NFL in yards from scrimmage (3,779) and was fourth in the league in rushing yards (2,377). Forte's 22 total touchdowns during those two seasons ranked 10th in the NFL. Peete also worked with Forte in his receiving game, as his 176 receptions during those two seasons were eighth-most in the NFL overall and top amongst running backs. Forte's 1,402 receiving yards during those two seasons were also best among NFL running backs.

In 2014, Peete helped Forte set an NFL single-season record for receptions by a running back with 102. Under Peete's tutelage, Forte added 1,038 rushing yards in 2014 to become one-of-two players in NFL history with 1,000 rushing yards and 100 receptions in a single season along with LaDainian Tomlinson (Chargers, 2003).

In 2013, with the aid of Peete's coaching, Forte was named to his second-career Pro Bowl after finishing second in the NFL with 1,339 rushing yards and third with 1,933 yards from scrimmage. Both were career-bests for Forte ranking ninth and fifth, respectively, in single-season franchise history and most among players other than Hall of Famer Walter Payton. With Peete's guidance, Forte added a career-best nine rushing touchdowns in 2013, which were tied for the sixth most in the NFL and his 12 overall touchdowns also tied a career-high.

Peete joined the Bears after a six-year stint as running backs coach with the Dallas Cowboys (2007-12). During his tenure in Dallas, the Cowboys rushing attack set a franchise single-season record in 2009 with a 4.8 yards per carry average (2,103 yards on 436 attempts), which ranked second in the NFL that season. Dallas' 131.4 rushing yards per game was seventh

in the league in 2009. His 2011 squad finished with the ninthhighest rushing average in franchise history at 4.4 yards per attempt (1,807 yards on 408 carries).

In 2009, under Peete's guidance, RB Felix Jones established a single-season franchise mark averaging 5.9 yards per carry (685 yards on 116 attempts). His rushing average led the league in 2009 and is 10th highest in NFL single-season annals among running backs since the 1970 merger. RB DeMarco Murray's 5.5 rushing average (897 yards on 164 attempts) in 2011 is third-highest in single-season franchise history and was third-highest in the NFL that season (second amongst running backs). It is the seventh highest rushing average by a rookie since 1970 and fifth highest during that time among rookie running backs.

In his first season with the club in 2007, Peete helped Marion Barber earn his first career Pro Bowl nod as Barber rushed for a career-high 975 rushing yards to go along with 10 touchdowns.

Prior to his time in Dallas, Peete spent nine seasons (1998-2006) coaching running backs with the Oakland Raiders. During that time, Peete directed Tyrone Wheatley (1,046 in 2000) and LaMont Jordan (1,025 in 2005) to career highs in rushing yards. The 1,000-yard rushing seasons are two of 14 such occurrences in franchise history and rank 10th and 11th, respectively in Raiders annals. Oakland led the league in rushing in 2000 averaging 154.4 yards per game, ninth best in franchise history.

During the Raiders 2002 AFC Championship season, Charlie Garner had 941 receiving yards on 91 receptions, fourth and fifth most all-time in NFL single-season history among running backs.

Before coming to the NFL, Peete spent 10 seasons (1988-1997) in the collegiate coaching ranks. He began his career at the University of Pittsburgh as a graduate assistant in 1988 before coaching the wide receivers for two seasons. He was the Panthers running backs coach for his final two seasons at Pittsburgh, coaching future NFL Hall of Famer Curtis Martin. Peete went on to coach the wide receivers at Michigan State (1993-94) and Rutgers (1995) before coaching the running backs at UCLA for two seasons (1996-97).

Collegiately, Peete played two seasons at Arizona (1981-82) before transferring to Kansas. During his time at Kansas, Peete was an All-Big Eight wide receiver (1985) and was voted team captain in his senior year of 1986. He played wide receiver and special teams for one season in the NFL with the New York Jets.

Peete's father, Willie, is a longtime college and NFL coach. His brother, Rodney, is a former NFL quarterback, who played 16 seasons. A Phoenix native, Peete and his wife, Rebeca, have twins, a son, Reeco and a daughter, Gisele.

SKIP PEETE, AT A GLANCE



2016-	LOS ANGELES RAMS Running Backs	1995	RUTGERS UNIVERSITY SCARLET KNIGHTS Wide Receivers
2013-14	CHICAĞO BEARS Running Backs	1993-94	MICHIGAN STATE SPARTANS Wide Receivers
2007-12	DALLAS COWBOYS Running Backs	1991-92	UNIVERSITY OF PITTSBURGH PANTHERS Running Backs
1998-2006	OAKLĂND RAIDERS Running Backs	1988-90	UNIVERSITY OF PITTSBURGH PANTHERS Wide Receivers
1996-97	UCLA BRUINS Running Backs		



Aubrey Pleasant is in his second season with the Los Angeles Rams as the cornerbacks coach in 2018.

Pleasant played an integral role in implementing defensive coordinator Wade Phillips' scheme. With the guidance of Pleasant, CBs Trumaine Johnson, Nickell Robey-Coleman and Kevin Peterson all recorded two interceptions on the season.

As a unit, the Rams defense forced 28 takeaways, including 18 interceptions, tied for the sixth-highest interception total in 2017. L.A. scored 126 points off of takeaways, which was the second-most points off takeaways a season ago.

Prior to joining the Rams, Pleasant spent four seasons with the Washington Redskins from 2013-2016. He served as an offensive assistant in his first season in Washington in 2013 before transitioning to the defensive side of the ball prior to the 2014 season and working extensively with the team's defensive backs.

In 2015, Pleasant played a pivotal role in assisting Defensive Backs Coach Perry Fewell with a secondary that was besieged by injuries throughout the season. Pleasant aided in the transition of Quinton Dunbar, who joined the Redskins as a college free agent wide receiver before switching to cornerback in the middle of training camp. Dunbar played in 11 games, making one start and intercepting Giants quarterback Eli Manning in a crucial Week 12 victory during the Redskins' NFC East championship season. Pleasant also assisted in the midseason transition of 12-year NFL veteran DeAngelo Hall from cornerback to safety and the rapid development of sixth-round pick Kyshoen Jarrett, a safety who also contributed significantly at nickel after volunteering for the role in camp.

Pleasant transitioned to the defensive side of the ball in 2014 after spending his first season with the Redskins as an offensive assistant. In 2014, he assisted Defensive Backs Coach Raheem Morris and played a significant role in the development of fourth-round pick Bashaud Breeland. With Pleasant's guidance, Breeland started 15 games – third-most by a rookie cornerback in Redskins history behind only Champ Bailey (16 in 1999) and Pro Football Hall of Famer Darrell Green (16 in 1983) – and tied for the NFL rookie lead in passes defensed (14). Pleasant was an offensive staff/head coach intern for the Cleveland Browns before joining the Redskins. Prior to his time in Cleveland, he spent two years with the University of Michigan as a defensive graduate assistant, helping the team appear in back-to-back bowl games. With Pleasant working specifically with the defensive backs in 2011, Michigan allowed 190.5 yards passing per game and 17.4 points per game, ranking No. 16 and sixth in the nation, respectively. Michigan's total defense improved to No. 17 in the nation (322.2 ypg.) after ranking No. 10 (450.8 ypg.) the year prior to Pleasant's arrival. Michigan's defense allowed only 12 touchdown passes, led the Big Ten with 29 takeaways and tied for first in Football Bowl Subdivision (FBS) with 20 fumble recoveries.

In 2012, Pleasant was promoted to Assistant Defensive Backs Coach, helping Michigan's total defense (320.0 ypg.) and passing yards allowed (169.5 ypg.) improve to No. 13 and No. 5 in the country, respectively. Following Michigan's 2012 season, Pleasant was one of 30 coaches nationwide invited to the NCAA Future Football Coaches Academy in San Antonio.

Pleasant coached defensive backs at Grand Blanc (Mich.) H.S. in 2010 and was a behavioral specialist/special needs teacher in the Flint Community School District. His duties included working directly with cognitively-impaired and academically-neglected adult students to help educate them within the Flint school district.

Pleasant was a three-year letterman at Wisconsin from 2005-08, appearing in 41 career games with 14 starts at safety. He finished his collegiate career with 80 tackles, 4.5 tackles for loss, two sacks, one forced fumble and appeared in four consecutive bowl games: Capital One (2005 and 2006), Outback (2007) and Champs Sports (2008). Pleasant received a master's degree in education while coaching at Michigan and earned his bachelor's degree in sociology from Wisconsin in 2009.

Pleasant is a native of Flint, Mich., where he graduated from the city's Montrose H.S., receiving Class B all-state honorable mention honor at safety his senior year. He attended Flint Northern H.S. and earned all-city running back honors as a sophomore.

AUBREY PLEASANT, AT A GLANCE

2017-	LOS ANGELES RAMS Defensive Backs	2013	CLEVELAND BROWNS Coaching Intern (offseason)	
2016	WASHINGTON REDSKINS Assistant Defensive Backs	2011-12	MICHIGĂN WOLVERINES	
2014-15	WASHINGTON REDSKINS Defensive Quality Control	2010	GRAN BLANC H.S. (MICH.) Defensive Backs	
2013	WASHINGTON REDSKINS Offensive Assistant			



Ted Rath enters his second season with the Los Angeles Rams. He enters his 10th season at the pro level, previously as an assistant strength coach for the Miami Dolphins and Detroit Lions.

In his first season leading his own strength and conditioning program, Rath was named the Strength Coach of the year by the Professional Football Strength and Conditioning Coaches Association, an award voted on by strength and conditioning coaches around the NFL.

Rath was an integral part in the Rams sports science program, which helped L.A. finish the 2017 season as the healthiest NFL team based on adjusted games lost, according to Football Outsiders, an innovative statistics website.

Prior to joining the Rams, Rath was named assistant strength and conditioning coach in Miami for the 2016 season. Before his stint with the Dolphins, he spent seven seasons (2009-15) with the Detroit Lions as an assistant strength and conditioning coach. In 2011, the Lions won 11 games, the most the franchise had won in a single season since 1991.

In Detroit, Rath helped start the annual Detroit Lions Strength and Conditioning Clinic in 2011. The event is a forum for providing, sharing and exchanging information in the everchanging world of strength and conditioning. Prior to Detroit, Rath was an assistant director of strength and conditioning at his alma mater, Toledo, where he directed the strength and conditioning programs for all 15 of the school's Olympic sports. He also assisted with all phases of football training, including design and implementation of its workouts. Rath spent time at Toledo as a graduate assistant in the strength and conditioning department, focusing on the strength programs for men's basketball, baseball, track, cross country, golf and swimming.

He began his professional career at Crestwood High School (Dearborn Heights, Mich.) where he served as an assistant football coach and directed the school's speed and strength training.

Rath played linebacker at Toledo from 2003-06 and helped the Rockets win the 2004 Mid-American Conference championship. He is certified through the Collegiate Strength and Conditioning Coaches Association (C.S.C.C.A.), has written articles for several industry publications and speaks regularly at conferences and football camps.

Rath married to his wife, Robin. The couple have three children, Brooklyn, Brady and Emerson.

TED RATH, AT A GLANCE



2018-	LOS ANGELES RAMS Director of Strength Training and Performance	2008	UNIVERSITY OF TOLEDO ROCKETS Assistant Director of Strength & Conditioning
2017	LOS ANGELES RAMS Head Strength & Conditioning	2007	UNIVERSITY OF TOLEDO ROCKETS Graduate Assistant
2016	MIAM DOLPHINS Assistant Strength & Conditioning	2007	CRESTWOOD H.S. (MICH.) Assistant Football Coach/Director of Speed &
2009-15	DETROIT LIONS Assistant Strength & Conditioning		Strength Training (May - August)



Chris Shula enters his second season as assistant linebackers coach for the Rams in 2018.

With the help of Shula, LBs Alec Ogletree and Mark Barron each posted over 100 tackles. Barron, a converted safety playing his first season in Defensive Coordinator Wade Phillips' system, posted a career-high and tied for a team-best three interceptions on the season.

Prior to joining the Rams in 2017, Shula spent the previous two seasons as defensive quality control coach with the then San Diego Chargers.

In his capacity with the Chargers, Shula assisted with the defensive line, which saw a breakout season from rookie DE Joey Bosa, who finished the 2016 season tied for sixth in the AFC in sacks, with 10.5.

Shula entered the NFL after spending one season as defensive coordinator at John Carroll University in 2014. In that season, John Carroll reached the quarterfinals of the NCAA Division III playoffs and finished 10th in Division III in scoring defense.

Prior to his time at John Carroll University, Shula spent three seasons as a graduate assistant, working primarily with defensive backs at Indiana University. Shula entered the coaching ranks as the assistant linebackers coach at Ball State in 2010.

Shula was a linebacker at Miami (Ohio) from 2004-08, where he was a teammate of Rams Head Coach Sean McVay for four seasons.

Shula is the son of David Shula, former head coach of the Cincinnati Bengals from 1992-96, and the grandson of Hall of Fame Head Coach Don Shula. The Shulas are one-of-two three-generation coaching families in NFL history.

CHRIS SHULA, AT A GLANCE



2017-	LOS ANGELES RAMS Assistant Linebackers	2011-13	INDIANA UNIVERSITY HOOSIERS
2015-16	SAN DIEGO CHARGERS Defensive Quality Control	2010	BALL STATE UNIVERSITY CARDINALS Assistant Linebackers
2014	JOHN CARROLL UNIVERSITY BLUE STREAKS Defensive Coordinator		



Zac Taylor enters his second season with the Los Angeles Rams and his first as quarterbacks coach in 2018 after spending the 2017 season as assistant wide receivers coach.

The Rams finished the regular season with the third-most receiving yards among rookie pass catchers. WR Cooper Kupp (869), TE Gerald Everett (244) and WR Josh Reynolds (104) all contributed to a passing attack that finished the season ranked 10th in the NFL. Kupp, Everett and Reynolds combined for 1,217 of the Rams 4,023 receiving yards.

Coming from the collegiate ranks, he previously served as the offensive coordinator for the University of Cincinnati Bearcats. He also assumed the role of quarterbacks coach after joining the staff in January 2016.

Taylor brought NFL experience to the Bearcats, having spent four seasons with the Miami Dolphins (2012-15), serving as the team's offensive coordinator and primary play-caller for the second half of the 2015 campaign. He spent three-and-a-half years as the team's quarterbacks coach, having been named to that position on January 30, 2013. Taylor originally joined the Dolphin organization as the team's assistant quarterbacks coach on January 30, 2012.

During his time in Miami, Taylor was instrumental in the development of signal caller Ryan Tannehill. Tannehill threw for 3,000 or more yards in each of his first four seasons, the first quarterback in team history to achieve that feat and only the second quarterback to have multiple 3,000 yard passing seasons along with Hall of Famer Dan Marino.

Tannehill's 15,460 passing yards in his first four seasons are the third-most among all quarterbacks in NFL history in their first three seasons according to Pro-Football-Reference.com, trailing Peyton Manning (1998-2001/16,418) and Dan Marino (1983-86/16,177). Tannehill set a career mark in 2015 with 4,208 yards passing, going 363-for-586 with 24 touchdowns and a rating of 88.7.

In 2014, Tannehill threw 27 touchdowns, a career high and the sixth-most in Dolphins history. It was the most since Marino threw 30 in 1994. Tannehill also set career highs with a completion percentage of 66.4 and a passer rating of 92.8. Additionally, Tannehill set a franchise record with his 392 completions, surpassing Marino's 385 in 1994.

In 2013, under Taylor's guidance, Tannehill threw for 3,912 passing yards. His 7,207 passing yards through his first two seasons were the fifth-most by any quarterback over the course of their first two seasons in NFL history.

In 2012, Tannehill set team rookie records in passing yards (3,294), attempts (484), and completions (282) and he became the first quarterback in Dolphins history to start all of the team's games as a rookie.

Taylor joined the Dolphins from Texas A&M University, where he served as the offensive graduate assistant and tight ends coach from 2008-11 under head coach Mike Sherman. The Aggies shared the Big 12 South Championship in 2010 and played in three bowl games during Taylor's time in College Station.

As a player, Taylor spent time with the Tampa Bay Buccaneers after being signed as an undrafted college free agent on April 29, 2007, but was waived prior to the start of training camp. He then joined the Winnipeg Blue Bombers of the Canadian Football League in the fall of 2007.

Taylor completed a two-year career at Nebraska, setting nearly every Huskers passing record. He threw for 5,850 yards and 45 touchdowns in his career. In 2017, Taylor was inducted into the Nebraska Football Hall of Fame.

The 2006 Big 12 Offensive Player of the Year, Taylor passed for more than 3,100 yards as a senior, leading the Cornhuskers to a 9-3 record, an appearance in the Big 12 Championship Game and a matchup against the Auburn Tigers in the Cotton Bowl. He earned a bachelor's degree in communication studies from Nebraska in 2006.

Prior to his time at Nebraska, Taylor passed for nearly 3,000 yards and 29 touchdowns at Butler County CC (Kan.) to earn second-team NJCAA All-America honors. He helped lead the Grizzlies to the NJCAA championship game, where they lost to Pearl River JC (Miss.). Taylor began his collegiate career at Wake Forest, redshirting in 2002 and serving as the Demon Deacons' backup quarterback in 2003.

Taylor's father, Sherwood, was a defensive back and captain for Oklahoma. His Brother, Press, is currently the quarterbacks coach for the Philadelphia Eagles.

Zac and his wife, Sarah, are the parents of four children: Brooks, Luke, Emma Claire and Milly.

ZAC TAYLOR, AT A GLANCE



2018-	LOS ANGELES RAMS	2013-15	MIAMI DOLPHINS
2017	Quarterbacks LOS ANGELES RAMS	2012	Quarterbacks MIAMI DOLPHINS
2016	Assistant Wide Receivers UNIVERSITY OF CINCINNATI BEARCATS	2008-11	Assistant Quarterbacks TEXAS A&M AGGIES
	Offensive Coordinator/Quarterbacks		Graduate Assistant/Tight Ends



Waldron is entering his seventh NFL season, second with the Los Angeles Rams and his first season serving as the team's passing game coordinator.

Under Waldron's guidance in 2017, the tight end duo of Tyler Higbee and Gerald Everett combined for 539 yards, three touchdowns and averaged 13.1 yards per reception. Everett recorded a 69-yard reception in his second game as a professional which tied for the second-longest reception by a tight end during the 2017 season.

Previously, Waldron served as the Washington Redskins offensive quality control coach for the 2016 season. That season, Washington's offense broke the franchise record for total net yards in a single season (6,454), surpassing the previous team record set in 1989. That same Redskins team averaged 403.4 yards per game, becoming the first team in franchise history to average 400 yards per game. In the NFL rankings, Washington ranked third in total offense.

Prior to joining the Redskins, Waldron spent four seasons at UMass, serving as the Minutemen's Recruiting Coordinator/ Tight Ends Coach from 2012-13 and Offensive Line Coach from 2014-15. Waldron helped guide tight end Rob Branchflower to a seventh-round selection by the Pittsburgh Steelers in the 2014 NFL Draft after Branchflower set the school record for most career receiving yards by a tight end. In 2011, Waldron served as the offensive coordinator at the Buckingham Browne & Nichols H.S. (Mass.) and also as a Northeast Sports Consultant. A year earlier, he served as Wide Receivers Coach for the Hartford Colonials of the United Football League.

Before his stint in the UFL, Waldron worked with the New England Patriots in various capacities across five seasons with the franchise. Beginning in 2002, Waldron served as an operations intern for two seasons before being promoted to the title of an operations assistant in 2004, when he handled special teams quality control duties in addition to overseeing the completion of weekly game plans. After three years coaching at Notre Dame, Waldron returned to New England in 2008 to serve as an offensive quality control coach and later served as the tight ends coach in 2009.

Waldron spent the 2005-07 seasons as an offensive graduate assistant at Notre Dame. With the Irish, he helped guide two of the most explosive offenses in school history, as both the 2005 and 2006 units averaged at least 31 points per game.

A native of Portland, Ore., Waldron is a 2002 graduate of Tufts University, where he was a three-year letterman as a tight end and long snapper. He is married to Meghan, and they have two daughters, Lainey and Rylee.

SHANE WALDRON, AT A GLANCE



2017	LOS ANGELES RAMS Pass Game Coordinator	2010	HARTFORD COLONIALS Wide Receivers
2017	LOS ANGELES RAMS Tight Ends	2009	NEW ENGLAND PATRIOTS Tight Ends
2016	WASHINGTON REDSKINS Offensive Quality Control	2008	NĚW ENGLAND PATRIOTS Quality Control
2014-15	MASSACHUSETTS MINUTEMEN Offensive Line Coach	2005-07	NOTRE DAME FIGHTING IRISH Graduate Assistant
2012-13	MASSACHUSETTS MINUTEMEN Recruiting Coordinator/Tight Ends	2002-04	NEW ENGLAND PATRIOTS Operations
2011	BUCKINĞHAM BROWNĔ & NICHOLS (MASS.) Offensive Coordinator		

ASSISTANT STRENGTH & CONDITIONING DUSTIN WOODS

College: Miami (Ohio) NFL Coaching Year: 2 Rams Coaching Year: 1

Dustin Woods enters his second NFL season and first season with the Los Angeles Rams as an assistant strength and conditioning coach in 2018.

Woods joins the Rams after his second stint as the Chinese Olympic Skating Association's Short Track Head Strength and Conditioning Coach during the 2018 Winter Olympic Games, the same position he held leading up to the 2014 Winter Olympic Games.

During the 2018 Games, China's Wu Dajing set a new world record and won the men's 500m short-track speed skating event. The win marked the first gold medal for China at the Pyeongchang Games and was the first gold medal for China in men's short track at the Olympics. In total, China speed skaters brought home three medals in 2018. During the 2014 Games, China won two gold medals, three silver medals and one bronze metal, the most combined medals in men's and women's short track.

In between Olympic Games, Woods worked at Xavier University as a strength and conditioning coach, Ignition Performance Group as an international and university performance coordinator, and the Olympic Winter Institute of Australia as a consultant for short track speed skating.

Woods broke into the NFL with the Cincinnati Bengals as a parttime assistant strength and conditioning staff during the 2015 season.

Dustin and his wife, Allyse, have two children, a son, Eli, and a daughter, Zoe.

DUSTIN WOODS, AT A GLANCE



2018-	LOS ANGELES RAMS	2015-16	CINCINNATI BENGALS
	Assistant Strength and Conditioning		Assistant Strength and Conditioning
2016-18	CHINESE OLYMPIC SKATING ASSOCIATION	2014-15	LEAD SPORTS
	Short Track Head Strength and Conditioning Coach		International Presenter/Educator
2014-16	XAVIER	2011-14	CHINESE OLYMPIC SKATING ASSOCIATION
	Strength and Conditioning Coach		Short Track Head Strength and Conditioning Coach
2014-16	IGNITION ATHLETIC PERFORMANCE GROUP	2010-11	IGNITION ATHLETIC PERFORMANCE GROUP
	International and University Performance Coordinator		Performance Specialist
2014-16	OLYMPIC WINTER INSTITUTE OF AUSTRALIA	2008-10	WOODS STRENGTH AND CONDITIONING
	Short Track Speed Skating Consultant		Personal Trainer and Speed Coach



Los Angeles native Eric Yarber is in his second season with the Los Angeles Rams, serving as the team's wide receivers coach.

During the 2017 season, newly acquired WR Robert Woods recorded a personal-best 781 yards receiving, which ranked third amongst the 2017 free agent wide receiver group. Rookie WR Cooper Kupp finished with a team-best 869 yards receiving, the second-most amongst all rookies and was named to the *Pro Football Writers Association* (PFWA) All-Rookie team.

Prior to joining the Rams in 2017, Yarber spent the previous five seasons with the UCLA Bruins in the same capacity. Previously, he held NFL coaching positions with the Seattle Seahawks, San Francisco 49ers and Tampa Bay Buccaneers.

Yarber joined the Bruins staff as receivers coach in 2012. During his five season tenure, seven of Yarber's wide receivers were selected in the NFL Draft, including three of his Bruin receivers in the 2016 NFL Draft.

The Bruins pass offense ranked 18th in the nation (295.6 yards per game) in 2016. The season saw the emergence of receivers Darren Andrews, Jordan Lasley and Kenneth Walker. Andrews ranked 10th in the Pac-12 in receptions per game and led the team with 55 catches. Lasley came on strong over the course of the season and recorded 41 receptions while leading the team with six touchdowns. Walker caught 22 balls and scored four times.

Jordan Payton was invited to the Senior Bowl and then chosen by Cleveland in the 2016 NFL Draft. Payton became UCLA's alltime receptions leader during the 2015 campaign and became the first Bruin to ever catch 200 career passes. He also moved up to third on the all-time receiving yards list and ranked among the nation's top 25 in receiving yards (1,106) and receiving yards per game (85.1). Thomas Duarte, a Miami Dolphin draft selection, earned second-team all-conference honors after registering 10 touchdown catches which ranks fourth on the alltime school single-season list and was 17th in the NCAA. Devin Fuller, drafted by the Atlanta Falcons, moved up to the top six in career receptions.

In year two at UCLA, Yarber helped senior Shaq Evans, a fourthround selection of the New York Jets in the 2014 NFL Draft, finish his career ranked tied for 10th on the school's all-time reception list. Evans earned an invite to the Senior Bowl and the NFL Combine after catching nine scoring passes in 2013, tied for ninth on the all-time school list.

In 2011, Yarber worked as Tampa Bay's wide receivers coach for a promising young unit that included the development of second-round pick Arrelious Benn and fourth-round pick Mike Williams. Williams turned in one of the top seasons by a receiver in Buccaneers history, recording 65 receptions for 964 yards and 11 touchdowns. He led all rookie receivers in each of these categories, earning The Sporting News and PFW/PFWA All-Rookie Team selection while finishing second in voting for the Associated Press Offensive Rookie of the Year Award. Yarber also oversaw the emergence of Benn, who was becoming an important part of the Tampa Bay offense prior to a seasonending knee injury in Week 13.

Yarber came to Tampa Bay after spending three seasons (2007-09) on the collegiate level as the wide receivers coach at Arizona State. While at ASU in 2009, Yarber coached two standout wide receivers in Kyle Williams and Chris McGaha. Williams finished the 2009 campaign with 815 receiving yards on 57 catches and eight scores before being invited to the Senior Bowl and becoming a sixth-round draft pick of the San Francisco 49ers in the 2010 NFL Draft. McGaha racked up 56 catches for 673 yards and four touchdowns on his way to second-team All-Pac 10 honors.

Prior to his work with the Sun Devils, Yarber coached wide receivers for two seasons (2005-06) under Tyrone Willingham at the University of Washington. With Yarber's assistance, two receivers, Sonny Shackleford and Anthony Russo, turned in strong performances, with Russo finishing third in the Pacific-10 Conference with a 17.3 yards-per-catch average and Shackleford finishing fourth in touchdown catches (seven) and eighth in receptions (50) and receiving yards (666).

During the 2003-04 seasons, Yarber coached the San Francisco 49ers' wide receivers, and in his first year guided Pro Bowler Terrell Owens to a 1,000-yard season. During this time, Yarber was also instrumental in the development of wide receivers Cedrick Wilson and Brandon Lloyd, as the duo ranked first and second among 49ers' receivers in yards after the catch with a 13.6 and 13.1 average (min. 10 receptions) respectively in 2004.

From 1999-2002, Yarber coached at Oregon State, where he worked with running backs for one season (1999) before switching to wide receivers (2000-2002). His work with receivers Chad Johnson and T.J. Houshmandzadeh led to the two being selected in the second and seventh rounds, respectively, by the Cincinnati Bengals in the 2001 NFL Draft. Johnson also earned a Senior Bowl invitation.

Yarber coached his first year in the NFL in 1998, working as an offensive quality control coach with the Seattle Seahawks, after spending the 1997 season coaching receivers at UNLV. His coaching career began in 1996 when he took a secondary coaching position at his alma mater, Idaho.

Yarber was selected by the Washington Redskins as a 12th-round pick in the 1986 NFL Draft and spent three seasons as a wide receiver and punt returner. He was part of the Washington squad that defeated the Denver Broncos to win Super Bowl XXII in 1988, leading that team with 37 punt returns. At Idaho, Yarber was a Kodak All-American and the Big Sky Conference's Most Valuable Player during his senior year, catching 75 passes for 1,103 yards. As a junior, he finished 10th in the nation in punt returns and third in the conference with 817 receiving yards on 54 catches. He attended Crenshaw High School in Los Angeles.

Yarber earned a Bachelor's in General Studies from the University of Idaho in 1995. He is married to Estevanica, and has one son, Kameryon.

ERIC YARBER, AT A GLANCE



2017-	LOS ANGELES RAMS Wide Receivers	2000-02	OREGON STATE BEAVERS Wide Receivers
2012-16	UCLA BRUINS Wide Receivers	1999	OREGON STATE BEAVERS Running Backs
2010-11	TAMPA BAY BUCCANEERS Wide Receivers	1998	SEATTLE SEAHAWKS Offensive Quality Control
2007-09	ARIZONA STATE SUN DEVILS Wide Receivers	1997	UNLV REBELS Wide Receivers
2005-06	UNIVERSITY OF WASHINGTON HUSKIES Wide Receivers	1996	UNIVERSITY OF IDAHO VANDALS Secondary
2003-04	SAN FRANCISCO 49ERS Wide Receivers		2



Billy Nayes enters his second season with the Los Angeles Rams. He is responsible for coordinating the team schedule and manages all communication between Head Coach Sean McVay and football operations.

Before joining the Rams, Nayes spent 2015-16 with the San Francisco 49ers in a similar role where he worked alongside Head Coach Jim Tomsula (2015) and Head Coach Chip Kelly (2016). This marked his second stint with the club. He previously held the same position with the 49ers from 2009-12, where he served under both Jim Harbaugh and Mike Singletary.

Nayes spent two years (2013-14) at North Carolina State as the program's director of football operations under Head Coach Dave Doeren. In that role, he was responsible for budgeting, team travel, camps, operational schedules and team bowl trips. He also served as a liaison between football and various departments and supervised office personnel.

Prior to his stint with San Francisco, Nayes served as assistant athletic director/director of football operations at his alma mater, the University of Wisconsin from 2006-09 for Head Coach Bret Bielema. Before his time at Wisconsin, Nayes served as football operations coordinator/team travel with the Seattle Seahawks under then head coach Mike Holmgren from 1999-06. During his seven years in Seattle, he was responsible for all aspects of the team's travel, including the budget, team charters, hotel accommodations, meal arrangements and ground transportation. Nayes also organized the Seahawks' training camp and mini-camps as well as the team's operational schedules.

Nayes was originally hired full time by the Packers in 1997 after serving as a training camp intern during the summers of 1995 and 1996. He worked under Holmgren as an administrative assistant/football operations until 1999.

During his years of working in football operations, which initially began at his alma mater as a student football manager for Head Coach Barry Alvarez before moving into a football operations assistant role upon graduation. Nayes has been a part of seven college bowl games, five international games, 10 NFL postseasons and four Super Bowls.

Nayes graduated with a Bachelor of Science degree from the University of Wisconsin, in 1994. He and his wife, Paige, have a daughter, Natalia, and a son, Joe.

BILLY NAYES, AT A GLANCE



2017-	LOS ANGELES RAMS	2006-09	UNIVERSITY OF WISCONSIN BADGERS
0045.0	Assistant to the Head Coach	1000.00	Assistant Athletic Director/Director of Football Ops
2015-6	SAN FRANCISCO 49ERS Assistant to the Head Coach	1999-06	SEATTLE SEAHAWKS Football Ops Coordinator/Team Travel
2013-14	NORTH CAROLINA STATE WOLFPACK	1997-98	GREEN BAY PACKERS
2009-12	Director/Football Operations SAN FRANCISCO 49ERS Assistant to the Head Coach		Administrative Assistant/Football Ops



Quarterback // Arkansas // Fayetteville, Ark.

Ht./Wt.: 6-2/209 NFL Exp.: 1st (2nd Rams) GP/GS: 0/0, (Playoffs): (0/0) Birth Date: 9/5/1992 Acquired: FA-2017

TRANSACTIONS: Placed on injured reserve (12/20/17)...signed by the Rams (9/3/17)...waived by the Jaguars (9/2/17)...originally selected by the Jacksonville Jaguars in the sixth round of the 2016 NFL Draft (201st overall).

PRO: In his second season on the Rams roster...originally drafted by Jacksonville.

2017 SEASON: Declared inactive Week 1 through Week 15, before being placed on injured/reserve (12/20/17).

2016 SEASON: Spent the season with the Jacksonville Jaguars.

COLLEGE: Made 38 career starts at QB, including final 34 games of his career, which was the longest streak for an Arkansas QB since joining the SEC in 1992...totaled 7,463 passing yards, which ranks third in program history...finished collegiate career ranked second in program history in pass completions (583),

second in attempts (1,016) and third in completion percentage (57.4)...his 64 career passing TDs is a school record...as a senior in 2015, started and participated in all 13 contests and ended the season going 244-of-370 passing for 3,440 yards and 30 passing touchdowns along with one rushing touchdown...the 30 passing touchdowns ranks second in single-season school history and second in the SEC.

PERSONAL: Attended Fayetteville (Ark.) High School and was rated as the fifth-best pro-style quarterback in the nation... honored with the Landers Award, given annually to the top prep football player in the state of Arkansas...led Fayetteville High School to the Arkansas Class 7A state title game in 2010, finishing the season with a 10-4...son of Bobby, the Razorbacks' director of high school and NFL relations, and Marcela Allen and has a younger brother, Austin, who is a quarterback for the Buccaneers.

26 MARK BARRON

Linebacker // Alabama // Mobile, Ala.

Ht./Wt.: 6-2/230 NFL Exp.: 7th (5th Rams) GP/GS: 92/81, (Playoffs): (1/1) Birth Date: 10/27/1989 Acquired: T(TB)-2014

TRANSACTIONS: Acquired by the Rams via trade in exchange for undisclosed draft picks (10/29/14)...originally selected by the Tampa Bay Buccaneers in the first round of the 2012 draft (7th overall).

PRO: Seventh-year pro...joined the Rams in 2014 and has played in 92 games with 81 starts...posted 638 career tackles (497 solo), including 8.0 sacks...recorded eight career interceptions, 40 pass breakups and forced five fumbles...finished second on the team in tackles in 2017 (108) and 2016 (147) after leading the Rams in 2015 (135)...started in his NFL debut against Carolina (9/9/12).

2017 SEASON: Started all 14 games that he appeared in... finished the regular season ranked second on the team in tackles with 108...posted 100-plus tackles for the third-straight season... recorded a career-high three interceptions...vs. Indianapolis (9/10): Made three tackles and had one hit on the quarterback... vs. Washington (9/17): Recorded 12 tackles (10 solo)...at Dallas (10/1): Notched eight tackles (seven solo)...intercepted a pass and registered one pass defensed...made one solo tackle on special teams ... vs. Seattle (10/8): Led the team in tackles with 18 (14 solo) and one pass defensed...at Jacksonville (10/16): Started at inside linebacker...collected a team-leading 14 tackles (nine solo), including one for loss...also had 1.0 sack, one pass defensed and one quarterback hit...vs. Houston (11/12): Started at inside linebacker...tallied seven tackles (five solo)...nabbed his third interception of the season, establishing a new personal best...vs. Philadelphia (12/10): Recorded nine tackles (six solo), including two for loss...added one quarterback hit...Wild Card vs. Atlanta (1/6/18): Made first career postseason start at inside linebacker...registered 10 tackles (eight solo).

2016 SEASON: Started all 16 games, finished second on the team with a career-high 147 tackles...vs. Seattle (9/18): Led the team with 13 tackles (10 solo)...at Tampa Bay (9/25): Tallied nine tackles (eight solo)...picked off a QB Jameis Winston pass and returned it seven yards...at Arizona (10/2): Recorded eight tackles (seven solo)...intercepted QB Drew Stanton to help seal the victory for his second interception in as many weeks, the first time in his career with picks in back-to-back games...vs. New York Giants (10/23): Tied for the team lead with 10 tackles (five solo)... notched two passes defensed...vs. Carolina (11/6): Led the team with 11 tackles (11 solo)...sacked Panthers QB Cam Newton for a loss of eight yards...also added one special teams tackle...at New Orleans (11/27): Led the Rams with a season-high 18 tackles (16 solo)...added one quarterback hurry...recovered a QB Drew Brees fumble in the second quarter.

2015 SEASON: In his first full season with the Rams, he played in 16 games and started 12...finished the season as the team's leading tackler with 135 (107 solo)...also had 1.0 sack, five passes defensed and four forced fumbles...marked the first season that he registered triple digit tackles in his NFL career...**at Seattle (12/27):** Started at safety...caused FB Will Tukuafu to fumble, which was scooped up by LB Akeem Ayers and returned 45 yards for a touchdown...registered three solo tackles...left the game due to concussion protocol in the second quarter and did not return...**vs. Detroit (12/13):** Started at safety...led the team in tackles with 14 (13 solo)...**vs. Arizona (12/6):** Started on defense...led the team in tackles with 10 (nine solo), ...added one pass defensed

and one forced fumble...at Baltimore (11/22): Saw action on defense and special teams...notched 11 tackles (nine solo)...vs. Chicago (11/15): Started on defense...led the team in tackles with 10 (eight solo)...vs. San Francisco (11/1): Started on defense.. led the team in tackles for the second-consecutive week with 11 (10 solo)...also had one pass defensed...made one special teams tackle...vs. Cleveland (10/25): Started at linebacker...notched a career-high 19 tackles (16 solo)...also had two forced fumbles... at Green Bay (10/11): Started at linebacker...tipped a pass from Packers QB Aaron Rodgers, which was intercepted by LB James Laurinatis to end Rodgers' streak of 586 consecutive passes at Lambeau without an interception...also notched six tackles (four solo) and three passes defensed...at Arizona (10/4): Saw action on defense and special teams...registered five tackles (four solo)...forced a fumble on the opening kickoff, marked his second forced fumble of his career ... vs. Pittsburgh (9/27): Saw action on defense and special teams...sacked Steelers QB Ben Roethlisberger for a 6-yard loss...marked his fourth sack as a Ram, and his sixth career.

2014 SEASON (ST. LOUIS): Acquired by the St. Louis Rams via trade from the Tampa Bay Buccaneers in exchange for undisclosed draft picks (10/29/14)...posted 23 tackles (16 solo), a single-season high 3.0 sacks, and one pass defensed in nine games as a Ram...at San Francisco (11/2): Made his Rams debut...saw action on special teams...notched one special teams tackle...at Arizona (11/9): Saw action on defense and on special teams...tallied six tackles (four solo) and recorded his first sack as a Ram...vs. Oakland (11/30): Recorded his first start as a Ram at cornerback...recorded four tackles (two solo)...posted one pass defensed...at Washington (12/7): Saw action on defense and on special teams...notched three tackles (two solo) and 1.0 sack... tallied one special teams tackle...at Seattle (12/28): Saw action on defense and on special teams...notched 1.0 sack...

2014 SEASON (TAMPA BAY): Started seven-of-seven games with the Bucs...made 48 tackles (34 solo)...vs. Baltimore (10/12): Posted seven tackles...at New Orleans (10/5): Recorded nine tackles and tied a career-high with two passes defensed...at Pittsburgh (9/28): Notched seven tackles...at Atlanta (9/18): Tallied seven tackles and one fumble recovery...vs. St. Louis (9/14): Registered eight tackles and one pass defensed...vs. Carolina (9/7): Recorded seven tackles.

2013 SEASON: One of three defensive backs and 22 NFL players with 85-plus tackles, 2-plus interceptions and 2-plus sacks... ranked third on the Bucs with 88 tackles, including three for loss, two sacks, two interceptions, six passes defensed and one fumble recovery...his two sacks were the most by a Buccaneers safety since Dexter Jackson recorded 2.5 in 2001...vs. New Orleans (9/15): Recorded a career-high 13 tackles, including one for loss, first career half-sack and a pass defensed...at New England (9/22): Led team with 11 tackles and added an interception and half-sack...at Seattle (11/3): Led team with 11 (10 solo) tackles and an interception

COLLEGE: One-of-four Alabama players to be selected in the first round of the 2012 NFL Draft, tying a school record set in 2011...second safety in Alabama football history to be selected in the first round, joining George Teague (29th overall in 1993)...

two-time team captain that started 39-of-53 games played (2008-11), including every game he played in his sophomore, junior and senior seasons...recorded 237 career tackles to go with 12 interceptions, 22 passes defensed, 13 tackles for loss, 5.0 sacks, seven quarterback pressures, one forced fumble and one fumble recovery...his12 interceptions rank tied for the eighth-most in school history...two-time first-team All-American...three-time All-SEC Selection...as a senior, started all 13 games at safety, ranking second on the team with 68 tackles to go with two interceptions, one sack, five tackles for loss and one fumble recovery...led defense that finished ranked first nationally in total defense (183.6 ypg), scoring defense (8.2 ppg), rushing defense (72.2 ypg), pass efficiency defense (83.7) and pass defense (111.5), just the second defense (1986 Oklahoma) to ever accomplish that feat... named Alabama Defensive Player of the Week seven times by coaches...unanimous first-team All-American (AFCA, Associated Press, FWAA, Walter Camp, Sporting News, ESPN.com, SI.com, Rivals.com and Pro Football Weekly)...finalist for both the Jim Thorpe Award (Top Defensive Back) and Chuck Bednarik Award (Top Defensive Player)...started all 12 games he played at safety as a junior, leading the team with 75 tackles, including 54 solo... semifinalist for the Thorpe Award and a quarter finalist for the Lott Trophy (Defensive IMPACT Player of the Year)....First-team FWAA All-American...First-team All-SEC selection by league coaches and the Associated Press...six-time Alabama Defensive Player of the Week by coaching staff. the Week by coaching staff...as a sophomore, started all 14 games of the season at safety, ranking eighth nationally and first in the SEC with seven interceptions and second on the team with 76 tackles...seven interceptions tied for fourth-most in single season in team history...led the SEC – along with teammate Marquis Johnson – and ranked sixth nationally in passes defensed with 18...first-team All-SEC selection and a third-team All-American by the Associated Press.

PERSONAL: Attended St. Paul's Episcopal High School (Mobile, Ala.)...SuperPrep and Scout.com regarded him as the eighth-best player in the state of Alabama, as he earned a five-star prospect ranking and was named first-team All-American by Scout.com during his senior campaign...during his senior season, he rushed for 1,094 yards on 122 carries with 15 touchdowns, and closed out his career when he was named the MVP of the 2007 Class 5A state championship game...had 785 yards rushing as a junior on 78 carries and added 368 receiving yards on 23 catches, scoring a total of 12 touchdowns...in addition to playing football, Barron also competed in track and field, where he won multiple Class 5A individual state titles in events ranging from shot put to long jump during the 2008 season ... son of Mark Sellers and Michelle Barron...attended the Buccaneers' 2013 Draft Party, presented by Miller Lite, greeting fans and signing autographs...participated in the annual "Chalk Talk with the Buccaneers" chamber of commerce luncheon in September 2012, greeting fans and speaking on the excitement for the 2012 season ... in June 2012, visited MacDill Air Force Base to tour a hurricane aircraft, witness a military dog training session, and thank civilian workers and active duty military for their service...along with the 2012 rookie class, visited St. Joseph's Children's Hospital to greet patients recovering from injury and illness...majored in consumer affairs.

MARK BARRON NFL STATISTICS

	REGULAR SEASON														
	Tackles Interceptions Fumbles													5	
Year	Team	G/S	Total	Solo	Asst.	Sacks	Yards	Int.	Yards	Long	TD	PD	FF	FR	Yards
2012	Tampa Bay Bucs	16/16	89	72	17	0.0	0.0	1	12	12	0	10	1	0	0
2013	Tampa Bay Bucs	14/14	88	70	18	2.0	9.5	2	0	0	0	6	0	1	0
2014	Tampa Bay Bucs	7/7	48	34	14	0.0	0.0	0	0	0	0	3	0	1	8
2014	St. Louis Rams	9/2	23	16	7	3.0	16.0	0	0	0	0	1	0	0	0
2015	St. Louis Rams	16/12	135	107	28	1.0	5.0	0	0	0	0	5	4	0	0
2016	Los Angeles Rams	16/16	147	118	29	1.0	8.0	2	8	7	0	8	0	1	0
2017	Los Angeles Rams	14/14	108	80	28	1.0	2.0	3	29	4	0	7	0	0	0
Totals	-	92/81	638	497	141	8.0	40.5	8	63	12	0	40	5	3	8

	POSTSEASON														
	Tackles Interceptions									Fumbles					
Year	Team	G/S	Total	Solo	Asst.	Sacks	Yards	Int.	Yards	Long	TD	PD	FF	FR	Yds
2017	Los Angeles Rams	1/1	10	8	2	0.0	0.0	0	0.0	0	0	0	0	0	0
Totals	;	1/1	10	8	2	0.0	0.0	0	0.0	0	0	0	0	0	0

_ _ _ _ _ _ . _

Additional Career Statistics: Special Teams Tackles: RAMS 2017 (1), 2016 (3), 2015 (2), 2014 (5), Bucs 2014 (1). Forced one fumble on special teams on kickoff (at Arizona, 10/4/15).

Regular Season Single Game Career Highs: Tackles – 19, vs. Cleveland (10/25/15) Passes Defensed – 3, at Green Bay (10/11/15) Interceptions – 1, many times, last vs. Houston (11/12/17) Sacks – 1.0, many times, last at Jacksonville (10/15/17)

Postseason Single Game Career Highs:

Tackles – 10, vs. Atlanta (1/6/18, NFC Wild Card)

MARK BARRON GAME-BY-GAME



Game Will. P/S T S A Sk Yds Int Yds To PD FF FR Yds Gan Md 9/10 W 1/1 1/1 1/2 10 0																	
2017 Postseason 2014 Att 1/6/18 L 1/1 1/1 201 Colspan="2">Colspan="2"Co	Game Ind 9/10 Was 9/17 at SF 9/21 at Dal 10/1 Sea 10/8 at Jax 10/15 Ari 10/22 at NYG 11/5 Hou 11/12 at Min 11/19 NO 11/26 at Ari 12/2 Phi 12/10 at Sea 12/17 at Ten 12/24 SF 12/31	WL W L M L W	P/S 1/1 1/1 1/1 1/1 1/1 1/1 1/1 1/1 1/1 1	T 3 12 9 8 18 14 2 8 7 6 6 6 9 0	S 2108714916544460	1211451222230	0.0 0.0 0.0 0.0 1.0 0.0 0.0 0.0 0.0 0.0	0.0 0.0 0.0 0.0 0.0 0.0 0.0 0.0 0.0 0.0	0 0 0 1 0 0 1 0 0 0 0 0 0 0 0 0 0 0 0 0	0 0 4 0 10 0 15 0 0 0 0 0	0 0 4 0 0 0 0 0 0 0 0 0 0 0		0 0 1 1 1 1 1 0 0 2 0 0 0				201 Gam at SF Sea a at TE at Ari at DC Car at NC at NC at NC at NC at NC at NC at NC SF 1 <u>At 11</u> at Sc SF 1
Totals 0-1 1/1 10 8 2 0.0 <	2017 Posts		n													-	
Construct WUL P/S T S A Sk Yds Lg TD PD FF FR Yds Pdi Sea 9/13 W 1/0 6 5 1 0.0 0		0-1															Gam Min 9
Game W/L P/S T S A Sk Yds Int Yds Lg TD PD FF FR Yds Gar at NY J9/8 L 1/1 4 3 1 0.0 0.0 0	Game Sea 9/13 at Was 9/20 Pit 9/27 at Ari 10/4 at GB 10/11 Cle 10/25 SF 11/1 at Min 11/8 Chi 11/15 at Bal 11/22 at Cin 11/29 Ari 12/6 Det 12/13 TB 12/17 at Sea 12/27 at SF 1/3/16	WLLWLWWLLLLWWWL	P/S 1/0 1/0 1/0 1/1 1/1 1/1 1/1 1/1 1/1 1/1	T 563561911810114835	3 5 3 4 4 16 10 7 8 9 4 9 13 6 3 3	2101231122711202	0.0 0.0 1.0 0.0 0.0 0.0 0.0 0.0 0.0 0.0	0.0 0.0 5.0 0.0 0.0 0.0 0.0 0.0					0 0 3 0 1 0 0 0 0 0 0 0 0 0 0	0 0 0 0 0 0 0 0 0 0 0 0 0 0 0 0 0 0 0			at TE Dal 9 Phi 1 SF 1 SF 1 SF 1 SF 1 SF 1 SF 1 SF 1 SF
at NYJ 9/8 L 1/1 4 3 1 0.0 0.0 0							Sk	Yds	Int	Yds	١٩	тр	PD	FF	FR	Yds	201 Gam
	at NYJ 9/8 NO 9/15 at NE 9/22 Ari 9/26 Phi 10/13 at Ati 10/20 Car 10/24 at Sea 11/3 Mia 11/17 at Det 11/24 Ati 11/17 at Det 11/24 Buf 12/8 SF 12/15 at StL 12/22 at NO 12/29		1/1 1/1 1/1 1/1 1/1 1/1 1/1 1/1 1/1 1/1	4 13 11 25 27 11 55 7 10 4 2	3 10 8 1 4 1 6 10 5 5 6 5 4 2	$1 \\ 3 \\ 3 \\ 1 \\ 1 \\ 1 \\ 1 \\ 0 \\ 0 \\ 1 \\ 5 \\ 0 \\ 0 \\ 0 \\ 0 \\ 0 \\ 0 \\ 0 \\ 0 \\ 0$	0.0 0.5 0.5 0.0 0.0 0.0 0.0 0.0 0.0 0.0	0.0 4.0 4.5 0.0 0.0 0.0 0.0 0.0 0.0 0.0 0.0 0.0 0	0 0 1 0 0 0 0 0 0 0 0 0 0 0 0 0 0 0 0 0	000000000000000000000000000000000000000		000000000000000000000000000000000000000	$\begin{array}{c} 0 \\ 1 \\ 1 \\ 0 \\ 0 \\ 0 \\ 2 \\ 0 \\ 1 \\ 0 \\ 0 \\ 1 \end{array}$		$ \begin{array}{c} 0 \\ $		Cart at N at D Was KC 1 NO at M at O SD 1 at C Atl 1 at C SL SL Tota

2016 Los /	Ango		Dam	6											
Game	W/L	P/S	T	s	Α	Sk	Yds	Int	Yds	Lg	TD	PD	FF	FR	Yds
at SF 9/12	L	1/1	2	2	0	0.0	0.0	0	0	0	0	2	0	0	0
Sea 9/18	W	1/1	13	10	3	0.0	0.0	0	0	0	0	0	0	0	0
at TB 9/25 at Ari 10/2	W	1/1 1/1	9 8	8 7	1 1	0.0 0.0	0.0 0.0	1 1	7 1	7 1	0 0	2 0	0 0	0 0	0
Buf 10/2	Ľ	1/1	10	9	1	0.0	0.0	ò	ó	ò	ŏ	Ő	Ő	ŏ	Ő
at Det 10/16	Ē	1/1	10	5	5	0.0	0.0	Õ	Õ	Õ	Õ	õ	Õ	Õ	Õ
NYG 10/23	L	1/1	10	5	5	0.0	0.0	0	0	0	0	2	0	0	0
Car 11/6	L W	1/1 1/1	11 7	11 5	0 2	1.0 0.0	8.0	0 0	0 0	0 0	0 0	0 0	0 0	0 0	0
at NYJ 11/13 Mia 11/20	L	1/1	12	5 11	2	0.0	0.0 0.0	0	0	0	0	1	0	0	0
at NO 11/27	Ľ	1/1	18	16	2	0.0	0.0	ŏ	ŏ	ŏ	ŏ	ò	ŏ	1	ŏ
at NE 12/4	L	1/1	7	5	2	0.0	0.0	0	0	0	0	0	0	0	0
Atl 12/11	L	1/1	7 10	6 9	1 1	0.0	0.0	0 0	0 0	0 0	0	0	0 0	0	0
at Sea 12/15 SF 12/24	L I	1/1 1/1	5	9 4	1	0.0 0.0	0.0 0.0	0	0	0	0	0	0	0 0	0
Ari 1/1/17	Ľ	1/1	8	5	3	0.0	0.0	ŏ	ŏ	ŏ	ŏ	1	ŏ	Ő	ŏ
Totals	4-12	16/16	147	118	29	1.0	8.0	2	8	7	0	8	0	1	0
2014 St. L Game	ouis W/L	Ram P/S	S T	s	А	Sk	Yds	Int	Yds	Lg	TD	PD	FF	FR	Yds
Min 9/7			•	Ũ	١	Nas a	mem	ber c	of the E	Bucs			•••		140
at TB 9/14									of the E						
Dal 9/21 Phi 10/5									of the E of the E						
SF 10/13									of the E						
Sea 10/19					١	Nas a	mem	ber c	of the E	Bucs					
at KC 10/26									of the E						
at SF 11/2	W	1/0 1/0	0	0	0	0.0	0.0	0	0	0 0	0 0	0 0	0 0	0 0	0
at Ari 11/9 Den 11/16	Ŵ	1/0	6 1	4 1	2 0	1.0 0.0	7.0 0.0	0 0	0	0	0	0	0	0	0
at SD 11/23	Ľ	1/0	2	1	1	0.0	0.0	ŏ	ŏ	ŏ	ŏ	ŏ	ŏ	ŏ	ŏ
Oak 11/30	W	1/1	4	2	2	0.0	0.0	0	0	0	0	1	0	0	0
at Was 12/7	W	1/0	3	2	1	1.0	7.0	0	0	0	0	0	0	0	0
Ari 12/11 NYG 12/21	L	1/0 1/1	2 5	1 5	1 0	0.0 0.0	0.0 0.0	0 0	0 0	0 0	0 0	0 0	0 0	0 0	0 0
at Sea 12/28	Ē	1/0	0	0	0	1.0	2.0	0	0	0	0	0	0	0	0
Totals	4-5	9/2	23	16	7	3.0	16.0	0	0	0	0	1	0	0	0
2014 Tam															
Game	W/L	P/S	Ţ	ş	A	Sk	Yds	Int	Yds	Lg	TD	PD	FF	FR	Yds
Car 9/7 StL 9/14	L	1/1 1/1	7	5 6	2 2	0.0 0.0	0.0 0.0	0 0	0 0	0 0	0 0	0 1	0 0	0 0	0
at Atl 9/18	Ē	1/1	8 7	õ	1	0.0	0.0	ŏ	ŏ	ŏ	ŏ	ò	ŏ	1	8
at Pit 9/28	W	1/1	7	5	2 3	0.0	0.0	0	0	0	0	0	0	0	0
at NO 10/5 Bal 10/12	L	1/1 1/1	9 7	6 4	3 3	0.0 0.0	0.0 0.0	0	0 0	0 0	0 0	2 0	0 0	0 0	0
Min 10/26	L I	1/1	3	4	3 1	0.0	0.0	0	0	0	0	0	0	0	0
Totals	1-6	7/7	48	34	14	0.0	0.0	Ŏ	Ŏ	Ŏ	Ŏ	3	Ŏ	Ĭ	8
2012 Tam Game	pa Ba W/L	ay Bu P/S	ucca T	ane S	ers A	Sk	Yds	Int	Yds	Lg	TD	PD	FF	FR	Yds
Car 9/9	W	1/1	3	3	0	0.0	0.0	0	0	0	0	2	0	0	0
at NYG 9/14	L	1/1	10	6	4	0.0	0.0	0	0	0	0	2	0	0	0
at Dal 9/23	Ļ	1/1	6	6 7	0	0.0	0.0	0	0	0	0	1	0	0	0
Was 10/30 KC 10/14	L W	1/1 1/1	8 8	6	1 2	0.0 0.0	0.0 0.0	0 1	0 12	0 12	0 0	0 1	1 0	0 0	0 0
NO 10/21	Ľ	1/1	7	6	1	0.0	0.0	Ó	0	0	0	1	0	0	0
at Min 10/25	W	1/1	2	1	1	0.0	0.0	0	0	0	0	0	0	0	0
at Oak 11/4	W	1/1	4	2	2	0.0	0.0	0	0	0	0	0	0	0	0
SD 11/11 at Car 11/18	W	1/1 1/1	6 3	6 3	0 0	0.0 0.0	0.0 0.0	0 0	0 0	0 0	0 0	1 0	0 0	0 0	0 0
Atl 11/25	Ľ	1/1	5	4	1	0.0	0.0	0	0	ő	0	0	0	0	0
at Den 12/2	L	1/1	4	3 2	1	0.0	0.0	0	0	0	0	0	0	0	0
Phi 12/9	L	1/1	3	2	1	0.0	0.0	0	0	0	0	0	0	0	0
at NO 12/16 StL 12/23	L	1/1 1/1	10 8	8 7	2 1	0.0 0.0	0.0 0.0	0 0	0 0	0 0	0 0	1 0	0 0	0 0	0 0
at Atl 12/23	Ŵ	1/1	2	2	0	0.0	0.0	0	0	0	0	1	0	0	0
Totals	7-9	16/16		72	17	0.0	0.0	1	12	12	Ŏ	10	1	Ŏ	ŏ

66 AUSTIN BLYTHE

Center // Iowa // Williamsburg, Iowa

Ht./Wt.: 6-3/298 NFL Exp.: 3rd (2nd Rams) GP/GS: 24/2, (Playoffs): (1/0) Birth Date: 6/16/1992 Acquired: W(IND)-2017

TRANSACTIONS: Claimed by the Rams off waivers (5/16/17)... waived by the Colts (5/15/17)...drafted by the Indianapolis Colts in the seventh round (No. 248 overall) in the 2016 NFL Draft.

PRO: Third-year pro, joined the Rams via waivers in 2017... appeared in 24 career games with two starts in first two NFL seasons.

2017 SEASON: Saw action in all 16 regular season games and made one start...**at San Francisco (9/21):** Entered the game at center after John Sullivan sustained an injury...played 36 snaps at center and aided a line that helped produce 126 yards rushing on 32 carries (3.9 avg.)...vs. Arizona (10/22): Saw action at center and on special teams...entered game at center after John Sullivan sustained an injury...vs. San Francisco (12/31): Started at left guard...Wild Card vs. Atlanta (1/6/18): Saw action on special teams.

2016 SEASON: Competed in eight games and made one start at right guard...saw action in his first career NFL game as an eligible lineman and on special teams in a Week 3 win against San Diego (9/25)...first career start at right guard in a Week 4 contest against Jacksonville...participated on special teams Weeks 5-9 and Week 15.

COLLEGE: Saw action in 52 games with 51 starts as a four-year starter for lowa...helped bolster a Hawkeye offensive line that allowed the team to start the 2015 campaign 12-0 and earn a spot in the Big Ten Championship and Rose Bowl games...started all

14 games in 2015 and named a team captain...an All-American third-team selection by Associated Press...in 2014, started all 13 games including six games at C, one at RG, and the final six at LG...started all 13 games at C in 2013 and helped the Hawkeyes to an 8-4 record and an Outback Bowl appearance as a redshirt sophomore...played in 10 games earning nine starts at right guard as a redshirt freshman in 2012...redshirted as a true freshman in 2011.

PERSONAL: Attended Williamsburg (lowa) High School where he was a senior captain, two-time first team all-state selection, three-time first team all-district and All-America honorable mention...a member of the high school wrestling team where he earned three consecutive state heavyweight wrestling titles and placed second as a freshman...holds the state record with 143 career pins... studied communications at Iowa.

Blythe's Career Games/Starts:

Year	Teams	GP/GS
2017	Los Angeles Rams	16/1
	Postseason	1/0
<u>2016</u>	Indianapolis Colts	8/1
Totals		24/2
	Postseason	1/0

90 BROCKERS

Defensive Line // LSU // Houston, Texas

Ht./Wt.: 6-5/305 NFL Exp.: 7th (7th Rams) GP/GS: 91/89, (Playoffs): (1/1) Birth Date: 12/21/1990 Acquired: D1-2012 (No. 14)

TRANSACTIONS: Selected by the Rams in the first round (14th overall) of the 2012 NFL Draft (4/26/12).

PRO: Seventh-year pro has played in 91 career games with 89 starts...recorded 408 career tackles (220 solo), with 19.0 sacks... named to the Pro Football Writers of American/Pro Football Weekly All-Rookie team in 2012.

2017 SEASON: Started 15-of-16 regular season games, finished fifth on the team in tackles with 65...recorded 4.5 sacks, the second-most in a single season in his career...vs. Indianapolis (9/10): Led the team in tackles with six (three solo), including one tackle for loss...also notched one hit on the quarterback...at Dallas (10/1): Recorded five tackles (three solo), including one for loss...tallied one sack, two quarterback hits and two passes defensed...at Jacksonville (10/16): Collected five tackles (four solo), including one for loss...also had 1.0 sack and one hit of the quarterback...vs. Houston (11/12): Registered four tackles (two solo), including one for loss...added 1.0 sack, a pass defensed and a hit on the guarterback...at Arizona (12/3): Made five tackles (three solo)...also blocked a field goal attempt...vs. Philadelphia (12/10): Started at defensive tackle...tallied three tackles (two solo), including one for a loss...notched one sack and one quarterback hit...Wild Card vs. Atlanta (1/6/18): Made first career postseason started at defensive tackle...registered one tackle and split a sack.

2016 SEASON: Started all 14 games he played, finished third among Rams defensive linemen with 58 tackles...at **San Francisco (9/12):** Recorded seven total tackles (two solo)...at **New Orleans (11/27):** Led the defensive line with six tackles (four solo)...also added two quarterback hits.

2015 SEASON: Started 16 games at defensive tackle...tallied 74 tackles (44 solo), 3.0 sacks, 18 quarterback pressures and six quarterback hits on the season...**vs. Detroit (12/13):** Sacked QB Matt Stafford for an 8-yard loss...marked his third sack of the season and 14.5 career...also credited with two assisted tackles, two quarterback pressures and one hit on the quarterback... **vs. San Francisco (11/1):** Sacked 49ers QB Colin Kaepernick for a 3-yard loss, his second sack of the season...registered six tackles (four solo)...**Week 7 vs. Cleveland (10/25):** Recorded four tackles (three solo)...**vs. Seattle (9/13):** Established a new career-high in tackles with 13, good for the team lead in tackles.

2014 SEASON: Started 16 games...finished the season with 73 tackles (31 solo), two sacks and 14 quarterback pressures... **at San Francisco (11/2):** Tallied five tackles (four solo) and 1.0 sack, his first of the season...**at San Diego (11/23):** Tallied five tackles (two solo) and 1.0 sack...**at Seattle (12/28):** Posted a season-high 10 tackles (three solo).

2013 SEASON: Started 16 games at right defensive tackle... led all Rams defensive linemen with 75 tackles...finished with a career-high 5.5 sacks on the year...**vs. Jacksonville (10/6):** Sacked Jaguars QB Blaine Gabbert for a 4-yard loss...marked his first sack of the season...tallied four tackles (two solo)...also caused one fumble...**at Houston (10/13):** Recorded 2.0 sacks on Texans QB Matt Schaub...marks second consecutive game with a sack, pushes his season total to 3.5 and career to 7.5...added seven solo tackles, including three for loss...**vs. Seattle (10/28):** Tallied six tackles (one solo)...part of a defensive line that helped

limit the Seahawks to just 44 rushing yards...vs. Chicago (11/24): Recorded two tackles (one solo)...also caused one fumble and had two quarterback pressures...at San Francisco (12/1): Sacked 49ers QB Colin Kaepernick...added a second sack on Kaepernick to give him four career multiple sack games...added seven tackles (two solo)...vs. New Orleans (12/15): Batted down a Saints K Garrett Hartley 36-yard field goal attempt...also recorded six tackles (four solo) and one hit on the quarterback... at Seattle (12/29): Posted a season-high 10 tackles (eight solo), including two for loss.

2012 SEASON: Named to Pro Football Weekly's All-Rookie Team...led all Rams defensive linemen in tackles (63) despite missing three games...also had 4.0 sacks and 13 quarterback pressures during rookie season...vs. Seattle (9/30): Saw his first NFL action, starting at right defensive tackle...recorded two assisted tackles...vs. Green Bay (10/21): Started at right defensive tackle...sacked Packers' QB Aaron Rodgers for a loss of four yards, his first career sack...notched a season-high seven tackles (four solo)...at San Francisco (11/11): Started at right defensive tackle...split a sack on 49ers QB Alex Smith with DE Robert Quinn for a two-yard loss...notched a solo sack on Smith to give him 1.5 on the day and 2.5 on the season...also made five tackles (three solo), one quarterback pressure and one hit on the quarterback...vs. San Francisco (12/2): Started at right defensive tackle...notched a season-high among Rams defensive linemen in tackles with 11 (five solo), including one for loss...at Buffalo (12/9): Started at right defensive tackle... split a sack on Buffalo QB Ryan Fitzpatrick on the first drive of the game...tallied a solo sack for a loss of six yards to push his season total to 4.0...forced a RB Fred Jackson fumble, which was recovered by LB James Laurinaitis and returned four yards...marks the first forced fumble of his career...also made six tackles (five solo), including one for loss...added two quarterback pressures and two quarterback hits...**at Tampa Bay (12/23):** Started at right defensive tackle... tallied five tackles (one solo)...also tipped one pass that was intercepted by DE Eugene Sims.

COLLEGE: Earned Associated Press second-team All-Southeastern Conference honors...in two seasons at Louisiana State, Brockers appeared in 27 games, starting 15 contests at left defensive tackle...credited with 79 tackles (34 solo), two sacks (16 yards), 11 stops for loss (33 yards) and five quarterback pressures...caused two fumbles, blocked one kick, intercepted one pass and deflected three others.

PERSONAL: Attended Chavez High School in Houston, Texas, playing football for Lobos head coach Mike Jackson...a dominating defensive end that was considered among the top prospects in the state of Texas for the Class of 2009...was rated the 10th defensive end in the country and 23rd prospect in the state of Texas by Rivals.com...Scout.com regarded him as the nation's 16th defensive end, with both recruiting services giving him a fourstar rating...added Super Prep All-American honors while leading the Lobos to the first round of the Texas Class 5A state playoffs in 2008, as he also earned first-team All-Region and All-State honors as a senior...had previously established himself as one of the state's up-and-coming defenders after finishing his junior season with 59 tackles and 10 sacks in 2007...blocked one put and one field goal...general studies major...one of five children

of Tiffany Brockers...born Michael Seth Brockers in Houston, Texas...participated in numerous community events, including the Make-A-Wish Celebrity Server dinner, Motion for Kids Holiday Party Chair, Defensive Line Paintball Tournament to benefit St. Patrick Center and the All-Community Team Ticket program -Brockers' Show Stoppers...he is married to Faith and they have two kids: Makaela and Makhi.

MICHAEL BROCKERS NFL STATISTICS

		Tackl	es		RE	EGULA	R SEAS	SON ercept	ions				Fun	nbles	
Year	Team	G/S	Total	Solo	Asst.	Sacks	Yards	Int.	Yards	Long	TD	PD	FF	FR	Yards
2012	St. Louis Rams	13/12	63	31	32	4.0	18.5	0	0	0	0	2	1	0	0
2013	St. Louis Rams	16/16	75	40	35	5.5	24.0	0	0	0	0	0	2	0	0
2014	St. Louis Rams	16/16	73	31	42	2.0	8.0	0	0	0	0	0	0	1	0
2015	St. Louis Rams	16/16	74	44	30	3.0	14.0	0	0	0	0	0	0	0	0
2016	Los Angeles Rams	14/14	58	33	25	0.0	0.0	0	0	0	1	3	1	0	0
<u>2017</u>	Los Angeles Rams	16/15	65	41	24	4.5	18.0	0	0	0	0	4	0	0	0
Totals	•	91/89	408	220	188	19.0	82.5	0	0	0	0	9	4	1	0

						POSTS	EASO	N							
				Fun	nbles										
Year	Team	G/S	Total	Solo	Asst.	Sacks	Yards	Int.	Yards	Long	TD	PD	FF	FR	Yards
<u>2017</u>	Los Angeles Rams	1/1	1	0	1	0.5	3.5	0	0	0	0	0	0	0	0
Totals		1/1	1	0	1	0.5	3.5	0	0	0	0	0	0	0	0

Additional Career Statistics: Blocked a field goal attempt at AZ (12/3/17), blocked a field goal attempt vs. NO (12/15/13).

Regular Season Single Game Career Highs:

Total Tackles – 13, vs. Seattle (9/13/15) Solo Tackles – 9, at Washington (9/20/15) Sacks – 2.0, two times, last at San Francisco (12/1/13)

Postseason Single Game Career Highs:

2017 Los Angeles Rams

Tackles – 1, vs. Atlanta (1/6/18, NFC Wild Card) Sacks – 0.5, vs. Atlanta (1/6/18, NFC Wild Card)

MICHAEL BROCKERS GAME-BY-GAME



Game Ind 9/10 Was 9/17 at SF 9/21 at Dal 10/1 Sea 10/8 at Jax 10/15 Ari 10/22 at NYG 11/5 Hou 11/12 at Min 11/19 NO 11/26 at Ari 12/2 Phi 12/10 at Sea 12/17 at Ten 12/24		P/S 1/1 1/1 1/1 1/1 1/1 1/1 1/1 1/1 1/1 1	T 6 4 6 5 4 5 5 5 4 4 4 5 3 1 4 0	S 3463243422232010	A 3002212122221130	Sk 0.0 0.0 1.0 0.0 1.0 0.0 1.0 0.0 0.0 0.0	Yds 0.0 0.0 1.0 0.0 5.0 0.0 0.0 0.0 0.0 0.0 7.0 2.0 0.0 0.0	Int 0 0 0 0 0 0 0 0 0 0 0 0 0 0 0 0 0 0 0	Yds 0 0 0 0 0 0 0 0 0 0 0 0 0 0 0 0 0 0 0	Lg 000000000000000000000000000000000000	TD 000000000000000000000000000000000000	PD 0002000010000010	FF 0 0 0 0 0 0 0 0 0 0 0 0 0 0 0 0 0 0	FR 000000000000000000000000000000000000	Yds 0 0 0 0 0 0 0 0 0 0 0 0 0 0 0 0 0 0 0	Game at SF 9/ Sea 9/18 at TB 9/ at Ari 10 Buf 10/9 at Det 11 NYG 10 Car 11/6 at NYJ 1 Mia 11/2 at NO 12 Atil 12/11 at Sea 1 SF 12/2 Ari 11/11
Totals		16/15		41	24	4.5	18.0	Ö	Ŏ	Ŏ	Ö	4	Ö	Ö	Ŏ	Totals
2017 Posts Atl 1/6/18 Totals	easo L 0-1	n 1/1 1/1	1 1	0	1 1	0.5 0.5	<u>3.5</u> 3.5	0 0	0 0	0	0	0 0	0	0 0	<u>0</u>	
2015 St. L Game Sea 9/13 at Was 9/20 Pit 9/27 at Ari 10/4 at GB 10/11 Cle 10/25 SF 11/1 at GB 10/12 Chi 11/12 at Min 11/8 Chi 11/12 at Cin 11/29 Ari 12/6 Det 12/17 at Sea 12/27 <u>at SF 1/3/16</u> Totals	0UIS WL WLLWLW VLLLLWW VLLLLWW VLLLLW VVLL 7-9	Ram P/S 1/1 1/1 1/1 1/1 1/1 1/1 1/1 1/1 1/1 1	T 13 9 5 2 5 4 6 4 4 7 3 3 2 3 3 1	S 6 6 4 0 3 3 4 4 3 4 3 0 0 2 1 1 44	A 7 3 1 2 2 1 2 0 1 3 0 3 2 1 2 0 30	Sk 0.0 0.0 1.0 0.0 1.0 0.0 0.0 0.0 0.0 0.0	Yds 0.0 0.0 3.0 0.0 3.0 0.0 0.0 0.0 0.0 0.0	Int 0 0 0 0 0 0 0 0 0 0 0 0 0 0 0 0 0 0 0	Yds 0 0 0 0 0 0 0 0 0 0 0 0 0 0 0 0 0 0 0	Lg 0 0 0 0 0 0 0 0 0 0 0 0 0 0 0 0 0 0 0	TD 0 0 0 0 0 0 0 0 0 0 0 0 0 0 0 0 0 0 0	PD 0 0 0 0 0 0 0 0 0 0 0 0 0 0 0 0 0 0 0	FF 0 0 0 0 0 0 0 0 0 0 0 0 0 0 0 0 0 0	FR 0 0 0 0 0 0 0 0 0 0 0 0 0 0 0 0 0 0 0	Yds 0 0 0 0 0 0 0 0 0 0 0 0 0 0 0 0 0 0 0	2014 \$ Game Min 9/7 at TB 9/ Dal 9/21 Phi 10/5 SF 10/1: Sea 10/ at KC 11(at SF 11 at Ari 11, Den 11/ at SD 11 Oak 11/ at Was 2 Ari 12/17 NYG 12 <u>at Sea 1</u> Totals

I	2016 Los /	Ange	les F	Ram	S											
1	Game	W/Ľ	P/S	Т	S	Α	Sk	Yds	Int	Yds	Lg	TD	PD	FF	FR	Yds
1	at SF 9/12	L	1/1	7	2	5	0.0	0.0	0	0	Õ	0	0	0	0	0
1	Sea 9/18	W	1/1	2	1	1	0.0	0.0	0	0	0	0	0	0	0	0
1	at TB 9/25	W	1/1	5	3	2	0.0	0.0	0	0	0	0	0	0	0	0
1	at Ari 10/2	W	1/1	5	3	2	0.0	0.0	0	0	0	0	0	0	0	0
1	Buf 10/9	L						li li	nactiv	ve						
1	at Det 10/16	L	1/1	3	2	1	0.0	0.0	0	0	0	0	1	0	0	0
1	NYG 10/23	L						li li	nactiv	ve						
1	Car 11/6	L	1/1	1	0	1	0.0	0.0	0	0	0	0	0	0	0	0
1	at NYJ 11/13	W	1/1	3	1	2	0.0	0.0	0	0	0	0	0	0	0	0
1	Mia 11/20	L	1/1	5	3	2	0.0	0.0	0	0	0	0	0	0	0	0
1	at NO 11/27	L	1/1	6	4	2	0.0	0.0	0	0	0	0	0	0	0	0
1	at NE 12/4	L	1/1	6	5	1	0.0	0.0	0	0	0	0	1	0	0	0
1	Atl 12/11	L	1/1	4	3	1	0.0	0.0	0	0	0	0	1	0	0	0
1	at Sea 12/15	L	1/1	3	1	2	0.0	0.0	0	0	0	0	0	0	0	0
1	SF 12/24	L	1/1	5	3	2	0.0	0.0	0	0	0	0	0	1	0	0
1	Ari 1/1/17	L	1/1	3	2	1	0.0	0.0	0	0	-	0	0	0	0	0
1	Totals	4-12	14/14	58	33	25	0.0	0.0	0	0	0	0	3	1	0	0
1																

2014 St. L	ouis	Ram	s												
Game	W/L	P/S	Т	S	Α	Sk	Yds	Int	Yds	Lg	TD	PD	FF	FR	Yds
Min 9/7	L	1/1	3	2	1	0.0	0.0	0	0	0	0	0	0	0	0
at TB 9/14	W	1/1	1	0	1	0.0	0.0	0	0	0	0	0	0	0	0
Dal 9/21	L	1/1	6	4	2	0.0	0.0	0	0	0	0	0	0	0	0
Phi 10/5	L	1/1	1	0	1	0.0	0.0	0	0	0	0	0	0	1	0
SF 10/13	L	1/1	4	3	1	0.0	0.0	0	0	0	0	0	0	0	0
Sea 10/19	W	1/1	4	0	4	0.0	0.0	0	0	0	0	0	0	0	0
at KC 10/26	L	1/1	3	2	1	0.0	0.0	0	0	0	0	0	0	0	0
at SF 11/2	W	1/1	5	4	1	1.0	4.0	0	0	0	0	0	0	0	0
at Ari 11/9	L	1/1	2	0	2	0.0	0.0	0	0	0	0	0	0	0	0
Den 11/16	W	1/1	2	1	1	0.0	0.0	0	0	0	0	0	0	0	0
at SD 11/23	L	1/1	5	2	3	1.0	4.0	0	0	0	0	0	0	0	0
Oak 11/30	W	1/1	8	6	2	0.0	0.0	0	0	0	0	0	0	0	0
at Was 12/7	W	1/1	2	0	2	0.0	0.0	0	0	0	0	0	0	0	0
Ari 12/11	L	1/1	8	2	6	0.0	0.0	0	0	0	0	0	0	0	0
NYG 12/21	L	1/1	9	2	7	0.0	0.0	0	0	0	0	0	0	0	0
<u>at Sea 12/28</u>	L	1/1	10	3	7	0.0	0.0	0	0	0	0	0	0	0	0
Totals	6-10	16/16	73	31	42	2.0	8.0	0	0	0	0	0	0	1	0

MICHAEL BROCKERS GAME-BY-GAME CONT.

2013 S	t. Lo	uis	Ram	s													20
Game		W/L	P/S	Т	S	Α	Sk	Yds	Int	Yds	Lg	TD	PD	FF	FR	Yds	Ga
Ari 9/8		W	1/1	4	3	1	0.0	0.0	0	0	Õ	0	0	0	0	0	atl
at Atl 9/1	5	L	1/1	1	1	0	0.0	0.0	0	0	0	0	0	0	0	0	Wa
at Dal 9/2	22	L	1/1	5	2	3	0.0	0.0	0	0	0	0	0	0	0	0	at
SF 9/26		L	1/1	3	2	1	0.5	4.0	0	0	0	0	0	0	0	0	Se
Jax 10/6		W	1/1	4	2	2	1.0	3.0	0	0	0	0	0	1	0	0	Ari
at Hou 1	0/13	W	1/1	7	7	0	2.0	4.0	0	0	0	0	0	0	0	0	atl
at Car 10		L	1/1	2	0	2	0.0	0.0	0	0	0	0	0	0	0	0	GE
Sea 10/2		L	1/1	6	1	5	0.0	0.0	0	0	0	0	0	0	0	0	NE
Ten 11/3		L	1/1	5	4	1	0.0	0.0	0	0	0	0	0	0	0	0	at
at Ind 11		W	1/1	4	1	3	0.0	0.0	0	0	0	0	0	0	0	0	NY
Chi 11/24		W	1/1	2	1	1	0.0	0.0	0	0	0	0	0	1	0	0	at /
at SF 12		L	1/1	7	2	5	2.0	13.0	0	0	0	0	0	0	0	0	SF
at Ari 12/		L	1/1	6	2	4	0.0	0.0	0	0	0	0	0	0	0	0	atl
NO 12/1		W	1/1	6	4	2	0.0	0.0	0	0	0	0	0	0	0	0	Mir
TB 12/22		W	1/1	3	0	3	0.0	0.0	0	0	0	0	0	0	0	0	at
<u>at Sea 1</u>	2/29	L	1/0	10	8	2	0.0	0.0	0	0	0	0	0	0	0	0	at
Totals		7-9	16/16	75	40	35	5.5	24.0	0	0	0	0	0	2	0	0	To

2012 St. L Game at Det 9/9 Was 9/16 at Chi 9/23	ouis W/L L W	Ram P/S	s T	s	A	Sk	lr	Int nactiv nactiv	/e /e	Lg	TD	PD	FF	FR	Yds
Sea 9/30	Ŵ	1/1	2	0	2	0.0	0	0	0	0	0	0	0	0	0
Ari 10/4	W	1/1	2	2	0	0.0	0	0	0	0	0	0	0	0	0
at Mia 10/14	L	1/1	1	0	1	0.0	0	0	0	0	0	0	0	0	0
GB 10/21	L	1/1	7	4	3	1.0	4	0	0	0	0	0	0	0	0
NE 10/28	L	1/0	2	0	2	0.0	0	0	0	0	0	1	0	0	0
at SF 11/11	Т	1/1	5	3	2	1.5	8	0	0	0	0	0	0	0	0
NYJ 11/18	L	1/1	6	4	2	0.0	0	0	0	0	0	0	0	0	0
at Ari 11/25	W	1/1	6	3	3	0.0	0	0	0	0	0	0	0	0	0
SF 12/2	W	1/1	11	5	6	0.0	0	0	0	0	0	0	0	0	0
at Buf 12/9	W	1/1	6	5	1	1.5	6.5	0	0	0	0	0	1	0	0
Min 12/16	L	1/1	7	2	5	0.0	0	0	0	0	0	0	0	0	0
at TB 12/23	W	1/1	5	1	4	0.0	0	0	0	0	0	1	0	0	0
<u>at Sea 12/30</u>	L	1/1	3	2	1	0.0	0	0	0	0	0	0	0	0	0
Totals	7-8-1	13/12	63	31	32	4.0	18.5	0	0	0	0	2	1	0	0

13 FRED BROWN

Wide Receiver // Mississippi St. // Jackson, Miss.

Ht./Wt.: 6-1/195 NFL Exp.: 1st (2nd Rams) GP/GS: 0/0, (Playoffs): (0/0) Birth Date: 12/1/1993 Acquired: FA-2017

TRANSACTIONS: Signed futures contract with the Rams (1/8/18)...signed by the Rams to the practice squad (9/27/17)... released by the Colts from the practice squad (9/19/17)...signed by the Colts to the practice squad (9/15/17)...released by the Colts from the practice squad (9/12/17)...signed by the Colts to the practice squad (9/3/17)...waived by the Colts (9/2/17)...signed by the Colts as an undrafted free agent (6/15/17).

2017 SEASON: Joined the Rams Practice Squad on Sept. 27... spent Weeks 4-18 and NFC Wild Card round on the L.A. Practice Squad.

COLLEGE: In three seasons at Mississippi State, hauled in 50 catches for 785 yards...saw action in 12 games as a junior, tallying 27 receptions for 412 yards and three touchdowns...during his sophomore season, recorded three catches for a career-high 69 yards and one touchdown against Texas A&M...saw action in eight games as a redshirt freshman and caught five passes for 74 yards...redshirted his true freshman season

PERSONAL: Attended Jim Hill High School in Jackson, Miss... recorded 419 receiving yards and five touchdowns on 23 catches as a senior...returned 20 kickoffs for a total of 380 yards...majored in human sciences at Mississippi State...native of Jackson, Miss.

68 JAMON BROWN

Guard // Louisville // Louisville, Ky.

Ht./Wt.: 6-4/340 NFL Exp.: 4th (4th Rams) GP/GS: 36/30, (Playoffs): (1/1) Birth Date: 3/15/1993 Acquired: D3A-2015 (No. 72)

TRANSACTIONS: Placed on reserve/injured (11/17/15)...selected by the Rams in the third round (72nd overall) of the 2015 NFL Draft (5/1/15).

PRO: Fourth-year offensive lineman has started 30 of the 36 regular season games and one playoff game.

2017 SEASON: Started in all 16 regular season games and made his postseason debut at right guard...part of an offensive line that was a key factor in the Rams leading the league in points per game with a mark of 29.9...vs. Indianapolis (9/10): Part of an offensive line that helped gain 373 yards of total offense...vs. Arizona (10/22): Part of a unit that helped the offense gain 425 total yards...at New York Giants (11/5): Part of a unit that did not allow one sack and helped the offense gain 473 total yards...vs. Houston (11/12): Part of an offensive line that helped the offense gain 443 total yards...at Seattle (12/17): Part of a unit that helped the offense rush for 244 yards...marking the first time the Rams had 200-plus rushing yards since 2015...at Tennessee (12/24): Part of a unit that helped the offense gain 402 total yards...Wild Card vs. Atlanta (1/6/18): Made first career postseason start at right guard.

2016 SEASON: Played in 11 games, started five..**at Detroit** (10/16): Started at right guard for his first start of the season... helped pave the way for the offense to compile 387 yards.

2015 SEASON: Started nine games before being placed on reserve/injured (11/17/15)...vs. San Francisco (11/1): Opened up rushing lanes for the team to gain 197 yards on the ground... vs. Cleveland (10/25): Helped block for RB Todd Gurley to tally two rushing touchdowns...at Arizona (10/4): Opened up running lanes for rookie RB Todd Gurley to record 146 rushing yards... vs. Seattle (9/13): Started at left guard in his NFL debut...helped block for 19 first downs.

COLLEGE: Started all 13 games at offensive tackle in 2014 season...earned second team All-ACC accolades after leading the Cardinals to a 9-3 record...helped the Cardinals average 142.7 yards per game on the ground...allowed two sacks all season from his tackle position...started his 40th career game in the Belk Bowl

versus Georgia...started all 13 games at left tackle in 2013 after playing right tackle in 2012...played on an offense that averaged 460.8 yards per game...offense scored 30 or more points nine times...started all 13 games at right tackle in 2012...helped the Cardinals average 296.1 yards though the air and 122.7 yards on the ground...appeared in nine games during freshman campaign in 2011, made one start...started the year at defensive tackle before making the transition to offense...made collegiate debut at defensive tackle against Murray State...earned first start at offensive guard versus North Carolina in a 14-7 loss...appeared in seven other games on the offensive line.

PERSONAL: Played for Curtis Higgins at Fern Creek High School...a three-year starter on defense and two-year starter on offense...rated seventh on the 2011 Kentucky's Watch List... ranked as the 52nd best defensive line prospect by Scout.com... rated three-star prospect by Rivals.com and the 58th-best tackle... recorded 25 tackles for loss in his career, including 12 as a senior despite playing with a nagging ankle injury...voted All-District 6-A...named to the All-Southern First Team by the Orlando Sentinel...earned Honorable Mention All-State accolades...rated as the 14th-best senior in the state of Kentucky...rated as the 47th-best defensive tackle by ESPN...helped his power-lifting team to a second-place finish in the state... raised his bench max to 300 pounds and his squat to 525... selected third team All-State as a junior...son of June Embers...justice administration major... sang a solo at the banquet of the Russell Athletic Bowl.

Brown's Career Games/Starts:

Year	Teams	GP/GS
2017	Los Angeles Rams	16/16
	Postseason	1/1
2016	Los Angeles Rams	11/5
<u>2015</u>	St. Louis Rams	9/9
Totals		36/30
	Postseason	1/1

34 BROWN

Running Back // Texas // Cibolo, Texas

Ht./Wt.: 5-11/222 NFL Exp.: 3rd (4th Rams) GP/GS: 28/1, (Playoffs): (1/0) Birth Date: 5/15/1993 Acquired: UDFA-2015

TRANSACTIONS: Signed to the Rams active roster (12/31/15)... added to the practice squad (9/6/15), after being released (9/5/15)...originally joined the team as an undrafted free agent (5/8/15)

PRO: Third-year pro has played in 28 regular season games and one playoff game..earned his first career start and set career-highs in every offensive category in 2017 while also playing a prominent role on special teams.

2017 SEASON: Played in 11 regular season games and made one start...finished the season setting career-highs in carries (63), rushing yards (246), receptions (nine) and receiving yards (53)... vs. Indianapolis (9/10): Saw action on offense and special teams...recorded his first career touchdown on a 3-yard rush... at Jacksonville (10/16): Saw action at running back and on special teams...registered 17 yards on three carries...scooped up a Jaguars' blocked punt at their 8-yard line and ran it in for a touchdown...vs. Arizona (10/22): Saw action at running back... rushed for 48 yards on 11 carries...hauled in one 7-yard reception... at New York Giants (11/5): Saw action at running back...rushed for a career-high 57 yards on a career-high 15 carries...at Seattle (12/17): Saw action at running back...rushed for 45 yards on 10 carries (4.5 avg.)...vs. San Francisco (12/31): Made first-career start at running back...had 14 carries for 54 yards...recorded a career-long 20-yard rush...Wild Card vs. Atlanta (1/6/18): Saw action at running back and on special teams...recorded 14 yards on two carries. **2016 SEASON:** Played in all 16 games, rushed 18 times for 39 yards...finished with three special teams tackles...**at San Francisco (9/12):** Recorded one rush for five yards and one reception for eight yards...**vs. Buffalo (10/9):** Saw action on offense and special teams...helped the Rams get into opponent territory with a career-long 26-yard reception in the fourth quarter...**vs. Atlanta (12/11):** Rushed four times for 14 yards, with a 10 yard long...**at Seattle (12/15):** Hauled in one pass for 12 yards while also rushing one time.

2015 SEASON: Played in one game for the Rams.

COLLEGE: Played at Texas for four seasons, playing in 44 games (25 starts). In his four-year career with the Longhorns, Brown tallied 2,678 rushing yards on 630 carries (4.3 avg.) with 24 touchdowns. Also recorded 51 receptions resulting in 382 yards (7.5 avg.) and three touchdowns. As a true freshman in 2011, rushed for 742 yards and five touchdowns, earning the Big 12's Newcomer of the Year award. As a junior in 2013, Brown's 904 rushing yards and 1,099 all-purpose yards led the Longhorns. Started all 13 games at running back as a senior in 2014, was a second-team All-Big 12 selection.

PERSONAL: Born in Biloxi, Miss., on May 15, 1993...Brown's father, Tommy, played collegiately at Northwest Mississippi JUCO from 1982-84...graduated from Texas with a degree in physical culture and sports in December 2014.

MALCOLM BROWN NFL STATISTICS



					REGUL/ Receiving	AR SEAS q	ON		Rushi	ing		
Year	Team	G/S	No.	Yards	Avg.	Long	TD	Att.	Yards	Ăvg.	Long	TD
2015	St. Louis Rams	1/0	1	-2	-2.0	-2	0	4	17	4.3	13	0
2016	Los Angeles Rams	16/0	3	46	15.3	26	0	18	39	2.2	10	0
2017	Los Angeles Rams	11/1	9	53	5.9	16	0	63	246	3.9	20	1
Totals	0	28/1	13	97	7.5	26	0	85	302	3.6	20	1

					POST	SEASON	1					
				F	Receiving	g			Rushi	ng		
Year	Team	G/S	No.	Yards	Avg.	Long	TD	Att.	Yards	Avg.	Long	TD
2017	Los Angeles Rams	1/0	0	0	0.0	0	0	2	14	7.0	11	0
Totals	Ū	1/0	0	0	0.0	0	0	2	14	7.0	11	0

Additional Career Statistics: Returned a blocked punt 8 yards for a touchdown at Jacksonville (10/15/17). Special teams tackles: 2016 (3).

Regular Season Single Game Career Highs: Rushes – 15, at New York Giants (11/5/17) Rush yards – 57, at New York Giants (11/5/17)

Postseason Single Game Career Highs: Rushes – 2, vs. Atlanta (1/6/18, NFC Wild Card) Rush yards – 14, vs. Atlanta (1/6/18, NFC Wild Card)

MALCOLM BROWN GAME-BY-GAME



2017 Los Ai	ngele	s Ra		eiving					Rushi	20		
Game	W/L	P/S		Yards	Ava.	Long	TD	Att.			Long	TD
Ind 9/10	Ŵ	1/0	0	0	0.0	0	0	7	16	2.3	5	1
Was 9/17	L	1/0	1	-4	-4.0	-4	0	0	0	0.0	0	0
at SF 9/21	W					li li	nactive	Э				
at Dal 10/1	W	1/0	1	14	14.0	14	0	1	0	0.0	0	0
Sea 10/8	L	1/0	2	29	14.5	16	0	0	0	0.0	0	0
at Jax 10/15	W	1/0	0	0	0.0	0	0	3	17	5.7	8	0 0 0 0
Ari 10/22	W	1/0	1	7	7.0	7	0	11	48	4.4	11	0
at NYG 11/5	W	1/0	0	0	0.0	0	0	15	57	3.8	16	0
Hou 11/12	W						nactive					
at Min 11/19	L						nactive					
NO 11/26	W						nactive					
at Ari 12/2	W						nactive					
Phi 12/10	L	1/0	0	0	0.0	0	0	1	5	5.0	5	0
at Sea 12/17	W	1/0	0	0	0.0	0	0	10	45	4.5	14	0 0
at Ten 12/24	W	1/0	0	0	0.0	0	0	1	4	4.0	4	0
<u>SF 12/3</u>	L	1/1	4	7	1.8	5	0	14	54	3.9	20	0
Totals	11-5	11/1	9	53	5.9	16	0	63	246	3.9	20	1
0047 Destaura												
2017 Postseas	on	4/0	~	0	0.0	0	~	~	4.4	70	44	~
ATL 1/6/18		1/0	0	0	0.0	0	0	2	14	7.0	11	<u>0</u>
Totals	0-1	1/0	0	0	0.0	0	0	2	14	7.0	11	U

2016 Los Angeles Rams Receiving

2016 LOS A	ngeie	s Ra	ms									
	-		Rec	eiving				F	Rushin	q		
Game	W/L	P/S	No.	Yards	Avg.	Long	TD	Att.	Yards	Avg.	Long	TD
at SF 9/12	L	1/0	1	8	8.Õ	8	0	1	5	5.Õ	5	0
Sea 9/18	W	1/0	0	0	0.0	0	0	0	0	0.0	0	0
at TB 9/25	W	1/0	0	0	0.0	0	0	0	0	0.0	0	0
at Ari 10/2	W	1/0	0	0	0.0	0	0	0	0	0.0	0	0
Buf 10/9	L	1/0	1	26	26.0	26	0	2	2	1.0	2	0
at Det 10/16	L	1/0	0	0	0.0	0	0	0	0	0.0	0	0
NYG 10/23	L	1/0	0	0	0.0	0	0	0	0	0.0	0	0
Car 11/6	L	1/0	0	0	0.0	0	0	1	0	0.0	0	0
at NYJ 11/13	W	1/0	0	0	0.0	0	0	0	0	0.0	0	0
Mia 11/20	L	1/0	0	0	0.0	0	0	0	0	0.0	0	0
at NO 11/27	L	1/0	0	0	0.0	0	0	3	9	3.0	4	0
at NE 12/4	L	1/0	0	0	0.0	0	0	0	0	0.0	0	0
Atl 12/11	L	1/0	0	0	0.0	0	0	4	14	3.5	10	0
at Sea 12/15	L	1/0	1	12	12.0	12	0	1	-4	-4.0	-4	0
SF 12/24	L	1/0	0	0	0.0	0	0	1	2	2.0	2	0
<u>Ari 1/1/17</u>	L	1/0	0	0	0.0	0	0	5	11	2.2	4	0
Totals	4-12	16/0	3	46	15.3	26	0	18	39	2.2	10	0



TRANSACTIONS: Signed a futures contract (1/8/18)...added to the Rams practice squad (9/3/17)...released by the Rams (9/2/17)...signed with the Los Angeles Rams (5/22/17)...released by Baltimore (5/8/17)...signed with the Baltimore Ravens as an undrafted free agent (5/5/17).

2017 SEASON: Signed to the Rams practice squad following the preseason...spent the entire regular season and Wild Card round on the team's practice squad.

COLLEGE: Two-year player at Western Kentucky...as a senior in 2016, played in all 14 games totaling 37 tackles (17 solo)... added 9.5 tackles for loss, including 3.0 sacks in final season for

the Hilltoppers...finished junior season in 2015 with 30 tackles (17 solo) and 3.5 for loss with 1.5 sacks...tallied four or more tackles from his interior lineman position in five of the 13 games he appeared in...attended Southwest Mississippi Community College for two seasons before enrolling at WKU...named All-MACJC 1st Team All-South Selection after leading the Bears in tackles as a sophomore with 86 total tackles from his interior line position...as a freshman, Bryant tallied 13 total tackles.

PERSONAL: Bryant played his high school ball at Terry High (Hazelhurst, Miss.) where he tallied 71 tackles and five sacks during his senior campaign.

41 CHRISTIAN

Safety // Midwestern St. // Spring, Texas

Ht./Wt.: 5-11/207 NFL Exp.: 3rd (3rd Rams) GP/GS: 23/0, (Playoffs): (0/0) Birth Date: 10/27/1994 Acquired: W(AZ)-2016

TRANSACTIONS: Acquired via waivers by the Rams (9/28/16)... released by the Cardinals (9/27/16)...originally entered the NFL as Arizona's fifth-round draft choice (167th overall) in the 2016 NFL Draft (5/6/16).

PRO: Third-year pro, acquired by the Rams via waivers from Arizona...appeared in 23 games for the Rams...tallied six career tackles on defense and seven career special teams tackles.

2017 SEASON: Appeared in 12 games before being placed on injured/reserve (12/27/17)...finished the regular season with six tackles on defense and four tackles on special teams...vs. Arizona (10/22): Saw action on defense and on special teams... collected one tackle...at Seattle (12/17): Saw action on defense and on special teams...had one solo tackle...added two tackles on special teams...at Tennessee (12/24): Saw action on defense and on special teams...registered one tackle on defense.

2016 SEASON: Played in 11 games in his rookie season before being placed on injured/reserve on December 19...finished the season with three special teams tackles...at Arizona (10/2): Made his NFL debut playing on defense and special teams... vs. Buffalo (10/9): Appeared on defense and special teams... recorded two special teams tackles...at New York Jets (11/13): Served as a key contributor on special teams, registered one special teams tackle.

COLLEGE: Finished his career at Midwestern State as the Mustangs' all-time leading tackler...a three-time first-team All-Lone Star Conference selection...played in 41 games (30 starts)... recorded 295 tackles, three interceptions, four fumble recoveries, with one returned for touchdown, and three forced fumbles... as a special teams performer, returned a botched punt for a touchdown...in addition to being named a first-team All-American, was the recipient of the Cliff Harris Award, an honor given to the nation's top small college defensive player as a senior.

PERSONAL: Attended Spring High School in Spring, Texas... registered 90 tackles, two touchdowns and two fumble recoveries, making him a first-team All-District 13-5A selection as a senior in 2011.

MARQUI CHRISTIAN NFL STATISTICS

				R	EGULAI	R SEAS	ON							
	Tack	les				Inte	rcept	ions				Fur	nbles	
Year Team	G/S	Total	Solo	Asst.	Sacks	Yards	Int.	Yards	Long	TD	PD	FF	FR	Yards
2016 Los Angeles Rams	11/0	0	0	0	0.0	0.0	0	0	0	0	0	0	0	0
2017 Los Angeles Rams	12/0	6	3	3	0.0	0.0	0	0	0	0	0	0	0	0
Totals	23/0	6	3	3	0.0	0.0	0	0	0	0	0	0	0	0

Additional Career Statistics: Special Teams Tackles: 2017 (4), 2016 (3).

MARQUI CHRISTIAN GAME-BY-GAME

2017 Los /	Ange	eles F	Ran	ns											
Game	W/Ľ	P/S	Т	S	Α	Sk	Yds	Int	Yds	Lg	TD	PD	FF	FR	Yds
Ind 9/10	W					li li	nactive	Э		-					
Was 9/17	L					li li	nactive	Э							
at SF 9/21	W					li li	nactive	Э							
at Dal 10/1	W	1/0	0	0	0	0.0	0.0	0	0	0	0	0	0	0	0
Sea 10/8	L	1/0	1	1	0	0.0	0.0	0	0	0	0	0	0	0	0
at Jax 10/15	W	1/0	0	0	0	0.0	0.0	0	0	0	0	0	0	0	0
Ari 10/22	W	1/0	1	0	1	0.0	0.0	0	0	0	0	0	0	0	0
at NYG 11/5	W	1/0	2	1	1	0.0	0.0	0	0	0	0	0	0	0	0
Hou 11/12	W	1/0	0	0	0	0.0	0.0	0	0	0	0	0	0	0	0
at Min 11/19	L	1/0	0	0	0	0.0	0.0	0	0	0	0	0	0	0	0
NO 11/26	W	1/0	0	0	0	0.0	0.0	0	0	0	0	0	0	0	0
at Ari 12/2	W	1/0	0	0	0	0.0	0.0	0	0	0	0	0	0	0	0
Phi 12/10	W	1/0	0	0	0	0.0	0.0	0	0	0	0	0	0	0	0
at Sea 12/17	W	1/0	1	1	0	0.0	0.0	0	0	0	0	0	0	0	0
at Ten 12/24	W	1/0	1	0	1	0.0	0.0	0	0	0	0	0	0	0	0
SF 12/31	L			-		Inju	ured F	Reser	ve		-	-	-	-	
Totals	11-5	12/0	6	3	3	0.0	0.0	0	0	0	0	0	0	0	0

2016 Los / Game at SF 9/12	Ange W/L		Ram T	IS S	A		Yds t on T		Yds	Lg	TD	PD	FF	FR	Yds
Sea 9/18	Ŵ						tonT								
at TB 9/25	Ŵ						t on T								
at Ari 10/2	Ŵ	1/0	0	0	0	0.0	0.0	0	0	0	0	0	0	0	0
Buf 10/9	ĩ	1/0	ŏ	õ	ŏ	0.0	0.0	õ	ŏ	ŏ	ŏ	ŏ	ŏ	ŏ	õ
at Det 10/16	ī	1/0	õ	ŏ	ŏ	0.0	0.0	ŏ	ŏ	ŏ	ŏ	ŏ	ŏ	ŏ	ŏ
NYG 10/23	Ē	1/0	ŏ	ŏ	ŏ	0.0	0.0	ŏ	ŏ	ŏ	ŏ	ŏ	ŏ	ŏ	ŏ
Car 11/6	L	1/0	0	0	0	0.0	0.0	0	0	0	0	0	0	0	0
at NYJ 11/13	W	1/0	0	0	0	0.0	0.0	0	0	0	0	0	0	0	0
Mia 11/20	L	1/0	0	0	0	0.0	0.0	0	0	0	0	0	0	0	0
at NO 11/27	L	0/0	0	0	0	0.0	0.0	0	0	0	0	0	0	0	0
at NE 12/4	L	1/0	0	0	0	0.0	0.0	0	0	0	0	0	0	0	0
Atl 12/11	L	1/0	0	0	0	0.0	0.0	0	0	0	0	0	0	0	0
at Sea 12/15	L	1/0	0	0	0	0.0	0.0	0	0	0	0	0	0	0	0
SF 12/24	L	0/0					ured F								
<u>Ari 1/1/17</u>	L	0/0					ured F	Rese	rve						
Totals	4-12	11/0	0	0	0	0.0	0	0	0	0	0	0	0	0	0

67 CLEMENTS

Defensive Tackle // Illinois // Dayton, Ohio

Ht./Wt.: 6-2/301 NFL Exp.: 1st (1st Rams) GP/GS: 2/0, (Playoffs): (0/0) Birth Date: 12/3/1994 Acquired: FA-2018

TRANSACTIONS: Signed with the Rams as a free agent (5/21/18)...waived by the Texans (3/21/18)...signed to the Texans active roster (12/19/17)...signed to the Texans practice squad on (12/16/17)...waived by the Texans (12/14/17)...signed to the Texans active roster (11/8/17)...signed to the Houston Texans practice squad (10/25/17)...waived by the Vikings (9/2/17)... signed to the Minnesota Vikings as an undrafted free agent (7/21/17).

PRO: First-year pro, signed with the Rams as a free agent during the 2018 offseason...has appeared in two career games...tallied 0.5 sack in the 2017 season finale with the Texans.

2017 SEASON: Appeared in the final two games of the 2017 campaign for the Texans...vs. Pittsburgh (12/25): Saw action on defense...had one solo tackle...at Indianapolis (12/31): Saw action on defense...registered one assisted tackle...posted 0.5 sack resulting in a five-yard loss.

COLLEGE: Played four seasons (2013-16) at the University of Illinois in Champaign, Ill...played in 46 career games with 20

starts and totaled 99 tackles, 22.5 tackles for loss, five passes defensed, four forced fumbles and 6.0 sacks...as a senior in 2016, played in 11 games with seven starts on the season... notched season totals of 36 tackles, seven tackles for loss and a career-best 3.5 sacks...in 2015 as a junior, started 10 games while appearing in all 12...posted season-totals of 35 tackles, 11.5 tackles for loss, 0.5 sacks, one pass defensed, two forced fumbles and six quarterback hurries...led the team in quarterback hurries and forced fumbles...in 2014 as a sophomore, played in all 13 games, including three starts...recorded 24 tackles, six tackles for loss, 2.0 sacks, three passes defensed, a quarterback hurry and one forced and recovered fumble...as a freshman in 2013, played in 10 games, totaled four tackles and one tackle for loss.

PERSONAL: Attended Trotwood Madison High School in Trotwood, Ohio...full name is Jarrod Clements, Jr...son of Jarrod Clements Sr. and Keisha Freeman...majored in communications at Illinois.

CHUNKY CLEMENTS NFL STATISTICS

					R	EGULA		SON							
		Tackles Interceptions Team G/S Total Solo Asst. Sacks Yards Int. Yards Long TD											Fun	nbles	
Year	Team	G/S	Total	Solo	Asst.	Sacks	Yards	Int.	Yards	Long	TD	PD	FF	FR	Yards
<u>2017</u>	Houston Texans	2/0	2	1	1	0.5	5.0	0	0	0	0	0	0	0	0
Totals	6	2/0	2	1	1	0.5	5.0	0	0	0	0	0	0	0	0

CHUNKY CLEMENTS GAME-BY-GAME

2017 Hous	ston	Теха	ns												
Game	W/L	P/S	Т	S	Α	Sk	Yds	Int	Yds	Lg	TD	PD	FF	FR	Yds
Pit 12/25	L	1/0	1	1	0	0.0	0.0	0	0	Ō	0	0	0	0	0
at Ind 12/31	L	1/0	1	0	1	0.5	5.0	0	0	0	0	0	0	0	0
Totals	0-2	2/0	2	1	1	0.5	5.0	0	0	0	0	0	0	0	0

12 BRANDIN COOKS

Wide Receiver // Oregon St. // Stockton, Calif.

Ht./Wt.: 5-10/183 NFL Exp.: 5th (1st Rams) GP/GS: 58/46, (Playoffs): (3/3) Birth Date: 9/25/1993 Acquired: T(NE)-2018

TRANSACTIONS: Traded to the Rams (4/5/18)...Patriots exercised fifth-year option (4/29/17)...traded to New England (3/10/17)...signed by New Orleans as a first-round draft choice, No. 20 overall (5/18/14).

PRO: Fifth-year pro has played in 58 games with 46 starts... totaled 280 receptions for 3,943 yards and 27 touchdowns...one of only four players to record at least three seasons of 1,000-plus receiving yards and seven touchdowns before his 25th birthday, (Randy Moss, John Jefferson and Odell Beckham Jr.)...joins only Steelers WR Antonio Brown as only wide receivers with at least 1,000 receiving yards and seven touchdowns in each of the last three seasons.

2017 SEASON: Played in all 16 regular season games with 15 starts and totaled 65 receptions for 1,082 yards and seven touchdowns...tallied 40 yards rushing on nine attempts...started all three postseason contests and registered 10 receptions for 155 yards and one rush for one yard...vs. Kansas City (9/17): Caught three passes for 88 yards, including a team-long 54-yard reception in his Patriots debut...vs. Houston (9/24): Led the team in receiving with 131 yards on five catches, including two for touchdowns...vs. Atlanta (10/22): Caught four passes for 65 yards including the game's opening score...vs. Oakland (11/19): Posted six catches for a game-high 149 yards receiving and a touchdown in a game played in Mexico City...vs. Miami (11/26): Led the team in receiving yards with 83 yards on six receptions, including a 5-yard touchdown...added one rushing attempt resulting in 11 yards...vs. Buffalo (12/24): Recorded two receptions for 19 yards...tallied one rushing attempt resulting in 19 yards....vs. New York Jets (12/31): Caught five passes for a game-high 79 yards and one touchdown...rushed three times for eight yards...vs. Jacksonville (1/21/18): Tallied six catches for 100 yards in the AFC Championship Game ... vs. Philadelphia (2/4/18): Caught one pass for 23 yards before exiting Super Bowl LII with an injury.

2016 SEASON: Appeared in all 16 games with 12 starts... recorded 78 catches for a career-high 1,173 yards...tallied eight touchdown receptions, his second-consecutive season of at least 1.000 vards...recorded six rushing attempts for 30 yards...fielded one punt return for two yards...posted touchdown catches of 98 and 87 yards, giving him the club's longest and fourth-longest receiving touchdowns...became the first player in NFL history to have two touchdown receptions of 85-plus yards in his team's first five games vs. Oakland (9/11): Caught six passes for 143 yards and two touchdowns...recorded a career-long 98-yard reception... added one rushing attempt for 11 yards...vs. Carolina (10/16): Caught seven passes for a then career-high 173 yards and a touchdown...at Kansas City (10/23): Recorded seven receptions for 58 yards and a nine-yard touchdown...at Carolina (11/17): Caught seven passes for 42 yards...became the third player to start his career with the Saints to record at least 50 receptions in his first three seasons, joining WR Danny Abramowicz and RB Reggie Bush...at Arizona (12/18): Posted seven receptions for a career-best 186 yards and two touchdowns ... marked the thirdhighest receiving total in Saints record books.

2015 SEASON: Appeared in all 16 games with 12 starts... recorded 84 receptions for 1,138 yards and nine touchdowns...

led the Saints in receptions, receiving yardage and touchdowns... his 84 receptions were the most by a Saints receiver since 2010... also rushed eight times for 18 yards and returned two punts for 12 yards...at Carolina (9/27): Totaled seven receptions for 79 yards...at Philadelphia (10/11): Hauled in five passes for 107 yards with one touchdown...marked his first career 100-yard receiving game...at Indianapolis (10/25): Finished with a teamhigh 81 yards on six receptions...vs. New York Giants (11/1): Caught six passes for 88 yards and tied a single-game high two touchdowns...at Washington (11/15): Posted five receptions for 98 yards, including two scoring grabs to tie a career-high...vs. Carolina (12/6): Caught six passes for 104 yards, including a 54-yard touchdown...vs. Detroit (12/21): Caught 10 passes for 124 yards with a touchdown, setting a single-game career-high in receptions...returned two punts for 12 yards...vs. Jacksonville (12/27): Registered five receptions for 123 yards with a 71-yard touchdown...rushed a career-high four times for 10 yards...totaled 133 yards from scrimmage.

2014 SEASON: Played in 10 games with six starts...totaled 53 receptions for 550 yards and three touchdowns...rushed seven times for 73 yards and one touchdown...recorded 10 punt returns for 35 yards...added one kickoff return for 12 yards...**at Atlanta** (9/7): Played in first career game...caught seven passes (tied for the most by a Saints rookie in their debut) for 77 yards and a touchdown...rushed once for 18 yards...vs. Minnesota (9/21): Started and led the team with eight receptions for 74 yards... vs. Tampa Bay (10/5): Caught a team-high nine passes for 56 yards...rushed twice for 15 yards...returned one kickoff for 12 yards, including a 50-yard reception for a touchdown...scored first-career rushing touchdown on a four-yard sweep...became the youngest player in NFL history to record both a TD catch and run in the same game...vs. San Francisco (11/9): Played on offense and special teams...posted five catches for a team-leading 90 yards and a touchdown...placed on Injured Reserve on Nov. 18.

COLLEGE: Started 29 of the 38 career games played in at Oregon State as a two-year starter for the Beavers...posted 226 receptions for 3,272 yards with 24 touchdowns...added 61 carries for 340 yards...returned 12 punts for 72 yards...fielded eight kickoffs for 179 yards for a career total of 3,863 all-purpose yards...as a junior in 2013, captured the Biletnikoff Award...named a consensus firstteam All-American and All-Pac 12 choice...started all 13 games during the 2013 season...set school and conference single-season receiving records with 128 receptions for 1,730 yards... scored a school-record 16 touchdowns...gained 217 yards rushing with two touchdowns on 32 carries...added 72 yards on 12 punt returns...his 2,019 all-purpose yards ranked second on the school annual record charts...as a sophomore in 2012, was a Biletnikoff Award semi-finalist...received All-Pac 12 first-team honors from the NFL Draft report and received honorable mention from league coaches...started 13 games in 2012...recorded 67 receptions for 1,151 yards with five touchdowns...rushed 19 times for 82 yards to amass 1,233 total yards from scrimmage as a sophomore.

PERSONAL: Attended Lincoln High School (Stockton, Calif.)... was a two-time Section Offensive Player of the Year, All-Area selection and team Most Valuable Player... as a senior, registered

66 receptions for 1,125 yards and 11 touchdowns...finished senior campaign with 1,525 all-purpose yards...as a junior, posted 46 catches for 783 yards and 10 touchdowns...added 29 receptions for 600 yards and seven scores as a sophomore...closed out prep career earning six total letters - three in football, two in track and one in basketball...majored in human development and family sciences at Oregon State.

BRANDIN COOKS NFL STATISTICS



				REGUL	AR SEAS	ON					
			I	Receivin	g			Rushi	ng		
Year Team	G/S	No.	Yards	Avg.	Long	TD	Att.	Yards	Avg.	Long	TD
2014 New Orleans Saints	10/7	53	550	10.4	50t	3	7	73	10.4	28	1
2015 New Orleans Saints	16/12	84	1.138	13.5	71t	9	8	18	2.3	11	0
2016 New Orleans Saints	16/12	78	1.173	15.0	98t	8	6	30	5.0	11	Ó
2017 New England Patriots	16/15	65	1.082	16.6	64t	7	9	40	4.4	13	Ó
Totals	58/46	280	3,943	14.1	98t	27	30	161	5.4	28	1
				POS	rseasor	N					
			F	Receivin	q			Rushi	ng		
Year Team	G/S	No.	Yards	Avg.	Long	TD	Att.	Yards	Ăvg.	Long	TD
2017 New England Patriots	3/3	10	155	15.5	31	0	1	1	1.0	1	0
Totals	3/3	10	155	15.5	31	0	1	1	1.0	1	0

Regular Season Single Game Career Highs:

Receptions – 10, vs. Detroit (12/21/15) Receiving Yards – 186, at Arizona (12/18/16)

Touchdowns – 2 (four times), last at Arizona (12/18/16) Longest Reception – 98t, vs. Oakland (9/11/16)

Postseason Single Game Career Highs: Receptions – 6, vs. Jacksonville (1/21/18, AFC Conference Championship) Receiving Yards – 100, vs. Jacksonville (1/21/18, AFC Conference Championship) Touchdowns – 1, vs. Jacksonville (1/21/18, AFC Conference Championship) Longest Reception – 31, vs. Jacksonville (1/21/18, AFC Conference Championship)

BRANDIN COOKS GAME-BY-GAME

2017 New E	Engla	nd Pa							Duch			
Game	W/L	P/S	No.	eiving Yds	A.v.a	1.0	TD	Att.	Rushi Yds		١a	TD
KC 9/7	VV/L	1/1		88	Avg. 29.3	Lg	0	AII. 0		Avg.	Lg	
at NO 9/17	Ŵ	1/0	3 2	00 37	29.3	54 22	0	2	0 6	0.0 3.0	0 13	0
Hou 9/24	Ŵ	1/1	2 5	131	26.2	44	2	0	0	0.0	0	0
							2	-				
Car 10/1	L	1/1	3	38	12.7	17		1	4	4.0	4	0
at TB 10/5	W	1/1	5	85	17.0	34	0	0	0	0.0	0	0
at NYJ 10/15	W	1/1	6	93	15.5	42	0	0	0	0.0	0	0
Atl 10/22	W	1/1	4	65	16.3	27	1	0	0	0.0	0	0
LAC	W	1/1	5	26	5.2	9	0	0	0	0.0	0	0
at Den 11/12	W	1/1	6	74	12.3	27	0	0	0	0.0	0	0
at Oak 11/19	W	1/1	6	149	24.8	64t	1	0	0	0.0	0	0
Mia 11/26	W	1/1	6	83	13.8	37	1	1	11	11.0	11	0
at Buf 12/3	W	1/1	2	17	8.5	13	0	1	5	5.0	5	0
at Mia 12/11	L	1/1	1	38	38.0	38	0	0	0	0.0	0	0
at Pit 12/17	W	1/1	4	60	15.0	43	1	0	0	0.0	0	0
Buf 12/24	W	1/1	2	19	9.5	14	0	1	6	6.0	6	0
NYJ 12/31	W	1/1	5	79	15.8	37	1	3	8	2.7	12	0
Totals	13-3	16/15	65	1,082	16.6	64t	7	9	40	4.4	13	0
2017 Postsea	ason											
Ten 1/13/18†	W	1/1	3	32	10.7	13	0	0	0	0	0	0
Jax 1/21/18#	W	1/1	6	100	16.7	31	0	0	0	0	0	Ó
Phi 2/4/18\$	L	1/1	1	23	23.0	23	0	1	1	1.0	1	0
Totals	2-1	3/3	10	155	15.5	31	0	1	1	1.0	1	Ö
[†] Denotes AF	C Divi	sional I	Playo	ff Gam	e; #AF	C Ch	ampio	onship	Game	e; \$ Su	per Bo	owl LII

2015 New Orleans Saints

			Rec	eiving					Rushi	ng		
Game	W/L	P/S	No.	Yds	Avg.	Lg	TD	Att.	Yds	Āvg.	Lg	TD
at Ari 9/13	L	1/1	4	49	12.3	30	0	1	4	4.Õ	4	0
TB 9/20	L	1/1	5	62	12.4	21	0	1	4	4.0	4	0
at Car 9/27	L	1/1	7	79	11.3	16	0	0	0	0.0	0	0
Dal 10/4	W	1/1	4	25	6.3	13	0	0	0	0.0	0	0
at Phi 10/11	L	1/1	5	107	21.4	46	1	0	0	0.0	0	0
Atl 10/15	W	1/0	4	41	10.3	26	0	0	0	0.0	0	0
at Ind 10/25	W	1/1	6	81	13.5	47	0	0	0	0.0	0	0
NYG 11/1	W	1/0	6	88	14.7	26t	2	1	3	3.0	3	0
Ten 11/8	L	1/1	4	71	17.8	38t	1	0	0	0.0	0	0
at Was 11/15	L	1/1	5	98	19.6	60t	2	1	11	11.0	11	0
at Hou 11/29	L	1/1	5	35	7.0	11	0	0	0	0.0	0	0
Car 12/6	L	1/1	6	104	17.3	54t	1	0	0	0.0	0	0
at TB 12/13	W	1/0	3	29	9.7	14	0	0	0	0.0	0	0
Det 12/21	L	1/0	10	124	12.4	28	1	0	0	0.0	0	0
Jax 12/27	W	1/1	5	123	24.6	71t	1	4	10	2.5	5	0
at Atl 1/3/16	W	1/1	5	22	4.4	12	0	0	0	0.0	0	0
Totals	7-9	16/12	84	1,138	13.5	71t	9	8	18	2.3	11	0

2016 New (Orlear	ıs Sa	ints									
			Rec	eiving				R	ushin	g		
Game	W/L	P/S	No.	Yds	Avg.	Lg	TD	Att.	Yds	Avg.	Lg	TD
Oak 9/11	L	1/1	6	143	23.8	98t	2	1	11	11.0	11	0
at NYG 9/18	L	1/0	7	68	9.7	18	0	0	0	0.0	0	0
Atl 9/26	L	1/0	2	13	6.5	9	0	1	6	6.0	6	0
at SD 10/2	W	1/1	3	31	10.3	15	0	0	0	0.0	0	0
Car 10/16	W	1/1	7	173	24.7	87t	1	1	2	20	2	0
at KC 10/23	L	1/1	7	58	8.3	14	1	0	0	0.0	0	0
Sea 10/30	W	1/1	4	44	11	20	1	0	0	0.0	0	0
at SF 11/6	W	1/0	5	66	13.2	28	0	0	0	0.0	0	0
Den11/13	L	1/1	3	98	32.7	37	1	0	0	0.0	0	0
at Car 11/17	L	1/1	7	42	6.0	12	0	2	7	3.5	4	0
LA 11/27	W	1/1	0	0	0.0	0	0	0	0	0.0	0	0
Det 12/4	L	1/1	7	73	10.4	39	0	1	4	4.0	4	0
at TB 12/11	L	1/1	5	61	12.2	38	0	0	0	0.0	0	0
at Ari 12/18	W	1/0	7	186	26.6	65t	2	0	0	0.0	0	0
TB 12/24	W	1/1	5	98	19.6	42	0	0	0	0.0	0	0
<u>at Atl 1/1/17</u>	L	1/1	3	19	6.3	12	0	0	0	0.0	0	0
Totals	7-9	16/12	78	1,173	15.0	98t	8	6	30	5.0	11	0

2014 New C	Drlea r	is Sa										
Game	W/L	P/S	No.	eiving Yds	Avg.	Lg	TD	Att.	ushin Yds	Avg.	Lg	TD
at Atl 9/7	L	1/0	7	77	11.Ŭ	32	1	1	18	18.0	18	0
at Cle 9/14	L	1/1	3	17	5.7	13	0	2	31	15.5	28	0
Min 9/21	W	1/1	8	74	9.3	19	0	0	0	0.0	0	0
at Dal 9/28	L	1/1	5	31	6.2	12	0	0	0	0.0	0	0
TB 10/5	W	1/1	9	56	6.2	16	0	2	15	7.5	12	0
at Det 10/19	L	1/1	2	23	11.5	14	0	0	0	0.0	0	0
GB 10/26	W	1/1	6	94	15.7	50t	1	1	4	4.0	4t	1
at Car 10/30	W	1/1	3	38	12.7	18	0	0	0	0.0	0	0
SF 11/9	L	1/0	5	90	18.0	40	1	0	0	0.0	0	0
Cin 11/16	L	1/0	5	50	10.0	14	0	1	5	5.0	0	0
Bal 11/24	L			Pla	iced in	Injure	d Rese	rve (1	1/18/1	4)		
Totals	7-9	10/7	53	550	10.4	50t	3	7	73	10.4	28	1

10 PHAROH COOPER

Wide Receiver // South Carolina // Havelock, N.C.

Ht./Wt.: 5-11/208 NFL Exp.: 3rd (3rd Rams) GP/GS: 26/4, (Playoffs): (1/0) Birth Date: 3/7/1995 Acquired: D4B-2016 (No. 117)

TRANSACTIONS: Selected by Los Angeles in the fourth round (117th overall) of the 2016 NFL Draft (4/30/16).

PRO: Third-year pro, received Associated Press and PFWA All-Pro honors, in addition to being named to first-career Pro Bowl as a returner in 2017...took over as the Rams primary kickoff returner at the start of 2017 and took over punt return duties Week 6 of 2017.

2017 SEASON: Earned first career Pro Bowl, PFWA and AP All Pro honors as a return specialist...appeared in all 16 games with one start...finished the regular season with 399 punt return yards and 932 kickoff return yards for a combined 1,331 kick return yards...the 1,331 kick return yards were the most by any player during the 2017 regular season and the fifth-most in a single season in franchise history...at San Francisco (9/21): Saw action at wide receiver and on special teams...recorded a 4-yard reception...returned three kickoffs for 83 yards...at Dallas (10/1): Saw action at wide receiver and on special teams...returned four kickoffs for 123 yards (30.8 avg.), including a game-high and career-high 66-yard return...at Jacksonville (10/16): Saw action at wide receiver and special teams ... returned the opening kickoff 103 yards for a touchdown...tied for the third-longest kickoff return in franchise history and was tied for the second-longest kickoff return in the 2017 regular season...also returned three punts for 17 yards...at New York Giants (11/5): Saw action at wide receiver and on special teams...hauled in one pass for nine yards... returned three punts for 55 yards (18.3 avg.)...**vs. New Orleans** (11/26): Saw action at wide receiver and on special teams... reeled in a 9-yard reception ... returned four kickoffs for 110 yards (27.5 avg.)...returned three punts for 59 yards...at Arizona (12/3): Saw action at wide receiver and on special teams...recorded one reception...returned four punts for 60 yards...returned two kickoffs for 34 yards...at Seattle (12/17): Saw action at wide receiver and on special teams...returned seven punts for 128 yards (18.3 avg.), including a career-long 53 yarder...returned two kickoffs for 52 yards (26.0 avg.)...**Wild Card vs. Atlanta (1/6/18):** Saw action at wide receiver and on special teams...returned six kickoffs for 120 yards...returned four punts for seven yards.

2016 SEASON: Played in 10 games, started three...hauled in 14 passes for 106 yards...also returned five punts and amassed 323 kickoff return yards...**vs. Buffalo (10/9):** Made his NFL debut... played on offense and special teams...returned one kickoff for 23 yards...**at New England (12/4):** Started his first career game at wide receiver...caught one pass for eight yards...also added

eight yards on four punt returns...**vs. Atlanta** (12/11): Caught three passes for 22 yards, with a then-career-long 19-yard reception coming in the fourth quarter...**at Seattle** (12/15): Started his second career game at wide receiver...tied his then career-high for the second straight week with three receptions for 21 yards...returned five kickoffs for 98 yards, both then career-highs...**vs**.



for 98 yards, both then career-highs...**vs. San Francisco (12/24):** Returned four kickoffs for a career-high 129 yards, including a career-long of 51 yards...**vs. Arizona (1/1):** Started at wide receiver...set career-highs with four receptions for 36 yards. his four catches were tied for the team lead.

COLLEGE: Played in 36 games with 25 starts...earned 2015 firstteam All-SEC Wide Receiver (AP and Coaches), 2015 first-team All-SEC All-Purpose Back (Coaches), 2015 second-team All-SEC All-Purpose Back (AP)...hauled in 66 receptions for 973 yards... ranked second in the SEC with 81.1 receiving yards and fifth with 5.5 catches per game...caught 35 percent of the team's passes for 39 percent of the yards thrown...led the team with eight receiving touchdowns and with nine touchdowns overall...had five 100-yard receiving games in 2015...in 2014, earned first-team All-SEC Wide Receiver (AP and Coaches), 2014 Second-team All-SEC All-Purpose Back (AP and Coaches)...ranked third in the SEC in receptions (69), second in receiving yards (1,136) and receiving yards per game (87.4), fourth in receptions per game (5.3) and ninth in all-purpose yards/game (108.5)... named to the SEC Fall Academic Honor Roll...as a true freshman in 2013, earned a spot on the Freshman All-SEC squad as both an all-purpose back and return specialist...finished third on the squad with 655 allpurpose yards...also completed 2-of-3 passes for 29 yards and a touchdown...moved from cornerback to wide receiver a week into fall camp.

PERSONAL: Attended Havelock (N.C.) High School...went to back-to-back 3A state titles...Rams went 15-1 during his senior season and a perfect 16-0 during his junior campaign...played at quarterback, running back, receiver and was the primary return man on punts and kickoffs in the Shrine game...finished with 253 total yards including a 45-yard touchdown run, earned offensive MVP honors for the North Carolina squad...as a junior, rushed for 300 yards and caught 65 passes for 1,285 yards and 14 scores... registered 58 tackles with six interceptions...has a degree in sport and entertainment management.

PHAROH COOPER NFL STATISTICS



REGULAR SEASON														
				Receivi	ng				Rushi	ing				
Year	Team	G/S	No.	Yards	Āvg.	Long	TD	Att.	Yards	Āvg.	Long	TD		
2016	Los Angeles Rams	10/3	14	106	7.6	23	0	0	0	0.0	0	0		
<u>2017</u>	Los Angeles Rams	16/1	11	84	7.6	26	0	1	6	6.0	6	0		
Totals	•	26/4	25	190	7.6	26	0	1	6	6.0	6	0		
			F	Punt Retu	rns				Kickoff Ret	urns				
Year	Team	G/S	Att.	Yards	Avg.	Long	TD							
2016	Los Angeles Rams	10/3	No . 5	Yards 5	Avg. 1.0	Long 6	TD 0	14	323	23.1	51	0		
2017	Los Angeles Rams	16/1	32	399	12.5	53	Õ	34	932	27.4	103t	1		
Totals		26/4	37	404	10.9	53	Ō	48	1,255	26.1	103t	1		
					POS	TSEASON	1							
				Receivi	na				Rushi	ina				
Receiving Rushing														
Year	Team	G/S	No.	Yards		Lona	TD	Att.	Yards		Lona	TD		
		G/S 1/0	No. 0		Ăvg.	Long 0	TD 0	Att. 0		Ăvg.	Long 0	TD 0		
Year 2017 Totals	Team Los Angeles Rams			Yards				Att. 0 0	Yards			TD 0 0		
2017		1/0	0	Yards 0	Avg. 0.0 0.0	0	0	0 0	Yards 0	Avg. 0.0 0.0	0	0		
2017		1/0	0	Yards 0 0	Avg. 0.0 0.0	0	0	0 0	Yards 0 0	Avg. 0.0 0.0 urns	0	0		
2017 Totals Year	Los Angeles Rams	1/0 1/0	0 0 F	Yards 0 0 Punt Retu	Avg. 0.0 0.0	0	0 0	0 0	Yards 0 0 Kickoff Ret	Avg. 0.0 0.0	0	<u> 0</u> 0		
2017 Totals	Los Angeles Rams	1/0 1/0 G/S	0 0 F No.	Yards 0 0 Punt Retu Yards	Avg. 0.0 0.0 rns Avg.	0 0 Long	0 0 TD	0 0 Att.	Yards 0 0 Kickoff Ret	Avg. 0.0 0.0 urns Avg.	0 0 Long	<u> 0</u>		

Regular Season Single Game Career Highs:

Kickoff Return Yards – 124, at Jacksonville (10/15/17) Kickoff Return Long – 103t, at Jacksonville (10/15/17) Punt Return Yards – 128, at Seattle (12/17/17) Punt Return Long – 53, at Seattle (12/17/17)

PHAROH COOPER GAME-BY-GAME



2017 Los A	Angeles	Rams							_					-								
				Receiving	g				ŀ	Rushing	9			Retu	rns							
Game	W/L	G/S	No.	Yards	Avg.	Long	TD	Att.	Yards	Avg.	Long	TD	PR	FC	Yards	Long	TD	KR	Yards	Avg.		TD
Ind 9/10	W	1/0	0	0	0.Ō	0 -	0	0	0	0.Ō	0 -	0	0	0	0	0 -	0	1	35	35.0	35	0
Was 9/17	L	1/0	0	0	0.0	0	0	0	0	0.0	0	0	0	0	0	0	0	3	59	19.7	34	0
at SF 9/21	W	1/0	1	4	4.0	4	0	0	0	0.0	0	0	0	0	0	0	0	3	83	27.7	28	0
at Dal 10/1	Ŵ	1/0	Ó	Ó	0.0	Ó	õ	Õ	õ	0.0	õ	õ	Õ	Õ	õ	Õ	Õ	4	123	30.8	66	õ
Sea 10/8	L	1/0	2	22	11.0	19	0	0	0	0.0	0	0	0	Ó	0	0	0	2	52	26.0	31	0
at Jax 10/15	Ŵ	1/0	0	0	0.0	0	õ	õ	õ	0.0	õ	õ	3	1	17	12	Õ	2	124	62.0	103t	1
Ari 10/22	Ŵ	1/0	õ	Õ	0.0	Õ	õ	Õ	õ	0.0	õ	õ	3	Ó	30	20	Õ	1	18	18.0	18	Ó
at NYG 11/5	Ŵ	1/0	1	9	9.0	9	õ	õ	Õ	0.0	Õ	Õ	3	Õ	55	30	Õ	Ó	0	0.0	0	õ
Hou 11/12	Ŵ	1/0	2	12	6.0	6	õ	õ	õ	0.0	õ	õ	3	1	32	27	Õ	2	49	24.5	27	õ
at Min 11/19	ï	1/0	ō	0	0.0	õ	õ	ŏ	õ	0.0	õ	õ	ž	1	12	13	ŏ	2	60	30.0	34	õ
NO 11/26	Ŵ	1/0	1	9	9.0	9	õ	õ	õ	0.0	õ	õ	3	2	59	40	õ	4	110	27.5	40	õ
at Ari 12/2	Ŵ	1/0	1	-3	-3.0	-3	õ	õ	õ	0.0	õ	õ	4	0	60	30	ŏ	2	34	17.0	21	õ
Phi 12/10	ï	1/0	1	1 1	1.0	1 1	õ	ŏ	õ	0.0	õ	õ	1	ĭ	-3	-3	õ	2	46	23.0	25	õ
at Sea 12/17	Ŵ	1/0	Ó	Ó	0.0	0.	õ	õ	õ	0.0	õ	õ	7	1	128	53	õ	2	52	26.0	30	õ
at Ten 12/24	Ŵ	1/0	õ	ŏ	0.0	ŏ	õ	õ	õ	0.0	õ	õ	1	1	3	3	õ	4	87	21.8	28	õ
SF 12/3	Ë	1/1	ž	30	15.0	26	ŏ	ŏ	ŏ	0.0	ŏ	ŏ	2	ò	õ	õ	ŏ	Ó	0	0.0	0	ŏ
Totals	11-5	16/1	11	84	7.6	26	Ö	Ö	Ö	0.0	Ö	Ö	32	8	399	53	Ö	34	932	27.4	103t	1
2017 Postsea	son																					
Atl 1/6/18	L	1/0	0	0	0.0	0	0	0	0	0.0	0	0	4	0	7	9	0	6	120	20.0	26	0
Totals	0-1	1/0	0	0	0.0	0	0	0	0	0.0	0	0	4	0	7	9	0	6	120	20.0	26	0

2016 Los A	Angeles	Rams		Dessiste	-					Ducking	_			Deter								
Game at SF 9/12 Sea 9/18 at TB 9/25	W/L L W W	G/S	No.	Receivin Yards	g Avg.	Long	TD	Att.	Yard	Inactive Inactive Inactive	Long	TD	PR	Retu FC	rns Yards	Long	TD	KR	Yards	Avg.	Long	TD
at Ari 10/2 Buf 10/9 at Det 10/16 NYG 10/23	W L L	1/0	0	0	0.0	0	0	0	0	Inactive 0.0 Inactive Inactive	0	0	0	0	0	0	0	1	23	23.0	23	0
Car 11/6 at NYJ 11/13 Mia 11/20	L W L	1/0 1/0 1/0	1 1 1	3 6 10	3.0 6.0 10.0	3 6 10	0 0 0	0 0 0	0 0 0	0.0 0.0 0.0	0 0 0	0 0 0	0 0 1	0 2 0	0 0 -3	0 0 -3	0 0 0	0 0 0	0 0 0	0.0 0.0 0.0	0 0 0	0 0 0
at NO 11/27 at NE 12/4 Atl 12/11 at Sea 12/15	L L	1/0 1/1 1/0 1/1	0 1 3 3	0 8 22 21	0.0 8.0 7.3 7.0	0 8 19 13	0 0 0	0 0 1	0 0 6	0.0 0.0 6.0 0.0	0 0 6	0 0 0	0 4 0	0 1 0	0 8 0	0 6 0	0 0 0	0 0 0	0 0 98	0.0 0.0 0.0 19.6	0 0 24	0 0 0
SF 12/24 Ari 1/1/17 Totals	L L 4-12	1/1 1/0 <u>1/1</u> 10/3	0 4 14	0 36 106	0.0 9.0 7.6	0 23 23	0	0 0 1	0 0 0	0.0 0.0 0.0 0.0	0 0 0	0	0 0 5	0 0 3	0 0 5	0 0 5	0	5 4 4 14	129 73 323	32.3 18.3 23 1	24 51 29 51	0 0 0

24 BLAKE COUNTESS

Defensive Back // Auburn // Owings Mills, Md.

Ht./Wt.: 5-10/191 NFL Exp.: 3rd (3rd Rams) GP/GS: 21/3, (Playoffs): (1/0) Birth Date: 8/8/1993 Acquired: FA-2016

TRANSACTIONS: Elevated to the active roster from the practice squad (11/18/16)...added to the Rams' practice squad (9/5/16)... released by the Eagles (9/3/16)...originally entered the NFL as Philadelphia's sixth-round draft pick (196th overall) in the 2016 NFL Draft.

PRO: Third-year pro has appeared in 21 games for the Rams... posted 35 career tackles on defense...snared one career interception, which he returned for 14 yards.

2017 SEASON: Appeared in all 16 games and made one start...finished the regular season with 15 tackles and one interception...tied for a team-high eight special teams tackles... **vs. Indianapolis (9/10):** Saw action on defense and special teams...registered two solo tackles, including one tackle for loss...**vs. Arizona (10/22):** Saw action on special teams and on defense...collected two tackles (one solo)...registered one special teams tackle...**at New York Giants (11/5):** Saw action on defense and on special teams...notched his first career interception and returned it 19 yards... **vs. Philadelphia (12/10):** Saw action on defense and on special teams tackle...**returned a blocked**

punt for a touchdown...**Wild Card vs. Atlanta (1/6/18):** Saw action on defense and on special teams...registered one tackle... added one tackle on special teams.

2016 SEASON: Played in five games, started two after spending the first nine weeks on the club's practice squad...totaled 20 tackles (12 solo) and 1.0 sack on the season...vs. San Francisco (12/24): Made his first career start at cornerback...finished second on the team with a career-high 11 tackles (eight solo)... also recorded his first career sack...vs. Arizona (1/1): Started at cornerback...compiled nine tackles (four solo), with one quarterback hit...added one special teams tackle.

COLLEGE: Ended his collegiate career at Auburn as a graduate transfer...set a career-high with 71 tackles in 2015...started 30 games in three seasons at Michigan...a member of the Jim Thorpe and Bronko Nagurski Award watch lists...a member of the All-Big Ten team as a sophomore and junior.

PERSONAL: Played on offense, defense and special teams at Our Lady of Good Counsel in Baltimore, Md...played in the U.S. Army All-American Game as a senior...earned his bachelor's degree in sport management from Michigan...working towards his master's degree in adult education from Auburn.

BLAKE COUNTESS NFL STATISTICS

	REGULAR SEASON														
		Tack	les					Inter	ception	S			Fur	nbles	
Year	Team	G/S	Total	Solo	Asst.	Sacks	Yards	Int.	Yards	Long	TD	PD	FF	FR	Yards
2016	Los Angeles Rams	5/2	20	12	8	1.0	0.0	0	0	0 -	0	0	0	0	0
<u>2017</u>	Los Angeles Rams	16/1	15	10	5	0.0	0.0	1	14	14	0	0	0	0	0
Totals 21/3 35				22	13	1.0	0.0	1	14	14	0	0	0	0	0
			Inter	ception	S			Fur	nbles						
Year	Team	G/S	Total	Solo	Asst.	Sacks	Yards	Int.	Yards	Long	TD	PD	FF	FR	Yards
<u>2017</u>	Los Angeles Rams	1/0	1	0	1	0.0	0.0	0	0	0	0	0	0	0	0
Totals		1/0	1	0	1	0.0	0.0	0	0	0	0	0	0	0	0

Additional Career Statistics: Special Teams Tackles: Rams 2017 (8), Postseason (1). Returned blocked punt for a touchdown vs. PHI (12/10/17).



2017 Los	Anae	les I	Ran	ns	2017 Los Angeles Rams Game W/L P/S T S A Sk Yds Int Yds Lo TD PD FF FR Yds														
Game	W/L	P/S	т	S	Α	Sk	Yds	Int	Yds	Lg	TD	PD	FF	FR	Yds				
Ind 9/10	W	1/0	2	2	0	0.0	0.0	0	0	0	0	0	0	0	0				
Was 9/17	L	1/0	1	1	0	0.0	0.0	0	0	0	0	0	0	0	0				
at SF 9/21	W	0/0	0	0	0	0.0	0.0	0	0	0	0	0	0	0	0				
at Dal 10/1	W	1/0	0	0	0	0.0	0.0	0	0	0	0	0	0	0	0				
Sea 10/8	L	1/0	1	1	0	0.0	0.0	0	0	0	0	0	0	0	0				
at Jax 10/15	W	1/0	0	0	0	0.0	0.0	0	0	0	0	0	0	0	0				
Ari 10/22	W	1/0	2	1	1	0.0	0.0	0	0	0	0	0	0	0	0				
at NYG 11/5	W	1/0	3	1	2	0.0	0.0	0	0	0	0	0	0	0	0				
Hou 11/12	W	1/0	0	0	0	0.0	0.0	1	14	14	0	0	0	0	0				
at Min 11/19	L	1/0	2	1	1	0.0	0.0	0	0	0	0	0	0	0	0				
NO 11/26	W	1/0	1	1	0	0.0	0.0	0	0	0	0	0	0	0	0				
at Ari 12/2	W	1/0	0	0	0	0.0	0.0	0	0	0	0	0	0	0	0				
Phi 12/10	L	1/0	0	0	0	0.0	0.0	0	0	0	0	0	0	0	0				
at Sea 12/17	W	1/0	0	0	0	0.0	0.0	0	0	0	0	0	0	0	0				
at Ten 12/24	W	1/0	0	0	0	0.0	0.0	0	0	0	0	0	0	0	0				
<u>SF 12/31</u>	<u> </u>	1/1	3	2	1	0.0	0.0	0	0	0	0	0	0	0	0				
Totals	11-5	16/1	15	10	5	0.0	0.0	1	14	14	0	0	0	0	0				
2017 Postse	ason																		
Atl 1/6/18	L	1/0	1	1	0	0.0	0.0	0	0	0	0	0	0	0	0				
Totals	0-1	1/0	1	1	Ö	0.0	0.0	Ö	Ö	Ö	Ö	Ö	Ö	Ö	Ō				

2016 Los	Ange	les F	Ram	IS												
Game	W/Ľ	P/S	Т	S	Α	Sk	Yds	Int	Yds	Lg	TD	PD	FF	FR	Yds	
at SF 9/12	L	0/0				Pra	actice	Squa	ad	-						
Sea 9/18	W	0/0				Pra	actice	Squa	ad							
at TB 9/25	W	0/0				Pra	actice	Squa	ad							
at Ari 10/2	W	0/0	Practice Squad Practice Squad													
Buf 10/9	L	0/0				Pra	actice	Squa	ad							
at Det 10/16	L	0/0				Pra	actice	Squa	ad							
NYG 10/23	L	0/0				Pra	actice	Squa	ad							
Car 11/6	L	0/0				Pra	actice	Squa	ad							
at NYJ 11/13	W	0/0				Pra	actice	Squa	ad							
Mia 11/20	L	0/0					Inact	ive								
at NO 11/27	L	1/0	0	0	0	0.0	0	0	0	0	0	0	0	0	0	
at NE 12/4	L	1/0	0	0	0	0.0	0	0	0	0	0	0	0	0	0	
Atl 12/11	L	0/0					Inact	ive								
at Sea 12/15	L	1/0	0	0	0	0.0	0	0	0	0	0	0	0	0	0	
SF 12/24	L	1/1	11	8	3	1.0	0	0	0	0	0	0	0	0	0	
<u>Ari 1/1/17</u>	L	1/1	9	4	5	0.0	0	0	0	0	0	0	0	0	0	
Totals	4-12	5/2	20	12	8	1.0	0	0	0	0	0	0	0	0	0	





Running Back // USC // Stockton, Calif.

Ht./Wt.: 6-1/199 NFL Exp.: 2nd (2nd Rams) GP/GS: 4/0, (Playoffs): (0/0) Birth Date: 11/11/1995 Acquired: UDFA-2017

TRANSACTIONS: Signed by the Rams as an undrafted free agent (5/12/17).

PRO: Second-year pro, played in four games as a rookie...carried the ball once for a one-yard gain.

2017 SEASON: Appeared in four games...vs. Indianapolis (9/10): Saw action on offense and special teams...rushed one time for one yard...vs. New Orleans (11/26): Saw action on special teams and at running back....vs. San Francisco (12/31): Saw action on special teams...Wild Card vs. Atlanta (1/6/18): Declared inactive.

COLLEGE: Earned 15 career starts in 43 career games played... amassed 2,465 yards on 461 carries (5.3 avg.) with 19 touchdowns, plus 46 receptions for 400 yards (8.7 avg) with 2 touchdowns and 7 kickoff returns for 211 yards (19.2 avg.) in his career...his 2,465 career rushing yards is 12th on USC's all-time list...recorded five 100-yard rushing games in his collegiate career...as a senior in 2016, started the first six games at tailback but an injury in the sixth game (Colorado) sidelined him for the next three games... appeared in 10 games as a senior, recording 607 yards on 110 carries (5.5 avg.) with two touchdowns and 14 receptions for 112

yards (8.0 avg.)...won USC's 2016 Trojan Commitment Award and Lifter of the Year Award...was invited to the 2017 East-West Shrine Game...In 2015, started the last eight games at tailback as a junior...appeared in 13 games...ran for 902 yards on 169 carries (5.3 avg.) with 7 touchdowns, caught 18 passes for 189 yards (10.5 avg.) and had 11 kickoff returns for 211 yards (19.2 avg.)...earned 2015 All-Pac-12 honorable mention and Phil Steele All-Pac- 12 third team...toted the rock 129 time for 595 yards (4.6 avg.) as a sophomore in 2014...added four rushing touchdowns, plus 13 receptions for 92 yards (7.1 avg.) with two touchdowns through the air...saw action in all 13 games...enrolled at USC as a freshman in the spring of 2013 after graduating a semester early from high school...made an immediate impression as a backup tailback as a first-year freshman in 2013 before suffering a season-ending injury...appeared in the first seven games, rushing for 361 yards on 53 carries (6.8 avg.) with six touchdowns.

PERSONAL: Was a social sciences (economics) major at USC... born in Stockton, Calif...also ran track at Lincoln HS, with bests of 11.09 in the 100 meters, 22.76 in the 200 meters and 19-10 long jump.

JUSTIN DAVIS NFL STATISTICS

					REGUL		SON					
				Receivi	ng				Rushi	ing		
Year	Team	G/S	No.	Yards	Avg.	Long	TD	Att.	Yards	Avg.	Long	TD
2017	Los Angeles Rams	4/0	0	0	0.Ŭ	0	0	1	1	1.0	1	0
Totals		4/0	0	0	0.0	0	0	1	1	1.0	1	0

JUSTIN DAVIS GAME-BY-GAME

2017 Los Angeles Rams

	-		Rec	eiving					Rushi	ng		
Game	W/L	P/S	No.	Yards	Avg	Long	TD	Att.	Yards	Āvg.	Long	TD
Ind 9/10	W	1/0	0	0	0.Õ	0	0	1	1	1.Õ	1	0
Was 9/17	L					Inactive						
at SF 9/21	W	1/0	0	0	0.0	0	0	0	0	0.0	0	0
at Dal 10/1	W					Inactive						
Sea 10/8	L					Inactive						
at Jax 10/15	W					Inactive						
Ari 10/22	W					Inactive						
at NYG 11/5	W					Inactive						
Hou 11/12	W					Inactive						
at Min 11/19	L					Inactive						
NO 11/26	W	1/0	0	0	0.0	0	0	0	0	0.0	0	0
at Ari 12/2	W					Inactive						
Phi 12/10	L					Inactive						
at Sea 12/17	W					Inactive						
at Ten 12/24	W					Inactive						
SF 12/31	L	1/0	0	0	0.0	0	0	0	0	0.0	0	0
Totals	11-5	4/0	0	0	0.0	0	0	1	1	1.0	1	0
2017 Destance	00											

Inactive

2017 Postseason Atl (1/6/18)

98 RYAN DAVIS

Defensive End // Bethune-Cookman // Tampa, Fla.

Ht./Wt.: 6-2/260 NFL Exp.: 6th (1st Rams) GP/GS: 63/0, (Playoffs): (1/0) Birth Date: 2/24/1989 Acquired: FA-2018

TRANSACTIONS: Signed by the Rams as a free agent (7/24/18) ...released by the Bills (3/26/18)...signed with the Bills as an unrestricted free agent (3/13/17)...signed with Dallas Cowboys (9/14/16)...released by Jaguars (9/3/16)...re-signed with Jaguars as an exclusive free agent (3/6/15)...elevated to Jaguars active roster from practice squad (11/15/13)...signed to Jaguars practice squad (9/1/13)...released by Jaguars (8/30/13)...elevated to Jaguars practice squad to Jaguars practice squad (10/25/12)...released by Jaguars (10/23/12)...activated to Jaguars practice squad (9/1/12)...released by Jaguars (8/30/12)...signed with the Jacksonville Jaguars as a rookie free agent (4/30/12).

PRO: Played in 63 games over six seasons in the NFL, including his first four in Jacksonville and one in Dallas (2016) and Buffalo (2017)...has compiled 56 tackles (39 solo), 14.0 sacks, and four forced fumbles.

2017 SEASON: Played in all 16 games...set a career high with 26 tackles (17 solo)... **vs. Tampa Bay (10/22):** Compiled three tackles, 1.0 sack and a forced fumble...**vs. Indianapolis (12/10):** Recorded three tackles and 1.0 sack...**vs. Miami (12/17):** Recorded 1.0 sack and a season-high six tackles.

2016 SEASON: Played in nine games...tallied four tackles and one tackle for loss...recorded one tackle against Tampa Bay (12/18), Green Bay (10/16), Cincinnati (10/9) and San Francisco (10/2).

2015 SEASON: Played in 14 games...tallied 3.5 sacks, two tackles for loss, forced one fumble and recoved a fumble...vs.

Indianapolis (10/4): Compiled two tackles, 1.5 sacks and a forced fumble...vs. New England (9/27): Recorded one tackle and sack.

2014 SEASON: Played in 16 games...set career high with 6.5 sacks...**vs. Indianapolis (11/23):** Recorded one sack an forced fumble...**vs. Cincinnati (11/2):** Compiled three tackles, 0.5 sacks and a forced fumble.

2013 SEASON: Played in seven games...finished with four tackles...vs. Houston (12/5): Recorded two tackles and 1.0 sack. **2012 SEASON:** Played in one game...made NFL debut vs. Chicago (10/7).

COLLEGE: Nine-time All-America honors recipient (named FCS second team by the Sports Network and College Sports Madness, FCS third team by the AP and Phil Steele Publications and HBCU/ Black College All-American by College Sporting News and Box to Row)...as a senior in 2011, named MEAC Defensive Player of the Year and FCS National Defensive Performer of the Year...led the MEAC with 12 sacks and totaled 65 tackles (40 solo).

PERSONAL: Majored in mass communications...attended Howard. W. Blake High School (Tampa, Fla.) where he lettered in football and baketball...named 2007 Hillsborough County Slam Dunk Champion and Western Conference Player of the Year...son of Precious and Ronnie Davis (deceased).

RYAN DAVIS NFL STATISTICS

	REGULAR SEASON														
			Tackle	s				Inter	ception	s			Fun	nbles	
Year	Team	G/S	Total	Solo	Asst.	Sacks	Yards	Int.	Yards	Long	TD	PD	FF	FR	Yards
2012	Jacksonville Jaguars	1/0	0	0	0	0.0	0.0	0	0	0	0	0	0	0	0
2013	Jacksonville Jaguars	7/0	4	4	0	1.0	18.0	1	8	8	0	1	0	0	0
2014	Jacksonville Jaguars	16/0	15	12	3	6.5	40.0	0	0	0	0	2	2	2	0
2015	Jacksonville Jaguars	14/0	7	5	2	3.5	20.0	0	0	0	0	0	1	1	0
2016	Dallas Cowboys	9/0	4	1	3	0.0	0.0	0	0	0	0	0	0	0	0
<u>2017</u>	Buffalo Bills	16/0	26	17	9	3.0	12.0	0	0	0	0	0	1	1	0
Totals		62/0	56	39	17	14.0	90.0	1	8	8	0	3	4	4	0
					Р	OSTSE	ASON								
		Tackles							ception	s			Fun	nbles	
Year	Team	G/S	Total	Solo	Asst.	Sacks	Yards	Int.	Y ards	Long	TD	PD	FF	FR	Yards
<u>2017</u>	Buffalo Bills	1/0	1	1	0	0.0	0.0	0	0	0	0	0	0	0	0
Totals		1/1	1	1	0	0.0	0.0	0	0	0	0	0	0	0	0

9 DONALD

Defensive Tackle // Pittsburgh // Pittsburgh, Pa.

Ht./Wt.: 6-1/280 NFL Exp.: 5th (5th Rams) GP/GS: 62/58, (Playoffs): (1/1) Birth Date: 5/23/1991 Acquired: D1B-2014 (No. 13)

TRANSACTIONS: Selected by the Rams in the first round (13th overall) of the 2014 NFL Draft (5/8/14).



PRO: Earned All-Pro and PFWA All-NFL Team honors in 2015, '16 and '17 ... started 58-of-62 career games on the defensive line...became the first Rams defender to be named Associated Press Defensive Player of the Year following the 2017 season...collected 271 career tackles (183 solo), including 39 sacks and 10 forced fumbles...recipient of the club's Daniel F. Reeves Memorial Award as the Rams' Most Valuable Player in 2016...named to four consecutive Pro Donald was named the 2017 Bowls in his first four seasons (2015-

DPOY

17)...became the third Rams defensive tackle to be selected to three or more

consecutive Pro Bowls...in 2017, led the Rams with 11.0 sacks, 27 guarterbacks hits and five forced fumbles...in 2016, led the Rams with 8.0 sacks and finished second among Rams defensive linemen with 62 tackles...in 2015, notched 11.0 sacks which led the NFL at the defensive tackle position...also had a team-high 49 quarterback pressures and 29 hits on the quarterback ... in 2014, posted 9.0 sacks, which led all rookies and are the most ever by a Rams' rookie...was first Rams' rookie selected to the Pro Bowl since RB Jerome Bettis in 1993...also named PFWA Defensive Rookie of the Year.

2017 SEASON: Earned fourthconsecutive Pro Bowl berth...named AP DPOY...started in all 14 regular season game and one postseason contest he played in...finished the regular season with team-highs in sacks (11.0),quarterback hits (27) and forced fumbles (five)...recorded 52 tackles (31 solo)... led the NFL in sacks (11.0) among interior linemen...his five forced fumbles is a career-high and his 11.0 sacks tied his career-high for a single season, despite only playing in 14 games...at San Francisco (9/21): Recorded three



Donald earned NFL All-Pro Honors in '15, '16, & '17

tackles (two solo), including one for loss, two quarterback hits and a game-clinching sack...**vs. Seattle** (10/8): Registered six tackles (three solo), including two for a loss...also recorded three quarterback hits...vs. Arizona (10/22): Recorded three tackles (two solo), including two for a loss... picked up a sack and two quarterback hits...**at New York Giants** (11/5): Collected five tackles (three solo)...notched one sack, forced a fumble and recovered a fumble...added one quarterback hit and one pass defensed ... vs. Houston (11/12): Registered four tackles (two solo), including one for loss...added one strip sack, making him the first Ram to force a fumble during the first drive of the game in back-to-back games...also had one quarterback hit and one pass defensed ... vs. New Orleans (11/26): Notched five tackles (three solo), including two for loss...added one sack and one quarterback hit...at Arizona (12/3): Registered 2.0 sacks, marked his sixth multi-sack game of his career...also



recorded four tackles (three solo), including two for loss...added two quarterback hits... at Seattle (12/17): Tallied five tackles (four solo), including two for loss...recorded a team-high three sacks, tying his career high in a single game ... added four quarterback hits and one forced fumble...at Tennessee (12/24): Registered two tackles and forced a fumble ... Wild Card vs. Atlanta (1/6/18): Made first career postseason start at defensive tackle...recorded five tackles (four solo), including one for a loss...registered one quarterback hit and split a sack.

2016 SEASON: Named to his third-consecutive Pro Bowl after starting all 16 games...was the recipient of the club's Daniel F. Reeves Memorial Award as the Rams' Most Valuable Player...one of two defensive captains, as voted on by his teammates...finished the season with 62 tackles and 8.0 sacks...had career-highs in passes defensed (six) and forced fumbles (two)...vs. Seattle (9/18): Recorded five total tackles (four solo)...compiled three quarterback pressures and four quarterback hits...at Arizona (10/2): Registered five tackles (three solo)...registered his first sack of the season and added a forced fumble on the play...also split a sack with DE Eugene Sims...named NFC Defensive Player of the Week...at Detroit (10/16): Registered two tackles (three solo)...notched one sack for five yards, moved into the top-15 in Rams history with his 23rd career sack...added four quarterback pressures and two guarterback hits on the day...vs. Carolina (11/6): Registered two total tackles ... added a season-high two sacks for a loss of 19 yards...pressured Panthers QB Cam Newton six times...led all defensive tackles in sacks through nine weeks... at New Orleans (11/27): Notched three solo tackles (three solo).... added one sack for a loss of eight yards, while forcing a QB Drew Brees fumble...also recorded three quarterback pressures and one quarterback hit...vs. Atlanta (12/11): Registered three tackles (two solo)...sacked QB Matt Ryan for a loss of six yards... added one quarterback hit and one quarterback pressure...vs. San Francisco (12/24): Notched a season-high seven tackles (six solo)...sacked QB Colin Kaepernick for a loss of three yards...added a season-high six quarterback pressures and three quarterback hits.

2015 SEASON: Started 16 games at defensive tackle...earned second consecutive Pro Bowl berth ... notched 11.0 sacks to set a new single season-high and earn the team lead in the category ... the mark also led the NFL at the defensive tackle position ... also had a team-high 49 quarterback pressures and 29 hits on the quarterback...recorded a personal-best 85 tackles on the season (60 solo)...voted Rams' MVP by teammates...**at Seattle** (12/27): Recorded seven tackles (four solo)...also registered nine quarterback pressures and three hits on the quarterback ... vs. Tampa Bay (12/17): Started at defensive tackle...recorded six tackles (four solo)...also had two guarterback pressures and

three hits...vs. Detroit (12/13): Notched a career-high 3.0 sacks on QB Matt Stafford ... marked his third career multi-sack game, and first 3.0 sack game...also registered two solo tackles and three quarterback hits ... vs. Arizona (12/6): Sacked Arizona QB Carson Palmer...also had seven tackles (six solo), two quarterback pressures and five quarterback hits...at Baltimore (11/22): Sacked Ravens QB Joe Flacco for a seven yard loss ... registered 10 tackles (eight solo), five quarterback pressures and one hit on the quarterback...vs. Chicago (11/15): Split a sack with DE Williams Hayes on Bears QB Jay Cutler for a nine yard loss ... added a solo sack on Cutler marked his second career multi-sack game...also notched five tackles (four solo) and one quarterback hit and pressure...**vs. Cleveland (10/25):** Compiled 1.0 sack, two solo tackles, three quarterback hits and two forced fumbles...vs. Pittsburgh (9/27): Sacked Steelers QB Ben Roethlisberger for an 8-yard loss...registered six tackles (four solo)...at Washington (9/20): Split a sack on QB Kirk Cousins with DE Chris Long ... tallied five tackles (four tackles) ... vs. Seattle (9/13): Sacked QB Russell Wilson two times to bump his career sack total to 11 ... marked his first multi-sack game of his career...added 11 tackles to establish a new career-high...earned NFC Defensive Player of the Week honors.

2014 SEASON: Finished the season with 72 tackles (49 solo), 9.0 sacks and 38 quarterback pressures... from weeks 10-15, he had a sack in five straight games...also posted a team-high 17 tackles for loss on the season and coaches credited him with 32 quarterback pressures and 12 quarterback hits...his 9.0 sacks are the most ever by a Rams rookie regardless of position ... vs. Minnesota (9/7): Made his NFL debut...recorded six tackles (five solo)...at Tampa Bay (9/14): Saw action on defense and special teams...recorded six tackles (five solo)...recorded his first career sack...vs. San Francisco (10/13): Made his first career start at defensive tackle...tallied seven tackles (five solo)...vs. Seattle (10/16): Started at defensive tackle...notched six solo tackles and 1.0 sack...at Kansas City (10/26): Started at defensive tackle...tallied three solo tackles and one forced fumble...at San Francisco (11/2): Started at defensive tackle...registered one solo tackle and 1.0 sack ... vs. Denver (11/16): Started at defensive tackle...registered two solo tackles and 1.0 sack...at San Diego (11/23): Started at defensive tackle...notched seven tackles (four solo) and 1.0 sack ... vs. Oakland (11/30): Started at defensive tackle...tallied five tackles (three solo) and 1.0 sack... at Washington (12/7): Started at defensive tackle...notched five tackles (two solo) and 1.0 sack ... vs. Arizona (12/11): Recorded his 10th career start at defensive tackle...registered six tackles (two solo) and 1.0 sack...at Seattle (12/28): Started at defensive tackle...posted seven tackles (four solo) and 1.0 sack...led all rookies with 9.0 sacks.

COLLEGE: Recipient of the Bronko Nagurski Trophy (nation's most outstanding defensive player), Chuck Bednarik (defensive player of the year), Outland Trophy (nation's best offensive or defensive interior lineman) and Rotary Lombardi Award (nation's most outstanding lineman or linebacker)...also named Athlon Sports National Defensive Player of the Year, CBSSports.com

National Defensive Player of the Year and Lindy's Sports National Defensive Player of the Year...named All-American first-team by The NFL Draft Report, American Football Coaches Association, Associated Press, Athlon Sports, ESPN.com, Football Writers Association of America, Lindy's Sports, SI.com, Sporting News, USA Today and Walter Camp Football Foundation...was also the recipient of the Atlantic Coast Conference Defensive Player of the Year Award by the league's coaches, media and Athlon Sports... added All-ACC first-team honors...earned unanimous first-team All-American status, he became the first Pitt defensive player to accomplish that feat since legendary defensive end Hugh Green in 1980...started 30-of-51 games at Pittsburgh - 25 at strong-side defensive tackle and five at strong-side defensive end...recorded 181 tackles (115 solos) with 29.5 sacks for minus 200 yards, 66.0 stops for losses totaling 315 yards, 43 quarterback pressures, 11 pass deflections and six forced fumbles...ranks fourth in NCAA FBS history with his 66.0 tackles-for-loss...his 29.5 sacks and 28 solo sacks both ranked third among active players, as his lost yardage via sacks (200) placed fourth ... his 66 tackles-for-loss are the most by a Panther since the NCAA began recognizing that category in 1999... in 2013, earned Player of the Week honors for his performance vs. Virginia from the Bednarik Award and Athlon Sports...received National Player of the Week from the Bednarik Award vs. Georgia Tech and was also named ACC Player of the Week for that effort...closed out the regular schedule with Lott IMPACT Player of the Week and Walter Čamp National Defensive Player of the Week recognition for the Syracuse clash...in 2012, earned third-team All-American honors from The NFL Draft Report after he led the team with 5.5 sacks for minus 36 yards, 18.5 stops for losses of 78 yards and eleven quarterback pressures...in 2011, received All-Big East Conference second-team honors from the league's coaches...played in all thirteen games as a reserve defensive tackle in 2010.

PERSONAL: Attended Penn Hills (Pa.) High School, playing football for head coach Ron Graham...selected first team All-State Class AAAA by the Pennsylvania Sports Writers Association each of his final two seasons...The Pennsylvania Football News All-Class AAAA, Pittsburgh Post-Gazette WPIAL Class AAAA Player of the Year, Pittsburgh Post-Gazette "Fabulous 22" and Pittsburgh Tribune-Review "Terrific 25" choice compiled 63 tackles, including fifteen for loss and eleven sacks as a senior...also started at offensive guard and was a three-year starter on both sides of the ball...the Indians advanced to the WPIAL Class AAAA playoffs in each of Donald's three years as a starter...selected to play in the Big 33 Football Classic and was rated one of the country's top 25 defensive tackles by Scout.com...majored in Communications... son of Anita Goggins and Archie Donald...his brother, Archie, played linebacker at Toledo ... his sister, Akita, is a dentist and graduated from Carlou College Masters program...resides in Penn Hills, Pennsylvania...participated in numerous community events, including the 6th Annual Playground Build at Marygrove, United Way Kickoff to Charity Luncheon, St. Louis Rams Training Academy Youth Camp and the All-Community Team Ticket Program - Donald's Drop Squad.

AARON DONALD NFL STATISTICS

					RE	EGULAR SE	ASON							
			Tackle	es			Int	ercept	ions			Fur	nbles	
Year	Team	G/S	Total	Solo	Asst.	Sacks Yard	ls Int	. Yaı	ds Long	TD	PD	FF	FR	Yards
2014	St. Louis Rams	16/12	72	49	23	9.0 60.	0 0	(0 0	0	0	1	0	0
2015	St. Louis Rams	16/16	85	60	25	11.0 59.	50	(0 0	0	0	2	1	0
2016	Los Angeles Rams	16/16	62	43	19	8.0 54.	0 0	(0 0	0	6	2	0	0
<u>2017</u>	Los Angeles Rams	14/14	52	31	21	11.0 95.	0 0	(0 0	0	2	5	1	0
Totals	-	62/58	271	183	88	39.0 276	5 0	(0 0	0	8	10	2	0
					F	OSTSEAS	N							
			Tackle	es			Int	ercept	ions			Fur	nbles	
Year	Team	G/S	Total	Solo	Asst.	Sacks Yard	ls Int	. Yaı	ds Long	TD	PD	FF	FR	Yards
<u>2017</u>	Los Angeles Rams	1/1	5	4	1	0.5 3.5	0	(0 0	0	0	0	0	0
Totals	-	1/1	5	4	1	0.5 3.5	0	(0 0	0	0	0	0	0

Regular Season Single Game Career Highs: Total Tackles – 11, vs. Seattle (9/13/15) Solo Tackles – 8, at Baltimore (11/22/15) Sacks - 3.0, at Seattle (12/17/17)

Postseason Single Game Career Highs: Total Tackles – 5, vs. Atlanta (1/6/18 NFC Wild Card) Solo Tackles – 4, vs. Atlanta (1/6/18 NFC Wild Card) Sacks – 0.5, vs. Atlanta (1/6/18 NFC Wild Card)

AARON DONALD GAME-BY-GAME



2017 Los / Game Ind 9/10	Ange W/L	eles P/S	Ran T	ns S	A	Sk	Yds F	Int xem		Lg	TD	PD	FF	FR	Yds	
Was 9/17 at SF 9/21	L W	1/1 1/1	2 3	1 2	1 1	0.0 1.0	0.0 8.0	0	0 0	0 0	0 0	0 0	0 0	0 0	0 0	a s
at Dal 10/1 Sea 10/8	W	1/1 1/1	5 6	2 3	3 3	0.0 0.0	0.0 0.0	0	0	0	0	0 0	0	0	0	a E
at Jax 10/15	Ŵ	1/1	3	2	1	1.0	4.0	Õ	Õ	ŏ	Õ	Ō	1	Õ	Õ	a
Ari 10/22 at NYG 11/5	W	1/1 1/1	3 5	2 3	1 2	1.0 1.0	11.0 3.0	0 0	0 0	0 0	0 0	0 1	0 1	0 1	0 0	
Hou 11/12 at Min 11/19	W	1/1 1/1	4 3	2 2	2 1	1.0 0.0	14.0 0.0	0 0	0 0	0	0	1 0	1 0	0	0	a N
NO 11/26	Ŵ	1/1	5	3	2	1.0	6.0	Ō	Ō	Ō	Ō	Õ	Ō	Õ	Ō	a
at Ari 12/2 Phi 12/10	W	1/1 1/1	4 2	3 2	1 0	2.0 0.0	0.0 0.0	0 0	0	0 0	0 0	0 0	0	0	0	A
at Sea 12/17	Ŵ	1/1	5	4	1	3.0	37.0	Ō	Ō	Ō	Ō	Õ	1	Õ	Ō	a
at Ten 12/24 SF 12/31	WL	1/1	2	0	2	0.0	0.0 Ir	0 nactiv	0 re	0	0	0	1	0	0	
Totals	11-5	14/14	52	31	21	11.0	95.0	0.0	0	0	0	0	5	1	0	Ī
2017 Postsea	ason															
Atl 1/6/18 Totals	 0-1	1/1 1/1	<u>5</u>	4	1	0.5 0.5		0.0	0	0	0	0	0	0	0	
			•	-	•	0.0	0.0	0.0	Ŭ	Ũ	Ŭ	Ŭ	Ũ	Ũ	Ŭ	
2015 St. L Game	OUIS W/L	Ran P/S	ns T	s	А	Sk	Yds	Int	Yds	Lg	TD	PD	FF	FR	Yds	
Sea 9/13	W	1/1	11	6	5	2.0	10.0	0	0	Ō	0	0	0	0	0	N
at Was 9/20 Pit 9/27	L	1/1 1/1	5 6	4 4	1 2	0.5 1.0	4.0 8.0	0 0	0 0	0 0	0 0	0 0	0 0	0 0	0 0	a D
at Ari 10/4 at GB 10/11	W	1/1 1/1	4 3	2 2	2 1	0.0 0.0	0.0 0.0	0	0 0	0 0	0 0	0	0 0	0	0	P S
Cle 10/25	Ŵ	1/1	2	2	Ó	1.0	0.0	Õ	Ō	Õ	Õ	Ō	2	ŏ	Õ	s
SF 11/1 at Min 11/8	W	1/1 1/1	4 4	4 3	0 1	0.0 0.0	0.0 0.0	0	0	0 0	0 0	0	0 0	0	0 0	a
Chi 11/15	Ē	1/1	5	4	1	1.5	9.5	Õ	Ō	Õ	Õ	Ō	Ō	1	Õ	a
at Bal 11/22 at Cin 11/29	L	1/1 1/1	10 6	8 3	2 3	1.0 0.0	7.0 0.0	0	0 0	0 0	0 0	0 0	0 0	0 0	0 0	
Ari 12/6 Det 12/13	Ē	1/1 1/1	7 2	6 2	1 0	1.0	4.0 17.0	Õ	0 0	Õ	0 0	0 0	Õ	Õ	0 0	C
TB 12/17	W	1/1	6	4	2	3.0 0.0	0.0	0 0	Ō	0 0	Ō	0	0 0	0 0	Õ	Ā
at Sea 12/27 at SF 1/3/16	W	1/1 1/1	7 3	4 2	3 1	0.0 0.0	0.0 0.0	0 0	0 0	0 0	0 0	0	0 0	0	0 0	N a

2016 Los A Game at SF 9/12 Sea 9/18 at TB 9/25 at Ari 10/2 at Det 10/16 NYG 10/23 car 11/6 at NYJ 11/13 Mia 11/20 at NYJ 11/13 At NYJ 11/13 Mia 11/20 At NYJ 11/13 At	WL UWWUUUUWUUUUU	Iess F 1/1 1/1	Cam T 4535246245343570 62	s s 3 4 1 3 2 3 4 2 2 2 3 3 2 3 6 0 43	A 1 1 2 2 0 1 2 0 2 3 0 1 1 2 1 0 19	Sk 0.0 0.0 1.5 0.5 1.0 0.0 0.0 0.0 0.0 0.0 1.0 0.0 0.0 0.0	Yds 0.0 0.0 9.5 3.5 5.0 0.0 19.0 0.0 0.0 8.0 0.0 8.0 0.0 3.0 0.0 54.0	Int 0 0 0 0 0 0 0 0 0 0 0 0 0 0 0 0 0 0 0	Yds 0 0 0 0 0 0 0 0 0 0 0 0 0 0 0 0 0 0 0	Lg 0 0 0 0 0 0 0 0 0 0 0 0 0 0 0 0 0 0 0	TD 0 0 0 0 0 0 0 0 0 0 0 0 0 0 0 0 0 0 0	PD 0 2 1 0 0 0 0 0 0 0 1 0 0 0 1 0 0 1 0 6	FF 0 0 0 1 0 0 0 0 1 0 0 0 0 1 0 0 0 0 0 2	FR 0 0 0 0 0 0 0 0 0 0 0 0 0 0 0 0 0 0 0	Yds 0 0 0 0 0 0 0 0 0 0 0 0 0 0 0 0 0 0 0
2014 St. L Game Min 9/7 at TB 9/14 Dal 9/21 Phi10/5 SF 10/13 Sea 10/19 at SC 10/26 at SF 11/2 at Ari 11/9 Den 11/16 at SD 11/23 Oak 11/30 at Was 12/7 Ari 12/11 NYG 12/21 at Sea 12/28 Totals		Ram P/S 1/0 1/0 1/0 1/1 1/1 1/1 1/1 1/1 1/1 1/1	ST 6644763132755607 72	S 5532563122432204	A 1 1 1 2 2 0 0 0 1 0 3 2 3 4 0 3 23	Sk 0.0 1.0 0.0 0.0 1.0 0.0 1.0 1.0 1.0 1.0	Yds 0.0 4.0 0.0 0.0 5.0 0.0 9.0 0.0 12.0 5.0 8.0 8.0 8.0 8.0 0.0 1.0 60.0	Int 0 0 0 0 0 0 0 0 0 0 0 0 0 0 0 0 0 0 0	Yds 0 0 0 0 0 0 0 0 0 0 0 0 0 0 0 0 0 0 0	Lg 0 0 0 0 0 0 0 0 0 0 0 0 0 0 0 0 0 0 0	TD 0 0 0 0 0 0 0 0 0 0 0 0 0 0 0 0 0 0 0	PD 0 0 0 0 0 0 0 0 0 0 0 0 0 0 0 0 0 0 0	FF 0 0 0 0 0 0 0 0 0 0 0 0 0 0 0 0 0 0	FR 0 0 0 0 0 0 0 0 0 0 0 0 0 0 0 0 0 0 0	Yds 0 0 0 0 0 0 0 0 0 0 0 0 0 0 0 0 0 0 0

91 DOMINIQUE EASLEY

Defensive Tackle // Florida // Staten Island, N.Y.

Ht./Wt.: 6-2/263 NFL Exp.: 4th (3rd Rams) GP/GS: 38/3, (Playoffs): (0/0) Birth Date: 4/28/1992 Acquired: FA-2016

TRANSACTIONS: Signed with the Los Angeles Rams (5/18/16)... released by the Patriots (4/13/16)...drafted by the New England Patriots in the first round (29th overall) of the 2014 NFL Draft.

PRO: Fourth-year pro has played in 38 games with three starts... racked up 75 career tackles (40 solo), including 6.5 sacks...forced five fumbles in his first three years.

2017 SEASON: Placed on reserve/injured (8/3/17).

2016 SEASON: Played in all 16 games...set career-highs in games played (16), tackles (50) and sacks (2.5)...at San Francisco (9/12): Made his Rams debut in the club's season opener...recorded four total tackles...forced RB Sean Draughn to fumble...at Arizona (10/2): Registered two tackles and recorded his second forced fumble of the season...vs. Buffalo (10/9): Recorded a season-high five tackles (two solo)...split a sack with DT Aaron Donald for his first of the season...vs. Carolina (11/6): Compiled a career-high six tackles (three solo)...also added three quarterback pressures on the day...vs. Miami (11/20): Notched 2.0 sacks, marked his first career multi-sack game...added three tackles (two solo), in addition to one quarterback pressure and one quarterback hit...vs. San Francisco (12/24): Notched five tackles (four solo)...recorded one sack for a loss of five yards... added two quarterback pressures and one quarterback hit.

2015 SEASON: Played in 11 games with one start...tallied 2.0 sacks and 15 tackles (nine solo) before being placed on injured/ reserve following the 12/13 game at Houston...**vs. Buffalo** (11/23): Recorded two tackles, one solo and teamed up with Rob Ninkovich to sack Tyrod Taylor for a 1-yard loss on third down...**at Houston (12/13):** Recorded one solo tackle...split a sack on QB Brian Hoyer for an 8-yard loss on third down during the first drive of the game, forcing a Texans punt.

2014 SEASON: Played in 11 games with two starts...placed on reserve/injured (12/17)...registered 1.0 sacks and 10 tackles (seven solo)...**vs. Chicago (10/26):** Started at defensive end and sacked QB Jay Cutler for a four-yard loss...**vs. Cincinnati (10/5):** Made first NFL start at defensive end in the win, finished with one tackle.

COLLEGE: Started 26-of-32 games over his four year career and finished with 81 tackles, 5.5 sacks, 18 tackles for loss, one fumble recovery and one pass defensed.

PERSONAL: Received EA Sports All-American honors after leading Curtis High to the 2009 Public Schools Athletic League Championship...named Most Valuable Player at the 2010 Under Armour All-American Game...has two sons, Dominique Easley 2 and Arii Earl Easley...majored in general studies...took flying lessons in 2017 while on injured reserve.

DOMINIQUE EASLEY NFL STATISTICS

				RE	EGULA	R SEAS	SON							
	Tack	les					Inter	ception	S			Fur	nbles	
Year Team	G/S	Total	Solo	Asst.	Sacks	Yards	Int.	Yards	Long	TD	PD	FF	FR	Yards
2014 New England Patriots	11/1	15	9	6	1.0	4.0	1	0	0	0	1	1	0	0
2015 New England Patriots	11/2	10	7	3	2.0	13.5	0	0	0	0	0	2	1	0
2016 Los Angeles Rams	16/0	50	24	26	3.5	21.5	0	0	0	0	1	2	0	0
2017 Los Angeles Rams	0/0				Inju	red Res	erve							
Totals	38/3	75	40	35	6.5	39.0	1	0	0	0	2	5	1	0





2016 Los	Ange	les l	Ran	าร											
Game	W/Ľ	P/S	Т	s	Α	Sk	Yds	Int	Yds	Lg	TD	PD	FF		Yds
at SF 9/12	L	1/0	4	0	4	0.0	0.0	0	0	0	0	1	0	0	0
Sea 9/18	W	1/0	3	3	0	0.0	0.0	0	0	0	0	0	0	0	0
at TB 9/25	W	1/0	2	0	2	0.0	0.0	0	0	0	0	0	0	0	0
at Ari 10/2	W	1/0	2	1	1	0.0	0.0	0	0	0	0	0	1	0	0
Buf 10/9	L	1/0	5	2	3	0.5	3.5	0	0	0	0	0	0	0	0
at Det 10/16	L	1/0	4	1	3	0.0	0.0	0	0	0	0	0	0	0	0
NYG 10/23	L	1/0	2	0	2	0.0	0.0	0	0	0	0	0	0	0	0
Car 11/6	L	1/0	6	3	3	0.0	0.0	0	0	0	0	0	0	0	0
at NYJ 11/13	Ŵ	1/0	3	1	2	0.0	0.0	0	0	0	0	1	0	0	0
Mia 11/20	L	1/0	3	2	1	2.0	13.0	0	0	0	0	0	0	0	0
at NO 11/27	L	1/0	3	2	1	0.0	0.0	0	0	0	0	0	0	0	0
at NE 12/4	Ļ	1/0	0	0	0	0.0	0.0	0	0	0	0	0	0	0	0
Atl 12/11	Ļ	1/0	3	3	0	0.0	0.0	0	0	0	0	0	0	0	0
at Sea 12/15	L	1/0	3	1	2	0.0	0.0	0	0	0	0	0	0	0	0
SF 12/24	Ļ	1/0	5	4	1	1.0	5.0	0	0	0	0	0	0	0	0
<u>Ari 1/1/17</u>		1/0	2	1	1	0.0	0.0	0	0	0	0	0	0 2	0	0
Totals	4-12	16/0	50	24	26	3.5	21.5	U	U	U	U	1	4	U	°
						3.5	21.5	U	U	U	U	1	2	U	v
2014 New	Engl	and	Pat	riot	s			-	•		Ū	•	-	•	Ū
2014 New Game	Engl W/L	and P/S	Pat			Sk	Yds	Int	Yds	Lg	TD	PD	FF	FR	Yds
2014 New	Engl	and	Pat	riot S	s A			-	•		Ū	•	-	•	Ū
2014 New Game at Mia 9/7 at Min 9/14	Engl W/L	and P/S 1/0	Pat T	triot S	S A 0	Sk 0.0	Yds 0.0	Int 0	Yds 0	Lg 0	TD 0	Р D 0	- FF 0	FR 0 0	Yds 0
2014 New Game at Mia 9/7	Engl W/L L W	and P/S 1/0 1/0	Pat T 1	triot S 1	S 0 0	Sk 0.0 0.0	Yds 0.0 0.0	Int 0 1	Yds 0 0	Lg 0 0	TD 0 0	PD 0 1	FF 0 0	FR 0	Yds 0 0
2014 New Game at Mia 9/7 at Min 9/14 Oak 9/21	Engl W/L L W W	and P/S 1/0 1/0 1/0	Pat T 1 0	1 1 0	S 0 0 0	Sk 0.0 0.0 0.0	Yds 0.0 0.0 0.0	Int 0 1 0	Yds 0 0 0	Lg 0 0	TD 0 0 0	PD 0 1 0	FF 0 0 0	FR 0 0 0	Yds 0 0
2014 New Game at Mia 9/7 at Min 9/14 Oak 9/21 at KC 9/29	Engl W/L W W L	and P/S 1/0 1/0 1/0 1/0	Pat T 1 0 2	triot 5 1 1 0 2	S 0 0 0	Sk 0.0 0.0 0.0 0.0	Yds 0.0 0.0 0.0 0.0	Int 0 1 0 0	Yds 0 0 0 0	Lg 0 0 0	TD 0 0 0 0	PD 0 1 0	FF 0 0 0 0	FR 0 0 0 0	Yds 0 0 0 0
2014 New Game at Mia 9/7 at Min 9/14 Oak 9/21 at KC 9/29 Cin 10/5	Engl W/L W W U W	and P/S 1/0 1/0 1/0 1/0 1/0 1/1	Pat T 1 0 2	triot 5 1 1 0 2 0	S 0 0 0 0 1	Sk 0.0 0.0 0.0 0.0 0.0	Yds 0.0 0.0 0.0 0.0 0.0	Int 0 1 0 0 0	Yds 0 0 0 0	Lg 0 0 0 0	TD 0 0 0 0 0	PD 0 1 0 0	FF 0 0 0 0 0 0	FR 0 0 0 0 0	Yds 0 0 0 0 0
2014 New Game at Mia 9/7 at Min 9/14 Oak 9/21 at KC 9/29 Cin 10/5 NYJ 10/16	Engl W/L W W W L W W W	and P/S 1/0 1/0 1/0 1/0 1/1 0/0	Pat T 1 0 2 1 0	triot 5 1 0 2 0 0	S 0 0 0 1 0	Sk 0.0 0.0 0.0 0.0 0.0 0.0	Yds 0.0 0.0 0.0 0.0 0.0 0.0	Int 0 1 0 0 0	Yds 0 0 0 0 0 0	Lg 0 0 0 0 0	TD 0 0 0 0 0 0	PD 0 1 0 0 0	FF 0 0 0 0 0 0 0 0 0	FR 0 0 0 0 0 0	Yds 0 0 0 0 0 0
2014 New Game at Mia 9/7 at Min 9/14 Oak 9/21 at KC 9/29 Cin 10/5 NYJ 10/16 Chi 10/26	Engl W/L W W W L W W W W W W	and P/S 1/0 1/0 1/0 1/0 1/1 0/0 1/1	Pat T 1 0 2 1 0 3	triot 5 1 0 2 0 0 1	S 0 0 0 1 0 2	Sk 0.0 0.0 0.0 0.0 0.0 0.0 1.0	Yds 0.0 0.0 0.0 0.0 0.0 0.0 4.0	Int 0 1 0 0 0 0 0	Yds 0 0 0 0 0 0 0	Lg 0 0 0 0 0 0	TD 0 0 0 0 0 0 0	PD 0 1 0 0 0 0	FF 0 0 0 0 0 0 0 0 0 0 0 0 0 0 0 0 0 0	FR 0 0 0 0 0 0 0 0 0 0 0 0 0 0 0 0 0 0 0	Yds 0 0 0 0 0 0 0
2014 New Game at Mia 9/7 at Min 9/14 Oak 9/21 at KC 9/29 Cin 10/5 NYJ 10/16 Chi 10/26 Den 11/2	Engl W/L W W L W W W W W W W W W W	and P/S 1/0 1/0 1/0 1/0 1/1 0/0 1/1 1/0	Pat T 1 0 2 1 0 3 1	triot 5 1 1 0 2 0 0 1 1	S A 0 0 0 0 1 0 2 0	Sk 0.0 0.0 0.0 0.0 0.0 1.0 0.0	Yds 0.0 0.0 0.0 0.0 0.0 4.0 0.0	Int 0 1 0 0 0 0 0 0	Yds 0 0 0 0 0 0 0 0 0	Lg 0 0 0 0 0 0 0 0	TD 0 0 0 0 0 0 0 0 0	PD 0 1 0 0 0 0 0	FF 00000000000000000000000000000000000	FR 0 0 0 0 0 0 0 0 0 0 0 0 0 0 0 0 0 0 0	Yds 0 0 0 0 0 0 0 0
2014 New Game at Mia 9/7 at Min 9/14 Oak 9/21 at KC 9/29 Cin 10/5 NYJ 10/16 Chi 10/26 Den 11/2 at Ind 11/16	Engl WL W W U W W W W W W W W W W W W W W	and P/S 1/0 1/0 1/0 1/0 1/1 1/1 1/0 1/1 1/0	Pat T 1 0 2 1 0 3 1 1	riot S 1 1 0 2 0 0 1 1 1	S A 0 0 0 0 1 0 2 0 0	Sk 0.0 0.0 0.0 0.0 0.0 1.0 0.0 0.0	Yds 0.0 0.0 0.0 0.0 0.0 0.0 4.0 0.0	Int 0 1 0 0 0 0 0 0 0 0	Yds 0 0 0 0 0 0 0 0 0 0 0	Lg 0 0 0 0 0 0 0 0 0	TD 0 0 0 0 0 0 0 0 0 0	PD 0 1 0 0 0 0 0 0 0	FF 00000000000000000000000000000000000	FR 0 0 0 0 0 0 0 0 0 0 0 0 0 0 0 0 0 0 0	Yds 0 0 0 0 0 0 0 0 0 0
2014 New Game at Mia 9/7 at Min 9/14 Oak 9/21 at KC 9/29 Cin 10/5 NYJ 10/16 Chi 10/26 Den 11/2 at Ind 11/16 Det 11/23	Engl W/L L W L W W V W W W W W W W W W W W	and P/S 1/0 1/0 1/0 1/1 1/1 0/0 1/1 1/0 1/0 1/0	Pat T 1 0 2 1 0 3 1 1 0	riot S 1 1 0 2 0 0 1 1 1 0	S A 0 0 0 0 1 0 2 0 0 0 0 0 0 0 0 0 0 0 0 0	Sk 0.0 0.0 0.0 0.0 0.0 1.0 0.0 0.0 0.0	Yds 0.0 0.0 0.0 0.0 0.0 4.0 0.0 0.0 0.0 0.0	Int 0 1 0 0 0 0 0 0 0 0 0	Yds 0 0 0 0 0 0 0 0 0 0 0 0 0	Lg 0 0 0 0 0 0 0 0 0 0	TD 0 0 0 0 0 0 0 0 0 0 0 0 0 0 0	PD 0 1 0 0 0 0 0 0 0 0 0	FF 00000000000000000000000000000000000	FR 0 0 0 0 0 0 0 0 0 0 0 0 0 0 0 0 0 0 0	Yds 0 0 0 0 0 0 0 0 0 0 0 0
2014 New Game at Mia 9/7 at Min 9/14 Oak 9/21 at KC 9/29 Cin 10/5 NYJ 10/16 Chi 10/26 Den 11/2 at IGH 11/16 Det 11/23 at GB 11/30	Engl WL L W W L W W W W W L W W W W W W W	and P/S 1/0 1/0 1/0 1/0 1/1 1/0 1/1 1/0 1/0 1/0	Pat T 1 1 0 2 1 0 3 1 1 0 0 0	triot 5 1 1 0 2 0 0 1 1 0 0 0 0 0 0 0 0 0 0 0 0 0	S A 0 0 0 0 1 0 2 0 0 0 0 0 0 0 0 0 0 0 0 0	Sk 0.0 0.0 0.0 0.0 0.0 1.0 0.0 0.0 0.0 0.0	Yds 0.0 0.0 0.0 0.0 0.0 4.0 0.0 0.0 0.0 0.0	Int 0 1 0 0 0 0 0 0 0 0 0 0 0 0 0 0	Yds 0 0 0 0 0 0 0 0 0 0 0 0 0 0 0	Lg 0 0 0 0 0 0 0 0 0 0 0 0 0 0	TD 0 0 0 0 0 0 0 0 0 0 0 0 0 0	PD 0 1 0 0 0 0 0 0 0 0 0 0 0	FF 00000000000000000000000000000000000	FR 000000000000000000000000000000000000	Yds 0 0 0 0 0 0 0 0 0 0 0 0 0 0
2014 New Game at Mia 9/7 at Min 9/14 Oak 9/21 at KC 9/29 Cin 10/5 NYJ 10/16 Chi 10/26 Den 11/2 at Ind 11/16 Det 11/23 at GB 11/30 at SD12/7	Engl WL L W U L W W U W W W U L W W U L W	and P/S 1/0 1/0 1/0 1/0 1/1 1/0 1/1 1/0 1/0 1/0	Pat T 1 0 2 1 0 3 1 1 0 0 0	triot 5 1 1 0 2 0 0 1 1 0 0 0 0 0 0 0 0 0 0 0 0 0	S A 0 0 0 0 1 0 2 0 0 0 0 0 0 0 0 0 0 0 0 0	Sk 0.0 0.0 0.0 0.0 0.0 1.0 0.0 0.0 0.0 0.0	Yds 0.0 0.0 0.0 0.0 0.0 4.0 0.0 0.0 0.0 0.0	Int 0 1 0 0 0 0 0 0 0 0 0 0 0 0 0 0	Yds 0 0 0 0 0 0 0 0 0 0 0 0 0 0 0	Lg 0 0 0 0 0 0 0 0 0 0 0 0 0 0	TD 0 0 0 0 0 0 0 0 0 0 0 0 0 0 0 0 0 0 0	PD 0 1 0 0 0 0 0 0 0 0 0 0 0	FF 00000000000000000000000000000000000	FR 0 0 0 0 0 0 0 0 0 0 0 0 0 0 0 0 0 0 0	Yds 0 0 0 0 0 0 0 0 0 0 0 0 0 0

2015 New	Engla	and F	Patr	iots											
Game	W/L	P/S	Т	S	A	Sk	Yds	Int	Yds	Lg	TD	PD	FF	FR	Yds
Pit 9/10	W	1/1	0	0	0	0.0	0.0	0	0	Ő	0	0	0	0	0
at Buf 9/20	W	0/0	0	0	0	0.0	0.0	0	0	0	0	0	0	0	0
Jax 9/27	W	1/0	2	1	1	0.0	0.0	0	0	0	0	0	0	0	0
at Dal 10/11	W	1/0	2	2	0	0.0	0.0	0	0	0	0	0	0	0	0
at Ind 10/18	W	1/0	1	1	0	0.5	5.5	0	0	0	0	0	0	0	0
NYJ 10/25	W	1/0	1	1	0	0.0	0.0	0	0	0	0	0	0	0	0
Mia 10/29	W	1/0	3	1	2	0.0	0.0	0	0	0	0	0	0	0	0
Was 11/08	W	1/0	0	0	0	0.0	0.0	0	0	0	0	0	0	0	0
at NYG 11/15	W	1/0	1	1	0	0.0	0.0	0	0	0	0	0	0	0	0
Buf 11/23	W	1/0	2	1	1	0.5	0.0	0	0	0	0	0	0	0	0
at Den 11/29	L	1/0	1	1	0	0.0	0.0	0	0	0	0	0	0	0	0
Phi 12/6	L	0/0	0	0	0	0.0	0.0	0	0	0	0	0	0	0	0
at Hou 12/13	W	1/0	1	1	0	1.0	8.0	0	0	0	0	0	0	0	0
<u>Ten 12/20</u>	W						on res								
Totals	12-2	11/1	15	9	6	2.0	13.5	0	0	0	0	0	0	0	0

50 SAMSON EBUKAM

OLB // Eastern Washington // Portland, Ore.

Ht./Wt.: 6-3/245 NFL Exp.: 2nd (2nd Rams) GP/GS: 16/2, (Playoffs): (1/0) Birth Date: 5/9/1995 Acquired: D4B-2017 (No. 125)

TRANSACTIONS: Selected by the Rams in the fourth round (125th overall) of the 2017 NFL Draft (4/30/17).

PRO: Second-year pro, played in all 16 regular season and one postseason contest as a rookie...started two games...tallied 2.0 sacks and forced one fumble.

2017 SEASON: Played in all 16 games and made two starts... finished the regular season with 38 tackles (18 solo), 2.0 sacks and one forced fumble...finished the regular season tied for the team lead in special teams tackles with eight... vs. Indianapolis (9/10): Played on defense and special teams...notched four tackles (three solo) on defense...added one special teams tackle...at New York Giants (11/5): Saw action on defense and on special teams... collected three tackles (two solo) ... vs. Houston (11/12): Saw action on defense and special teams...earned his first career sack on Texans QB Tom Savage and caused him to fumble ... also had one solo tackle and one hit on the quarterback...vs. New Orleans (11/26): Saw action at outside linebacker...recorded two tackles (one solo), including one for loss...added 1.0 sack...at Arizona (12/3): Made his first career start at outside linebacker...notched a season-high seven tackles (three solo)...vs. Philadelphia (12/10): Saw action on defense and on special teams...tallied seven tackles (three solo)...vs. San Francisco (12/31): Started at outside linebacker...notched three tackles (two solo)...Wild Card vs. Atlanta (1/6/18): Saw action on defense and on special teams...registered one tackle.

COLLEGE: Played in 53 games, started 38..had 24.0 sacks in his career to rank sixth in school history...finished with 188 career tackles..one-of-six Eagle co-captains for the 2016 season... received second-team All-Big Sky honors in both 2014 and 2015, and first team accolades in 2016...was a second team Freshman All-America selection in 2013, in addition, to earning Big Sky All-Academic honors...his 38 career starts were the second-most among defensive players behind linebacker Miquiyah Zamora (45)...played in eight career playoff games and had 23 tackles with 4.5 sacks, an interception, a forced fumble and a fumble recovery...in his four seasons playing for Eastern, the Eagles won 41 games overall and were 28-4 in the Big Sky Conference.

PERSONAL: Graduated from David Douglas High School in 2013...was selected to the All-Mount Hood Conference first team as a defensive lineman and honorable mention as a tight end... was a two-way starter for the Scots and also played fullback, as a senior in 2012...also competed in basketball and track and field... placed second as a senior in both the javelin (school-record 205-6) and the shot put (personal-best 55-2 1/2) at the State 6A Track Championships...was third at state in the javelin as a sophomore.

SAMSON EBUKAM NFL STATISTICS

		Tack	les		RI	EGULA	R SEAS		ception	s			Fur	nbles	
Year	Team	G/S	Total	Solo	Asst.	Sacks	Yards	Int.	Yards		TD	PD	FF	FR	Yards
2017	Los Angeles Rams	16/2	38	18	20	2.0	21.0	0	0	0	0	0	1	0	0
Totals		16/2	38	18	20	2.0	21.0	0	0	0	0	0	1	0	0
					F	POSTSE	ASON								
		Tack	les					Inter	ception	S			Fur	nbles	
Year	Team	G/S	Total	Solo	Asst.	Sacks	Yards	Int.	Yards	Long	TD	PD	FF	FR	Yards
2017	Los Angeles Rams	1/0	1	1	0	0.0	0.0	0	0	0	0	0	0	0	0
Totals	-	1/0	1	1	0	0.0	0.0	0	0	0	0	0	0	0	0

Additional Career Statistics: Special Teams Tackles: 2017 (8).

SAMSON EBUKAM GAME-BY-GAME

2017 Los	Ange	les F	Ram	IS											
Game	W/L	P/S	Т	S	Α	Sk	Yds	Int	Yds	Lg	TD	PD	FF	FR	Yds
Ind 9/10	W	1/0	4	1	3	0.0	0.0	0	0	Õ	0	0	0	0	0
Was 9/17	L	1/0	1	1	0	0.0	0.0	0	0	0	0	0	0	0	0
at SF 9/21	W	1/0	3	0	3	0.0	0.0	0	0	0	0	0	0	0	0
at Dal 10/1	W	1/0	1	0	1	0.0	0.0	0	0	0	0	0	0	0	0
Sea 10/8	L	1/0	0	0	0	0.0	0.0	0	0	0	0	0	0	0	0
at Jax 10/15	W	1/0	2	2	0	0.0	0.0	0	0	0	0	0	0	0	0
Ari 10/22	W	1/0	1	0	1	0.0	0.0	0	0	0	0	0	0	0	0
at NYG 11/5	W	1/0	3	2	1	0.0	0.0	0	0	0	0	0	Q	0	0
Hou 11/12	W	1/0	1	1	0	1.0	10.0	0	0	0	0	0	1	0	0
at Min 11/19	L	1/0	2	2	0	0.0	0.0	0	0	0	0	0	0	0	0
NO 11/26	W	1/0	2	1	1	1.0	11.0	0	0	0	0	0	0	0	0
at Ari 12/2	W	1/0	7	3	4	0.0	0.0	0	0	0	0	0	0	0	0
Phi 12/10	L	1/0	7	3	4	0.0	0.0	0	0	0	0	0	0	0	0
at Sea 12/17	W	1/0	1	0	1	0.0	0.0	0	0	0	0	0	0	0	0
at Ten 12/24	Ŵ	1/0	0	0	0	0.0	0.0	0	0	0	0	0	0	0	0
<u>SF 12/31</u>		1/1	3	2	1	0.0	0.0	0		0	0	0	0	0	0
Totals	11-5	16/2	38	18	20	2.0	21.0	0	0	0	0	0	1	0	0
2017 Postsea	ason														
Atl 1/6/18	L	1/0	1	1	0	0.0	0.0	0	0	0	0	0	0	0	0
Totals	0-1	1/0	1	1	Ö	0.0	0.0	Ö	Ö	Ö	Ö	Ö	Ö	Ő	Ō



60 JAKE 60 ELDRENKAMP

Offensive Line // Washington // Medina, Wash.

Ht./Wt.: 6-5/305 NFL Exp.: 1st (2nd Rams) GP/GS: 0/0, (Playoffs): (0/0) Birth Date: 3/4/1994 Acquired: UDFA-2017

TRANSACTIONS: Signed a futures contract with the Rams (1/8/18)...released from the Rams Practice Squad (9/12/17)... signed to the Rams Practice Squad (9/3/17)...released by the Rams (9/2/17)...signed by the Rams as an undrafted rookie free agent (5/2/17).

2017 SEASON: Spent one week on the Rams practice squad.

COLLEGE: As a senior in 2016, played in 12-of-14 games, starting those 12 at left guard...named the team's lineman of the week after the Portland State victory...returned to his starting role at left guard for the final four games of the season, through the Pac-12 championship game after recovering from an injury...won the 101 Club Academic Award and the John P. Angel Lineman of the Year awards at the postseason awards banquet...named to the Academic All-Pac-12 first team for a second straight year...as

a junior in 2015, played in and started 11 of the UW's 13 games... started each of the Huskies' first two games at left guard...started the last nine games at left guard...as a sophomore in 2014, played in each of the Huskies' games, primarily on special teams...earned playing time as a reserve tackle, saw extensive action at Oregon... earned first-team Academic All-Pac-12...saw his first collegiate action in the Boise State game...also played extensively vs. Idaho State, California, Colorado and at Oregon State as a redshirt freshman in 2013...redshirted his true freshman season in 2012.

PERSONAL: A graduate of the Foster School of Business with a degree in finance, Eldrenkamp completed his undergraduate degree with a 3.71 cumulative grade point average, and graduated cum laude spring of 2016.

81 GERALD EVERETT

Tight End // South Alabama // Decatur, Ga.

Ht./Wt.: 6-3/240 NFL Exp.: 2nd (2nd Rams) GP/GS: 16/2, (Playoffs): (1/0) Birth Date: 6/25/1994 Acquired: D2-2017 (No. 44)

TRANSACTIONS: Selected by the Rams in the second round (44th overall) of the 2017 NFL Draft (4/29/17).

PRO: Second-year pro, has played in all 16 regular season games and one postseason contest for the Rams since being drafted in 2017...tallied 244 yards receiving on 16 receptions with two touchdowns...posted one rushing attempts for a 13-yard gain.

2017 SEASON: Appeared in all 16 games and made two starts... finished the regular season with 16 receptions for 244 yards and two touchdowns...his 69-yard reception in Week 2 was the longest by a rookie tight end since 1992...vs. Indianapolis (9/10): Started at tight end in his first NFL game...notched one reception for 39 yards...vs. Washington (9/17): Played on offense...hauled in a 69-yard reception from QB Jared Goff...marked the second longest reception by a tight end in the NFL this season (Atlanta's TE Austin Hooper registered an 88-yard reception in Week 1)... the reception is the longest by a rookie tight end in the NFL since Tampa Bay's Tyji Armstrong had an 81-yard reception vs. the L.A. Rams (12/6/92)...he added a 24-yard reception and finished the day leading the team in receiving yards with three catches for 95 yards...**at Jacksonville (10/16):** Saw action at tight end... scored his first career touchdown on a 4-yard reception fro QB Jared Goff...at New York Giants (11/5): Saw action at tight end ... reception a 44-yard reception...only rookie with two 40-plus yard receptions this season...Week 17 vs. San Francisco (12/31): Saw action at tight end...recorded three receptions for 16 yards... Wild Card vs. Atlanta (1/6/18): Saw action at tight end and reeled in a 4-yard reception.

COLLEGE: A semifinalist for the John Mackey Award presented to the top tight end in the nation following his senior season in 2016...named first-team all-Sun Belt Conference...also earned first-team all-Sun Belt honors from Phil Steele Publications... tied for the team lead with 49 receptions, and was second on the squad with 717 yards receiving and four touchdown catches... finished the year tied for third among tight ends in the country in

receiving yards per game and was tied for seventh in catches per contest...ended up sixth in the league in both categories as well... had a game-high 103 yards on five catches - including a 79-yard touchdown reception on the Jaguars' second play of the second half - to help the program to its first ever victory over a nationally-ranked opponent in a 42-24 defeat of No. 19 San Diego State... followed up with a single game-best 125 yards on five receptions against SBC co-champion Arkansas State to become first player in school history to have 100-plus yards receiving in consecutive outings...tied his career-best single game receptions total with eight catches for 95 yards, including the game-winning reception to help lead the Jaguars to a 21-20 win...marked the program's first-ever victory over a Southeastern Conference opponent... as a junior in 2015, earned first-team all-Sun Belt Conference and named to the league's All-Newcomer Team after leading the Jaguars in receptions (41), receiving yards (575), touchdown catches (eight) and total touchdowns scored (12)...ended the campaign ranked sixth nationally among tight ends in receiving yards per game and tied for 11th at the position in the country in catches per contest...tied the school record for touchdown catches in a season...scored a touchdown in seven straight games, the second-longest streak in program history and the longest since moving to the NCAA Football Bowl Subdivision... attended University of Alabama-Birmingham in 2014...in his only season at UAB, caught 17 passes for 292 yards and a score while playing in all 12 games with one start...posted career high eight receptions for 93 yards against Conference USA West Division champion Louisiana Tech...from 2012-13, attended Hutchinson (Kan.) Community College.

PERSONAL: Only played football his senior season at Columbia High...earned all-conference honors...was a three-year letterwinner in basketball and was also a member of the Eagle track and field team...full name is Gerald Rashard Everett...an interdisciplinary studies major.

GERALD EVERETT NFL STATISTICS

				REGUL		SON					
			Receivi	ng				Rushi	ing		
Year Team	G/S	No.	Yards	Avg.	Long	TD	Att.	Yards	Avg.	Long	TD
2017 Los Angeles Rams	16/2	16	244	15.3	69	2	1	13	13.0	13	0
Totals	16/2	16	244	15.3	69	2	1	13	13.0	13	0
				POST	SEASON						
			Receivi	ng				Rushi	ing		
Year Team	G/S	No.	Yards	Avg.	Long	TD	Att.	Yards	Avg.	Long	TD
2017 Los Angeles Rams	1/0	1	4	4.Ŏ	4	0	0	0	0.Ŭ	0	0
Totals	1/0	1	4	4.0	4	0	0	0	0.0	0	0

GERALD EVERETT GAME-BY-GAME



2017 Los Angeles Rams Receiving

2017 LOS A	ngeie	s Ra	ms									
	-		Rec	eiving					Rushi	ng		
Game	W/L	P/S	No.	Yards	Avg.	Long	TD	Att.	Yards	Ăvg.	Long	TD
Ind 9/10	W	1/1	1	39	39.0	39	0	0	0	0.Ū	0	0
Was 9/17	L	1/0	3	95	31.7	69	0	0	0	0.0	0	0
at SF 9/21	W	1/0	0	0	0.0	0	0	0	0	0.0	0	0
at Dal 10/1	W	1/0	1	8	8.0	8	0	0	0	0.0	0	0
Sea 10/8	L	1/0	1	8	8.0	8	0	0	0	0.0	0	0
at Jax 10/15	W	1/0	1	4	4.0	0	1	0	0	0.0	0	0
Ari 10/22	W	1/0	0	0	0.0	0	0	0	0	0.0	0	0
at NYG 11/5	W	1/0	1	44	44.0	44	0	1	13	13.0	13	0
Hou 11/12	W	1/1	0	0	0.0	0	0	0	0	0.0	0	0
at Min 11/19	L	1/0	1	8	8.0	8	0	0	0	0.0	0	0
NO 11/26	W	1/0	1	9	9.0	9	0	0	0	0.0	0	0
at Ari 12/2	W	1/0	2	7	3.5	6	1	0	0	0.0	0	0
Phi 12/10	L	1/0	1	6	6.0	6	0	0	0	0.0	0	0
at Sea 12/17	W	1/0	0	0	0.0	0	0	0	0	0.0	0	0
at Ten 12/24	W	1/0	0	0	0.0	0	0	0	0	0.0	0	0
SF 12/3	L	1/0	3	16	5.3	6	0	0	0	0.0	0	0
Totals	11-5	16/2	16	244	15.3	69	2	1	13	13.0	13	0
2017 Postseas	on											
<u>Atl 1/6/18</u>	L	1/0	1	4	4.0	4	0	0	0	0.0	0	0
Totals	0-1	1/0	1	4	4.0	4	0	0	0	0.0	0	0

SAM FICKEN

Kicker // Penn State // Valparaiso, Ind.

Ht./Wt.: 6-1/192 NFL Exp.: 1st (2nd Rams) GP/GS: 2/0, (Playoffs): (1/0) Birth Date: 12/14/1992 Acquired: FA-2017

TRANSACTIONS: Signed with the Rams (12/20/17)...released by the Kansas City Chiefs (9/2/17)...signed with Kansas City (8/9/17)...released by the Jaguars (8/29/16)...signed as an undrafted free agent by the Jacksonville Jaguars (7/25/16).

PRO: First-year player...has appeared in two regular season games and one postseason contest...connected on two-of-three regular season field goal attempts and two-of-two postseason field goal tries.

2017 SEASON: Played in two games in the regular season and one postseason contest...connected on two-of-three field goal attempts and four-of-five PATs...at Tennessee (12/24): Made his NFL debut...connected on three-of-four PATs...vs. San Francisco (12/31): Connected on two-of-two field goals and oneof-one PAT...Wild Card vs. Atlanta (1/6/18): Connected on two field goals and one PAT.

COLLEGE: Finished his career at Penn State 54-for-72 on field goals and 109-for-112 on extra point conversions, totalling 271 total points...ranks second in school history in field goals made (54)...set the single-season record for field goals made with 24 in 2014...as a senior, was selected as a co-captain and was a semifinalist for the Lou Graza Collegiate Placekicker Award...was a two-time Big Ten Special Teams Player of the Week...finished the season 24-for-29 on field goals and a perfect 28-for-28 on

GP

GP

Year

<u>2017</u> Totals

Year

2017

Year

2017

Totals

Team

Team

Team

os Angeles Rams

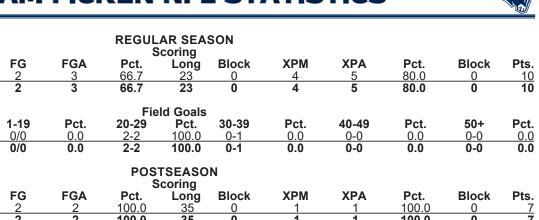
<u>os Angeles Rams.</u>

os Angeles Rams 2_____ 2

extra points...led the team in scoring for the third consecutive season...three-time Academic All-Big Ten honoree...as junior in 2013, led the Nittany Lions in scoring for the second straight season...connected on 15-of-23 field goals and 41-of-42 extra points for a total of 86 points...named honorable-mention All-Big Ten...connected on his final 15 attempts of the season, setting a school record for consecutive field goals made ... hit the longest field goal by a Penn State player at home when he connected on a 54-varder against Kent State (9/21/13)...as a sophomore in 2012, finished the season 14-for-21 on field goals and 39-for-41 on extra points...finished the season ranked second in the Big Ten in kick scoring (8.1 ppg) and third in field goals (14)...finished the season with a 37-yard game winner on Senior Day in overtime against Wisconsin (11/24/12)...as a freshman in 2011, saw action in three games...first career make was a 43-yarder on his second career attempt against Eastern Michigan (9/24/17)...was one-of-four true freshman to see game action that season.

PERSONAL: Attended Valparaiso High School and was named first-team Associated Press Class 5A all-state...made 13 field goals as a senior and set a Valparaiso school-record connecting on a 52-yard attempt...son of Jim and Nancy Ficken...has a brother, Drew...cousins with Robbie Hummel who was a member of the Purdue basketball team from 2007-2012 and then played for the Minnesota Timberwolves from 2013-15.

SAM FICKEN NFL STATISTICS



TOLAIS	1	2	2	100.0	35	U	1		100.0	U	1
				Fio	ld Goals						
V	T	4.40	Det				Det	40.40	D-4	FO .	Det
Year	Team	1-19	Pct.	20-29	Pct.	30-39	Pct.	40-49	Pct.	50+	Pct.
2017	Los Angeles Rams	0/0	0.0	0-2	0.0	2-2	100.0	0-0	0.0	0-0	0.0
Totals	•	0/0	0.0	0-2	0.0	2-2	100.0	0-0	0.0	0-0	0.0

SAM FICKEN GAME-BY-GAME



2017 Los Angeles Rams Game at Ten 12/24 SF 12/31	W/L W L	Pts 3 7	XP/XPA 3-4 1-1	FG/FGA 0-1 2-2	1-19 0-0 0-0	20-29 0-0 2-2	30-39 0-1 0-0	40-49 0-0 0-0	50+ 0-0 0-0	Kick-By-Kick 36RU 23, 21
Totals	1-1	10	4-5	2-3	0-0	2-2	0-1	0-0	0-0	
2017 Postseason Atl 1/6/18	L	7	1-1	2-2	0-0	0-0	2-2	0-0	0-0	35, 32
Totals	0-1	7	1-1	2-2	0-0	0-0	2-2	0-0	0-0	



Defensive End // CSU Pueblo // Colorado Springs, Colo.

Ht./Wt.: 6-3/275 NFL Exp.: 3rd (3rd Rams) GP/GS: 20/1, (Playoffs): (1/0) Birth Date: 9/12/1994 Acquired: UDFA-2016

TRANSACTIONS: Signed to the club's active roster from the practice squad (12/15/16)...added to the Rams practice squad (10/13/16)...released (10/11/16)...added to the team's active roster from the practice squad (10/8/16)...signed to the practice squad (9/5/16)...released (9/3/16)...signed with the Los Angeles Rams as an undrafted free agent (5/6/16).

PRO: Third-year pro joined the team as an undrafted free agent following the 2016 NFL Draft...played in 20 career regular season games with one start...amassed 2.5 career sacks.

2017 SEASON: Played in all 16 regular season games with one start and saw actiong in one playoff game...finished the regular season with 24 tackles (15 solo), 2.5 sacks, two tackles for loss and one forced fumble...vs. Indianapolis (9/10): Played on defense and special teams...made two solo tackles, including one for loss...tackled Colts QB Jacoby Brissett in the end zone for a safety...vs. Washington (9/17): Saw action on defense and special teams...split his first career sack with OLB Robert Quinn on Redskins QB Kirk Cousins...also recorded one assisted tackle...at San Francisco (9/21): Saw action on defense and special teams...notched one solo tackle for a loss, one sack and one quarterback hit...at Jacksonville (10/16): Saw action on defense and special teams...recorded three tackles (two solo)... also had 1.0 sack, one quarterback hit and one forced fumble... vs. San Francisco (12/31): Saw action on defense and on special teams...recorded three solo)...Wild Card vs. Atlanta (1/6/18): Saw action at defensive end...tallied four tackles (three solo) and two quarterback hits.

2016 SEASON: Played in four games as a rookie after spending 13 of the first 14 weeks of the season on the club's practice squad...compiled six tackles (four solo) in addition to one forced fumble and one fumble recovery...**vs. San Francisco (12/24):** Notched a career-high three tackles (two solo)...also had one forced fumble and one fumble recovery...**vs. Arizona (1/1):** Tallied two tackles (one solo).

COLLEGE: Owns the Colorado State-Pueblo record for sacks in a season (17.0) and career (36.0)...totaled 164 career tackles (82 solo), 49.5 tackles for loss, four fumble recoveries, two forced fumbles and 11 break-ups...as a senior in 2015, named a finalist for the Cliff Harris Small College Defensive Player of the Year...honored as the runner-up for the Gene Upshaw Division II Lineman of the Year Award...First Team All-American (Coaches Association)...finished first in the nation in sacks per game with 1.42, while the 128 sack yards was first nationally...finished the season with 52 tackles (32 solo), forced and recovered a fumble and added one pass break-up...member of a Pack defense that finished third nationally in interceptions (24), third in scoring defense (308.8), 18th in tackles for loss (8.2) and 19th in sacks per game (3.0)...as a junior in 2013, appeared in 15 games at defensive end for the Pack...recorded 57 total tackles, 27 solo... second on the team with 12.5 sacks...his 18.5 tackles for loss was also second on the squad...as a sophomore in 2013, started in all 12 games...had 45 tackles for an average of 8.5 yards a loss, and 6.0 sacks for 41 yards...as a freshman in 2012, finished the season with 10 tackles.

PERSONAL: Attended Fountain-Fort Carson High School... named a first-team All-Conference selection during his senior year...also an honorable mention All-Conference selection, a first-team All-City selection and an All-State Game selection ...during his senior year, made 112 tackles, 8.0 sacks, five fumble recoveries and two forced fumbles...named the team's defensive MVP and top defensive lineman...also competed in wrestling and lacrosse...son of Joe and Helen Fox and Cathy Antoniou...has four younger siblings, Madi, Marlee, Jack Fox and Theodore Antoniou...Uncles, Oscar and Isaac Wood, competed in wrestling...majored in exercise science.

MORGAN FOX NFL STATISTICS

			Tackle		REC	GULAR	SEASC	ON	Inform	ontions			Eur	nbles	
Veer	Teem	CIE			Acat	Saaka	Varda	Int		eptions		PD	FF		Yards
Year	Team	G/S	Total	Solo	Asst.	Sacks		Int.	rarus	Long	TD	PD	ГГ	FR	rarus
2016	Los Angeles Rams	4/0	6	4	2	0.0	0.0	0	0	0	0	0	1	1	0
2017	Los Angeles Rams	16/1	24	15	9	2.5	13.5	0	0	0	0	0	1	1	0
Totals	<u> </u>	20/1	30	19	11	2.5	13.5	0	0	0	0	0	2	2	0
					P	OSTSE	ASON								
			Tackle	es				Inter	ception	s			Fur	nbles	
Year	Team	G/S	Total	Solo	Asst.	Sacks	Yards	Int.	Yards	Long	TD	PD	FF	FR	Yards
2017	Los Angeles Rams	1/0	4	3	1	0.5	1.5	0	0	0	0	0	0	0	0
Totals		1/0	4	3	1	0.5	1.5	0	0	0	0	0	0	0	0

Additional Career Statistics: Recorded his first NFL score when he tackled Colts QB J. Brissett in the end zone (9/10/17).

MORGAN FOX GAME-BY-GAME



2017 Los	Ange W/L	les l P/S	Ran	ns S	Α	Sk	Yds	Int	Yds	Lg	TD	PD	FF	FR	Yds
Ind 9/10	Ŵ	1/0	2	2	0	0.0	0.0	0	0	0	0	0	0	0	0
Was 9/17	Ë	1/0	1	ō	ĭ	0.5	5.5	ŏ	ŏ	ŏ	õ	ŏ	ŏ	ŏ	ŏ
at SF 9/21	W	1/0	1	1	0	1.0	5.0	0	0	0	Ó	0	Ó	0	0
at Dal 10/1	W	1/0	2	1	1	0.0	0.0	0	0	0	Ó	0	Ó	0	0
Sea 10/8	L	1/0	2	2	0	0.0	0.0	0	0	0	0	0	0	0	0
at Jax 10/15	W	1/0	3	2	3	1.0	3.0	0	0	0	0	0	1	0	0
Ari 10/22	W	1/0	0	0	0	0.0	0.0	0	0	0	0	0	0	0	0
at NYG 11/5	W	1/0	2	0	2	0.0	0.0	0	0	0	0	0	0	0	0
Hou 11/12	W	1/0	1	1	0	0.0	0.0	0	0	0	0	0	0	0	0
at Min 11/19	L	1/0	1	1	0	0.0	0.0	0	0	0	0	0	0	0	0
NO 11/26	W	1/0	0	0	0	0.0	0.0	0	0	0	0	0	0	0	0
at Ari 12/2	W	1/0	3	2	1	0.0	0.0	0	0	0	0	0	0	0	0
Phi 12/10	L	1/0	0	0	0	0.0	0.0	0	0	0	0	0	0	0	0
at Sea 12/17	W	1/0	2	0	2	0.0	0.0	0	0	0	0	0	0	1	0
at Ten 12/24	W	1/0	0	0	0	0.0	0.0	0	0	0	0	0	0	0	0
<u>SF 12/31</u>	L	1/1	4	3	1	0.0	0.0	0	0	0	0	0	0	0	0
Totals	11-5	16/1	24	15	9	2.5	13.5	0	0	0	0	0	1	1	0
2017 Postse	ason														
Atl 1/6/18	L	1/0	5	4	1	0.5	1.5	0	0	0	0	0	0	0	0
Totals	0-1	1/0	5	4	1	0.5	1.5	0	0	0	0	0	0	0	0

	2016 Los A	Angel	es R	am	s											
	Game	W/L	P/S	Т	S	Α	Sk	Yds	Int	Yds	Lg	TD	PD	FF	FR	Yds
	at SF 9/12	L						actice								
	Sea 9/18	W						actice								
	at TB 9/25	W						actice								
	at Ari 10/2	W					Pr	actice	: Squ	ad						
	Buf 10/9	L	1/0	0	0	0	0.0	0	0	0	0	0	0	0	0	0
	at Det 10/16	L						actice								
	NYG 10/23	L						actice								
	Car 11/6	L						actice								
	at NYJ 11/13	W						actice								
	Mia 11/20	L						actice								
	at NO 11/27	L						actice								
	at NE 12/4	L						actice								
	Atl 12/11	L						actice		ad						-
	at Sea 12/15	L	1/0	1	1	0	0.0	0	0	0	0	0	0	0	0	0
	SF 12/24	L	1/0	3	2	1	0.0	0	0	0	0	0	0	1	1	0
	<u>Ari 1/1/17</u>	<u> </u>	1/0	2	_1_	1	0.0	0	0	0	0	0	0	0	0	0
	Totals	4-12	4/0	6	4	2	0.0	0	0	0	0	0	0	1	1	0

16 JARED GOFF

Quarterback // California // Novato, Calif.

Ht./Wt.: 6-4/222 NFL Exp.: 3rd (3rd Rams) GP/GS: 22/22, (Playoffs): (1/1) Birth Date: 10/14/1994 Acquired: D1-2016 (No. 1)

TRANSACTIONS: Selected by Los Angeles in the first round (1st overall) of the 2016 NFL Draft (4/28/16).

PRO: Third-year professional, originally drafted No. 1 overall in 2016...started all 22 regular season games and one playoff contest played in first two NFL seasons...amassed 4,893 career yards passing with 33 touchdowns...named to first Pro Bowl following 2017 season.

2017 SEASON: Started all 15 games played...finished the regular season 296-for-477, 3,804 passing yards, 28 touchdowns, seven interceptions and a passer rating of 100.5...earned NFC Offensive Player of the Week honors for his Week 9 performance...named a Pro Bowl first alternate...led team that ranked in the top five in the NFL in points per game (1), passing percent had intercepted (2), passing net yards per play (4) and yards per play (5)...his 3,804 passing yards are the ninth-most by a Rams quarterback in a single season in franchise history...on the road, Goff completed 148 passes for 1,848 yards, 18 touchdowns, and two interceptions for 109.8 passer rating...his 28 passing touchdowns passed Roman Gabriel (25) for the sixth-most passing touchdowns in a season in franchise history...vs. Indianapolis (9/10): Completed 21-of-29 passes for 306 yards and a touchdown, for a 117.9 passer rating, while picking up his first career win as a starter...at San Francisco (9/21): Completed 22-of-28 passes for 292 yards, three touchdowns and no interceptions for a 145.8 passer rating... established a personal best in completion percentage (78.6)... vs. Arizona (10/22): Completed 22-of-37 passes for 235 yards, two touchdowns (one rushing)...at New York Giants (11/5): Completed 14-of-22 passes for 311 yards and four touchdowns for a career-high passer rating of 146.8...the ninth highest passer rating in franchise history...vs. Houston (11/12): Completed 25of-37 passes for a personal best 355 yards...no interceptions and a 125.4 passer rating...recorded a career-long 94-yard touchdown pass to WR Robert Woods...vs. New Orleans (11/26): Completed 28-of-43 passes for his second highest career record of 354 yards, two touchdowns, and a 96.5 passer rating...at Arizona (12/3): Completed 21-of-31 passes for 220 yards and two touchdowns for a 96.2 passer rating...eclipsed 3,000 passing yards and 20 touchdowns this season, the last Rams quarterback to post those numbers was Sam Bradford (3,702 yards and 21 TDs in 2012) ... his 12 passing touchdowns on the road this season is the sixth most by a Rams quarterback in a single season...at Tennessee (12/24): Completed 22-of-28 passes for 301 yards and four touchdowns for a 118.4 passer rating... passed former QB Sam Bradford (3,512) for the 10th-highest and ninth-highest (3,702) single-season passing yard output in franchise history...Wild Card vs. Atlanta (1/6/18): Completed 24-of-45 passes for 259 yards, no interceptions and one touchdown for a 77.9 passer rating.

2016 SEASON: Started the last seven games of the season... completed 112-of-205 passes for 1,089 yards and six touchdowns (one rushing)...vs. Miami (11/20): Made his NFL debut...completed 17-of-31 passes for 134 yards without an interception...carried the ball four times for 11 yards...at New Orleans (11/27): Completed 20-of-32- passes for 214 yards and three touchdowns...first

career NFL touchdown came on a 24-yard completion to wide receiver Tavon Austin... finished with a passer rating of 100.3...vs. Atlanta (12/11): Tallied 235 passing yards on 24-of-41 completions...scored his first rushing touchdown of his career on a two-yard scamper.



COLLEGE: Started all 37 games possible

during his three seasons at Cal and is the only guarterback in school history to have ever started his first game as a true freshman...holds 26 Cal records including career marks for passing yards (12,220), passing yards per game (329.7), touchdown passes (96), completions (977), passing attempts (1,569), total offense (12,086) and total plays (1,739)...second on the school's all-time list for passing efficiency (143.95) behind only Aaron Rodgers...broke Pac-12 career records with an average of 326.6 yards of total offense per game as well as three seasons of gaining 3,000 or more total yards...ranks third all-time in Pac-12 history and 26th nationally in passing yards as well as fourth in the Pac-12 and 27th nationally in passing touchdowns..set a pair of Pac-12 single-season records in his final campaign as a 2015 junior when he passed for 4,719 yards and 43 touchdowns and he was also the first Cal quarterback to earn first-team All-Pac-12 honors since Rodgers in 2004...two-time team captain as voted by his teammates in his final two campaigns as a junior and 2014 sophomore...one of six players in Pac-12 history to throw for 3,000 or more yards in three seasons and one of two to throw for 3,000 or more yards in each of his first three campaigns...had at least 268 yards passing or two touchdown passes in each of his final 14 collegiate contests...twice earned Pac-12 Offensive Player of the Week honors with both coming over the final three games of his 2015 junior season against Oregon State (11/14/2015) and Arizona State (11/28/2015)...the team's seven-win turnaround over his last two seasons from a 1-11 record in 2013 to an 8-5 mark in 2015 is tied for the second best in school history behind only the eight-win improvement from a 2-10 mark in 1946 to a 10-1 record in 1948...Cal's Most Outstanding Player in a Lockheed Martin Armed Forces Bowl victory over Air Force as a junior in the final game of his collegiate career when he set the bowl's single-game records by passing for 467 yards and six touchdowns to lead Cal to its first bowl victory since 2008.

PERSONAL: Attended Marin Catholic High School in Calif... passed for a combined 7,687 yards and 93 touchdowns with 18 interceptions in three varsity seasons from 2010-12, completing 477-of-767 passes (62.2 percent)..three varsity teams to one appearance in the state title game, one North Coast Section crown, three NCS playoff appearances and three MCL championships... earned All-American honors from SuperPrep as a 2012 senior... parents are Jerry and Nancy Goff...has one sibling, Lauren...father was a catcher who played Major League Baseball with Montreal (1990, 1992), Pittsburgh (1993-94) and Detroit (1995-96) following his collegiate baseball career at Cal that included All-America, All-District 8 and All-Pac-10 honors in 1986...majored in sociology.

JARED GOFF NFL STATISTICS



					REGU	ILAR SE Passing						
Year	Team	G/S	Att.	Comp.	Pct.	Yards	Ýds/Att.	TD	Int.	Long	Sack-Yards	Rating
2016 2017	Los Angeles Rams Los Angeles Rams	7/7 15/15	205 477	112 296	54.6 62.1	1,089 3.804	5.3 8.0	5 28	7	66 94t	26-222 25-172	63.6 100.5
Totals	Los Angeles Rams	22/22		408	59.8	4,893	7.2	33	14	94t	51-394	89.4
			Rushing									
Year	Team	Att.	Yards	Avg.	Long	TD						
2016	Los Angeles Rams	8	16	2.Ō	6	1						
<u>2017</u>	Los Angeles Rams	28	51	1.8	22	1						
Totals		36	67	1.9	22	2						
					РО	STSEAS Passing						
Year	Team	G/S	Att.	Comp.	Pct.	Yards	Ýds/Att.	TD	Int.	Long	Sack-Yards	Rating
<u>2017</u>	Los Angeles Rams	1/1	45	24	53.3	259	5.8		0	38	3-13	77.9
Totals		1/1	45	24	53.3	259	5.8	1	0	38	3-13	77.9
			Rushing									
Year	Team	Att.	Yards	Avg.	Long	TD						
<u>2017</u>	Los Angeles Rams	0	0	0	0	0						
Totals		0	0	0	0	0						

JARED GOFF GAME-BY-GAME

2017 Los	Ange	eles l	Ram	s							01
0	14/4	D/O		0	Det		Yards/	TD	Int	1	Sack-
Game	W/L	P/S	Att.	Comp.	Pct.	Yards	Att.	TD	Int.	Long	
Ind 9/10	W	1/1	29	21	72.4	306	10.60	1	0	39	1-8 117.9
Was 9/17	L	1/1	25	15	60.0	224	8.96	1	1	69	2-12 86.1
at SF 9/21	W	1/1	28	22	78.6	292	10.43	3	0	47	0-0 145.8
at Dal 10/1	W	1/1	36	21	58.3	255	7.08	2	0	53t	1-11 98.7
Sea 10/8	L	1/1	47	22	46.8	288	6.13	0	2	35	2-13 48.9
at Jax 10/15	W	1/1	21	11	52.4	124	5.90	1	0	22	3-17 86.2
Ari 10/22	W	1/1	37	22	59.5	235	6.35	1	1	35	1-7 75.8
at NYG 11/5	W	1/1	22	14	63.6	311	14.14	4	0	67t	0-0 146.8
Hou 11/12	W	1/1	37	25	67.6	355	9.59	3	Ó	94t	3-22 125.4
at Min 11/19	L	1/1	37	23	62.2	225	6.08	0	Ó	23	2-16 79.2
NO 11/26	W	1/1	43	28	65.1	354	8.23	2	1	53	4-27 96.5
at Ari 12/2	Ŵ	1/1	31	21	67.7	220	7.10	2	1	33	1-7 96.2
Phi 12/10	L	1/1	26	16	61.5	199	7.65	2	0	64	2-1 110.9
at Sea 12/17	Ŵ	1/1	21	14	66.7	120	5.71	2	1	15	2-16 93.4
at Ten 12/24	Ŵ	1/1	38	22	57.9	301	7.92	4	Ö	80t	1-15 118.4
SF 12/31	Ĺ					id Not P		-	-		
Totals	11-5	15/15	477	296	62.1	3,804	8.0	28	7	94t	25-172 100.5
						-,			-		
2017 Postse	ason										
Atl 1/6/18	L	1/1	45	24	53.3	259	5.8	1	0	38	3-13 77.9
Totals	0-1	1/1	45	24	53.3	259	5.8	1	0	38	3-13 77.9

2016 Los	Ange	eles	Ram	s								
Game	W/L	P/S	Att.	Comp.	Pct.	Yards	Yards Att.		Int.	Lona	Sack- Yards	Rtg.
at SF 9/12	L						lared I					
Sea 9/18	W					Did	Not F	lay				
at TB 9/25	W					Did	Not F	lay				
at Ari 10/2	W					Did	Not F	lay				
Buf 10/9	L						Not F					
at Ded 10/16	L					Did	Not F	lay				
NYG 10/23	L						Not F					
Car 11/6	L						Not F					
at NYJ 11/13	W						Not F					
Mia 11/20	L	1/1	31	17	54.8	134	4.3	0	0	21	1-9	65.8
at NO 11/27	L	1/1	32	20	62.5	214	6.7	3	1	31	3-36	100.3
at NE 12/4	L	1/1	32	14	43.8	161	5.0	1	2	66	4-35	43.9
Atl 12/11	L	1/1	41	24	58.5	235	5.7	0	2	28	3-27	54.4
at Sea 12/15	Ļ	1/1	25	13	52.0	135	5.4	Q	0	25	4-31	67.9
SF 12/24	L	1/1	24	11	45.8	90	3.7	1	2	24	4-12	35.1
<u>Ari 1/1/17</u>	L	1/1	20	13	65.0	120	6.0	0	0	0	0-0	81.3
Totals	4-12	7/7	205	112	54.6	1,089	5.3	5	7	66	26-222	63.6

30 GURLEY II

Running Back // Georgia // Tarboro, N.C.

Ht./Wt.: 6-1/224 NFL Exp.: 4th (4th Rams) GP/GS: 44/43, (Playoffs): (1/1) Birth Date: 8/3/1994 Acquired: D1-2015 (No. 10)

TRANSACTIONS: Selected by the Rams in the first round (10th overall) of the 2015 NFL Draft (4/30/15).

PRO: Fourth-year pro...earned Associated Press First-Team All-Pro honors in 2017...named 101 Awards NFC Offensive Player of the Year...earned second-career Pro Bowl honor for his 2017 season performance...career totals of 786 carries, 3,296 rushing yards, 29 rushing touchdowns and six receiving touchdowns...has hauled in 128 career receptions for 1,303 yards...became fourth player in franchise history to earn Offensive Rookie of the Year honors (2015)...named PFWA's Rookie of the Year and All-Rookie team...earned first Pro Bowl honors in his rookie season in 13 games he appeared in...started all 16 games his second year in 2016...named NFC Player of the Week for Week's 4,15, and 16... named NFC Player of the Month in September and December 2017...

2017 SEASON: Played in and started 15 games of the regular season and started in one postseason contest...led the NFL in touchdowns (19), was the highest scoring non-kicker (114), ranked first in the league in scrimmage yards (2,093) and finished second in rushing yards (1,305)...averaged 6.1 yards per touch, 39 rushes for 10-plus yard gains and 66 rushing first downs... he is one of three players in NFL history to record 1,000-plus scrimmage yards, 10-plus rushing touchdowns and five-plus receiving touchdowns in a single season...

vs. Washington (9/17): Recorded 16 rushes for 88 yards and three receptions for 48 yards, totaling 19 touches for 136 yards...carried the ball for a 1-yard rushing touchdown and added a second touchdown on an 18-yard reception from



2017 NFC Offensive Player of the Month: September & December 2017 NFC Offensive Player of the Week: Week 4, 15, 16

QB Jared Goff...marked Gurley's first receiving touchdown of his career and his fourth multi-touchdown game of his career... at San Francisco (9/21): Rushed 28 times for 113 yards and two rushing touchdowns...notched five receptions for 36 yards and one touchdown...marked first time in his career that he scored three times...at Dallas (10/1): Rushed 23 times for 121 yards and caught seven passes for 94 yards and one touchdown...totaled 215 yards from scrimmage on 30 touches...posted his highest total single-game output of his career...named NFC Offensive Player of the Week...at Jacksonville (10/15): Tallied 116 rushing yards on 23 carries for 5.0-yard average...his third 100-plus yard rushing game this season and eighth in his career...vs. Arizona (10/22): Rushed 22 times for 106 yards and one touchdown... caught four passes for 51 yards...notched his fourth 100-plus yard rushing game of the season...vs. New Orleans (11/26): Rushed

2,000-Plus Scrimmage Yards, 10-Plus Rushing TDs & Six-Plus Receiving TDs in a Single Season

			0000011	
<u>Player</u>	Season	Scrim Yds	Rush TD	Rec TD
O.J. Simpson	1975-BUF	2,243	16	7
Marshall Faulk	2000-STL	2,189	18	8
Marshall Faulk	2001-STL	2,147	12	9
Todd Gurley II	2017-L.A.	2,093	13	6

17 times for 74 yards... recorded four receptions for 54 yards...totaled 21 touches for 128 yards... his seven 25-plus yard receptions this season currently leads the NFL at his position...**at Arizona (12/3):** Rushed 19 times for 74 yards... recorded six receptions for 84 yards...totaled 25 touches for 158 yards us Philadeld



for 158 yards...vs. Philadelphia (12/10): Rushed 13 times for a team-leading 96 yards and two touchdowns...recorded three receptions for 39 yards...totaled 16 touches for 135 yards from scrimmage...eclipsed the 1,000 yard rushing mark for a second season...at Seattle (12/17): Totaled 24 touches for 180 yards from scrimmage and four touchdowns...rushed 21 times for a seasonhigh 152 yards, a 7.2-yard average and three touchdowns... recorded three receptions for 28 yards and one touchdown...was the first Rams player in over a decade with four touchdowns in a single game...second player in franchise history to have 1,800plus scrimmage yards and 15-plus touchdowns in the team's first 14 games of a season...at Tennessee (12/24): Totaled 32 touches for 275 scrimmage yards, the third highest mark in franchise history in a single game...rushed 22 times for 118 yards...recorded 10 receptions for a career high 158 yards and two touchdowns including an 81-yard touchdown, the second-longest reception by a running back this season...became the third player in NFL history to have 100-plus rushing yards and 150-plus receiving yards in a single game, joining Ollie Matson (1954) and Herschel Walker (1986)...**Wild Card vs. Atlanta (1/6/18)**: Started at running back...rushed 14 times for 101 yards and a 7.2-yard average... had two long rushes of 26 and 33 yards...totaled four receptions for 10 yards.

2016 SEASON: Carried the ball 278 times for 885 yards and six rushing touchdowns...posted a new career-high in receiving yards (327)...at Tampa Bay (9/25): Rushed for 85 yards on 27 carries, and found the end zone twice ... marked his third multi-touchdown game of his career...at Arizona (10/2): Carried the ball 17 times for 33 yards...recorded a career long 33-yard reception...finished with five receptions ... vs. Buffalo (10/9): Recorded 23 carries for 72 yards...scored his first rushing touchdown in the Coliseum, his third of the season...caught three passes for 36 yards...totaled 108 yards from scrimmage...at Detroit (10/16): Carried the ball 14 times for 58 yards, a 4.1-yard average...caught four passes for 39 yards for a total of 97 yards on 18 touches...**vs. Miami** (11/20): Rushed for 76 yards on 20 carries...scored his fourth rushing touchdown of the season on his longest run of the year (24)...at New Orleans (11/27): Rushed the ball 13 times for 50 yards...recorded longest reception of the season after hauling in a 31-yard reception from QB Jared Goff...finished with four receptions for 49 yards...vs. Atlanta (12/11): Totaled 16 carries for 61 yards...scored his fifth rushing touchdown of the season on a three-yard rush...caught three passes for 22 yards...vs. San Francisco (12/26): Carried the ball 23 times for 67 yards... scored his sixth rushing touchdown of the season...hauled in three receptions for 20 yards.

2015 SEASON: Played in 13 games and started 12...earned first Pro Bowl honor...finished the season leading the team in rushes (229) and rushing yards (1,108) and 10 touchdowns...finished the season third in rushing yards in the NFL...the last Rams running back to have at least 1,000 yards was Steven Jackson (1,045) in 2012...the last Rams rookie running back to reach 1,000 was Jerome Bettis (1,429) in 1993...last time a Rams running back to have a rushing touchdown in at least five consecutive games was Marshall Faulk in Weeks 15-17 in '01 and Weeks 1-3 in '02 ... recorded five 100-yard rushing games...one of three rookies since 1970 with 700-plus rushing yards in first six career starts (Adrian Peterson, Eric Dickerson)...vs. Detroit (12/13): Started at running back...rushed 16 times for 140 yards and two touchdowns... marked his fifth 100-plus yard rushing yard game and second multi-touchdown game ... notched three rushes for 20-plus yards, including a long of 49 yards....has amassed 975 rushing yards this season on 189 attempts for a 5.2-yard average...his 975 rushing yards rank fourth in the NFL, behind Adrian Peterson (1,251), Doug Martin (1,214), and Jonathan Stewart (989)...vs. San Francisco (11/1): Made his fourth start at running back...rushed 20 times for 133 yards, a 6.7-yard average...has four rushes of 45-plus yards in his first four games as a starter (48 v CLE, 52 at AZ, 55 at GB, 71 v SF)...notched a 71-yard touchdown run, the longest rushing play of the season for the Rams and the fourth longest rush of the season in the NFL...marked his fourth consecutive game with 100plus yards, last Rams rookie running back to do so was Jerome Bettis in 1993...in his first four career starts, he has rushed for 566 yards, the most yards by any NFL player in his first four starts who began career in Super Bowl era. Previously, the record was held by Billy Sims (539)...vs. Cleveland (10/25): Started at running back...scored his first NFL touchdown on a 1-yard rush...added a second touchdown on a 16-yard rush...finished the day with 19 rushes for 128 yards, including a long of 48 yards...also had four receptions for 35 yards, to put his total yards at 163...marked his third consecutive 100-yard rushing game...the last Rams rookie running back to post 100-plus yards in three consecutive games was Eric Dickerson in 1983...at Green Bay (10/11): Started at running back...notched his second-consecutive 100-yard rushing game...rushed 30 times for 159 yards, a 5.3-yard average, including a long rush of 55 yards....at Arizona (10/4): Made his first NFL start...led the team in rushes (19) and rushing yards

(146)...marked his first 100-yard rushing game of his career... notched a long rush of 52 yards.

COLLEGE: Notched 18 career 100 yard rushing games at Georgia, second most in school history...also had one 200 yard rushing game...scored 44 career touchdowns (36 rushing, six receiving, two kickoffs), which ranks second in school records behind Herschel Walker (52)...second in school history with 4,322 all-purpose yards and 3,285 rushing yards, trailing Walker (5,749)... one of only four Bulldogs to have 3,000-plus yards rushing in his career...established new school record with career 6.44 average gain per rush (old mark: 6.42, Charley Trippi, 1942, 1945-46)... voted team's offensive MVP for 2014 season...named to the Paul Hornung Award Honor Roll following his performances against Vanderbilt, Tennessee and Clemson during the 2014 season ... also tapped three times for Athlon Sports National Player of the Week honors...earned SEC Offensive Player of the Weeks honors six times during his collegiate career...posted a career-high 208 rushing yards on 28 carries and two touchdowns vs. Tennessee (2014)...in 2012, became the second UGA true freshman (Walker in 1980) to rush for more than 1,000 yards...set Georgia freshman running back record with 17 rushing touchdowns, which is tied for third overall at UGA...tallied nine games with at least 100 yards rushing, which ranks tied for third in school history for a season.

PERSONAL: Attended Tarboro High School...earned North Carolina Associated Press Player of the Year honors for 2011... NCPreps.com 2A Player of the Year for 2011...SuperPrep All-Mid-Atlantic Team...ESPN.com four star prospect, No. 11 ranked running back, ranked No. 10 in state of North Carolina overall... ESPNHS North Carolina Magazine First Team All State...won three consecutive 2A State Championships at Tarboro High School...rushed for 242 yards and four touchdowns in 2011 State Championship game...as a senior totaled 2,600 yards and 38 touchdowns...played running back and safety during his junior season, totaling 1,472 rushing yards and 26 touchdowns, as well as 79 tackles, an interception, and a forced fumble...ran track for Team USA in Europe during the Spring and Summer of 2011... majored in pre-business...recipient of the Jack and Joy Davis Football Scholarship all three years of his Georgia career.

TODD GURLEY II NFL STATISTICS

						AR SEAS	SON					
				Receivi	ng				Rushi	ng		
Year	Team	G/S	No.	Yards	Avg.	Long	TD	Att.	Yards	Avg.	Long	TD
2015	St. Louis Rams	13/12	229	1.106	4.8	71t	10	21	188	9.Ŭ	31	0
2016	Los Angeles Rams	16/16	278	885	3.2	24t	6	43	327	7.6	33	0
2017	Los Angeles Rams	15/15	279	1.305	4.7	57t	13	64	788	12.3	80t	6
Totals	0	44/43	786	3,296	4.2	71t	29	128	1,303	10.2	80t	6
					POS	TSEASO	N					
				Receivi	ng				Rushi	ing		
Year	Team	G/S	No.	Yards	Ăvg.	Long	TD	Att.	Yards	Ăvg.	Long	TD
2017	Los Angeles Rams	1/1	4	10	2.5	4 Ŭ	0	14	101	7.Ž	33	0
Totals	0	1/1	4	10	2.5	4	0	14	101	7.2	33	0

TODD GURLEY II GAME-BY-GAME



2017 Los Angeles Rams

2017 Los A	ngele	es Ra										
-				eiving					Rushir			
Game	W/L	P/S	No.	Yards			TD		Yards			TD
Ind 9/10	W	1/1	5	58	11.6	24	0	19	40	2.1	12	1
Was 9/17	L	1/1	3	48	16.0	28	1	16	88	5.5	18	1
at SF 9/21	W	1/1	5	36	7.2	27	1	28	113	4.0	29	2
at Dal 10/1	W	1/1	7	94	13.4	53t	1	23	121	5.3	17	0
Sea 10/8	L	1/1	2	7	3.5	6	0	14	43	3.1	11	0
at Jax 10/15	W	1/1	1	4	4.0	4	0	23	116	5.0	14	0
Ari 10/22	W	1/1	4	48	12.0	35	0	22	106	4.8	18t	1
at NYG 11/5	W	1/1	2	45	22.5	44	0	16	59	3.7	36	2
Hou 11/12	W	1/1	6	68	11.3	43	0	11	68	6.2	34	0
at Min 11/19	Ë	1/1	3	19	6.3	11	õ	15	37	2.5	8	ĭ
NO 11/26	Ŵ	1/1	4	54	13.5	31	õ	17	74	4.4	14	Ó
at Ari 12/2	Ŵ	1/1	6	84	14.0	33	ŏ	19	74	3.9	14	ŏ
Phi 12/10	Ľ	1/1	3	39	13.0	20	ŏ	13	96	7.4	30	2
at Sea 12/17	Ŵ	1/1	3	28	9.3	14t	1	21	152	7.2	57t	3
at Ten 12/24	Ŵ	1/1	10	158	15.8	80t	2	22	118	5.4	34	0
SF 12/31	v v	1/1	10	150	15.0	Inactive		22	110	3.4	34	0
Totals	11-5	15/15	64	788	12.3	80t	6	279	1,305	4.7	57t	13
Totals	11-5	13/13		700	12.5	001	0	215	1,505	7.7	5/1	15
2017 Postseas	son											
Atl 1/6/18	····	1/1	4	10	2.5	4	0	14	101	7.2	33	0
Totals	0-1	1/1	4	10	2.5	4	ŏ	14	101	7.2	33	ŏ
10talo												•
2015 St. Lo	uis R	ams										
2015 St. Lo				ceiving					Rushir			
Game	uis R W/L	ams P/S		ceiving Yards	Avg.	Long	TD		Rushir Yards		Long	TD
					-	Inactive	;				Long	TD
Game	W/L				-		;				Long	TD
Game Sea 9/13	W/L W				-	Inactive	;				Long 4	TD 0
Game Sea 9/13 at Was 9/20	W/L W L	P/S	No.	Yardš	•	Inactive Inactive))	Att.	Yards	Ăvg.	•	
Game Sea 9/13 at Was 9/20 Pit 9/27	W/L W L L	P/S	No.	Yardš 5	5.0	Inactive Inactive 5	e 9 0	Att. 6	Yards 9	Ăvg.	4	0
Game Sea 9/13 at Was 9/20 Pit 9/27 at Ari 10/4	W/L W L W	P/S 1/0 1/1	No. 1 2	Yardš 5 15	5.0 7.5	Inactive Inactive 5 8	9 0 0	Att. 6 19	9 146	Ăvg. 1.5 7.7	4 52	0 0 0
Game Sea 9/13 at Was 9/20 Pit 9/27 at Ari 10/4 at GB 10/11 Cle 10/25	W/L W L W L	P/S 1/0 1/1 1/1 1/1	No.	Yardš 5 15 0 35	5.0 7.5 0.0 8.8	Inactive Inactive 5 8 0 24	9 0 0 0	Att. 6 19 30 19	9 146 159 128	Ävg. 1.5 7.7 5.3 6.7	4 52 55 48	0 0 0 2
Game Sea 9/13 at Was 9/20 Pit 9/27 at Ari 10/4 at GB 10/11 Cle 10/25 SF 11/1	W/L W L W L W W W W	P/S 1/0 1/1 1/1 1/1 1/1	No.	Yardš 5 15 0 35 13	5.0 7.5 0.0 8.8 4.3	Inactive Inactive 5 8 0 24 15	0 0 0 0 0 0	Att. 6 19 30 19 20	9 146 159 128 133	Ävg. 1.5 7.7 5.3 6.7 6.7	4 52 55 48 71t	0 0 2 1
Game Sea 9/13 at Was 9/20 Pit 9/27 at Ari 10/4 at GB 10/11 Cle 10/25 SF 11/1 at Min 11/8	W/L W L L W L W L W L U W L	P/S 1/0 1/1 1/1 1/1 1/1 1/1 1/1	No.	Yardš 5 15 0 35 13 20	5.0 7.5 0.0 8.8 4.3 6.7	Inactive Inactive 8 0 24 15 11		Att. 6 19 30 19 20 24	9 146 159 128 133 89	Ävg. 1.5 7.7 5.3 6.7 6.7 3.7	4 52 55 48 71t 16	0 0 2 1 1
Game Sea 9/13 at Was 9/20 Pit 9/27 at Ari 10/4 at GB 10/11 Cle 10/25 SF 11/1 at Min 11/8 Chi 11/15	W/L W L L W L W W L L	P/S 1/0 1/1 1/1 1/1 1/1 1/1 1/1 1/1	No. 1 2 0 4 3 3 3	Yardš 5 15 0 35 13 20 44	5.0 7.5 0.0 8.8 4.3 6.7 14.7	Inactive 5 8 0 24 15 11 31	e 0 0 0 0 0 0 0 0 0	Att. 6 19 30 19 20 24 12	9 146 159 128 133 89 45	Åvg . 1.5 7.7 5.3 6.7 6.7 3.7 3.8	4 52 55 48 71t 16 9	0 0 2 1 1
Game Sea 9/13 at Was 9/20 Pit 9/27 at Ari 10/4 at GB 10/11 Cle 10/25 SF 11/1 at Min 11/8 Chi 11/15 at Bal 11/22	W/L W L L W L W W L L L	P/S 1/0 1/1 1/1 1/1 1/1 1/1 1/1 1/1	No. 1 2 0 4 3 3 0	Yardš 5 15 0 35 13 20 44 0	5.0 7.5 0.0 8.8 4.3 6.7 14.7 0.0	Inactive 5 8 0 24 15 11 31 0		Att. 6 19 30 19 20 24 12 25	9 146 159 128 133 89 45 66	Åvg. 1.5 7.7 5.3 6.7 6.7 3.7 3.8 2.6	4 52 55 48 71t 16 9 7	0 0 2 1 1 1
Game Sea 9/13 at Was 9/20 Pit 9/27 at Ari 10/4 at GB 10/11 Cle 10/25 SF 11/1 at Min 11/8 Chi 11/15 at Bal 11/22 at Cin 11/29	W/L W L L W L W W L L L L	P/S 1/0 1/1 1/1 1/1 1/1 1/1 1/1 1/1 1/1	No. 1 2 0 4 3 3 3 0 1	Yards 5 15 0 35 13 20 44 0 11	5.0 7.5 0.0 8.8 4.3 6.7 14.7 0.0 11.0	Inactive 5 8 0 24 15 11 31 0 11		6 19 30 19 20 24 12 25 9	9 146 159 128 133 89 45 66 19	Avg. 1.5 7.7 5.3 6.7 6.7 3.7 3.8 2.6 2.1	4 52 55 48 71t 16 9 7 8	0 0 2 1 1 1 0
Game Sea 9/13 at Was 9/20 Pit 9/27 at Ari 10/4 at GB 10/11 Cle 10/25 SF 11/1 at Min 11/8 Chi 11/15 at Bal 11/22 at Cin 11/29 Ari 12/6	W/L W L L W L W W L L L L L	P/S 1/0 1/1 1/1 1/1 1/1 1/1 1/1 1/1 1/1	No. 1 2 0 4 3 3 3 0 1 0	Yards 5 15 0 35 13 20 44 0 11 0	5.0 7.5 0.0 8.8 4.3 6.7 14.7 0.0 11.0 0.0	Inactive Inactive 5 8 0 24 15 11 31 0 11 0		Att. 6 19 30 19 20 24 12 25 9 9	9 146 159 128 133 89 45 66 19 41	Avg. 1.5 7.7 5.3 6.7 6.7 3.7 3.8 2.6 2.1 4.6	4 52 55 48 71t 16 9 7 8 34	0 0 2 1 1 1 0 0
Game Sea 9/13 at Was 9/20 Pit 9/27 at Ari 10/4 at GB 10/11 Cle 10/25 SF 11/1 at Min 11/8 Chi 11/15 at Bal 11/22 at Cin 11/29 Ari 12/6 Det 12/13	WL WLLWLWWLLLLW	P/S 1/0 1/1 1/1 1/1 1/1 1/1 1/1 1/1 1/1 1/1	No. 1 2 0 4 3 3 3 0 1 0 1	Yards 5 15 0 35 13 20 44 0 11 0 7	5.0 7.5 0.0 8.8 4.3 6.7 14.7 0.0 11.0 0.0 7.0	Inactive Inactive 5 8 0 24 15 11 31 0 11 0 7		Att. 6 19 30 20 24 12 25 9 9 16	9 146 159 128 133 89 45 66 19 41 140	Avg. 1.5 7.7 5.3 6.7 3.7 3.8 2.6 2.1 4.6 8.8	4 52 55 48 71t 16 9 7 8 34 49	0 0 2 1 1 1 0 0 2
Game Sea 9/13 at Was 9/20 Pit 9/27 at Ari 10/4 at GB 10/11 Cle 10/25 SF 11/1 at Min 11/8 Chi 11/15 at Bal 11/22 at Cin 11/29 Ari 12/6 Det 12/13 TB 12/17	WL WLUWLWWLLLLWW	P/S 1/0 1/1 1/1 1/1 1/1 1/1 1/1 1/1 1/1 1/1	No. 1 2 0 4 3 3 3 0 1 0 1 2	Yards 5 15 0 35 13 20 44 0 11 0 7 31	5.0 7.5 0.0 8.8 4.3 6.7 14.7 0.0 11.0 0.0 7.0 15.5	Inactive Inactive 5 8 0 24 15 11 31 0 11 0 7 19		Att. 6 19 30 19 20 24 12 25 9 9 16 21	9 146 159 128 133 89 45 66 19 41 140 48	Avg. 1.5 7.7 5.3 6.7 3.7 3.8 2.6 2.1 4.6 8.8 2.3	4 52 55 48 71t 16 9 7 8 34 49 9	0 0 2 1 1 1 0 0 2 1
Game Sea 9/13 at Was 9/20 Pit 9/27 at Ari 10/4 at GB 10/11 Cle 10/25 SF 11/1 at Min 11/8 Chi 11/15 at Bal 11/22 at Cin 11/29 Ari 12/6 Det 12/13 TB 12/17 at Sea 12/27	WL WLLWLWWLLLLW	P/S 1/0 1/1 1/1 1/1 1/1 1/1 1/1 1/1 1/1 1/1	No. 1 2 0 4 3 3 3 0 1 0 1	Yards 5 15 0 35 13 20 44 0 11 0 7	5.0 7.5 0.0 8.8 4.3 6.7 14.7 0.0 11.0 0.0 7.0 15.5 7.0	Inactive 5 8 0 24 15 11 31 0 11 0 7 19 7		Att. 6 19 30 20 24 12 25 9 9 16	9 146 159 128 133 89 45 66 19 41 140	Avg. 1.5 7.7 5.3 6.7 3.7 3.8 2.6 2.1 4.6 8.8	4 52 55 48 71t 16 9 7 8 34 49	0 0 2 1 1 1 0 0 2
Game Sea 9/13 at Was 9/20 Pit 9/27 at Ari 10/4 at GB 10/11 Cle 10/25 SF 11/1 at Min 11/8 Chi 11/15 at Bal 11/22 at Cin 11/29 Ari 12/6 Det 12/13 TB 12/17	WL WLUWLWWLLLLWW	P/S 1/0 1/1 1/1 1/1 1/1 1/1 1/1 1/1 1/1 1/1	No. 120433301012	Yards 5 15 0 35 13 20 44 0 11 0 7 31	5.0 7.5 0.0 8.8 4.3 6.7 14.7 0.0 11.0 0.0 7.0 15.5 7.0	Inactive Inactive 5 8 0 24 15 11 31 0 11 0 7 19		Att. 6 19 30 19 20 24 12 25 9 9 16 21	9 146 159 128 133 89 45 66 19 41 140 48	Avg. 1.5 7.7 5.3 6.7 3.7 3.8 2.6 2.1 4.6 8.8 2.3 4.5	4 52 55 48 71t 16 9 7 8 34 49 9	0 0 2 1 1 1 0 2 1

2016 Los Angeles Rams

2016 Los A	ngele	s Rai	ms									
	-			eiving					ushing			
Game	W/L	P/S	No.	Yards	Avg.	Long	TD	Att.	Yards	Avg.	Long	TD
at SF 9/12	L	1/1	1	-5	-5.0	-5	0	17	47	2.8	10	0
Sea 9/18	W	1/1	1	19	19.0	19	0	19	51	2.7	11	0
at TB 9/25	W	1/1	1	-5	-5.0	-5	0	27	85	3.1	16	2
at Ari 10/2	W	1/1	5	49	9.8	33	0	17	33	1.7	5	0
Buf 10/9	L	1/1	3	36	12.0	24	0	23	72	3.1	16	1
at Det 10/16	L	1/1	4	39	9.8	13	0	14	58	4.1	15	0
NYG 10/23	L	1/1	6	35	5.8	20	0	15	57	3.8	8	0
Car 11/6	L	1/1	4	26	0.0	11	0	12	48	0.0	18	0
at NYJ 11/13	W	1/1	1	8	8.0	8	0	21	64	3.0	13	0
Mia 11/20	L	1/1	0	0	0.0	0	0	20	76	3.8	24t	1
at NO 11/27	L	1/1	4	39	9.8	31	0	13	50	3.8	13	0
at NE 12/4	L	1/1	2	9	4.5	7	0	11	38	3.5	9	0
Atl 12/11	L	1/1	3	22	7.3	12	0	16	61	3.8	9	1
at Sea 12/15	L	1/1	1	-2	-2.0	-2	0	14	38	2.7	22	0
SF 12/24	L	1/1	3	20	6.7	9	0	23	67	2.9	11	1
<u>Ari 1/1/17</u>	L	1/1	4	37	9.3	29	0	14	40	2.9	8	0
Totals	4-12	16/16	43	327	7.6	33	0	278	885	3.2	24t	6

54 BRYCE HAGER

Linebacker // Baylor // Austin, Texas

Ht./Wt.: 6-1/237 NFL Exp.: 4th (4th Rams) GP/GS: 48/1, (Playoffs): (1/0) Birth Date: 5/4/1992 Acquired: D7A-2015 (No. 224)

TRANSACTIONS: Selected by the Rams in the seventh round (224th overall) of the 2015 NFL Draft (5/2/15).

PRO: Fourth-year pro has played in every game of his NFL career...recorded 21 special teams tackles in his first 48 NFL games...a standout special teams performer...earned first-career start in 2017 Week 17 contest against San Francisco.

2017 SEASON: Played in all 16 games of the regular season and one postseason...saw action at linebacker and served as a contributor on special teams...notched a career-high 11 tackles (eight solo), one sack, one pass defensed, and one forced fumble...at Arizona (12/3): Saw action at linebacker for an injured Alec Ogletree and on special teams...recorded four tackles (one solo), one pass defensed, and his first career sack... at Seattle (12/17): Saw action at linebacker and special teams... recorded two solo tackles on defense...vs. San Francisco (12/31): Started at linebacker and played on special teams... notched four solo tackles...Wild Card vs. Atlanta (1/6/18): Saw action at linebacker...recorded one tackle and one forced fumble

on special teams. **2016 SEASON:** Served as a major contributor on special teams... finished second on the team with 10 special teams tackles...at **Tampa Bay (9/25):** Saw action at linebacker, and recorded one special teams tackle...at Arizona (10/2): Recorded two special teams tackles...at Detroit (10/16): Saw action at linebacker and recorded a tackle on special teams...vs. New York Giants (10/23): Recorded two special teams tackles..vs. Carolina (11/6): Registered one special teams tackle...at New York Jets (11/13): Tallied one special teams tackle...at New England (12/4): Recorded one special teams tackle...at Seattle (12/15): Recorded his first pass defensed of his career...vs. San Francisco (12/26): Racked up his 10th special teams tackle of the season.

2015 SEASON: Played in 16 games...saw action on special teams and made seven tackles...at Baltimore (11/22): Saw action

on special teams...tallied two tackles...**vs. Seattle (9/13):** Made his NFL debut...saw action on special teams and make one tackle.

COLLEGE: All-American linebacker and three-time All-Big 12 honoree...made 322 career tackles, 24 for loss and 26 quarterback hurries...member of winningest class in school history, in five seasons with program...part of school-record five straight bowl teams, two conference championships (2013 & 2014 Big 12 titles), two bowl wins in four seasons of play following redshirt year - 26-1 home record (40-12 overall)...started 32 of 48 career games as three-year starting linebacker and quarterback of the defense...named All-America as senior and All-Big 12 in 2012, 2013 and 2014...led Big 12 in tackles (9.5 per game) in 2012... selected second team by AP, coaches, ESPN, Athlon, Phil Steele and Waco Tribune-Herald...elected 2013 Lott IMPACT Trophy quarter-finalist...scored first career touchdown on 91-yard fumble return (second longest in BU history) in win over Buffalo...served as a redshirt freshman in 2011...was a true freshman in 2010.

PERSONAL: All-state linebacker/running back from Westlake High School in Austin, Texas...named first-team AP Class 5A linebacker as senior in 2009 after leading WHS to 13-3 record, DI state runner-up finish and No. 3 final ranking...named 2009 District 25-5A Defensive MVP...totaled 158 tackles, 15 tackles for-loss, eight sacks, one interception, four quarterback pressures and seven pass breakups as senior...also credited with 13 rushing touchdowns in 2009...totaled 59 tackles and two interceptions as junior in 2008 first-team All-District 25-5A honors at linebacker... also had 250 rushing yards and 116 receiving yards as junior... son of Britt and Bridgette Hager...born in Austin, Texas...father, Britt, is former Texas All-American and played linebacker with the Philadelphia Eagles, Denver Broncos and St. Louis Rams... graduated in December 2014 with Bachelor's degree in health, human performance and recreation studies.

BRYCE HAGER NFL STATISTICS

		Tackle	es	R	EGULAI	R SEAS	SON	Inter	ception	s		Fum	bles	
Year Team	G/S	Total	Solo	Asst.	Sacks	Yards	Int.	Yards		TD	PD	FF	FR	Yards
2015 St. Louis Rams	16/0	0	0	0	0.0	0.0	0	0	0	0	0	0	0	0
2016 Los Angeles Rams	16/0	0	0	0	0.0	0.0	0	0	0	0	1	0	0	0
2017 Los Angeles Rams	16/1	11	8	3	1.0	4.0	0	0	0	0	1	1	1	0
Totals	48/1	11	8	3	1.0	4.0	0	0	0	0	2	1	1	0
					POSTS	EASO	N							
	Tack	les					Inter	ception	S			Fun	nbles	
Year Team	G/S	Total	Solo	Asst.	Sacks	Yards	Int.	Yards	Long	TD	PD	FF	FR	Yards
2017 Los Angeles Rams	1/1	0	0	0	0.0	0.0	0	0	0	0	0	0	0	0
Totals	1/1	0	0	0	0.0	0.0	0	0	0	0	0	0	0	0

Additional Career Statistics: Special Teams Tackles: 2017 (4), 2015 (7), 2016 (10) Postseason 2017 (1).

BRYCE HAGER GAME-BY-GAME



2017 Los / Game Ind 9/10 Was 9/17 at SF 9/21 at Dal 10/1 Sea 10/8 at Jax 10/15 Ari 10/22 at NYG 11/5 Hou 11/12 at Min 11/19 NO 11/26 at Ari 12/2 Phi 12/10 at Sea 12/17 at Ten 12/24 SF 12/31 Totals 2017 Post Se	WL & L & K & L & K & K & K & K & K & K &	P/S 1/0 1/0 1/0 1/0 1/0 1/0 1/0 1/0 1/0 1/0	ams T 0 0 0 0 0 0 0 0 0 0 0 0 0 0 0 0 0 0	S S 0 0 0 0 0 0 0 0 0 0 0 0 0	A 0 0 0 0 0 0 0 0 0 0 0 0 0 0 0 0 0 0 3 0 0 0 0 0 3 3	Sk 0.0 0.0 0.0 0.0 0.0 0.0 0.0 0.0 0.0 0.	Yds 0.0 0.0 0.0 0.0 0.0 0.0 0.0 0.0 0.0 0.	Int 0 0 0 0 0 0 0 0 0 0 0 0 0 0 0 0 0 0 0	Yds 0 0 0 0 0 0 0 0 0 0 0 0 0 0 0 0 0 0 0	Lg 000000000000000000000000000000000000	TD 0 0 0 0 0 0 0 0 0 0 0 0 0 0 0 0 0 0 0	PD 000000000000000000000000000000000000	FF 0 0 0 0 0 0 0 0 0 0 0 0 0 0 0 1 1	FR 0 0 0 0 0 0 0 0 0 0 0 0 0 0 0 0 0 0 0	Yds 0 0 0 0 0 0 0 0 0 0 0 0 0 0 0 0 0 0 0
Atl 1/6/18	L	1/0	0	0	0	0.0	0.0	0	0	0	0	0	0	0	0
Totals	0-1	1/0	0	0	0	0.0	0.0	0	0	0	0	0	0	0	0
2015 St. Le Game Sea 9/13 at Was 9/20 Pit 9/27 at Ari 10/4 at GB 10/11 Cle 10/25 SF 11/1 at Min 11/8 Chi 11/15 at Bal 11/22 at Cin 11/29 Ari 12/6 Det 12/13 TB 12/17 at Sea 12/27 <u>at SF 1/3</u> Totals	ouis WL WL WL W UL LL V W W U 7-9	Ram P/S 1/0 1/0 1/0 1/0 1/0 1/0 1/0 1/0 1/0 1/0	IS T 0 0 0 0 0 0 0 0 0 0 0 0 0 0 0 0 0 0 0	S 0 0 0 0 0 0 0 0 0 0 0 0 0 0 0 0 0 0 0	A 0 0 0 0 0 0 0 0 0 0 0 0 0 0 0 0 0 0 0	Sk 0.0 0.0 0.0 0.0 0.0 0.0 0.0 0.0 0.0 0.	Yds 0.0 0.0 0.0 0.0 0.0 0.0 0.0 0.0 0.0 0.	Int 0 0 0 0 0 0 0 0 0 0 0 0 0 0 0 0 0 0 0	Yds 0 0 0 0 0 0 0 0 0 0 0 0 0 0 0 0 0 0 0	Lg 0 0 0 0 0 0 0 0 0 0 0 0 0 0 0 0 0 0 0	TD 0 0 0 0 0 0 0 0 0 0 0 0 0 0 0 0 0 0 0	PD 0 0 0 0 0 0 0 0 0 0 0 0 0 0 0 0 0 0 0	FF 0 0 0 0 0 0 0 0 0 0 0 0 0 0 0 0 0 0	FR 0 0 0 0 0 0 0 0 0 0 0 0 0 0 0 0 0 0 0	Yds 0 0 0 0 0 0 0 0 0 0 0 0 0 0 0 0 0 0 0

2016 Los Angeles Rams

Game	VV/L	P/5		5	A	SK	ras	Int	ras	Lg	טו	PD	FF	FR	ras
at SF 9/12	L	1/0	0	0	0	0.0	0.0	0	0	Ō	0	0	0	0	0
Sea 9/18	W	1/0	0	0	0	0.0	0.0	0	0	0	0	0	0	0	0
at TB 9/25	W	1/0	0	0	0	0.0	0.0	0	0	0	0	0	0	0	0
at Ari 10/2	W	1/0	0	0	0	0.0	0.0	0	0	0	0	0	0	0	0
Buf 10/9	L	1/0	0	0	0	0.0	0.0	0	0	0	0	0	0	0	0
at Det 10/16	L	1/0	0	0	0	0.0	0.0	0	0	0	0	0	0	0	0
NYG 10/23	L	1/0	0	0	0	0.0	0.0	0	0	0	0	0	0	0	0
Car 11/6	L	1/0	0	0	0	0.0	0.0	0	0	0	0	0	0	0	0
at NYJ 11/13	W	1/0	0	0	0	0.0	0.0	0	0	0	0	0	0	0	0
Mia 11/20	L	1/0	0	0	0	0.0	0.0	0	0	0	0	0	0	0	0
at NO 11/27	L	1/0	0	0	0	0.0	0.0	0	0	0	0	0	0	0	0
at NE 12/4	L	1/0	0	0	0	0.0	0.0	0	0	0	0	0	0	0	0
Atl 12/11	L	1/0	0	0	0	0.0	0.0	0	0	0	0	0	0	0	0
at Sea 12/15	L	1/0	0	0	0	0.0	0.0	0	0	0	0	1	0	0	0
SF 12/24	L	1/0	0	0	0	0.0	0.0	0	0	0	0	0	0	0	0
<u>Ari 1/1/17</u>	L	1/0	0	0	0	0.0	0.0	0	0	0	0	0	0	0	0
Totals	4-12	16/0	0	0	0	0.0	0.0	0	0	0	0	1	0	0	0

36 DOMINIQUE HATFIELD

Cornerback // Utah // Los Angeles, Calif.

Ht./Wt.: 5-10/178 NFL Exp.: 2nd (2nd Rams) GP/GS: 11/0, (Playoffs): (0/0) Birth Date: 12/13/1994 Acquired: UDFA-2017

TRANSACTIONS: Signed futures contract with the Rams (1/8/18)...signed to Rams practice squad (12/12/17)...released (12/9/17)...signed with the Los Angeles Rams as an undrafted free agent (5/15/17).

PRO: Second-year pro, joined the team as an undrafted free agent following a tryout with the team following the 2017 NFL Draft...played in 11 career games, primarily in defensive sub-packages and on special teams.

2017 SEASON: Week 13 at Arizona (12/3): Saw action on special teams...Week 12 vs. New Orleans (11/26): Saw action at cornerback...Week 11 at Minnesota (11/19): Saw action at cornerback and on special teams...saw extended action at corner for an injured Kayvon Webster...recorded two solo tackles... Week 10 vs. Houston (11/12): Saw action at cornerback and special teams...Week 7 vs. Arizona (10/22): Saw action at cornerback and special teams...Week 7 vs. Arizona (10/22): Saw action at cornerback and special teams...Week 6 at Jacksonville (10/15): Saw action on special teams and one defensive play... Week 5 vs. Seattle (10/8): Saw action on special teams... Week 4 at Dallas (10/1): Declared inactive...Week 3 vs. San Francisco (9/21): Saw action at cornerback and special teams... Week 4 vs. Washington (9/17): Saw action at cornerback and special teams... Week 10 vs. Washington (9/17): Saw action at cornerback and special teams... Week 2 vs. Washington (9/17): Saw action at cornerback and special teams...

COLLEGE: Three-year starting cornerback...played receiver as a freshman and the first game of his sophomore season before

moving to corner...tallied two interception returns for touchdowns in collegiate career...As a senior in 2016, played in the last nine regular-season games with six starts...missed the first three games with an injury...finished the season with 30 tackles, an interception and four pass breakups...in 2015, played in the last 12 games with 11 starts...finished tied for third in the Pac-12 in interceptions (four) and interceptions per game (0.33)... six passes defended...33 total tackles, including 1.5 TFL... registered a 46-yard interception return for a touchdown and five tackles against BYU in the Las Vegas Bowl...as a sophomore in 2014, moved to cornerback after the first game of the season and immediately became a starter...played in all 13 games, with 10 starts...finished the season with 38 tackles including 1.5 TFL with an interception and nine pass breakups...snared an interception and returned it 20-yards for a touchdown that clinched a Utah win at Colorado...as a true freshman in 2013, played in 11 games, seeing time at receiver and on special teams...recorded four catches for 84 yards...added seven kick returns for 116 yards all of which came against Washington State (long of 24 yards)... contributed seven tackles on special teams...lettered as a true freshman.

PERSONAL: Son of De'Wayne Coleman and Meka Stokes... sociology major at Utah...Los Angeles Times and The Wave all-area...Los Angeles City Section Defensive Player of the Year...2012 Coliseum League Player of the Year...had eight interceptions his senior season while playing wide receiver and cornerback at Crenshaw High...named a team captain.

DOMINIQUE HATFIELD NFL STATISTICS

REGULAR SEASON																
	Tackles									Interceptions Fumbles						
Year	Team	G/S	Total	Solo	Asst.	Sacks `	Yards	Int.	Yards	Long	TD	PD	FF	FR	Yards	
2017	Los Angeles Rams	11/0	3	3	0	0.0	0.0	0	0	0	0	0	0	0	0	
Totals	Ū	11/0	3	3	0	0.0	0.0	0	0	0	0	0	0	0	0	

DOMINIQUE HATFIELD GAME-BY-GAME

2017 Los /	Ange	les F	Ran	าร											
Game	W/L	P/S	Т	S	Α	Sk	Yds	Int	Yds	Lg	TD	PD	FF	FR	Yds
Ind 9/10	W	1/0	1	1	0	0	0	0	0	0	0	0	0	0	0
Was 9/17	L	1/0	0	0	0	0	0	0	0	0	0	0	0	0	0
at SF 9/21	W	1/0	0	0	0	0	0	0	0	0	0	0	0	0	0
at DAL 10/1	W						nactive	Э							
Sea 10/8	L	1/0	0	0	0	0	0	0	0	0	0	0	0	0	0
at Jax 10/15	W	1/0	0	0	0	0	0	0	0	0	0	0	0	0	0
Ari 10/22	W	1/0	0	0	0	0	0	0	0	0	0	0	0	0	0
at NYG 11/5	W	1/0	0	0	0	0	0	0	0	0	0	0	0	0	0
Hou 11/12	W	1/0	0	0	0	0	0	0	0	0	0	0	0	0	0
at Min 11/19	L	1/0	2	2	0	0	0	0	0	0	0	0	0	0	0
NO 11/26	W	1/0	0	0	0	0	0	0	0	0	0	0	0	0	0
at Ari 12/2	W	1/0	0	0	0	0	0	0	0	0	0	0	0	0	0
Phi 12/10	L					Pr	actice	Squa	ad						
at Sea 12/17	W						actice								
at Ten 12/24	W					Pr	actice	Squa	ad						
SF 12/31	L					Pr	actice	Squa	ad						
Totals	11-5	11/0	3	3	0	0	0	Ó	0.0	0	0	0	0	0	0

79 HAVENSTEIN

Tackle // Wisconsin // Mount Airy, Md.

Ht./Wt.: 6-8/330 NFL Exp.: 4th (4th Rams) GP/GS: 43/43, (Playoffs): (1/1) Birth Date: 5/13/1992 Acquired: D2-2015 (No. 57)

TRANSACTIONS: Selected by the Rams in the second round (57th overall) of the 2015 NFL Draft (5/1/15).

PRO: Fourth-year pro...has started in all 43 career regular season games and one playoff contest in which he saw action at tackle.

2017 SEASON: Started 15 games of the regular season and one postseason at right tackle...was a part of an offensive line that allowed QB Jared Goff to post the fourth-highest passer rating (100.5) in a single season in franchise history...at Jacksonville (10/15): Started at right tackle...was part of an offensive unit that allowed RB Todd Gurley to rush for his third 100-plus yard game of the season...vs. Houston (11/12): Started at right tackle... was a part of an offensive unit that gained 443 total net yards... vs. New Orleans (11/26): Started at right tackle...was apart of an offensive unit that allowed QB Jared Goff to throw for 354 yards, the second-highest single game output of his career...at Arizona (12/3): Started at right tackle...was part of an offensive unit that allowed QB Jared Goff to throw for 220 yards and eclipse the 3,000 yard mark this season ... vs. Philadelphia (12/10): Started at right tackle...was part of an offensive unit that allowed RB Todd Gurley to eclipse the 1,000 yard rushing mark...at Seattle (12/17): Started at right tackle...was part of an offensive line that helped the offense rush for a season-high 244 yards and three rushing touchdowns...at Tennessee (12/24): Started at right tackle... was part of an offensive line that helped RB Todd Gurley record a career high 158 receiving yards and two touchdowns...Wild Card vs. Atlanta (1/6/18): Started at right tackle...was a part of an offensive unit that allowed RB Todd Gurley to post his seventh 100-plus yard game of the season.

2016 SEASON: Started 15 games at right tackle...**at Tampa Bay** (9/25): Started at right tackle, and contributed to two rushing touchdowns...**at Detroit (10/16):** Started at right tackle...helped block for the offense to put up three touchdowns...**at New Orleans (11/27):** Started at right tackle...allowed time for QB Jared Goff to throw three first half touchdowns.

2015 SEASON: Started 13 games, missed three due to injury.... earned PFWA All-Rookie honors..vs. **Tampa Bay (12/17):** Helped block for 319 net yards and three touchdowns...vs. **Detroit** (12/13): Opened up running lanes for RB Todd Gurley to rush for 140 yards and two touchdowns...vs. **San Francisco (11/1):** Part of an offensive line that did not allow a sack on QB Nick Foles...vs. **Cleveland (10/25):** Helped block for RB Todd Gurley to rush for 120-plus yards for the third consecutive week...**at Arizona (10/4):** Helped block for QB Nick Foles to throw three touchdowns...**vs. Seattle (9/13):** Started at right tackle in his NFL debut...helped block for the offense to produce 297 receiving yards.

COLLEGE: Played four years at Wisconsin...earned first-team All-America (AFCA), second-team All-America (FWAA, Sporting News, USA Today), first team All-Big Ten (consensus), and Big Ten Sportsmanship Award following 2014 senior season... matched school record with 54 career games played...started 42 games in his career, including 41 straight at right tackle over his final three seasons...anchored an offensive line that led the way for two of the three best single season rushing performances in school history at 283.8 yards per game in 2013 and a school-record 320.1 yards per game in 2014...Badgers also set a school record for total offense at 480.8 yards per game in 2013...blocked for three 1,000-yard rushers in Montee Ball, Melvin Gordon and James White, three of the top five rushers in school history... Badgers went 39-16 in his career, matching the second-highest win total by a UW senior class...earned Second-team All-Big Ten (coaches), All-Big Ten honorable mention (media) in 2013...

PERSONAL: Ranked by ESPN/Scouts Inc. as the No. 33 offensive tackle in the country, by Scout as No. 42 and by Rivals as No. 43... top offensive tackle in Maryland (ESPN/Scouts Inc.) and ranked as 17th-best player in Maryland by Rivals...as a senior, named first-team all-state and all-area...served as team captain as a senior...as a junior, named first-team all-state, all-metro and all-area...as a sophomore, named second-team all area...won letters in football and basketball...named to honor roll all four years and was member of National Honor Society as a senior.

Havenstein's Career Games/Starts:

Year	Teams	GP/GS
2017	Los Angeles Rams	15/15
	Postseason	1/1
2016	Los Angeles Rams	15/15
<u>2015</u>	St. Louis Rams	13/13
Totals		43/43
	Postseason	1/1

JOHNNY HEKKER

Punter // Oregon St. // Bothell, Wash.

Ht./Wt.: 6-5/241 NFL Exp.: 7th (7th Rams) GP/GS: 96/0, (Playoffs): (1/0) Birth Date: 2/8/1990 Acquired: UDFA-2012

TRANSACTIONS: Signed a two-year contract extension with the Rams (9/11/17)...re-signed with the Rams (12/5/14)...signed with the Rams as an undrafted rookie free agent (4/30/12).



PRO: Seventh-year pro earned All-Pro honors following 2013, 2014, 2015, 2016 and 2017 seasons...earned four Pro Bowl honors in 2014, 2016, 2017 and 2018... set an NFL record in 2016 with the most punts downed inside the 20-yard line (50)... in 2014, finished second in the league with 33 punts downed inside the 20...converted a two-point conversion and completed two passes on fake punts...making him 5-of-6 in his three NFL seasons...earned his first Pro Bowl appearance for his 2013 in 2013 (1st performance...became the first Rams punter

Hekker earned All-Pro honors team), 2014 (2nd team), since 1985 (Dale Hatcher) to be named to 2015 (1st team), 2016 the Pro Bowl...recorded the highest single-

(1st team), and 2017 (1st season net average (44.2) in NFL history... team) tallied most punts in Rams franchise history with 450 career punts.

2017 SEASON: Punted 65 times for 3,113 yards a 47.9-yard average...tallied four touchbacks and placed 30 punts inside the 20-yard line...vs. Washington (9/17): Punted four times for 182 yards for a 45.5-yard average and 42.3-yard net average...placed one punt inside the 20-yard line... completed a pass to rookie WR Josh Reynolds for 28 yards on fourth down...at Jacksonville (10/15): Punted seven times for 322 yards...a 46.0-yard average and 43.1-yard net average ... placed four punts inside the 20-yard line and had a long of 67 yards...vs. Arizona (10/22): Punted two times for 119 yards...a 59.5 average and 55.0 net average ... had a long of 65 yards...placed two punts inside the 20-yard line.... vs. Houston (11/12): Punted four times for 205 yards...a 51.3yard average and 42-yard net average ... completed a pass to WR Pharoh Cooper for six yards on fourth down...vs. Philadelphia (12/10): Punted five times for 282 yards...a 56.4 average and 50.2 net average...placed three punts inside the 20 yard line...had a long of 64 yards...vs. San Francisco (12/31): Punted seven times for 341 yards...a 48.7 average and 44.1 net average...placed two punts inside the 20-yard line ... Wild Card vs. Atlanta (1/6/18): Punted five times for 218 yards for a 43.6-yard average and 42.8yard net average ... had a long of 66 yards, a new postseason franchise record.

2016 SEASON: Set new career-highs in punt yardage (4,680), punts inside the 20-yard line (51), net yardage (4,508), and net punt average (46.0), all leading the NFL...booted a career-long 78-yard punt, which tied for the longest punt of the season ... allowed only one touchback the entire year...voted team captain by peers...at San Francisco (9/13): Tallied 431 yards on 10 punts, while averaging 43.1 yards a punt...netted a punt total of 42.0 per kick, downing four of them inside the 20-yard line...**vs. Seattle (9/18):** Totaled 237 yards on six punts, all downed inside the opponent's 20-yard line, for a 39.5-yard average and net average...at Tampa Bay (9/25): Punted five times for 256 yards, averaging 51.2 yards per punt...his longest was a 64-yard boot... at Arizona (10/2): Recorded six punts without any touchbacks, continuing his streak of zero touchbacks this season...Hekker leads the NFL in most punts inside the 20-yard line, with 15...vs. Buffalo (10/9): Punted two times for 109 yards, averaging 54.5



yards a punt, and had a net average of 55.5 yards...still has not allowed a touchback this season...vs. New York Giants (10/23): Booted seven punts (six inside the 20-yard line) for 320 yards, averaging 45.7 per kick...has 40 consecutive punts without a touchback, the longest current streak in the NFL...vs. Carolina (11/6): Recorded a then career-long punt of 75 yards which was the third longest punt in the NFL this season... punted five times for 243 yards for an average of 48.6-yards per kick...tallied his first touchback of the season and placed two punts inside the 20-yard line...at New York Jets (11/13): Punted seven times for 362 yards, averaged 51.7 yards a kick ... recorded the fourth longest punt in franchise history with a career-long 78-yard punt...the third longest punt in franchise history is 80 yards, which is shared by P Donnie Jones and Parker Hall...vs. Miami (11/20): Booted eight punts (five inside the 20-yard line) for 364 yards...averaged 45.5 yards a kick...only allowed one return for one yard...placed five punts inside the 20-yard line...at New England (12/4): Booted eight punts (five inside the 20-yard line), averaging 53.8 yards a kick...recorded a net average of 52.9 yards...his longest came on a 76 yard kick ... vs. Atlanta (12/11): Booted seven punts for 340 yards, averaging 48.6 yards a kick...placed six punts inside the 20-yard line giving him 46 for the year, tying Dave Zastudil (2012) for the NFL record...**at Seattle (12/15)**: Punted four times for 216 yards, with a 54-yard average and a 50-yard net average... registered a long 66-yard punt...vs. San Francisco (12/26): Punted eight times for 368 yards, averaging 46 yards a kick...set the NFL single-season record for most punts downed inside the 20-yard line (50)...vs. Arizona (1/1): Booted seven punts for 337 yards, giving him a new career-high in single season punts (98).... averaged 48.1 yards a kick and a net average of 44.4 vards... kicked his third punt of the season over 70 yards (73).

2015 SEASON: Punted 96 times for 4,601 yards a 47.9-yard average...tallied six touchbacks and placed a career-high 41 punts inside the 20-yard line...led the NFL rankings in net punting average (43.7) and punts downs inside the opponents' 20-yard line... vs. Tampa Bay (12/17): Punted five times for 220 yards, a 44-yard average and 44-yard net average...placed three punts inside the 20-yard line...**vs. Detroit (12/13):** Punted six times for 284 yards for a 47.3-yard average and 45.5-yard net average... placed four punts inside the 20-yard line and had a long of 61 yards...vs. Arizona (12/6): Punted eight times for 436 yards, a 54.5-yard average and 48.3-yard net average...placed five punts inside the 20-yard line and had a long of 68 yards...also handled kickoff duties in addition to punting and tallied two kickoffs...vs. Chicago (11/15): Punted six times for 296 yards, a 49.3-yard

average, 47.8-yard net and placed three punts inside the 20-yard line...tallied a long punt of 60

Most Punts Downed Inside 20-Yard Line in										
NFL History (Single-Season)										
1. Johnny Hekker/Rams:	50 ((2016))							
2. Dave Zastudil/Cardinals:	46	2012)							
Dustin Colquitt/Chiefs:	45 ((2016) (2012) (2012))							

yards...vs. San Francisco (11/1): Tallied a long punt of 60 yards, his longest of the season...finished with eight punts for 436 yards, a 54.5-yard average and 49.8-yard net, and placed three punts inside the 20-yard line...vs. Cleveland (10/25): Punted five times for 244 yards for a 48.0-yard average and 48.0-yard net...placed three punts inside the 20-yard line and had a long of 56 yards...at Green Bay (10/11): Completed a 20-yard pass to S Cody Davis on a fake punt conversion...marked his second-longest pass completion of his career...punted four times for 181 yards...placed one punt inside the 20-yard line and had a long of 51 yards...4 at Arizona (10/4): Punted seven times for 348 yards, a 49.7-yard average and 45.1-yard net...had a long punt of 57 yards...at Washington (9/20): Punted eight times for 381 yards, a 47.6-yard average and 46.1-yard net...tallied a long of 53 yards and placed four punts inside the 20-yard line.

2014 SEASON: Finished the season with a 46.5-yard gross average for eighth in the league and registered the fourth best single-season total in Rams history...vs. Seattle (10/19): Connected with RB Benny Cunningham on an 18-yard pass in punt formation to convert a fourth-and-3 on the St. Louis 18-yard line with 2:55 left to play ... marked his fifth career pass, first of the season...punted three times for 153 yards, a 44.7-yard average... at Kansas City (10/26): Punted six times for 324 yards, a 54.0yard average...tallied a long of 60 yards... at Arizona (11/9): Punted seven times for 305 yards, a 43.6-yard average. **at San Diego (11/23):** Connected with WR Stedman Bailey on an 19-yard pass in punt formation to convert a fourth-and-4...marked his sixth career pass, second of the season ... punted four times for 178 yards, a 44.5-yard average ... tallied a long of 57 yards ... vs. Oakland (11/30/14): Punted six times for 275 yards, a 45.8-yard average...tallied a long of 60 yards...at Washington (12/7/14): Connected with TE Cory Harkey for a two-point conversion... punted four times for 174 yards, a 43.5-yard average ... tallied a long of 61 yards...

2013 SEASON: Earned Pro Bowl and First-Team All-Pro honors after recording the highest single-season net average (44.2) in NFL history...finished with a 46.3-yard gross average for 10th in the league and was the fourth best single-season total in Rams history...opponents averaged just 2.6 yards per return, the best total in the NFL in 2013...also added two special teams tackles...vs. Arizona (9/8): Punted three times for 147 yards... placed one inside the 20-vard line and had one touchback... only one punt was returned and it went for a 1-yard gain...vs. San Francisco (9/26): Notched a career-high 11 punts for 490 yards...averaged 44.5 yards per punt and registered a long of 60 yards...placed six punts inside the 20-yard line and one touchback...vs. Jacksonville (10/6): Punted seven times for 286 yards, a 40.9-yard average and 40.1-yard net...placed two punts inside the 20-yard line and tallied a long of 56 yards...at Houston (10/13): Punted three times for 135 yards...placed one punt inside the 20-yard line...at Carolina (10/20): Punted four times for 159 yards...vs. Tennessee (11/3): Punted five times for 242 yards for a 48.4-yard average and 46.8-yard net average...he placed one punt inside the 20-yard line and had a long of 57 yards...at Indianapolis (11/10): Punted five times for 242 yards, including a long of 61 yards...averaged 48.4 yards per punt, a 43.4 net average...**vs. Chicago (11/24):** Punted two times for 97 yards... his 43.7 net average leads the NFL...**at San Francisco (12/1):** Punted five times for 244 yards, including a long of 54 yards... registered an average of 48.8 yards, a 47.8 yard net...continues to lead the NFL in net average (44.0)...**at Arizona (12/8):** Punted five times for 257 yards, a 51.4 yard average and 42.8-yard net average...tallied two touchbacks and a long of 64 yards...vs. New Orleans (12/15): Punted four times for 167 yards, a 41.8-yard average and 41.8-yard net average...registered a long of 52 yards and placed two punts inside the 20-yard line...continues to lead the NFL in net puntis inside the 20-yard interrice to lead the NFL in net punting average (43.8)...added one special teams tackle...**vs. Tampa Bay (12/22):** Punted two times for 88 yards for a 44-yard average and 44-yard net average...**at Seattle (12/29):** Punted seven times for 337 yards, a 48.1 average and 48.4 yard net average.

2012 SEASON: Finished his first NFL campaign with a 45.8-yard gross average and a net average of 39.9 yards per attempt...

both of those numbers are the fourth best for a season in Rams history...at Detroit (9/9): Punted five times for 241 yards, a 48.2yard average and 37.6-yard net...placed one punt inside the 20-yard line and recorded a long of 57 yards...vs. Washington (9/16): Punted three times for 163 yards, a 54.3-yard average and 48.7-yard net, placed one inside the 20-yard line and had a long of 66 yards...at Chicago (9/23): Punted six times for 279 yards, a 46.5-yard average and a long of 56 yards...ranked third in the NFC in punting average with a 48.8 average in three games...vs. Seattle (9/30): Threw a two-yard touchdown pass to WR Danny Amendola on a fake field goal play ... no Rams punter has thrown a touchdown pass since the merger ... punted four times for 156 yards, a 39-yard average and 38.8-yard net...placed one inside the 20...vs. Arizona (10/4): Punted a season-high seven times for 398 yards, including a season-long of 68 yards...averaged 56.9 yards per punt, setting a franchise single-game record... placed three punts inside the 20-yard line...also made one special teams tackle...**at Miami (10/14):** Punted three times for 135 yards with a long of 56 yards...averaged 45 yards per punt with a 38.3 net...placed two inside the 20-yard line...**vs. Green Bay (10/21):** Punted two times for 99 yards, a 49.5-yard average and 42-yard net...tallied a long of 55 yards..**vs. New England (10/28):** Punted four times for 195 yards, a 48.8-yard average and 44.8-yard net... placed one kick inside the 20 and tallied a long of 50 yards ... at San Francisco (11/11): Threw a 21-yard completion to S Rodney McLeod on fourth-and-four from the St. Louis 10-yard line with :49 left in the half on a fake punt...marked his second pass completion this season and McCleod's first career reception...on a second fake punt, completed a 19-yard pass to TE Lance Kendricks... the play pushed his passing totals to two-for-two for 40 yards on the day, and also marks his third completion this season ... punted four times for 147 yards for a 36.8-yard average, 31-yard net and placed one inside the 20-yard line...**vs. New York Jets (11/18):** Punted five times for 251 yards, a 50.2-yard average, 44.4-yard net...placed one inside the 20-yard line and had a long of 57 yards...at Arizona (11/25): Punted six times for 260 yards, a 43.3yard average and 33.5-yard net...tallied a long of 48 yards and placed one inside the 20-yard line...vs. San Francisco (12/2): Punted a season-high nine times for 388 yards for a 43.1-yard average and 42.4-yard net...tallied a long of 63 yards and placed three punts inside the 20-yard line ... at Buffalo (12/9): Punted eight times for 302 yards, a 37.8-yard average and 32.3-yard net... placed two punts inside the 20-yard line and tallied a long of 50 yards...vs. Minnesota (12/16): Punted four times for 164 yards... placed one punt inside the 20-yard line and had a long of 55 yards....at Tampa Bay (12/23): Punted seven times for 335 yards, a 47.9-yard average and 46.9-yard net. Hekker placed two punts inside the 20-yard line and tallied a long of 57 yards...at Seattle (12/30): Punted five times for 243 yards and finished with a net average of 40.2 yards and a gross average of 48.6 yards.

COLLEGE: Four-year starter, finished his career as one of Oregon State's most prolific punters in history...the third-best career punt yardage average at OSU at 41.3 yards per punt... set the single-game school record with a 52.5-yard average (6-315) at Utah in 2011...earned College Football Performance Award Punter of the Week...semi-finalist for the Ray Guy Award in 2009...52 career punts of 50+ yards, including 17 as a senior in 2011 when he had six different games with at least one punt of 60+ yards...earned Pac-12 Conference honorable mention...87 career punts downed inside the 20-yard line ...named the Sun Bowl Special Teams MVP in 2008 after averaging 45 yards on 10 punts...also the holder on placekicks for three years...two-time Pac-10 All-Academic selection.

PERSONAL: Has a degree in general science...serves as the Rams' Ambassador for "Fuel Up To Play 60," the joint NFL-National Dairy Council Health and Wellness program for students...served as the state ambassador for Special Olympics in Illinois and Missouri...also on the board for Team Activities for Special Kids (TASK), a year-round instructional sports program that provides athletic and social opportunities to kids with special needs...serves as a Waterboys Ambassador, which supports providing clean, accessible drinking water to rural communities in East Africa...married to Makayla, they have one son, Jett.

JOHNNY HEKKER NFL STATISTICS



				REGUL	AR SEA	SON						
			Punting			Орр	Ret.	Net				
Year	Team	Games	No.	Yards	Avg.	Ret.	Yards	Yards	TB	120	Lon	g Block
2012	St. Louis Rams	16	82	3,756	45.8	41	402	3,274	4	22	68	0
2013	St. Louis Rams	16	78	3,609	46.3	30	79	3,450	4	19	64	0
2014	St. Louis Rams	16	80	3,721	46.5	28	192	3,429	5	33	61	1
2015	St. Louis Rams	16	96	4,601	47.9	40	289	4,192	6	41	68	0
2016	Los Angeles Rams	16	98	4,680	47.8	35	152	4,508	1	51	78	0
<u>2017</u>	Los Angeles Rams	16	65	3,113	47.9	25	152	2,881	4	30	70	0
Totals		96	499	23,480	47.1	199	1,266	21,734	24	196	78	1
				F	Passing							
Year	Team	Att.	Comp.	Pct.	Yards	Yards/Att.	TD	Int.	Long	Sack-Yar	ds	Rating
2012	St. Louis Rams	3	3	100.0	42	14.0	1	0	21	0-0		158.3
2013	St. Louis Rams	1	0	0.0	0	0.0	0	0	0	0-0		39.6
2014	St. Louis Rams	2	2	100.0	37	18.5	0	0	19	0-0		118.8
2015	St. Louis Rams	4	1	25.0	20	5.0	0	0	20	0-0		47.9
2016	Los Angeles Rams	2	1	50.0	4	2.0	0	0	4	0-0		56.3
<u>2017</u>	Los Angeles Rams	3	2	66.7	34	11.3	0	0	28	0-0		104.9
Totals	Ū.	15	9	60.0	137	9.1	1	0	28	0-0		112.4
				POS	TSEASO	N						
			Punting			Орр	Ret.	Net				
Year	Team	Games	No.	Yards	Avg.	Ret.	Yards	Yards	TB	120	Lon	g Block
<u>2017</u>	Los Angeles Rams	1	5	218	43.6	1	4	214	0	5	66	0
Totals	-	1	5	218	43.6	1	4	214	0	5	66	0

Additional Career Statistics: Threw one touchdown pass to WR Danny Amendola vs. Seattle (9/30/12), Connected with TE Cory Harkey for a two-point conversion...connected with RB Benny Cunningham on an 18-yard pass in punt formation to convert a fourth-and-3 on the St. Louis 18-yard line (10/19/14)...connected with WR Stedman Bailey on an 19-yard pass in punt formation to convert a fourth-and-4 (11/23/14)... connected with S Cody Davis for 20-yard reception to convert a fourth-and-2 at Green Bay (10/11/15)...connected with RB Chase Reynolds for a fourth-and-2 at Green Bay (10/11/15)...connected with RB Chase Reynolds for a fourth-and-2 at Green Bay (10/11/15)...connected with RB Chase Reynolds for a fourth-and-2 at Green Bay (10/11/15)...connected with RB Chase Reynolds for a fourth-and-2 at Green Bay (10/11/15)...connected with RB Chase Reynolds for a fourth-and-2 at Green Bay (10/11/15)...connected with RB Chase Reynolds for a fourth-and-2 at Green Bay (10/11/15)...connected with RB Chase Reynolds for a fourth-and-2 at Green Bay (10/11/15)...connected with RB Chase Reynolds for a fourth-and-2 at Green Bay (10/11/15)...connected with RB Chase Reynolds for a fourth-and-2 at Green Bay (10/11/15)...connected with RB Chase Reynolds for a fourth-and-2 at Green Bay (10/11/15)...connected with RB Chase Reynolds for a fourth-and-2 at Green Bay (10/11/15)...connected with RB Chase Reynolds for a fourth-and-2 at Green Bay (10/11/15)...connected with RB Chase Reynolds for a fourth-and-2 at Green Bay (10/11/15)...connected with RB Chase Reynolds for a fourth-and-2 at Green Bay (10/11/15)...connected with RB Chase Reynolds for a fourth-and-2 at Green Bay (10/11/15)...connected with RB Chase Reynolds for a fourth-and-2 at Green Bay (10/11/15)...connected with RB Chase Reynolds for a fourth-and-2 at Green Bay (10/11/15)...connected with RB Chase Reynolds for a fourth-and-2 at Green Bay (10/11/15)...connected with RB Chase Reynolds for a fourth-and-2 at Green Bay (10/11/15)...connected with RB Chase Reynolds for a fourth-and-2 a a four-yard reception to convert a fourth-and-one vs. Arizona (1/1/17)

Special Teams Tackles: 2012 (1), 2013 (1), 2015 (1), 2017 (1).

Regular Season Single Game Highs:

Punts – 11, vs. San Francisco (9/26/13) Long – 78, at New York Jets (11/13/16) Yards – 490, vs. San Francisco (9/26/13)

Postseason Single Game Highs: Punts – 5, vs. Atlanta (1/6/18, NFC Wild Card) Long – 66, vs. Atlanta (1/6/18, NFC Wild Card) Yards – 214, vs. Atlanta (1/6/18, NFC Wild Card)

JOHNNY HEKKER GAME-BY-GAME



2017 Los	Rams	0nn	0nn	Net	Net							
Game Ind 9/10 Was 9/17 at SF 9/21	W/L W L W	No 5 4 2	Yds 218 182 113	Opp Avg 43.6 45.5 56.5	Opp Ret 3 2 2	Yds 0 13 9	Yds 218 169 104	Avg 43.6 42.3 52.0	TB 0 0 0	120 5 1 0	Lg 47 55 64	Bik 0 0 0
at Dal 10/1 Sea 10/8 at Jax 10/15 Ari 10/22	W L W W	2 3 7 2	108 136 322 119	54.0 45.3 46.0 59.5	1 1 1	0 10 0 9	108 126 302 110	54.0 42.0 43.1 55.0	0 0 1 0	2 0 4 2	62 62 67 65	0 0 0 0
at NYG 11/5 Hou 11/12 at Min 11/19	W W L	2 4 6	75 205 254	37.5 51.3 42.3	0 1 1	0 17 9	75 168 245	37.5 42.0 40.8	0 1 0	1 0 4	38 55 56	0 0 0
NO 11/26 at Ari 12/2 Phi 12/10 at Sea 12/17	W W L W	3 4 5 5	138 207 282 213	46.0 51.8 56.4 42.6	0 2 3 2	0 12 11	138 195 251 195	46.0 48.8 50.2 39.0	0 0 1	3 0 3 2	50 70 64	0 0 0
at Sea 12/17 at Ten 12/24 <u>SF 12/31</u> Totals	W L 11-5	3 4 7 65	213 200 <u>341</u> 3,113	42.0 50.0 48.7 47.9	2 2 3 25	18 12 <u>32</u> 152	195 168 <u>309</u> 2,881	42.0 309 44.3	0 1 0 4	2 1 2 30	49 57 58 70	0 0 0 0
2017 Postse							,		-			
Atl 1/6/18 Totals	0-1	5 5	218 218	43.6 43.6	1 1	4 4	214 214	42.8 42.8	0 0	5 5	66 66	<u>0</u>

2016 Los Angeles Rams

				Opp	Орр	Net	Net					
Game	W/L	No	Yds	Avg	Ret	Yds	Yds	Avg	TΒ	120	Lg	Blk
at SF 9/12	L	10	431	43.1	2	11	420	42.0	0	4	54	0
Sea 9/18	W	6	237	39.5	0	0	237	39.5	0	6	52	0
at TB 9/25	W	5	256	51.2	2	26	230	46.0	0	2	64	0
at Ari 10/2	W	6	277	46.2	3	23	254	42.3	0	3	55	0
Buf 10/9	L	2	109	54.5	2	-2	111	55.5	0	1	57	0
at Det 10/16	L	2	94	47.0	1	4	90	45.0	0	0	54	0
NYG 10/23	L	7	320	45.7	4	11	309	44.1	0	6	58	0
Car 11/6	L	5	243	48.6	0	0	223	44.6	1	2	75	0
at NYJ 11/13	W	7	362	51.7	4	10	352	50.3	0	4	78	0
Mia 11/20	L	8	364	45.5	1	1	363	45.4	0	5	61	0
at NO 11/27	L	6	294	49.0	2	8	286	47.7	0	2	68	0
at NE 12/4	L	8	430	53.8	6	7	423	52.9	0	5	76	0
Atl 12/11	L	7	340	48.6	0	0	340	48.6	0	6	57	0
at Sea 12/15	L	4	216	54.0	2	16	200	50.0	0	0	66	0
SF 12/24	L	8	368	46.0	2	9	359	44.9	0	4	53	0
Ari 1/1/17	L	7	336	48.1	4	26	311	44.4	0	1	73	0
Totals	4-12	98	4,680	47.8	35	152	4,508	46.0	1	51	78	0

JOHNNY HEKKER GAME-BY-GAME CONT.

2014 St. Louis Rams



2015 St. L	ouis	Ran	ns	Орр	Орр	Net	Net					
Game Sea 9/13 at Was 9/20 Při 9/27 at Ari 10/4 at GB 10/11 Cle 10/25 SF 11/1 at Min 11/8 Chi 11/15 at Bal 11/22 at Cin 11/29 Ari 12/6 Det 12/13 TB 12/17 at SE 12/27 at SE 1/3 Totals	₩₩ L L W L W L W L U U W W W L L W W W L L V W W W L L V W W W L V W W W L 7-9	NO 3847458868586565 96	Yds 142 381 170 348 181 244 436 372 296 367 225 436 284 220 240 259 4,601	Avg 47.3 47.6 42.5 49.7 45.3 48.8 54.4 46.5 49.3 45.0 54.5 47.3 45.0 54.5 47.3 44.0 51.8 47.9	Ret 2 5 0 5 2 2 5 4 3 3 2 2 0 2 0 40	Yds 63 12 0 32 9 4 38 40 9 5 16 30 11 0 20 0 289	Yds 79 381 150 316 152 240 398 332 287 342 189 386 273 220 220 239 4,192	Avg 26.3 46.1 37.5 45.1 38.0 49.8 41.5 47.8 42.8 37.8 45.5 44.0 36.7 47.8 43.7	TB 0 1 0 1 0 0 0 0 1 1 1 0 0 0 1 1 6	120 0 4 2 2 1 3 4 2 3 4 1 5 4 3 2 1 41	Lg 55 52 57 56 60 63 60 63 66 68 61 49 50 88 68 68	Blk 0 0 0 0 0 0 0 0 0 0 0 0 0 0 0 0 0 0 0
2013 St. L Game Ari 9/8 at Atl 9/15 at Dal 9/22 SF 9/26 Jax 10/6 at Hou 10/13 at Car 10/20 Sea 10/28 Ten 11/3 at Ind 11/10 Chi 11/24 at SF12/1 at Ari 12/8 NO 12/15 TB 12/22 at Sea 12/29 Totals	.ouis W/L U U U U U U U U U U U U U U U U U U U	Ran No 3 6 5 11 7 3 4 4 5 5 2 5 5 4 2 7 7 8	NS Yds 147 298 238 490 286 135 159 182 242 242 242 242 244 257 167 88 337 3,609	Opp 49.0 49.7 47.6 44.5 40.9 45.0 39.8 45.5 48.4 45.5 48.4 48.5 48.8 51.4 41.8 51.4 41.0 48.1 46.3	Opp Ret 1 2 4 1 4 2 1 3 2 3 1 2 2 0 0 2 30	Net Yds 1 4 16 0 5 6 -1 9 8 25 0 5 3 0 0 -2 79	Net Yds 126 294 222 470 160 173 234 217 97 239 214 167 88 339 3,450	Avg 42.0 49.0 44.4 42.7 40.1 43.0 40.0 43.3 46.8 43.4 48.5 47.8 42.8 41.8 41.0 48.4 44.2	TB 1 0 1 0 0 0 0 0 0 0 0 0 0 0 0 0 0 0 0	I20 1 0 0 6 2 1 0 2 1 1 0 2 1 1 1 1 1 1 1 1	Lg 55 63 57 60 56 77 52 55 76 1 51 54 64 52 46 58 64	Blk 0 0 0 0 0 0 0 0 0 0 0 0 0 0 0 0 0 0 0

				Opp	Opp	Net	Net					
Game	W/L	No	Yds	Avg	Ret	Yds	Yds	Avg	TΒ	120	Lg	Blk
Min 9/7	L	6	279	46.5	1	6	273	45.5	0	2	57	0
at TB 9/14	W	2	98	49.0	1	0	98	49.0	0	1	53	0
Dal 9/21	L	1	24	24.0	0	Ó	24	24.0	0	1	24	0
Phi 10/5	Ē	4	166	41.5	1	23	143	28.6	Ō	2	56	1
SF 10/13	Ē	8	351	43.9	5	29	322	40.3	õ	2	56	ò
Sea 10/19	Ŵ	3	153	51.0	ž	19	134	51.0	õ	1	56	ŏ
at KC 10/26	Ë	6	324	54.0	4	27	277	46.2	1	1	60	ŏ
at SF 11/2	Ŵ	ĕ	281	46.8	1	12	249	41.5	1	2	60	ŏ
at Ari 11/9	Ĺ	7	305	43.6	1	8	277	39.6	1	2	57	Õ
Den 11/16	Ŵ	6	260	43.3	1	ŏ	260	43.3	ò	4	54	ŏ
at SD 11/23	Ë	4	178	44.5	1	ŏ	178	44.5	õ	2	57	ŏ
Oak 11/30	Ŵ	6	275	45.8	2	4	251	41.8	1	3	60	Õ
at Was 12/7	Ŵ	4	174	43.5	2	3	171	42.8	0	3	61	õ
Ari 12/11	Ë	8	404	50.5	4	54	350	43.8	õ	3	59	ŏ
NYG 12/21	Ē	4	202	50.5	Ó	0	182	45.5	Ō	3	56	Õ
at Sea 12/28	-	5	247	49.4	ž	7	240	48.0	1	1	55	ŏ
Totals	6-10	80	3,721	46.5	28	192	3,429	42.3	5	33	61	1
2012 64 1	ouio E	ama										
2012 St. L	ouis F	Rams	;	0	0	Nat	Net					
				Opp	Opp	Net	Net	A	тр	120	1	DIL
Game	W/L	No	Yds	Avg	Ret	Yds	Yds	Avg	тв	120	Lg	Blk
Game at Det 9/9	W/L L	No 5	Yds 241	Avg 48.2	Ret 5	Yds 53	Yds 188	37.6	0	1	57	0
Game at Det 9/9 Was 9/16	W/L L W	No 5 3	Yds 241 163	Avg 48.2 54.3	Ret 5 1	Yds 53 -3	Yds 188 146	37.6 48.7	0 1	1	57 66	0 0
Game at Det 9/9 Was 9/16 at Chi 9/23	W/L L W L	No 5 3 6	Yds 241 163 279	Avg 48.2 54.3 46.5	Ret 5 1	Yds 53 -3 39	Yds 188 146 220	37.6 48.7 36.7	0 1 1	1 1 1	57 66 56	0 0 0
Game at Det 9/9 Was 9/16 at Chi 9/23 Sea 9/30	W/L L W L W	No 5 3 6 4	Yds 241 163 279 156	Avg 48.2 54.3 46.5 39.0	Ret 5 1 3 2	Yds 53 -3 39 1	Yds 188 146 220 155	37.6 48.7 36.7 38.8	0 1 1 0	1 1 1 1	57 66 56 48	0 0 0 0
Game at Det 9/9 Was 9/16 at Chi 9/23 Sea 9/30 Ari 10/4	W/L L W L W W	No 5 3 6 4 7	Yds 241 163 279 156 398	Avg 48.2 54.3 46.5 39.0 56.9	Ret 5 1 3 2 5	Yds 53 -3 39 1 76	Yds 188 146 220 155 322	37.6 48.7 36.7 38.8 46.0	0 1 1 0 0	1 1 1 1 3	57 66 56 48 68	0 0 0 0
Game at Det 9/9 Was 9/16 at Chi 9/23 Sea 9/30 Ari 10/4 at Mia 10/14	W/L L W L W L	No 5 3 6 4 7 3	Yds 241 163 279 156 398 135	Avg 48.2 54.3 46.5 39.0 56.9 45.0	Ret 5 1 3 2 5 0	Yds 53 -3 39 1 76 0	Yds 188 146 220 155 322 115	37.6 48.7 36.7 38.8 46.0 38.3	0 1 1 0 0	1 1 1 3 2	57 66 56 48 68 56	0 0 0 0 0
Game at Det 9/9 Was 9/16 at Chi 9/23 Sea 9/30 Ari 10/4 at Mia 10/14 GB 10/21	W/L L W L W L L L	No 5 3 6 4 7 3 2	Yds 241 163 279 156 398 135 99	Avg 48.2 54.3 46.5 39.0 56.9 45.0 49.5	Ret 5 1 3 2 5 0 1	Yds 53 -3 39 1 76 0 15	Yds 188 146 220 155 322 115 84	37.6 48.7 36.7 38.8 46.0 38.3 42.0	0 1 1 0 0 1 0	1 1 1 3 2 1	57 66 56 48 68 56 55	0 0 0 0 0 0
Game at Det 9/9 Was 9/16 at Chi 9/23 Sea 9/30 Ari 10/4 at Mia 10/14 GB 10/21 NE 10/28	W/L L W L W L L L L	No 5 3 6 4 7 3 2 4	Yds 241 163 279 156 398 135 99 195	Avg 48.2 54.3 46.5 39.0 56.9 45.0 49.5 48.8	Ret 5 1 3 2 5 0 1	Yds 53 -3 39 1 76 0 15 16	Yds 188 146 220 155 322 115 84 179	37.6 48.7 36.7 38.8 46.0 38.3 42.0 44.8	0 1 1 0 0 1 0 0	1 1 1 3 2 1 1	57 66 56 48 68 56 55 50	0 0 0 0 0 0 0
Game at Det 9/9 Was 9/16 at Chi 9/23 Sea 9/30 Ari 10/4 at Mia 10/14 GB 10/21 NE 10/28 at SF 11/11	W/L L W L W L U L U T	No 5 3 6 4 7 3 2 4 4	Yds 241 163 279 156 398 135 99 195 147	Avg 48.2 54.3 46.5 39.0 56.9 45.0 49.5 48.8 36.8	Ret 5 1 3 2 5 0 1	Yds 53 -3 39 1 76 0 15 16 23	Yds 188 146 220 155 322 115 84 179 124	37.6 48.7 36.7 38.8 46.0 38.3 42.0 44.8 31.0	0 1 1 0 0 1 0 0 0 0	1 1 1 3 2 1 1	57 66 56 48 68 56 55 50 45	0 0 0 0 0 0 0 0
Game at Det 9/9 Was 9/16 at Chi 9/23 Sea 9/30 Ari 10/4 at Mia 10/14 GB 10/21 NE 10/28 at SF 11/11 NYJ 11/18	W/L L W L W L L L T -	No 5 3 6 4 7 3 2 4 4 5	Yds 241 163 279 156 398 135 99 195 147 251	Avg 48.2 54.3 46.5 39.0 56.9 45.0 49.5 48.8 36.8 50.2	Ret 5 1 3 2 5 0 1 3 2 3	Yds 53 -3 39 1 76 0 15 16 23 29	Yds 188 146 220 155 322 115 84 179 124 222	37.6 48.7 36.7 38.8 46.0 38.3 42.0 44.8 31.0 44.4	0 1 1 0 0 1 0 0 0 0	1 1 1 1 3 2 1 1 1 1	57 66 56 48 68 56 55 50 45 57	0 0 0 0 0 0 0 0 0
Game at Det 9/9 Was 9/16 at Chi 9/23 Sea 9/30 Ari 10/4 at Mia 10/14 GB 10/21 NE 10/28 at SF 11/11 NYJ 11/18 at Ari 11/25	W/L W W W W W L L T W	No 53647324456	Yds 241 163 279 156 398 135 99 195 147 251 260	Avg 48.2 54.3 46.5 39.0 56.9 45.0 49.5 48.8 36.8 50.2 43.3	Ret 5 1 3 2 5 0 1 3 2 3 4	Yds 53 -3 39 1 76 0 15 16 23 29 59	Yds 188 146 220 155 322 115 84 179 124 222 201	37.6 48.7 36.7 38.8 46.0 38.3 42.0 44.8 31.0 44.4 33.5	0 1 1 0 0 1 0 0 0 0 0	1 1 1 1 3 2 1 1 1 1 1	57 66 58 68 56 55 50 45 57 48	
Game at Det 9/9 Was 9/16 at Chi 9/23 Sea 9/30 Ari 10/4 at Mia 10/14 GB 10/21 NE 10/28 at SF 11/11 NYJ 11/18 at Ari 11/25 SF 12/2	WL L W L U W L L L L T - W W	No 536473244569	Yds 241 163 279 156 398 135 99 195 147 251 260 388	Avg 48.2 54.3 46.5 39.0 56.9 45.0 49.5 48.8 36.8 50.2 43.3 43.1	Ret 5 1 3 2 5 0 1 3 2 3 4 2	Yds 53 -3 39 1 76 0 15 16 23 29 59 6	Yds 188 146 220 155 322 115 84 179 124 222 201 382	37.6 48.7 36.7 38.8 46.0 38.3 42.0 44.8 31.0 44.4 33.5 42.4	0 1 1 0 0 1 0 0 0 0 0 0 0	1 1 1 1 3 2 1 1 1 1 3	57 66 56 48 68 56 55 50 45 57 48 63	
Game at Det 9/9 Was 9/16 at Chi 9/23 Sea 9/30 Ari 10/4 at Mia 10/14 GB 10/21 NE 10/28 at SF 11/11 NYJ 11/18 at Ari 11/25 SF 12/2 at Buf 12/9	W/L L W L L L L L L L L W W W W	No 5364732445698	Yds 241 163 279 156 398 135 99 195 147 251 260 388 302	Avg 48.2 54.3 46.5 39.0 56.9 45.0 49.5 48.8 36.8 50.2 43.3 43.1 37.8	Ret 5 1 3 2 5 0 1 3 2 3 4 2 4	Yds 53 -3 39 1 76 0 15 16 23 29 59 6 44	Yds 188 146 220 155 322 115 84 179 124 222 201 382 258	37.6 48.7 36.7 38.8 46.0 38.3 42.0 44.8 31.0 44.4 33.5 42.4 32.3	0 1 1 0 0 1 0 0 0 0 0 0 0 0	1 1 1 1 3 2 1 1 1 1 3 2	57 66 56 48 68 55 50 45 57 48 63 50	
Game at Det 9/9 Was 9/16 at Chi 9/23 Sea 9/30 Ari 10/4 at Mia 10/14 GB 10/21 NE 10/28 at SF 11/11 NYJ 11/18 at Ari 11/25 SF 12/2 at Buf 12/9 Min 12/16	W/L L W L W W L L L T - W W W L	No 53647324456984	Yds 241 163 279 156 398 135 99 195 147 251 260 388 302 164	Avg 48.2 54.3 46.5 39.0 56.9 45.0 49.5 48.8 36.8 50.2 43.3 43.1 37.8 41.0	Ret 5 1 3 2 5 0 1 3 2 3 4 2 4 1	Yds 53 -3 39 1 76 0 15 16 23 299 6 44 15	Yds 188 146 220 155 322 115 84 179 124 222 201 382 258 149	37.6 48.7 36.7 38.8 46.0 38.3 42.0 44.8 31.0 44.4 33.5 42.4 32.3 37.3	0 1 1 0 0 1 0 0 0 0 0 0 0 0 0 0 0	1 1 1 1 3 2 1 1 1 1 3 2 1	57 66 56 48 68 55 50 45 57 48 63 50 55	
Game at Det 9/9 Was 9/16 at Chi 9/23 Sea 9/30 Ari 10/4 at Mia 10/14 GB 10/21 NE 10/28 at SF 11/11 NYJ 11/18 at Ari 11/25 SF 12/2 at Buf 12/9 Min 12/16 at TB 12/23	W/L L W L L L L L L L L W W W W	No 536473244569847	Yds 241 163 279 156 398 135 99 195 147 251 260 388 302 164 335	Avg 48.2 54.3 46.5 39.0 56.9 45.0 49.5 48.8 36.8 50.2 43.3 43.1 37.8 41.0 47.9	Ret 5 1 3 2 5 0 1 3 2 3 4 2 4 1 3	Yds 53 -3 39 1 76 0 15 16 23 29 9 6 44 15 7	Yds 188 146 220 155 322 115 84 179 124 222 201 382 258 149 328	37.6 48.7 36.7 38.8 46.0 38.3 42.0 44.8 31.0 44.8 31.0 44.4 33.5 42.4 32.3 37.3 46.9	0 1 1 0 0 1 0 0 0 0 0 0 0 0 0 0 0 0 0	$ \begin{array}{c} 1 \\ 1 \\ 1 \\ 1 \\ 3 \\ 2 \\ 1 \\ 1 \\ 1 \\ 1 \\ 3 \\ 2 \\ 1 \\ 1 \\ 1 \\ 3 \\ 2 \\ 1 \\ 1 \\ 2 \\ 1 \\ 2 \\ 1 \\ $	57 66 56 48 68 55 50 45 57 48 63 55 57 57	
Game at Det 9/9 Was 9/16 at Chi 9/23 Sea 9/30 Ari 10/4 at Mia 10/14 GB 10/21 NE 10/28 at SF 11/11 NYJ 11/18 at Ari 11/25 SF 12/2 at Buf 12/9 Min 12/16	W/L L W L W W L L L T - W W W L	No 53647324456984	Yds 241 163 279 156 398 135 99 195 147 251 260 388 302 164	Avg 48.2 54.3 46.5 39.0 56.9 45.0 49.5 48.8 36.8 50.2 43.3 43.1 37.8 41.0	Ret 5 1 3 2 5 0 1 3 2 3 4 2 4 1	Yds 53 -3 39 1 76 0 15 16 23 299 6 44 15	Yds 188 146 220 155 322 115 84 179 124 222 201 382 258 149	37.6 48.7 36.7 38.8 46.0 38.3 42.0 44.8 31.0 44.4 33.5 42.4 32.3 37.3	0 1 1 0 0 1 0 0 0 0 0 0 0 0 0 0 0	1 1 1 1 3 2 1 1 1 1 3 2 1	57 66 56 48 68 55 50 45 57 48 63 50 55	

Own Own Net Net

84 TEMARRICK HEMINGWAY

Tight End // South Carolina St. // Loris, S.C.

Ht./Wt.: 6-5/246 NFL Exp.: 2nd (3rd Rams) GP/GS: 8/0, (Playoffs): (0/0) Birth Date: 7/30/1993 Acquired: D6A-2016 (No. 177)

TRANSACTIONS: Selected in the sixth round of the 2016 draft (177th overall) on 4/30/16.

PRO: Second-year pro spent the 2017 season on injured reserve...joined the team as a sixth-round draft choice in 2016.

2017 SEASON: Placed on reserve/injured (9/2/17).

2016 SEASON: Saw action in eight games while becoming a key contributor on special teams...did not record any statistics.

COLLEGE: Played in 42 games, started 37...caught 91 career passes for 1,062 yards and seven touchdowns...in 2015, started in all 11 games for the Bulldogs...finished second on the team in receptions with 38 for 418 yards and one touchdown...earned SBN All-American Honors and was named to the All-MEAC First Team...named the team's Outstanding Tight End...noted as an effective blocker during his college career...played as a graduate student after earning his undergraduate degree in business management and being selected to participate in the Charleston

County Aviation Authority's inaugural internship program...in 2014, earned All-MEAC first team honors...finished third on the team in receptions for a second straight season with 18 catches for 257 yards and one score...in 2013, was the team's third-leading receiver from his tight end position...hauled in 26 catches for 223 yards and four touchdowns...had his best performance in the FCS playoff game against Furman with four catches for 57 yards and a score...in 2012, played in seven of the team's 11 contests and got the starting nod in two contests...ended the campaign with 11 catches for 164 yards and a touchdown... excelled in the academic arena and was named a Presidential Scholar...redshirted in 2011.

PERSONAL: Attended North Myrtle Beach High School where he was a multiple letter winner in football and was named to All-Region first-team on defense...a business management major... son of Kelly and Anthony Hemingway.

89 HIGBEE

Tight End // Western Kentucky // Clearwater, Fla.

Ht./Wt.: 6-6/255 NFL Exp.: 3rd (3rd Rams) GP/GS: 32/23, (Playoffs): (1/1) Birth Date: 1/1/1993 Acquired: D4A-2016 (No. 110)

TRANSACTIONS: Selected in the fourth round of the 2016 draft (110th overall) on 4/30/16.

PRO: Third-year pro has played in all 32 regular season and one postseason game since being drafted by the Rams in 2016... caught 36 career passes for 380 yards and two touchdowns.

2017 SEASON: Started all 16 games and one postseason contest...tallied a new career-high 25 receptions for 295 yards and one touchdown...at Dallas (10/1): Recorded three receptions for 47 yards...vs. Seattle (10/8): Led the team in receiving yards with a new personal high of 98 yards on four catches...at New York Giants (11/5): Notched one catch for 8 yards and his first touchdown of the season...vs. Houston (11/12): Tallied two catches for 22 yards...vs. New Orleans (11/26): Recorded three catches for 48 yards...Wild Card vs. Atlanta (1/6/18): Totaled one reception for 11 yards.

2016 SEASON: Started six-of-16 games during rookie campaign... hauled in 11 receptions for 85 yards and scored his first career touchdown...at San Francisco (9/13): In his first career NFL game, recorded one reception...at Tampa Bay (9/25): Made first career NFL start at tight end...saw significant action on special teams...at Arizona (10/2): Saw action at tight end and recorded one reception...vs. New York Giants (10/23): Recorded one catch for a four-yard gain...vs. Carolina (11/6): Made second career start at tight end...recorded a career-long 31-yard reception... at New England (12/4): Recorded two catches for 16 yards... vs. Atlanta (12/11): Caught one pass for eight yards...at Seattle (12/15): Hauled in a 15-yard reception...vs. San Francisco (12/26): Recorded two receptions for five yards...scored his first career touchown on a two-yard pass from QB Jared Goff.

COLLEGE: Played in 38 games with 15 starts...earned a midseason addition to the Biletnikoff Watch List in 2015...racked

up a pair of 100-yard receiving games and four touchdowns through the first four games of the year and caught at least one touchdown in six of his nine games, including two, twotouchdowns game...named the John Mackey Award Tight End of the Week following the season opener at Vanderbilt when he caught four passes for 102 yards...as a junior in 2014, he tallied 230 yards on 15 receptions, including four touchdowns...notched a breakout performance at No. 19 Marshall when came up with three-touchdowns on six passes for 99 yards, to earn CFPA honorable mention National Tight End of the Week honors...he was also one of only three tight ends last season to catch at least three touchdowns in a game, joined by FIU's Jonnu Smith and Minnesota's Maxx Williams...became one of just four players in WKU history to catch at least three touchdowns in a single game and the first since 1978 ... in 2013, saw time in seven games and three starts after converting over from wide receiver...finished the year with 13 catches for 169 yards and a touchdown...redshirted in 2012...as a true freshman in 2011, he played in 11 games... finished the regular season with a pair of catches for 92 yards... tallied his first career catch on a 63-yard touchdown grab.

PERSONAL: Named team MVP and team captain for his senior season at East Lake High School...reeled in 42 receptions as a tight end, leading the county in receptions, to total over 540 receiving yards and eight touchdowns in his final season...finished prep career with over 1,100 yards receiving and 18 touchdowns... earned first-team All-County honors as well as being a Pinellas County All-Star his senior year...rated as a two-star recruit by Rivals.com after lettering all four years in football...also earned a pair of letters on the baseball diamond at the varsity level.

TYLER HIGBEE NFL STATISTICS



REGULAR SEASON Receiving Rushing												
				Receivi	ng				Rushi	ng		
Year	Team	G/S	No.	Yards	Avg.	Long	TD	Att.	Yards	Avg.	Long	TD
2016	Los Angeles Rams	16/7	11	85	7.7	31	1	0	0	0.0	0	0
2017	Los Angeles Rams	16/16	25	295	11.8	38	1	0	0	0.0	0	0
Totals	C C	32/23	36	380	10.6	38	2	0	0	0.0	0	0
					POS	TSEASO	N					
				Receivi	ng				Rushi	ng		
Year	Team	G/S	No.	Yards	Ăvg.	Long	TD	Att.	Yards	Ăvg.	Long	TD
2017	Los Angeles Rams	1/1	1	11	11.0	11	0	0	0	0.Ŭ	0	0
Totals	0	1/1	1	11	11.0	11	0	0	0	0.0	0	0

TYLER HIGBEE GAME-BY-GAME



2017 Los Angeles Rams Receiving Rushing Game W/L P/S No. Yards Avg. Long TD Att. Yards Avg. Long TD														
Game	W/L	P/S			A.v.a	Long	TD			Ävg.	Lona	TD		
	W													
Ind 9/10		1/1	2	17	8.5	9	0	0	0	0.0	0	0		
Was 9/17	L	1/1	0	0	0.0	0	0	0	0	0.0	0	0		
at SF 9/21	W	1/1	1	4	4.0	4	0	0	0	0.0	0	0		
at Dal 10/1	W	1/1	3	47	15.7	29	0	0	0	0.0	0	0		
Sea 10/8	L	1/1	4	98	24.5	35	0	0	0	0.0	0	0		
at Jax 10/15	W	1/1	1	0	0.0	0	0	0	0	0.0	0	0		
Ari 10/22	W	1/1	3	13	4.3	5	0	0	0	0.0	0	0		
at NYG 11/5	Ŵ	1/1	1	8	8.0	8t	Ĩ	Ō	õ	0.0	Õ	Õ		
Hou 11/12	Ŵ	1/1	2	22	11.0	15	Ó	Ō	õ	0.0	Õ	Ō		
at Min 11/19	i.	1/1	1	5	5.0	5	Ō	Ō	õ	0.0	Õ	Ō		
NO 11/26	Ŵ	1/1	3	48	16.0	38	ŏ	ŏ	ŏ	0.0	ŏ	ŏ		
at Ari 12/2	Ŵ	1/1	1	1	6.0	6	Ō	Ō	õ	0.0	Õ	Ō		
Phi 12/10	ï	1/1	Ö	Ó	0.0	ŏ	ŏ	ŏ	ŏ	0.0	ŏ	ŏ		
at Sea 12/17	Ŵ	1/1	ĭ	12	12.0	12	ŏ	ŏ	ŏ	0.0	ŏ	ŏ		
at Ten 12/24	Ŵ	1/1	2	15	7.5	10	ŏ	ŏ	ŏ	0.0	ŏ	ŏ		
SF 12/31	ĩ	1/1	ō	0	0.0	0	ŏ	õ	õ	0.0	ŏ	ŏ		
Totals	11-5	16/16	25	295	11.8	38	1	ŏ	ŏ	0.0	ŏ	ŏ		
Totals	11-5	10/10	25	235	11.0	50		•	v	0.0	•	v		
2017 Postseas	~ ~													
Atl 1/6/18		1/1	1	11	11.0	11	0	0	0	0.0	0	0		
			1				0		0		0	0		
Totals	0-1	1/1	1	11	11.0	11	U	0	U	0.0	U	U		

2016 Los Angeles Rams Receiving

2016 Los Angeles Rams												
	Receiving Rushing W/L P/S No. Yards Avg. Long TD Att. Yards Avg. Long											
Game	W/L	P/S	No.	Yards	Avg.	Long	TD	Att.	Yards	Avg.	Long	TD
at SF 9/12	L	1/0	1	2	2.Ō	2	0	0	0	0.Ō	0	0
Sea 9/18	W	1/0	0	0	0.0	0	0	0	0	0.0	0	0
at TB 9/25	W	1/1	0	0	0.0	0	0	0	0	0.0	0	0
at Ari 10/2	W	1/0	0	0	0.0	0	0	0	0	0.0	0	0
Buf 10/9	L	1/0	0	0	0.0	0	0	0	0	0.0	0	0
at Det 10/16	L	1/0	1	4	4.0	4	0	0	0	0.0	0	0
NYG 10/23	L	1/0	0	0	0.0	0	0	0	0	0.0	0	0
Car 11/6	L	1/1	1	31	31.0	31	0	0	0	0.0	0	0
at NYJ 11/13	W	1/1	0	0	0.0	0	0	0	0	0.0	0	0
Mia 11/20	L	1/1	2	4	2.0	3	0	0	0	0.0	0	0
at NO 11/27	L	1/1	0	0	0.0	0	0	0	0	0.0	0	0
at NE 12/4	L	1/0	2	16	8.0	10	0	0	0	0.0	0	0
Atl 12/11	L	1/0	1	8	8.0	8	0	0	0	0.0	0	0
at Sea 12/15	L	1/0	1	15	15.0	0	0	0	0	0.0	0	0
SF 12/24	L	1/1	2	5	2.5	3	1	0	0	0.0	0	0
<u>Ari 1/1/17</u>	L	1/0	0	0	0.0	0	0	0	0	0.0	0	0
Totals	4-12	16/6	11	85	7.7	31	1	0	0	0.0	0	0

32 TROY HILL

Cornerback // Oregon // Youngstown, Ohio

Ht./Wt.: 5-11/183 NFL Exp.: 4th (3rd Rams) GP/GS: 27/7, (Playoffs): (1/1) Birth Date: 8/29/1991 Acquired: W(NE)-2015

TRANSACTIONS: Activated from Rams practice squad (12/13/16)...added to practice squad (11/24/16), after being released from active roster (11/22/16)...acquired by the Rams via waivers from New England (12/31/15)...released from England (12/30/15), after being acquired via waivers from Cincinnati (12/25/15)...released by the Bengals (12/24/15), after spending time on their practice squad...originally signed with Cincinnati as an undrafted free agent (5/8/15).

PRO: Fourth-year pro...played in 27 career games, starting seven at the cornerback position...collected 46 career tackles (42 solo) and recorded seven pass breakups...became a contributor on special teams.

2017 SEASON: Played in 12 games of the regular season with three starts and one postseason start...finished the regular season with 18 tackles and five passes defensed...at San Francisco (9/21): Saw action at corner and on special teams...made one solo tackle and had two passes defensed...at Dallas (10/1): Saw action at corner and on special teams...recorded one special teams tackle...recovered one fumble on a punt return...at Seattle (12/17): Started at cornerback and saw action on special teams... recorded one solo tackle and two passes defensed...at Tennessee (12/24): Started at cornerback and saw action on special teams... recorded nine assisted tackles and one pass defensed...vs. San Francisco (12/31): Started at cornerback and saw action on special teams... recorded nine assisted tackles and one pass defensed...vs. San Francisco (12/31): Started at cornerback and saw action on special teams... recorded six tackles (five solo) and three passes defensed.

2016 SEASON: Saw action in 12 contests and started four at cornerback...spent three weeks on practice squad...finished with 38 tackles (35 solo) and three passes defensed...played a significant role on special teams...vs. Seattle (9/18): Recorded three tackles (three solo)...also defended one pass...at Tampa Bay (9/25): Made his first career NFL start at cornerback... recorded a team-high, and career-high 11 tackles (10 solo), and

defended a pass...at Arizona (10/2): Started at right cornerback... tallied four tackles (three solo)...at Detroit (10/16): Started his third game of the season at cornerback...tallied seven tackles (six solo)...vs. New York Giants (10/23): Started at cornerback... recorded eight solo tackles...vs. Carolina (11/6): Saw significant action at cornerback and on special teams...at New York Jets (11/13): Recorded four solo tackles and one pass defensed...at Seattle (12/15): Promoted from practice squad to active roster... recorded one solo tackle...vs. San Francisco (12/26): Saw significant action on special teams...recorded one special teams tackle.

2015 SEASON: Played in three games with Cincinnati: at Cleveland (12/6), vs. Pittsburgh (12/13), at San Francisco (12/20). **COLLEGE:** As a senior in 2014, finished seventh on the team in tackles (71) but third in unassisted efforts (59)...second-team Pac-12 all-conference choice and 14-game starter ranked second in the league (1.46 avg.) in passes defended and 11th nationally... in 2013, was the Ducks' fifth-leading tackler among their defensive backs assumed the role as the program's top reserve cornerback and nickel-back...finished the year with 29 tackles (21 solo) and four deflected passes...in 2012, appeared in 10 games, with 22 of his 26 tackles being unassisted...in 2011, started six of his 14 appearances...in 2010, worked with the scout team during redshirt season.

PERSONAL: Played defensive back and wide receiver for St. Bonaventure...2009 All-Channel League First-Team Defense...2008 second-team All-State Junior by CalHiSports. com...posted 46 tackles and five interceptions for the Seraphs his junior season in 2008...also returned one kickoff for a touchdown and took one of his five picks back for a score...earned a three-star rating from Scout.com...also a three-star recruit according to Rivals.com and the No. 32 corner in the country...parents: Jim Gilmer and Sandra Jennings...has two brothers and two sisters... majored in general social science.

TROY HILL NFL STATISTICS



	REGULAR SEASON														
			Tackle	es					Inter	ception	s		Fur	nbles	
Year	Team	G/S	Total	Solo	Asst.	Sacks	Yards	Int.	Yards	Long	TD	PD	FF	FR	Yards
2015	Cincinnati Bengals	3/0	2	1	1	0.0	0.0	0	0	0	0	0	0	0	0
2016	Los Angeles Rams	12/4	38	35	3	0.0	0.0	0	0	0	0	3	0	0	0
<u>2017</u>	Los Angeles Rams	12/3	18	8	10	0.0	0.0	0	0	0	0	5	0	0	0
Totals	-	27/7	58	44	14	0.0	0.0	0	0	0	0	8	0	0	0
					P	OSTSE	ASON								
			Tackle	es					Inter	ception	s		Fur	nbles	
Year	Team	G/S	Total	Solo	Asst.	Sacks	Yards	Int.	Yards	Long	TD	PD	FF	FR	Yards
<u>2017</u>	Los Angeles Rams	1/1	5	4	1	0.0	0.0	0	0	0	0	3	0	0	0
Totals	-	1/1	5	4	1	0.0	0.0	0	0	0	0	3	0	0	0

Additional Career Statistics: Special Teams Tackles: RAMS: 2017 (1), 2016 (2)

TROY HILL GAME-BY-GAME



2017 Los Angeles Rams Game W/L P/S T S A Sk Yds Int Yds Lg TD PD FF FR Yds															
Game	W/Ľ	P/S	Т	S	Α	Sk	Yds	Int	Yds	Lg	TD	PD	FF	FR	Yds
Ind 9/10	W						/Susp			-					
Was 9/17	L				Re	eserve	/Susp	ende	ed						
at SF 9/21	W	1/0	1	1	0	0.0	0.0	0	0	0	0	2	0	0	0
at Dal 10/1	W	1/0	0	0	0	0.0	0.0	0	0	0	0	0	0	1	0
Sea 10/8	L	1/0	0	0	0	0.0	0.0	0	0	0	0	0	0	0	0
at Jax 10/15	W					l	nactiv	е							
Ari 10/22	W	1/0	0	0	0	0.0	0.0	0	0	0	0	0	0	0	0
at NYG 11/5	W	1/0	2	2	0	0.0	0.0	0	0	0	0	0	0	0	0
Hou 11/12	W	1/0	0	0	0	0.0	0.0	0	0	0	0	0	0	0	0
at Min 11/19	L						nactive	Э							
NO 11/26	W	1/0	0	0	0	0.0	0.0	0	0	0	0	0	0	0	0
at Ari 12/2	W	1/0	0	0	0	0.0	0.0	0	0	0	0	0	0	0	0
Phi 12/10	L	1/0	2	2	0	0.0	0.0	0	0	0	0	0	0	0	0
at Sea 12/17	W	1/1	1	1	0	0.0	0.0	0	0	0	0	2	0	0	0
at Ten 12/24	W	1/1	9	0	9	0.0	0.0	0	0	0	0	1	0	0	0
<u>SF 12/31</u>	L	1/1	3	2	1	0.0	0.0	0	0	0	0	0	0	0	<u>0</u>
Totals	11-5	12/3	18	8	10	0.0	0.0	0	0	0	0	5	0	1	0
2017 Postse	ason														
<u>Atl 1/6/18</u>	L	1/1	6	<u>5</u> 5	1	0	0	0	0	0	0	3	0	0	0
Totals	0-1	1/1	6	5	1	0	0	0	0	0	0	3	0	0	0

2016 Los Angeles Rams Game W/L P/S T S A Sk Yds Int Yds Lo, TD PD FF FR Yds															
Game	W/L	P/S	Т	S	Α	Sk	Yds	Int	Yds	Lg	TD	PD	FF	FR	Yds
at SF 9/12	L	1/0	0	0	0	0.0	0.0	0	0	Õ	0	0	0	0	0
Sea 9/18	W	1/0	3	3	0	0.0	0.0	0	0	0	0	1	0	0	0
at TB 9/25	W	1/1	11	10	1	0.0	0.0	0	0	0	0	1	0	0	0
at Ari 10/2	W	1/1	4	3	1	0.0	0.0	0	0	0	0	0	0	0	0
Buf 10/9	L	1/0	0	0	0	0.0	0.0	0	0	0	0	0	0	0	0
at Det 10/16	L	1/0	7	6	1	0.0	0.0	0	0	0	0	0	0	0	0
NYG 10/23	L	1/1	8	8	0	0.0	0.0	0	0	0	0	0	0	0	0
Car 11/6	L	1/0	0	0	0	0.0	0.0	0	0	0	0	0	0	0	0
at NYJ 11/13	W	1/0	4	4	0	0.0	0.0	0	0	0	0	1	0	0	0
Mia 11/20	L					De	eclared	d Inad	ctive						
at NO 11/27	L					Pr	actice	Squa	ad						
at NE 12/4	L						actice								
Atl 12/11	L					Pr	actice	Squa	ad						
at Sea 12/15	L	1/0	1	1	0	0.0	0.0	Ó	0	0	0	0	0	0	0
SF 12/24	L	1/0	0	0	0	0.0	0.0	0	0	0	0	0	0	0	0
<u>Ari 1/1/17</u>	L	0/0	0	0	0	0.0	0.0	0	0	0	0	0	0	0	0
Totals	4-12	12/3	38	35	3	0.0	0.0	0	0	0	0	3	0	0	0

27 JOHNSON

Defensive Back // Georgia Tech // Columbus, Ohio

Ht./Wt.: 6-1/210 NFL Exp.: 3rd (3rd Rams) GP/GS: 10/0, (Playoffs): (1/0) Birth Date: 5/16/1992 Acquired: FA-2016

TRANSACTIONS: Activated from the practice squad (12/13/17)... released (11/7/17)...promoted to active roster (12/20/16)...signed to practice squad (10/1/16)...released by Rams (9/28/16)... promoted to active roster (9/24/16)...signed to Rams practice squad (9/5/16)...released by the Lions (9/3/16)...promoted to active roster (11/14/15)...signed with practice squad (9/6/15)... released by Lions (9/5/15)...signed with the Detroit Lions as a free agent (5/7/15).

PRO: Third-year pro...played in 10 career regular season games and one postseason...four with Rams and six as a member of the Detroit Lions.

2017 SEASON: Made his season debut in Week 17 and played in one postseason game...vs. San Francisco (12/31): Saw action at corner and on special teams...registered five tackles (four solo) also made one special teams tackle...Wild Card vs. Atlanta (1/6/18): Saw action on special teams.

2016 SEASON: Saw action in two games on special teams... recorded one special teams tackle.

2015 SEASON: Played in six games on the Lions special teams unit...recorded one special teams tackle.

COLLEGE: Started 52 collegiate games as a safety in the Georgia Tech secondary from 2010-2014...posted career totals of 283 tackles (180 solo), including three sacks...collected six interceptions, returning two for touchdowns...tallied nine pass breakups, and recovered six fumbles...received the 2014 Team Defensive Effort Award...two-time ACC Defensive Back of the Week (10/27/14, 9/26/11)...2012 Team Defensive Effort Award...2010 Freshman All-America Honorable Mention.

PERSONAL: Attended Sandy Creek High School in Tyrone, Ga...earned all-state, all-region and all-county honors as safety in 2009...broke school records for career and single-season interceptions...member of academic honor roll...helped lead Sandy Creek to state championship in 2009...recorded 53 tackles and seven sacks as a junior in 2008...son of Nathan Johnson and Dominica...has three siblings - Aaron Smith, Tyler Smith and Sierra Johnson.

ISAIAH JOHNSON NFL STATISTICS

REGULAR SEASON																
	Tackles												Fumbles			
Year	Team	G/S	Total	Solo	Asst.	Sacks	Yards	Int.	Yards	Long	TD	PD	FF	FR	Yards	
2015	Detroit Lions	6/0	0	0	0	0.0	0.0	0	0	0 -	0	0	0	0	0	
2016	Los Angeles Rams	3/0	0	0	0	0.0	0.0	0	0	0	0	0	0	0	0	
<u>2017</u>	Los Angeles Rams	1/0	5	1	4	0.0	0.0	0	0	0	0	0	0	0	0	
Total	•	10/0	5	1	4	0.0	0.0	0	0	0	0	0	0	0	0	

Additional Career Statistics: Special Teams Tackles: Rams 2016 (1), Lions 2015 (1).

ISAIAH JOHNSON GAME-BY-GAME



Ange	les F	Ran	าร												
W/L	P/S	Т	S	Α	Sk	Yds	Int	Yds	Lg	TD	PD	FF	FR	Yds	
L					Pra	actice	Squa	ad	-						
W					Pra	actice	Squ	ad							
W					Pra	actice	Squ	ad							
W					Pra	actice	Squ	ad							
L					Pra	actice	Squ	ad							
L					Pra	actice	Squ	ad							
L															
L															
W															
L															
L															
L															
L															
L					Pra		Squ	ad							
L	1/0	0	0	0	0.0	0.0	0	0	0	0	0	0	0	0	
L	1/0	5	1	4	0.0	0.0	0	0	0	0	0	0	0	0	
4-12	2/0	5	1	4	0.0	0.0	0	0	0	0	0	0	0	0	
	WL	W/L P/S L W W L L L L L L L L 1/0 L 1/0	W/L P/S T L W W U L L L L W L L L L L L L L L L L 1/0 0 L 1/0 5	W/L P/S T S L W W L <td>W/L P/S T S A L W W V<td>W/L P/S T S A Sk L Pr Pr W Pr Pr W Pr Pr L 1/0 0 0 L 1/0 5 1 4</td><td>W/L P/S T S A Sk Yds L Practice Practice Practice W Practice Practice W Practice Practice L Practice</td><td>W/L P/S T S A Sk Yds Int L Practice Squ: Practice Squ: Practice Squ: W Practice Squ: Practice Squ: Practice Squ: W Practice Squ: Practice Squ: Practice Squ: L Practice Squ: Practice Squ: Practice Squ: L Practice Squ:</td><td>W/L P/S T S A Sk Yds Int Yds L Practice Squad Practice Squad Practice Squad W Practice Squad Practice Squad W Practice Squad Practice Squad L Practice Squad Practice Squad</td><td>W/L P/S T S A Sk Yds Int Yds Lg L Practice Squad Practice Squad</td><td>W/L P/S T S A Sk Yds Int Yds Lg TD L Practice Squad Practice Squad Practice Squad Practice Squad Practice Squad W Practice Squad Practice Squad Practice Squad Practice Squad L Practice Squad Practice Squad Practice Squad</td><td>W/L P/S T S A Sk Yds Int Yds Lg TD PD L Practice Squad Practice Squad<</td><td>W/L P/S T S A Sk Yds Int Yds Lg TD PD FF L Practice Squad W Practice Squad W Practice Squad W V Variable Variable</td><td>W/L P/S T S A Sk Yds Int Yds Lg TD PD FF FR L Practice Squad Practic</td><td>L Practice Squad W Practice Squad W Practice Squad W Practice Squad U Practice Squad L Practice Squad</td></td>	W/L P/S T S A L W W V <td>W/L P/S T S A Sk L Pr Pr W Pr Pr W Pr Pr L 1/0 0 0 L 1/0 5 1 4</td> <td>W/L P/S T S A Sk Yds L Practice Practice Practice W Practice Practice W Practice Practice L Practice</td> <td>W/L P/S T S A Sk Yds Int L Practice Squ: Practice Squ: Practice Squ: W Practice Squ: Practice Squ: Practice Squ: W Practice Squ: Practice Squ: Practice Squ: L Practice Squ: Practice Squ: Practice Squ: L Practice Squ:</td> <td>W/L P/S T S A Sk Yds Int Yds L Practice Squad Practice Squad Practice Squad W Practice Squad Practice Squad W Practice Squad Practice Squad L Practice Squad Practice Squad</td> <td>W/L P/S T S A Sk Yds Int Yds Lg L Practice Squad Practice Squad</td> <td>W/L P/S T S A Sk Yds Int Yds Lg TD L Practice Squad Practice Squad Practice Squad Practice Squad Practice Squad W Practice Squad Practice Squad Practice Squad Practice Squad L Practice Squad Practice Squad Practice Squad</td> <td>W/L P/S T S A Sk Yds Int Yds Lg TD PD L Practice Squad Practice Squad<</td> <td>W/L P/S T S A Sk Yds Int Yds Lg TD PD FF L Practice Squad W Practice Squad W Practice Squad W V Variable Variable</td> <td>W/L P/S T S A Sk Yds Int Yds Lg TD PD FF FR L Practice Squad Practic</td> <td>L Practice Squad W Practice Squad W Practice Squad W Practice Squad U Practice Squad L Practice Squad</td>	W/L P/S T S A Sk L Pr Pr W Pr Pr W Pr Pr L 1/0 0 0 L 1/0 5 1 4	W/L P/S T S A Sk Yds L Practice Practice Practice W Practice Practice W Practice Practice L Practice	W/L P/S T S A Sk Yds Int L Practice Squ: Practice Squ: Practice Squ: W Practice Squ: Practice Squ: Practice Squ: W Practice Squ: Practice Squ: Practice Squ: L Practice Squ: Practice Squ: Practice Squ: L Practice Squ:	W/L P/S T S A Sk Yds Int Yds L Practice Squad Practice Squad Practice Squad W Practice Squad Practice Squad W Practice Squad Practice Squad L Practice Squad Practice Squad	W/L P/S T S A Sk Yds Int Yds Lg L Practice Squad Practice Squad	W/L P/S T S A Sk Yds Int Yds Lg TD L Practice Squad Practice Squad Practice Squad Practice Squad Practice Squad W Practice Squad Practice Squad Practice Squad Practice Squad L Practice Squad Practice Squad Practice Squad	W/L P/S T S A Sk Yds Int Yds Lg TD PD L Practice Squad Practice Squad<	W/L P/S T S A Sk Yds Int Yds Lg TD PD FF L Practice Squad W Practice Squad W Practice Squad W V Variable Variable	W/L P/S T S A Sk Yds Int Yds Lg TD PD FF FR L Practice Squad Practic	L Practice Squad W Practice Squad W Practice Squad W Practice Squad U Practice Squad L Practice Squad

2015 DETR	TOIS	LION	S												
Game	W/L	P/S	Т	S	Α	Sk	Yds	Int	Yds	Lg	TD	PD	FF	FR	Yds
at SD 9/13	L						actice								
at Min 9/20	L					Pra	actice	Squa	ld						
Den 9/27	L					Pra	actice	Squa	ld						
at Sea 9/5	L					Pra	actice	Squa	ld						
Ari 10/11	L					Pra	actice	Squa	ld						
Chi 10/18	W					Pra	actice	Squa	ld						
Min 10/25	L														
at KC 11/1	L		Practice Squad												
at GB 11/15	W	1/0	Practice Squad Practice Squad //0 0 0 0 0.0 0.0 0 0 0 0 0 0 0 0 0											0	
Oak 11/22	W	0/0	0	0	0	0.0	0.0	0	0						0
Phi 11/26	W	0/0	0	0	0	0.0	0.0	0	0	0	0	0	0	0	0
GB 12/3	L	1/0	0	0	0	0.0	0.0	0	0	0	0	0	0	0	0
at StL 12/13	L	1/0	0	0	0	0.0	0.0	0	0	0	0	0	0	0	0
at NO 12/21	W	1/0	0	0	0	0.0	0.0	0	0	0	0	0	0	0	0
SF 12/27	W	1/0	0	0	0	0.0	0.0	0	0	0	0	0	0	0	0
at Chi 1/3/16	W	1/0	0	0	0	0.0	0.0	0	0	0	0	0	0	0	0
Totals	7-9	6/0	0	0	0	0.0	0.0	0	0	0	0	0	0	0	0

43 JOHN JOHN

Safety // Boston College // West Hyattsville, Md.

Ht./Wt.: 6-0/209 NFL Exp.: 2nd (2nd Rams) GP/GS: 16/11, (Playoffs): (1/1) Birth Date: 12/19/1995 Acquired: D3B-2017 (No. 91)

TRANSACTIONS: Selected by the Rams in the third round (91st overall) of the 2017 NFL Draft (4/29/17).

PRO: Second-year pro, has played in all 16 regular season games and one postseason contest for the Rams since being drafted in 2017...started 11 contests as a rookie...snared first-career interception in first-career start against Seattle (10/8/17) and returned it 69 yards.

2017 SEASON: Played in all 16 games of the regular season with 11 starts and one postseason start...finished the regular season with 91 tackles, 11 passes defensed, one interception and one tackle for loss...at San Francisco (9/21): Saw action at defensive back and on special teams...recorded two special teams tackles... vs. Seattle (10/8): Started at safety first-career start and saw action on special teams...notched his first career interception and returned it 69 yards for the 10th longest interception return in Rams history...added six tackles on defense including two solo stops and 2 PDs...at Jacksonville (10/15): Started at safety and saw action on special teams ... notched five tackles (three solo) and two passes defensed...at Minnesota (11/19): Started at safety and saw action on special teams ... recorded 12 tackles (seven solo)...vs. New Orleans (11/26): Started at safety and saw action on special teams...recorded six solo tackles and two passes defensed...at Arizona (12/3): Started at safety and saw action on special teams...tallied eight tackles (six solo) and two passes defensed...vs. Philadelphia (12/10): Started at safety and saw action on special teams...recorded a team-leading 13 tackles (six solo) and two passes defensed...at Seattle (12/17): Started at safety and saw action on special teams...totaled a team-leading six tackles (two solo) and one pass defensed...Wild Card vs.

Atlanta (1/6/18): Started at safety...totaled four tackles (two solo).

COLLEGE: Started all 13 games at free safety as a senior in 2016...served as a team captain...finished the season second on the Eagles with 77 tackles...led the team with three interceptions, racking up 47 return yards...notched 2.5 tackles for a loss, 1.0 sack, nine pass breakups, two fumbles recovered and one forced...tied for third in the ACC with three interception returns ... part of a defense that ranked on eight top 10 lists, including ninth in total defense (314.2 yards/game), second in sacks (3.62 sacks/game) and 10th in turnovers gained (27)...notched a single-game high 12 tackles (12/26/16)...started all 12 games in 2015...played the first nine games at strong safety before starting the last three games at left corner back ...totaled 63 tackles, three interceptions, two forced fumbles, three pass breakups and one blocked kick... member of the BC defense that ranked No. 1 nationally in total yards (254.3), and part of the Eagles' defensive backfield that was ranked fifth nationally in passing efficiency allowed (104.66)... played in eight games as a sophomore with two starts...recorded 25 tackles on the season, including 28 solo stops...saw action in 12 games at cornerback and on special teams as a freshman.

PERSONAL: Earned first team all-county and second team allstate accolades...All-Gazette first-team honoree...recorded 50 tackles, six tackles for loss, five interceptions and 13 pass break ups as a senior...named team captain as a senior...played for head coach Bryan Pierre...also played basketball and served as captain as a sophomore...enrolled as a communication major in the Morrissey College of Arts and Sciences...recipient of the Jay McGillis '93 Memorial Scholarship Fund in 2016...John and his older brother Travis are the children of Tanya and John Johnson.

JOHN JOHNSON III NFL STATISTICS

	REGULAR SEASON Tackles Interceptions Fumbles														
Year	Team	G/S	Total	Solo	Asst.	Sacks	Yards	Int.	Yards	Long	TD	PD	FF	FR	Yards
2017 Lo	os Angeles Rams	16/11	91	55	36	0.0	0.0	1	69	69	0	11	0	0	0
Totals	•	16/11	91	55	36	0.0	0.0	1	69	69	0	11	0	0	0
	POSTSEASON														
			Tackle	es					Inter	ception	s		Fur	nbles	
Year	Team	G/S	Total	Solo	Asst.	Sacks	Yards	Int.	Yards	Long	TD	PD	FF	FR	Yards
2017 L	os Angeles Rams	1/1	4	2	2	0.0	0.0	0	0	0	0	0	0	0	0
Totals	•	1/1	4	2	2	0.0	0.0	0	0	0	0	0	0	0	0

Additional Career Statistics: Special Teams Tackles: 2017 (5).

JOHN JOHNSON III GAME-BY-GAME

2017 Los	Ange	les l	Ran	ns											
Game	W/Ľ	P/S	Т	S	Α	Sk	Yds	Int	Yds	Lg	TD	PD	FF	FR	Yds
Ind 9/10	W	1/0	2	1	1	0.0	0.0	0	0	0	0	0	0	0	0
Was 9/17	L	1/0	0	0	0	0.0	0.0	0	0	0	0	0	0	0	0
at SF 9/21	W	1/0	0	0	0	0.0	0.0	0	0	0	0	0	0	0	0
at Dal 10/1	W	1/0	3	3	0	0.0	0.0	0	0	0	0	0	0	0	0
Sea 10/8	L	1/1	6	2	4	0.0	0.0	1	69	69	0	2	0	0	0
at Jax 10/15	W	1/1	5	3	2	0.0	0.0	0	0	0	0	2	0	0	0
Ari 10/22	W	1/1	6	4	2	0.0	0.0	0	0	0	0	0	0	0	0
at NYG 11/5	W	1/1	8	3	5	0.0	0.0	0	0	0	0	0	0	0	0
Hou 11/12	W	1/1	5	3	2	0.0	0.0	0	0	0	0	1	0	0	0
at Min 11/19	L	1/1	12	7	5	0.0	0.0	0	0	0	0	0	0	0	0
NO 11/26	W	1/1	6	6	0	0.0	0.0	0	0	0	0	0	0	0	0
at Ari 12/2	W	1/1	8	6	2	0.0	0.0	0	0	0	0	2	0	0	0
Phi 12/10	L	1/0	13	6	7	0.0	0.0	0	0	0	0	2	0	0	0
at Sea 12/17	W	1/1	6	2	4	0.0	0.0	0	0	0	0	1	0	0	0
at Ten 12/24	W	1/1	7	5	2	0.0	0.0	0	0	0	0	1	0	0	0
SF 12/31	L	1/1	4	4	0	0.0	0.0	0	0	0	0	0	0	0	0
Totals	11-5	16/11	91	55	36	0.0	0.0	1	69	69	0	11	0	0	0
2017 Destas															
2017 Postse Atl 1/6/18	ason	1/1	6	4	3	0.0	0.0	0	0	0	0	3	0	0	0
Totals	0-1	1/1	6	4	3	0.0	0.0	0	0	0	0	3	0	0	0
TOTAIS	0-1	1/1	ø	4	3	0.0	0.0	U	U	U	0	3	U	U	U



20 LAMARCUS JOYNER

Safety // Florida State // Miami, Fla.

Ht./Wt.: 5-8/191 NFL Exp.: 5th (5th Rams) GP/GS: 52/27, (Playoffs): (1/1) Birth Date: 11/27/1990 Acquired: D2-2014 (No. 41)

TRANSACTIONS: Selected by the Rams in the second round (41st overall) of the 2014 NFL Draft (5/9/14).

PRO: Has seen action in 52 games with 27 starts and one playoff start...fifth-year pro has 260 tackles (191 solo) with 4.0 sacks... snared three career interceptions, all as a safety in 2017.

2017 SEASON: Started 12 regular season games and one postseason contest...finished the regular season with 61 tackles (32 solo), seven passes defensed, three interceptions and one forced fumble...vs. Indianapolis (9/10): Notched five tackles, one pass defensed and his first career interception that he returned 29 yards for a touchdown..vs. Washington (9/17): Totaled nine tackles (eight solo)...vs. Arizona (10/22): Recorded three tackles (two solo)...also nabbed his second interception of the season and returned it for 29 yards...at Arizona (12/3): Tallied seven tackles (five solo), three passes defensed, and one interception... marked his third interception of the season and he returned it 46 yards...at Seattle (12/17): Recorded five tackles (two solo) and a forced fumble...Wild Card vs. Atlanta (1/6/18): Started at safety... collected a team-leading 11 tackles (10 solo).

2016 SEASON: Made eight starts in 14 games at the cornerback position...finished with 70 tackles (56 solo) and one sack...set a career best in passes defensed with eight...forced his first fumble of his career...vs. Seattle (9/18): Recorded six tackles (five solo) and two passes defensed...at Tampa Bay (9/25): Tallied nine tackles (seven solo), and defended one pass...at Arizona (10/2): Recorded six solo tackles and defended one pass...at Detroit (10/16): Started at cornerback...tied his career high for solo tackles with 10...tallied one pass defensed...vs. New York Giants (10/23): Started at cornerback...recorded three tackles (two solo)...registered two passed defensed...forced a fumble...vs. Miami (11/20): Tallied four solo tackles and one pass defensed... forced a fumble...vs. Miami (11/20): Tallied four solo tackles and one pass defensed... so solo...recorded his first sack of the season on QB Ryan Tannehill for a seven yard loss...at New England (12/4): Tallied nine tackles (six solo)...recorded one hit one Patriots QB Tom Brady.

2015 SEASON: Played in 16 games, started five...amassed 81 tackles (70 solo), 2.0 sacks, six passes defensed and one fumble recovery...at San Francisco (1/3/16): Started at safety... matched a season-high eight tackles (seven solo)...vs. Arizona (12/6): Started on defense...registered eight solo tackles and two passes defensed...at Baltimore (11/22): Saw action on defense and special teams...made five solo tackles...vs. Chicago (11/15): Saw action on defense...garnered five tackles (four solo)...vs. San Francisco (11/1): Saw action on defense...notched five tackles (four solo)...vs. Cleveland (10/25): Saw action on defense... recorded seven tackles (six solo) and two passes defensed... at Green Bay (10/11): Started at defensive back...registered a season-high eight solo tackles and recovered one fumble... at Arizona (10/4): Saw action on defense...sacked QB Carson Palmer...also recorded six tackles (five solo)...vs. Pittsburgh (9/27): Started on defense...made six solo tackles...vs. Seattle (9/13): Saw action on defense...sacked QB Russell Wilson for a 10-yard loss...marked his second career sack...also recorded six tackles (five solo).

2014 SEASON: Saw action in 10 games...tallied 48 tackles (33 solo) had three passes defended and a 1.0 sack for six yards... **vs. Minnesota (9/7):** Made his NFL debut...tallied two

solo tackles...added one special teams tackle...**at Philadelphia** (10/5): Recorded eight tackles (five solo)...registered two passes defensed...**vs. Seattle (10/19):** Saw action at cornerback... registered nine tackles (six solo)...added three assists...**at Kansas City (10/26):** Saw action at cornerback...recorded a single game high 11 tackles (10 solo)...**at San Francisco (11/2):** Saw action at cornerback...garnered seven tackles (three solo)...had one quarterback pressure and one pass defensed...**at Seattle** (12/28): Started at cornerback...notched four tackles (three solo)...registered a 1.0 sack for six yards, first of his first career.

COLLEGE: Started 40-of-55 games at Florida State - 13 at free safety, 14 at strong safety and 13 at cornerback...recorded 197 tackles (128 solos) with 6.5 sacks for minus 57 yards and 10.5 stops for losses of 71 yards...credited with three quarterback pressures and three forced fumbles...deflected 15 passes and intercepted eight others for 80 yards in returns...ranks second in school history with an average of 24.23 yards on 52 kickoff returns for 1,260 yards, topped by only Greg Reid (24.65-yard average; 63 for 1,553; 2009-11)...his average of 30.54 yards per kickoff return in 2011 broke the previous FSU season record of 30.09 yards by Michael Ray Garvin (22 for 622; 2008)...the unanimous All-American was a finalist for the Bronko Nagurski Award and Jim Thorpe Award in 2013...finished second in the voting for the Ultimate Herbie Award, given by ESPN's Kirk Herbstreit for college football's top performances...the first Seminole defensive back to be named a consensus first-team All-American since 2000 and is just the seventh defensive back in FSU history to garner consensus first team All-American honors joining players like Deion Sanders, LeRoy Butler and Terrell Buckley...the All-Atlantic Coast Conference first-team selection started 13 games at cornerback in 2013...ranked second on the team with a careerhigh 69 tackles, as he led the league's defensive backs with 5.5 sacks for minus 54 yards and seven stops for losses totaling 57 yards...finished fourth in the league with three forced fumbles and was credited with three quarterback pressures...had four pass deflections, along with a pair of interceptions for 20 yards in returns...added 110 yards on five kickoff returns (22.0 avg)... was the unquestioned leader on the nation's top-ranked pass defense...started all 14 games at strong safety in 2012, helping Florida State's defense lead the nation in yards allowed per play (3.86), rank second nationally in total defense (254.14 ypg)... garnered All-ACC second-team honors in 2011, after he took over free safety duties, starting all 13 games...named the most improved player on defense and a winner of the Bob Crenshaw Award at the team's annual banquet...recognized for his work in the classroom with one of eight sophomore academic awards and at the annual team banquet...a true freshman boundary cornerback in 2010, played in all 14 games and finished with 23 tackles (18 solos), two pass break-ups and one interception.

PERSONAL: Attended Southwest Miami (Fla.) High School, where he played three seasons on the varsity at linebacker and defensive back as well as wide receiver and kick returner...as a sophomore, he had more than 100 tackles and accounted for more than 1,000 yards on offense...In his junior year, he recorded 112 tackles, four sacks and an interception...that season, Joyner also scored five touchdowns on special teams - four via kickoffs and one on a punt return...Offensively, he had 17 receptions for

482 yards and seven touch-downs...decided to transfer to St. Thomas Aquinas High School in Fort Lauderdale, Fla., a private school and football powerhouse coached by George Smith... for his senior season, contributed as a shut-down cornerback, recording only 14 tackles (12 solos) as opponents stayed away from his side of the field...also starred on special teams, as he averaged 39.6 yards per return and managed to return three kickoffs for scores...on offense, he recorded 1,090 all-purpose yards on just 79 touches, scoring four rushing and four receiving touchdowns...Earned the National Defensive Player of the Year

award by USA Today, becoming the fourth USA Today National Defensive Player of the Year to sign with Florida State, joining Derrick Brooks, David Warren and Antonio Cromartie...regarded as a five-star recruit by Rivals.com, and ranked as the best cornerback prospect in his class ... a Business major ... born in Miami, Florida...participated in numerous community events, including Coach Fisher & Friends Celebrity Softball game, 6th Annual Playground Build at Marygrove, St. Louis Rams Training Academy Youth Camp, United Way Kickoff for Charity Luncheon and the All-Community Team Ticket program.

LAMARCUS JOYNER NFL STATISTICS

					REC	GULAR	SEASC)N							
			Tackle	s					Inter	ception	S		Fun	nbles	
Year	Team	G/S	Total	Solo	Asst.	Sacks	Yards	Int.	Yards	Long	TD	PD	FF	FR	Yards
2014	St. Louis Rams	10/1	48	33	15	1.0	6.0	0	0	0	0	3	0	0	0
2015	St. Louis Rams	16/6	81	70	11	2.0	11.0	0	0	0	0	6	0	1	0
2016 L	os Angeles Rams	14/8	70	56	14	1.0	7.0	0	0	0	0	8	1	0	0
<u>2017 L</u>	os Angeles Rams	12/12	61	32	29	0.0	0.0	3	46	46	1	7	1	0	0
Totals		52/27	260	191	69	4.0	24.0	3	46	46	1	24	2	1	0
					P	OSTSE	ASON						_		
			Tackle							ception				nbles	
Year	Team	G/S	Total	Solo	Asst.	Sacks	Yards	Int.	Yards	Long	TD	PD	FF	FR	Yards
<u>2017 L</u>	os Angeles Rams	1/1	11	10	1	0.0	0.0	0	0	0	0	0	0	0	0
Totals	-	1/1	11	10	1	0.0	0.0	0	0	0	0	0	0	0	0

Additional Career Statistics: Special teams tackles: RAMS 2014 (3).

Regular Season Single Game Highs:

Total Tackles – 11, at Kansas City (10/26/14) Solo Tackles – 10, twice, at Kansas City (10/26/14), at Detroit (10/16/16),

Postseason Single Game Highs:

Total Tackles - 11, vs. Atlanta (1/6/18, NFC Wild Card) Solo Tackles - 10, vs. Atlanta (1/6/18, NFC Wild Card)

LAMARCUS JOYNER GAME-BY-GAME



FR Yds

0

0 0

0 0

ŏ

Lg 0 Yds

> ŏ ŏ

0 0

0 0 0 0

0 0

0 0 0 0 0 0 0 0

Yds **Lg** 0 TD

0 0

0 0

Ô

TD

2 1

PD FF

1 0 0

0 0 0 ŏ

0 0

0 Õ

8 1

PD FF

0 0 0

2 0

FR Yds

0

2017 Los Game Ind 9/10 Was 9/17 at SF 9/21 at Dal 10/1 Sea 10/8 at Jax 10/15 Ari 10/22 at NYG 11/5 Hou 11/12 at Min 11/19 NO 11/26 at Ari 12/2 Phi 12/10 at Sea 12/17 at Ten 12/24 SF 12/31	WL W L W V V V V V V V V V V V V V V V V	P/S 1/1 1/1 1/1 1/1 1/1 1/1 1/1 1/1 1/1 1	T 594 363617656	S 481 221415220	A 1 1 3 1 4 2 2 0 2 4 3 6	0.0 0.0 0.0 0.0 0.0 0.0 0.0 0.0 0.0	Yds 0.0 0.0 nactiv nactiv 0.0 0.0 0.0 0.0 0.0 0.0 0.0 0.	e e 0 0 0 0 0 0 0 0 0 0 0 0 0	29t 0 29 0 0 0 0 46 0 0 0	Lg 29t 0 0 0 0 0 0 0 46 0 0 0 0 0 0 0 0 0 0 0	TD 1 0 0 0 0 0 0 0 0 0 0 0 0 0	PD 1 0 0 0 1 1 1 3 0 0 0	0 0 0 0 0 0 0 0 0 0 0 0 0 0 0 0 0 0 0	FR 0 0 0 0 0 0 0 0 0 0 0 0 0 0 0 0 0 0 0	Yds 0 0 0 0 0 0 0 0 0 0 0 0 0 0 0	2016 Los A Game at SF 9/12 Sea 9/18 at TB 9/25 at Ari 10/2 Buf 10/9 at Det 10/16 NYG 10/23 Car 11/6 at NYJ 11/13 Mia 11/20 at NC 11/27 at NE 12/4 Ati 12/11 at Sea 12/15 SF 12/24 Ari 1/1/17	V L V V L L L V L L L L L L L L L L L V L L L V V L L V V L L V V V V V V V V V V V V V L L V V V V L L V V V L L V V V L L V V V L L L V V V V L L V V L L V V V L L L V	P/S 1/1 1/0 1/0 1/1 1/1 1/1 1/1 1/1 1/1 1/1	T 6 6 9 6 3 10 3 2 4 4 2 9 3 3	S 55763022241630	A 1 1 2 0 0 0 1 0 2 0 1 3 0 3	0.0 0.0 0.0 0.0 0.0 0.0 0.0 0.0 0.0 1.0 0.0 0	Yds 0.0 0.0 0.0 0.0 0.0 0.0 0.0 0.0 0.0 0.	;	١
TOTALS	11-5	12/12	2 61	32	29	0.0	0.0	3	104	46	1	7	1	0	0	Totals	4-12	14/8	70	56	14	1.0	7.0	0	
2017 Postse Atl 1/6/18 Totals 2015 St. L	L 0-1	1/1 1/1	11 11	10 10	1 1	0.0 0.0	0.0 0.0	0 0	0 0	0 0	0 0	0 0	0	0 0	<u>0</u> 0	2014 St. Lo		Dom	_						
Corror of the Sea 9/13 at Was 9/20 Pri 9/27 at Ari 10/4 at GB 10/11 Cle 10/25 SF 11/1 at Min 11/8 Chi 11/15 at Bal 11/22 at Cin 11/29 Ari 12/26	WL WL U WL W U U U U L L	P/S 1/0 1/1 1/1 1/1 1/1 1/1 1/0 1/0 1/0 1/0	T 64 668 7 53 5 50 8	S 546586414508	A 1001011210000	Sk 1.0 0.0 1.0 0.0 0.0 0.0 0.0 0.0 0.0 0.0	Yds 10.0 0.0 1.0 0.0 0.0 0.0 0.0 0.0 0.0 0.	Int 000000000000000000000000000000000000	Yds 0 0 0 0 0 0 0 0 0 0 0 0 0	Lg 000000000000000000000000000000000000	TD 000000000000000000000000000000000000	PD 0000020000000000000000000000000000000	FF 00000000000000000000000000000000000	FR 0 0 0 0 0 0 0 0 0 0 0 0 0 0 0 0 0 0 0	Yds 0 0 0 0 0 0 0 0 0 0 0 0 0 0 0 0	Game Min 9/7 at TB 9/14 Dal 9/21 Phi 10/5 SF 10/13 Sea 10/19 at KC 10/26 at SF 11/2 at Ari 11/9 Den 11/16 at SD 11/23 Oak 11/30	WL U U U U U U U U U U U U U U U U U U U	P/S 1/0 1/0 1/0 1/0 1/0 1/0 1/0	T 2 4 8 2 9 11 7 0	S 2 5 1 6 10 3 0	A 0 2 3 1 3 1 4 0	0.0 0.0 0.0 0.0 0.0 0.0 0.0 0.0 lr	Yds 0.0 nactive 0.0 0.0 0.0 0.0 0.0 0.0 0.0 0.0 nactive nactive		ľ

87 KRIEGER-COBLE

Tight End // Iowa // Mount Pleasant, Iowa

Ht./Wt.: 6-4/246 NFL Exp.: 1st (2nd Rams) GP/GS: 3/0, (Playoffs): (0/0) Birth Date: 6/12/1992 Acquired: FA-2017

TRANSACTIONS: Signed to the Rams practice squad (12/28/17)... waived by the Colts 10/27/17)...signed by the Colts as a free agent (10/6/17)...waived by the Colts from the practice squad (9/26/17)... signed to the Colts practice squad (9/3/17)...waived by the Colts (9/2/17)...claimed off waivers (Denver) by the Colts (7/30/17)... waived by the Broncos (7/29/17)...signed by the Broncos to the active roster from the practice squad (12/23/16)...signed by the Broncos (9/3/16)...signed as an undrafted free agent by the Broncos (5/3/16)...

PRO: Has played in three NFL games...recorded one catch for 13 yards as a member of the Denver Broncos (12/25/16)

COLLEGE: Played in 46 games (14 starts) for lowa and totaled 42 receptions for 463 yards and four touchdowns...named an

academic all-conference selection as a junior and senior at lowa....as a senior in 2015, appeared in all 14 games (10 starts)... finished second on the team in both catches (35) and receiving yards (405) with one touchdown reception....saw action in 10 games (three starts) as a junior in 2014...registered three catches for 28 yards and two touchdowns...played in all 13 games in 2013...appeared in nine games (one start) in 2012 and compiled four receptions for 30 yards and one touchdown...redshirted as a true freshman in 2011.

PERSONAL: A three-year letterman in football as a wide receiver, tight end and linebacker...also a four-year letterman in basketball and baseball...earned 3A first-team all-state honors in football as a high school senior.

18 COOPER KUPP

Wide Receiver // Eastern Washington // Yakima, Wash.

Ht./Wt.: 6-2/208 NFL Exp.: 2nd (2nd Rams) GP/GS: 15/6, (Playoffs): (1/0) Birth Date: 6/15/1993 Acquired: D3A-2017 (No. 69)

TRANSACTIONS: Selected by the Rams in the third round (69th overall) of the 2017 NFL Draft (4/29/17).

PRO: Started six-of-15 games career played...led the Rams in receiving yards (869) and ranked second in receptions (62) in his first professional season...named to the PFWA All-Rookie team in 2017.

2017 SEASON: Started in six-of-15 games and played in one postseason game ... tallied 62 receptions for 869 yards and five touchdowns in regular season action...led the team in receiving yards...set the Rams rookie record for receptions...named to PFWA All-Rookie team...vs. Indianapolis (9/10): Saw action at wide receiver and had four receptions for a game-high 76 yards and a touchdown...at Dallas (10/1): Saw action at wide receiver...had five receptions for 60 yards and a touchdown... vs. Arizona (10/22): Saw action at wide receiver...hauled in four receptions for 51 yards and a touchdown...at New York Giants (11/5): Made first career start at wide receiver...recorded three receptions for 54 yards ... at Minnesota (11/19): Started at wide receiver...hauled in six receptions for 64 yards...vs. New Orleans (11/26): Saw action at wide receiver ... recorded a career high in receptions (eight) for 116 receiving yards...first 100-plus yard game of his career...at Arizona (12/3): Started at wide receiver... registered five receptions for 68 yards...vs. Philadelphia (12/10): Started at wide receiver ... hauled in five receptions for a careerhigh 118 yards, including a career-long 64-yard reception and one touchdown...posted his second-career 100-plus yard game ... at Tennessee (12/24): Started at wide receiver ... registered four receptions for 65 yards and one touchdown ... Wild Card vs. Atlanta (1/6/18): Saw action at wide receiver...tallied eight receptions for 69 yards and one touchdown...became the first Rams rookie in franchise history to catch eight passes in a postseason game.

COLLEGE: Kupp was a consensus FCS All-American for the four-straight seasons...earned first team All-America honors on all eight 2016 teams announced, bringing his total of All-America honors won in four seasons to 30 (all first team, including nine in

2013, six in 2014, seven in 2015 and eight in 2016)...in addition, he earned 14 different national player of the year accolades in his career and was a three-time Academic All-America selection ... in 2016, Kupp became the first wide receiver and just the fourth player overall in the 54-year history of the Big Sky Conference to earn first team All-Big Sky honors four seasons...in 2015, Kupp became only the second wide receiver in 42 years to capture the Big Sky Conference Offensive MVP Award, then became one of only 10 repeat winners in league history in 2016...also a two-time team co-captain, honored four times on the Big Sky Conference All-Academic team and was twice selected as an Academic All-Star by the FCS Athletic Director's Association...he was honored as Big Sky Conference Player of the Week six times in his career - four times on offense and twice on special teams... Kupp established 15 FCS, 11 Big Sky and 26 EWU records in his illustrious 52-game Eastern career (all as a starter), and added a collegiate all-division mark...his 6,464 yards, 428 receptions, 73 touchdown catches, 124.3 average yards per game and 1.40 average touchdowns per game were all FCS records.

PERSONAL: Attended Davis High School where he was a twoway All-State selection...earned first team 4A All-State honors as a defensive back and honorable mention accolades as a wide receiver from the Associated Press...finished his senior season with 60 receptions for 1,059 yards (17.7 per catch) and 18 touchdowns, and scored 22 total touchdowns to set a school record...married to the former Anna Croskrey...parents are Craig and Karin Kupp, who were both inducted into the Pacific Lutheran University Hall of Fame in 2003...his father was a fifth-round draft pick by the New York Giants in 1990 and played in 1991 for the Phoenix Cardinals and the Dallas Cowboys...his grandfather, Jake Kupp, was an offensive lineman for the University of Washington and was drafted by the Dallas Cowboys in the 1964 NFL draft and played from 1964-75 with stints with the Washington Redskins, New Orleans Saints and Atlanta Falcons...he was named to the NFL All-Rookie team and was inducted into the New Orleans Saints Hall of Fame in 1991...earned his bachelor's degree in economics. He and his wife, Anna, have one son.

COOPER KUPP NFL STATISTICS



				Receivi		AR SEAS	ON		Rushi	na		
Year	Team	G/S	No.	Yards	Ăvg.	Long	TD	Att.	Yards	Avg.	Long	TD
<u>2017</u> Totals	Los Angeles Rams	<u>15/6</u> 15/6	<u>62</u> 62	869 869	<u>14.0</u> 14.0	<u>64</u> 64	5 5	0	0	0.0	0	<u> </u>
						TSEASON	1					
				Receivi	ng				Rushi	ng		
Year	Team	G/S	No.	Yards	Ăvg.	Long	TD	Att.	Yards	Ăvq.	Long	TD
2017	Los Angeles Rams	1/0	8	69	8.6	15	1	0	0	0.0	0	0
Totals	0	1/0	8	69	8.6	15	1	0	0	0.0	0	0

COOPER KUPP GAME-BY-GAME

2017 Los Ai	ngele	s Ra	ms									
	•		Rec	eiving					Rushi	ing		
Game	W/L	P/S	No.	Yards	Avg.	Long	TD	Att.	Yards	s Āvg.	Long	TD
Ind 9/10	W	1/0	4	76	19.0	28	1	0	0	0.Õ	0	0
Was 9/17	L	1/0	3	33	11.0	17	0	0	0	0.0	0	0
at SF 9/21	W	1/0	2	17	17.0	13	0	0	0	0.0	0	0
at Dal 10/1	W	1/0	5	60	12.0	24	1	0	0	0.0	0	0
Sea 10/8	L	1/0	3	44	14.7	19	0	0	0	0.0	0	0
at Jax 10/15	W	1/0	2	35	17.5	22	0	0	0	0.0	0	0
Ari 10/22	W	1/0	4	51	12.8	18	1	0	0	0.0	0	0
at NYG 11/5	W	1/1	3	54	18.0	35	0	0	0	0.0	0	0
Hou 11/12	W	1/0	6	47	7.8	19	0	0	0.	0.0	0	0
at Min 11/19	L	1/1	6	64	10.7	23	0	0	0	0.0	0	0
NO 11/26	W	1/0	8	116	14.5	53	0	0	0	0.0	0	0
at Ari 12/2	W	1/1	5	68	13.6	25	0	0	0	0.0	0	0
Phi 12/10	L	1/1	5	118	23.6	64	1	0	0	0.0	0	0
at Sea 12/17	W	1/1	2	21	10.5	15	0	0	0	0.0	0	0
at Ten 12/24	W	1/1	4	65	16.3	34	1	0	0	0.0	0	0
SF 12/31	L				Dic	Not P						
Totals	11-5	15/6	62	869	14.0	64	5	0	0	0.0	0	0
2017 Postseas	on											
Atl 1/6/18	<u>с</u>	1/0	8	69	8.6	15	1	0	0	0.0	0	0
Totals	0-1	1/0	8	69	8.6	15	1	Ő	Ö	0.0	Ö	Ö



58 CORY

Linebacker // Washington // Spring Valley, Calif.

Ht./Wt.: 6-3/228 NFL Exp.: 3rd (3rd Rams) GP/GS: 32/5, (Playoffs): (1/0) Birth Date: 11/18/1993 Acquired: UDFA-2016

TRANSACTIONS: Signed with the Los Angeles Rams as an undrafted free agent (5/6/16).

PRO: Third-year pro, has played in all 32 regular season games since joining the team as an undrafted free agent in 2016... registered first-career sack and first-career interception in Week 16 win over the Titans to clinch the NFC West for the first time since 2003.

2017 SEASON: Played in all 16 games with four starts and played in one postseason game ... recorded 31 tackles (19 solo), one sack, three passes defensed, one forced fumble and one interception... vs. Indianapolis (9/10): Saw action at linebacker and forced a fumble and added solo one tackle...also tallied one special teams tackle...at San Francisco (9/21): Saw action at linebacker and on special teams and registered one solo tackle...at Jaguars (10/16): Saw action at outside linebacker and on special teams...collected two tackles...blocked a punt that was returned for a touchdown... vs. Arizona (10/22): Saw action at outside linebacker and on special teams...registered his first career pass defensed...tallied three special teams tackles...at New York Giants (11/5): Saw action on defense and on special teams...collected two solo tackles and one pass defensed...blocked a Brad Wing punt in the third quarter...his second blocked punt of the season ... vs. Philadelphia (12/10): Started at outside linebacker...recorded four tackles (three solo) and one quarterback hit...added one tackle on special teams..at Seattle (12/17): Saw action on defense and on special teams...collected four tackles (two solo), including one for loss...added two tackles on special teams.....at **Tennessee (12/24):** Started at linebacker for an injured LB Mark Barron and saw action on special teams...recorded a career-high seven tackles (three solo), including one for loss...also notched one pass defensed, his first career interception and a sack...vs. San Francisco (12/31): Started at linebacker and saw action on special teams...totaled a career-high eight tackles (five solo)... Wild Card vs. Atlanta (1/6/18): Saw action at linebacker and on special teams...notched one special teams tackle.

2016 SEASON: Played in all 16 games on defense and special teams...finished his rookie season with 13 tackles and nine special teams tackles...recipient of the Carroll Rosenbloom Memorial Award as the club's top rookie...vs. New York Giants (10/23): Recorded a personal-best two special teams tackles...vs. Miami (11/20): Played on defense and special teams...recorded his first career tackle...at New Orleans (11/27): Registered two tackles (one solo)...added one special teams tackles...at New England (12/4): Notched a career-high six tackles (five solo)...added one special teams tackle (five solo)...added one special teams tackles (five solo) (five solo) (five solo) (five solo) (five solo) (five solo) (

COLLEGE: Played in 49 games...registered 178 career tackles (100 solo), 12.0 sacks, six passes defensed, three forced fumble, and two fumble recoveries...in 2015, started all 13 games... garnered 65 tackles (39 solo), 6.0 sacks, and two passes defensed...named honorable mention All-Pac-12...finished 10th in the Pac-12 in sacks (6.0)...in 2014, played in all 14 games with four starts...collected 37 tackles (22 solo), 1.0 sack, one forced fumble, and one fumble recovery...in 2013, started all 13 games at defensive end...made 62 tackles, 5.0 sacks, two passes defensed, one forced fumble and one fumble recovery...in 2012, played in nine games, had 14 tackles (six solo) and one forced fumble.

PERSONAL: Attended Mount Miguel High School...named firstteam All-CIF San Diego Section and first-team All-East County as both a junior and senior at defensive end...as a senior, helped Mount Miguel to an 8-2 record and a berth in the quarterfinals of the CIF San Diego Section Division IV playoffs...also played basketball.

CORY LITTLETON NFL STATISTICS

			Tackle	es	REC	GULAR	SEASC	N	Inter	ception	s		Fur	nbles	
Year	Team	G/S	Total	Solo	Asst.	Sacks	Yards	Int.	Yards	Long	TD	PD	FF	FR	Yards
2016	Los Angeles Rams	16/1	13	8	5	0.0	0.0	0	0	0	0	0	0	0	0
<u>2017</u>	Los Angeles Rams	16/4	31	19	12	1.0	6.0	1	2	0	0	3	1	0	0
Totals	-	32/5	44	27	17	1.0	6.0	1	2	0	0	3	1	0	0
					P	OSTSE	ASON								
			Tackle	es					Inter	ception	S		Fur	nbles	
Year	Team	G/S	Total	Solo	Asst.	Sacks	Yards	Int.	Yards	Long	TD	PD	FF	FR	Yards
2017	Los Angeles Rams	1/0	0	0	0	0	0	0	0	0	0	0	0	0	0
Totals	-	1/0	0	0	0	0	0	0	0	0	0	0	0	0	0

Additional Career Statistics: Blocked Punt: 2017: (2); Special Teams Tackles: 2017: (7); 2016: (9); Postseason (1).



2017 Los / Game	Ange W/L	les F P/S	Rar	ns S	А	Sk	Yds	Int	Yds	Lg	TD	PD	FF	FR	Yds
Ind 9/10	Ŵ	1/0	1	1	0	0.0	0.0	0	0	0	0	0	1	0	0
Was 9/17	Ĺ	1/0	Ó	0	Ō	0.0	0.0	Õ	õ	Ō	õ	Õ	Ó	Õ	õ
at SF 9/21	Ŵ	1/0	1	1	Õ	0.0	0.0	Õ	Õ	Õ	Õ	Õ	Õ	Õ	Õ
at Dal 10/1	W	1/0	0	0	0	0.0	0.0	0	0	0	0	0	0	0	0
Sea 10/8	Ĺ	1/1	2	2	Ō	0.0	0.0	Õ	õ	Ō	Õ	Õ	Õ	Õ	õ
at Jax 10/15	W	1/0	2	0	2	0.0	0.0	0	0	0	0	Ō	0	Ō	0
Ari 10/22	W	1/0	0	0	0	0.0	0.0	0	0	0	0	1	0	0	0
at NYG 11/5	W	1/0	2	2	0	0.0	0.0	0	0	0	0	1	0	0	0
Hou 11/12	W	1/0	0	0	0	0.0	0.0	0	0	0	0	0	0	0	0
at Min 11/19	L	1/0	0	0	0	0.0	0.0	0	0	0	0	0	0	0	0
NO 11/26	W	1/0	0	0	0	0.0	0.0	0	0	0	0	0	0	0	0
at Ari 12/2	W	1/0	0	0	0	0.0	0.0	0	0	0	0	0	0	0	0
Phi 12/10	L	1/1	4	3	1	0.0	0.0	0	0	0	0	0	0	0	0
at Sea 12/17	W	1/0	4	2	2	0.0	0.0	0	0	0	0	0	0	0	0
at Ten 12/24	W	1/1	7	3	4	1.0	6.0	1	2	0	0	1	0	0	0
SF 12/31	L	1/1	8	5	3	0.0	0.0	0	0	0	0	0	0	0	0
Totals	11-5	16/4	31	19	12	1.0	6.0	1	2	0	0	3	1	0	0
2017 Postse															
ATL 1/6/18	ason	1/0	0	0	0	0.0	0.0	0	0	0	0	0	0	0	0
Totals	0-1	1/0	0	0	0	0.0	0.0	0	0	0	0	0	0	0	0

2016 Los A	ngel	es R	ams	5											
Game	W/L	P/S	т	S	Α	Sk	Yds	Int	Yds	Lg	TD	PD	FF	FR \	/ds
at SF 9/12	L	1/0	0	0	0	0.0	0.0	0	0	0	0	0	0	0	0
Sea 9/18	W	1/0	0	0	0	0.0	0.0	0	0	0	0	0	0	0	0
at TB 9/25	W	1/0	0	0	0	0.0	0.0	0	0	0	0	0	0	0	0
at Ari 10/2	W	1/0	0	0	0	0.0	0.0	0	0	0	0	0	0	0	0
Buf 10/9	L	1/0	0	0	0	0.0	0.0	0	0	0	0	0	0	0	0
at Det 10/16	L	1/0	0	0	0	0.0	0.0	0	0	0	0	0	0	0	0
NYG 10/23	L	1/0	0	0	0	0.0	0.0	0	0	0	0	0	0	0	0
Car 11/6	L	1/0	0	0	0	0.0	0.0	0	0	0	0	0	0	0	0
at NYJ 11/13	W	1/0	0	0	0	0.0	0.0	0	0	0	0	0	0	0	0
Mia 11/20	L	1/0	1	0	1	0.0	0.0	0	0	0	0	0	0	0	0
at NO 11/27	L	1/0	2	1	1	0.0	0.0	0	0	0	0	0	0	0	0
at NE 12/4	L	1/0	6	5	1	0.0	0.0	0	0	0	0	0	0	0	0
Atl 12/11	L	1/1	2	1	0	0.0	0.0	0	0	0	0	0	0	0	0
at Sea 12/15	L	1/0	2	1	1	0.0	0.0	0	0	0	0	0	0	0	0
SF 12/24	L	1/0	0	0	0	0.0	0.0	0	0	0	0	0	0	0	0
<u>Ari 1/1/17</u>	L	1/0	0	0	0	0.0	0.0	0	0	0	0	0	0	0	0
Totals	4-12	16/1	13	8	5	0.0	0.0	0	0	0	0	0	0	0	0

96 LONGACRE

OLB // NW Missouri St. // Omaha, Neb.

Ht./Wt.: 6-3/265 NFL Exp.: 4th (4th Rams) GP/GS: 25/1, (Playoffs): (0/0) Birth Date: 9/21/1991 Acquired: UDFA-2015

TRANSACTIONS: Signed with the Rams as an undrafted free agent (5/7/15)...signed from practice squad to active roster (11/6/15).

PRO: Fourth-year pro...collected 73 career tackles (35 solo)... played in 25 games with one start...set career highs in sacks in 2017 with 5.5.

2017 SEASON: Collected 27 tackles (16 solo), 5.5 sacks, one pass defensed, one forced fumble and one fumble recovery... placed on injured/reserve (12/27/17)...vs. Indianapolis (9/10): Saw action at defensive end and recorded his first career sack ... added one tackle for loss, one quarterback hit and one pass defensed...at San Francisco (9/21): Saw action at defensive end...registered three tackles (two solo), including one for loss... also notched 1.0 sack and one quarterback hit...vs. Seattle (10/8): Saw action at defensive end...collected three tackles (two solo), including one for a loss...tallied three quarterback hits and 1.0 sack, which resulted in a five yard loss...vs. Arizona (10/22): Saw action at outside linebacker...recorded two solo tackles... tallied first career forced fumble ... registered his then team-leading fourth sack of the season..vs. Houston (11/12): Made first career start at outside linebacker...notched two tackles (one solo), two quarterback hits and one fumble recovery....at Arizona (12/3): Saw action at outside linebacker...registered two solo tackles, including one tackle for loss...added 1.0 sack and two quarterback hits...at Seattle (12/17): Saw action at outside linebacker... recorded one tackle and combined with Michael Brockers for a sack...added one quarterback hit.

2016 SEASON: Played in a then career-high six games, recording 18 tackles...at Arizona (10/2): Recorded six tackles (three solo) and three quarterback pressures in his 2016 debut...at Detroit (10/16): Played on defense and special teams...compiled four tackles and one quarterback hit on the day...at New England (12/4): Registered four tackles (two solo) and one quarterback pressure.

2015 SEASON: Served as a practice squad player before being promoted to the active roster in Week 9...declared inactive for four games (12/27, 12/17, 12/13, 11/15)...finished his rookie season with 28 tackles...at San Francisco (1/3/16): Recorded seven tackles (two solo) and three guarterback pressures...vs. Arizona (12/6): Recorded two assisted tackles, one quarterback pressure and one quarterback hit...at Cincinnati (11/29): Tallied four tackles (two solo), one quarterback pressure and one quarterback hit...at Baltimore (11/22): Posted a career-high 10 tackles (five solo) and two quarterback hits...at Minnesota (11/08): Made his NFL debut at defensive end and recorded five tackles (four solo).

COLLEGE: Named MIAA Defensive Player of the Year, AFCA All-America and All-MIAA First Team as a senior in 2014...earned MIAA Defensive Player of the Year as a junior as well...appeared in 11 games as a senior and had 37 tackles, 10.5 tackles for loss, 7.0 sacks, 17 quarterback hurries, four pass breakups and one forced fumble...as a junior, named Don Hansen co-Defensive Player of the Year and First Team All-America and AP Little First Team All-America...Honorary captain of the 2009 Lincoln Journal Star Super-State team as a high school senior...earned first-team all-state honors by the Omaha World-Herald and the Lincoln Journal Star...helped lead the Wildcats to a state title in 2008 and a runner-up finish in 2009...also wrestled at 215 pounds.

MATT LONGACRE NFL STATISTICS

					REC	GULAR	SEASC	DN							
			Tackle	es					Inter	ception	S		Fur	nbles	
Year	Team	G/S	Total	Solo	Asst.	Sacks	Yards	Int.	Yards	Long	TD	PD	FF	FR	Yards
2015	St. Louis Rams	5/0	28	13	15	0.0	0.0	0	0	0	0	0	0	0	0
2016	Los Angeles Rams	6/0	18	6	12	0.0	0.0	0	0	0	0	0	0	0	0
2017	Los Angeles Rams	14/1	27	16	11	5.5	25.0	0	0	0	0	1	1	1	0
Total		25/1	73	35	38	5.5	25.0	0	0	0	0	1	1	1	0

MATT LONGACRE GAME-BY-GAME



Game Ind 9/10 Was 9/17 at SF 9/21 at Dal 10/1 Sea 10/8 at Jax 10/15 Ari 10/22 at NYG 11/5 Hou 11/12 at Min 11/19 NO 11/26 at Ari 12/2 Phi 12/10 at Sea 12/17 at Ten 12/24 SF 12/31		es P/S 1/0 1/0 1/0 1/0 1/0 1/0 1/0 1/0 1/0 1/0	Ran 1 2 3 3 2 3 2 0 0 2 2 1	S 1 2 2 2 1 2 1 0 0 2 1 0	A 01111202100011		Yds 9.0 0.0 4.0 0.0 5.0 0.0 1.0 0.0 0.0 0.0 0.0 0.0 0.0 0.0 0		Yds 0 0 0 0 0 0 0 0 0 0 0 0 0 0 0 0 0 0 0	Lg 0 0 0 0 0 0 0 0 0 0 0 0 0 0 0 0 0 0 0	TD 0 0 0 0 0 0 0 0 0 0 0 0 0 0 0 0 0	PD 1 0 0 0 0 0 0 0 0 0 0 0 0 0 0 0 0 0 0 0	FF 0 0 0 0 0 0 0 0 0 0 0 0 0 0 0 0	FR 0 0 0 0 0 0 0 0 0 0 0 0 0 0 0 0 0 0 0	Yds 0 0 0 0 0 0 0 0 0 0 0 0 0 0 0 0 0
Totals	11-5	14/1	27	16	11		25.0	0	0	0	0	1	1	1	0
2015 St. L Game Sea 9/13	W/L W	Ram P/S	וs T	s	A	Sk	Yds	Int	Yds	Lg	TD	חח			M.L.
at Was 9/20 Pit 9/27 at Ari 10/4 at GB 10/11 Cle 10/25 SF 11/1						Pr Pr Pr Pr Pr	actice actice actice actice actice actice actice	Squa Squa Squa Squa Squa Squa	ad ad ad ad ad ad	-9	ID	Fυ	FF	FR	Yas
Pit 9/27 at Ari 10/4 at GB 10/11 Cle 10/25 SF 11/1 at Min 11/8	L W L W W L	1/0	5	4	1	Pr Pr Pr Pr Pr 0.0	actice actice actice actice actice actice actice 0.0	Squa Squa Squa Squa Squa Squa Squa O	ad ad ad ad ad ad	g 0	0	0	0	Р К	Yds 0
Pit 9/27 at Ari 10/4 at GB 10/11 Cle 10/25 SF 11/1	L L W W	1/0 1/0 1/0 1/0	5 10 4 2	4 5 2 0	1 5 2 2	Pr. Pr. Pr. Pr. 0.0 0.0 0.0 0.0	actice actice actice actice actice actice	Squa Squa Squa Squa Squa Squa O 0 0 0 0	ad ad ad ad ad ad ad	-					

2016 Los A	Angel	es R	am	s											
Game	W/L	P/S	Т	S	Α	Sk	Yds	Int	Yds	Lg	TD	PD	FF	FR `	Yds
at SF 9/12	L	0/0				Ir	nactive	Э							
Sea 9/18	W	0/0				Ir	nactive	е							
at TB 9/25	W	0/0				Ir	nactive	Э							
at Ari 10/2	W	1/0	6	3	3	0.0	0.0	0	0	0	0	0	0	0	0
Buf 10/9	L	1/0	1	1	0	0.0	0.0	0	0	0	0	0	0	0	0
at Det 10/16	L	1/0	4	0	4	0.0	0.0	0	0	0	0	0	0	0	0
NYG 10/23	L	1/0	2	0	2	0.0	0.0	0	0	0	0	0	0	0	0
Car 11/6	L	0/0				Ir	nactive	е							
at NYJ 11/13	W	0/0				Ir	nactive	Э							
Mia 11/20	L	0/0				Ir	nactive	е							
at NO 11/27	L	0/0				Ir	nactive	е							
at NE 12/4	L	1/0	4	2	2	0.0	0.0	0	0	0	0	0	0	0	0
Atl 12/11	L	1/0	1	0	1	0.0	0.0	0	0	0	0	0	0	0	0
at Sea 12/15	L	0/0				Ir	nactive	е							
SF 12/24	L	0/0				Ir	nactive	Э							
<u>Ari 1/1/17</u>	L	0/0				ıl	nactiv	е							
Totals	4-12	6/0	17	6	11	0.0	0.0	0	0	0	0	0	0	0	0

73 CORNELIUS

Tackle // Kansas St. // New Orleans, La.

Ht./Wt.: 6-9/328 NFL Exp.: 4th (2nd Rams) GP/GS: 36/7, (Playoffs): (2/2) Birth Date: 7/18/1991 Acquired: FA-2017

TRANSACTIONS: Signed with the Rams as a free agent (9/12/17)...released by the Lions (9/3/17)...re-signed as a restricted free agent with the Lions (4/17/17)...declared a restricted free agent (3/9/17)...signed with the Detroit Lions as an undrafted free agent (5/12/14).

PRO: Fourth-year pro...played in 36 regular season games with seven starts...earned starts in each of the Lions' two playoff games while on the Detroit roster.

2017 SEASON: Made Rams debut in Week 17 starting at right tackle...**vs. San Francisco (12/31):** Started at right tackle...**Wild Card vs. Atlanta (1/6/18):** Declared inactive.

2016 SEASON: Made 2016 debut vs. Rams in a Week 6 contest... appeared in four regular season games..started NFC Wild Card Game against Seattle...**vs. Washington (10/23):** Saw time on both offense and special teams...**at Houston (10/16):** Filled in briefly for T Riley Reiff at right tackle...**at Seattle (1/7):** Filled in for injured T Riley Reiff in just his fifth game action of 2016.

2015 SEASON: Started at right tackle in Week 1 at San Diego (9/13), Week 2 at Minnesota (9/20) and Week 3 vs. Denver (9/27) and appeared in 15 games on the season...saw action in a reserve offensive line role in Week 4 at Seattle (10/5), Week 5 vs. Arizona (10/11), Week 6 vs. Chicago (10/18), Week 7 vs. Minnesota (10/25) and Week 8 at Kansas City (11/1).

2014 SEASON: Started 2014 rookie campaign in a reserve role in Week 2 **at Carolina (9/14)** and saw action in 15 games this season. Shared most of his time with T Garrett Reynolds in the right tackle rotation... Part of offensive line effort that gained 28

first downs in Week 13 vs. Chicago (11/27), earning his firstcareer NFL start at left tackle, replacing injured T Riley Reiff.

COLLEGE: A two-time All-Big 12 performer for the Wildcats, Lucas started 26 games at left tackle for Kansas State...started all 13 games as a senior, including the Wildcats' bowl game vs. Michigan (12/28). Named to the Outland Trophy watch list in his final year...as a junior in 2012, took over the starting duties (13 games) at left tackle and helped Kansas State capture the 2012 Big 12 title as he earned First Team All-Big 12 honors from the league's coaches and second team accolades from the Associated Press and Phil Steele for the first time in his career... appeared in 12 games as a reserve offensive lineman as a freshman and sophomore.

Lucas' Career Games/Starts:

Year	Teams	GP/GS
2017	Los Angeles Rams	1/1
	Postseason	0/0
2016	Detroit Lions	5/0
	Postseason	1/1
2015	Detroit Lions	15/3
2014	Detroit Lions	15/3
	Postseason	1/1
Totals		36/7
	Postseason	2/2

14 MANNION

Quarterback // Oregon St. // Pleasanton, Calif.

Ht./Wt.: 6-6/223 NFL Exp.: 4th (4th Rams) GP/GS: 7/1, (Playoffs): (0/0) Birth Date: 4/25/1992 Acquired: D3B-2015 (No. 89)

TRANSACTIONS: Selected by the Rams in the third round (89th overall) of the 2015 NFL Draft (5/1/15).

PRO: Played in seven games in his first three NFL seasons.

2017 SEASON: Played in five games with one start...completed 22-of-37 passes for 185 yards and no interceptions...vs. **Indianapolis (9/10):** Saw action in the fourth quarter and completed a 12 yard pass to TE Derek Carrier...**at Seattle (12/17):** Saw action at quarterback...completed one pass for four yards...rushed for three yards...vs. **San Francisco (12/31):** Made his first career start at quarterback...completed 20-of-34 passes for 169 yards, no interceptions for a 71.8 passer rating...**Wild Card vs. Atlanta (1/6/18):** Did not play.

2016 SEASON: Played in one game, completed three passes for 19 yards...vs. Arizona (1/1): Completed three passes, including a nine-yard pass to TE Lance Kendricks.

2015 SEASON: at Cincinnati (11/29): Completed six passes for 31 yards in his NFL debut at quarterback...declared inactive for 15 games.

COLLEGE: Finished his career with 13,600 passing yards which ranks 8th in NCAA Division I history...that mark set the Pac-12 record for career passing yards...owns 18 OSU passing records... set OSU career passing touchdown record with 83; also ranks 7th in Pac-12 history...his 64.6 career completion percentage broke the school record...finished career with 43 starts, tied for 8th in OSU history...earned Pac-12 All-Conference Honorable Mention (2013, 2014)...named Pac-12 Offensive player of the Week four times in his career...earned Pac-12 All-Academic Honorable Mention (2014, 2013, 2012)...finished the 2014 season with 3,164 passing yards, the 10th-most prolific season in OSU

history...won the 2014 Manning Passing Academy Air-It-Out Challenge...in 2013, tied for fourth in the nation for touchdowns passing (37), including a school record six against Colorado... second in the nation with 4,662 passing yards and passing yards per game (358.6)...set Pac-12 record with 4,662 passing yards in a season...finished tied for third in Pac-12 single season history and set OSU record with 37 touchdown passes...set OSU single season records with 400 completions and 603 pass attempts... named a Freshman All-American in 2011 by the Football Writers Association of America...set Oregon State record for attempts (66) in a single game...finished the season with 16 touchdown passes and one rushing...ended the season with 11 straight games of 200-plus yards passing, a feat matched only by Anderson (13 times in 2003) in the last decade...redshirted in 2010.

PERSONAL: Three-year starter and letterwinner in football at Foothill High School...finished high school career as the career passing leader at Foothill...Rivals four-star athlete and rated the 14th-best pro style quarterback in the nation...threw for 3,521 yards and 27 touchdowns as a senior - added three scores on the ground...set a Northern California prep record with 581 yards passing and five touchdowns in a game...led Foothill to the Northern California CIF playoffs...honorable mention All-East Bay and All-Metro as a junior...earned two letters as a pitcher for the baseball team and one letter as a center for the basketball team... born in San Jose, Calif...son of John and Inga Mannion...John is the head football coach at Silverton (Ore.) High School, accepted the position in the spring of 2010...graduated in December 2014 with a degree in liberal studies...pursuing a Master's degree in interdisciplinary studies with options in sociology, political science and history.

SEAN MANNION NFL STATISTICS

					REGU	JLAR SE Passing						
Year	Team	G/S	Att.	Comp.	Pct.	Yards	Yds/Att.	TD	Int.	Long	Sack-Yards	Rating
2015	St. Louis Rams	1/0	7	6	85.7	31	4.4	0	0	11	0-0	85.1
2016	Los Angeles Rams	1/0	6	3	50.0	19	3.2	0	1	9	0-0	17.4
<u>2017</u>	Los Angeles Rams	7/1	37	22	59.5	185	5.0	0	0	50	3-20	72.5
Totals	C C	7/1	50	31	62.0	235	4.7	0	1	50	3-20	65.0
					PO	STSEAS	3					
Year	Team	G/S	Att.	Comp.	Pct.	Yards	Yds/Att.	TD	Int.	Long	Sack-Yards	Rating
<u>2017</u>	Los Angeles Rams	0/0	0	0	0.0	0	0.0	0	0	0	0-0	<u>0.0</u>
Totals		0/0	0	0	0.0	0	0.0	0	0	0	0-0	0.0

SEAN MANNION GAME-BY-GAME



2017 Los Angeles Rams Yards/ Sack-														
-				-								-		
Game	W/L	P/S	Att.	Comp.		Yards		TD			Yards	Rtg.		
Ind 9/10	W	1/0	1	1	100.0	12	12.0	0	0	12	0-0	116.7		
Was 9/17	L	0/0			D	id not pla	ay							
at SF 9/21	W	0/0				id not pla								
at Dal 10/1	W	0/0			D	id not pla	ay							
Sea 10/8	L	0/0			D	id not pla	ay							
at Jax 10/15	W	0/0	Did not play											
Ari 10/22	W	1/0	0	0	0.0	0 '	0.0	0	0	0	0-0	0.0		
at NYG 11/5	W	1/0	0	0	0.0	0	0.0	0	0	0	0-0	0.0		
Hou 11/12	W	0/0			D	id not pla	av							
at Min 11/19	Ĺ	0/0				id not pla								
NO 11/26	Ŵ	0/0				id not pla								
at Ari 12/2	Ŵ	0/0				id not pla								
Phi 12/10	Ë	0/0				id not pla								
at Sea 12/17	Ŵ	1/0	2	1	50.0	4	2.0	0	0	4	0-0	56.3		
at Ten 12/24	ŵ	0/0	-			id not pla		0	0		00	00.0		
SF 12/31	ĩ	1/1	34	20	58.8	169	4.97	0	0	50	3-20	71.8		
Totals	11-5	3/1	37	22	59.5	185	5.00	ŏ	ŏ	50	3-20	72.5		
Totalo		0/1	0/		00.0	100	0.00	•	•	00	0-20	12.0		
2017 Postse	ason													
ATL 1/6/18														
Totals	0-1	0/0	0	0	0.0	0	0.0	0	0	0	0-0	0.0		
10(013	0-1	0/0	0	0	0.0	0	0.0	9	0	0	0-0	0.0		

2016 L	_os A	Angel	es R	lams
--------	-------	-------	------	------

2010 2037	niiye	5163	i \am	3								
	-					Sack-						
Game	W/L	P/S	Att.	Comp.	Pct.	Yards	Att.	TD	Int.	Long	Yards	Rtg.
at SF 9/12	L	0/0		-	D	id not pla	ay			-		-
Sea 9/18	W	0/0				Inactive						
at TB 9/25	W	0/0				Inactive						
at Ari 10/2	W	0/0				Inactive						
Buf 10/9	L	0/0				Inactive						
at Det 10/16	L	0/0				Inactive						
NYG 10/23	L	0/0				Inactive						
Car 11/6	L	0/0				Inactive						
at NYJ 11/13	W	0/0				Inactive						
Mia 11/20	L	0/0				Inactive						
at NO 11/27	L	0/0				Inactive						
at NE 12/4	L	0/0				Inactive						
Atl 12/11	L	0/0				Inactive						
at Sea 12/15	L	0/0				Inactive						
SF 12/24	L	0/0			D	id not pla	ay					
<u>Ari 1/1/17</u>	L	1/0	6	3	50.0	19	3.2	0	1	9	0-0	17.4
Totals	4-12	1/t0	6	3	50.0	19	3.2	0	1	9	0-0	17.4

2015 St. Louis Rams

2015 St. L	ouis	Ran	15			```	/ards		Sack-			
Game Sea 9/13 at Was 9/20 Pit 9/27 at Ari 10/4 at GB 10/11 Cle 10/25 SF 11/1 at Min 11/8 Chi 11/15	₩ W L L W L W W L L	P/S	Att.	Comp.	Pct.	Yards Inactive Inactive Inactive Inactive Inactive Inactive Inactive Inactive			Int.	Long	Yards	Rtg.
at Bal 11/22 at Cin 11/29 Ari 12/6 Det 12/13 TB 12/17 at Sea 12/27 at SF 1/3	LLLWWWL	1/0	7	6	85.7	Inactive 31 Inactive Inactive Inactive Inactive	4.4	0	0	11	0-0	85.1
Totals	7-9	1/0	7	6	85.7	31	4.4	0	0	11	0-0	85.1

44 McQUAIDE

Long Snapper // Ohio St. // Cincinnati, Ohio

Ht./Wt.: 6-2/235 NFL Exp.: 8th (8th Rams) GP/GS: 112/0, (Playoffs): (1/0) Birth Date: 12/7/1987 Acquired: UDFA-2011

TRANSACTIONS: Signed with the Rams (7/27/11)...signed a four-year contract extension in July 2013 to extend his contract into 2017...signed a contact extension in the 2018 offseason.

PRO: Eighth-year pro has played in all 112 games of his career... tallied 1,037 clean snaps through first seven seasons...has made nine tackles on special teams...received Pro Bowl honors in 2017 and 2018.

2017 SEASON: Recorded 151 consecutive clean snaps...had one special teams tackle...named to his second-consecutivevs. **Indianapolis (9/10):** Saw action at long snapper and recorded 13 clean snaps...vs. **Washington (9/17):** Saw action at long snapper...tallied eight clean snaps...notched one special teams tackle...**at Dallas (10/1):** Saw action at long snapper...recorded 13 clean snaps...**Wild Card vs. Atlanta (1/6/18):** Saw action at long snapper...recorded eight clean snaps.

2016 SEASON: Became the first long-snapper in franchise history to make the Pro Bowl...played in all 16 games...tallied 146 clean snaps...**at Arizona (10/2):** Compiled 10 clean snaps in addition to his first special teams tackle of the season...**vs. Miami (11/20):** Notched 11 clean snaps...**vs. San Francisco (12/24):** Tallied 11 clean snaps.

2015 SEASON: Played in all 16 games...posted 157 snaps on the season, tallying a season-high 13 snaps and one special teams tackle...at San Francisco (1/3/16): Recorded 11 snaps...at Seattle (12/27): Posted 10 clean snaps...vs. Tampa Bay (12/17): Recorded nine clean snaps for the third consecutive week...at Cincinnati (11/29): Recorded six snaps and one special teams tackle...at Baltimore (11/22): Posted 11 snaps...at Minnesota (11/08): Tallied 13 snaps...vs. San Francisco (11/01): Recorded 12 snaps...vs. Cleveland (10/25): Tallied 11 snaps...at Green Bay (10/11): Posted 9 clean snaps...at Arizona (10/4): Recorded 11 clean snaps...vs. Pittsburgh (9/27): Registered six clean snaps...at Washington (9/20): Notched 12 clean snaps...vs. Seattle (9/13): Recorded nine snaps...Week 15 at Seattle (12/15): Tallied five clean snaps..

2014 SEASON: Registered 145 clean snaps... vs. Denver (11/16): Recorded 12 clean snaps...vs. Oakland (11/30): Notched a career-high 14 clean snaps...vs. Arizona (12/11): Tallied 10 clean snaps.

2013 SEASON: Played in 16 games...notched 141 clean snaps... **vs. San Francisco (9/26):** Recorded a then career-high 13 clean snaps...**vs. Jacksonville (10/6):** Registered 13 clean snaps for the second consecutive week...**at Indianapolis (11/10):** Recorded 11 clean snaps.

2012 SEASON: Recorded 139 consecutive clean snaps...had four special teams tackles...at Arizona (11/25): Tallied 12 clean snaps...vs. San Francisco (12/2): Registered 12 clean snaps... at Buffalo (12/9): Tallied eight clean snaps...recorded one tackle on special teams.

2011 SEASON: Recorded 150 consecutive clean snaps... notched two special teams tackles...vs. New Orleans (10/30): Tallied 12 clean snaps...vs. Seattle (11/20): Made 11 clean snaps...vs. Arizona (11/27): Recorded



12 clean snaps...**at San Francisco (12/4):** Recorded eight clean snaps...made one special teams tackle...**vs. Cincinnati (12/18):** Tallied 11 clean snaps...added one special teams tackle.

COLLEGE: Originally a walk on at Ohio State...handled longsnapping duties for three years...Special Teams Player of the Week vs. Purdue...received his bachelor's degree in December... academic all-Big Ten...John Galbreath award for academic excellence...NFF Hampshire Honor Society...EE All Star Game as a senior...won Top Ten Tenacious three times as a junior... earned a scholarship beginning in the autumn quarter of his junior year...rotated with Dimitrios Makridis and Jackson Haas on long and short snaps for the Big Ten champions during his freshman year...redshirted as a freshman.

PERSONAL: Tight end who had 10 catches for 125 yards as a senior at Elder High in Cincinnati...had no unplayable snaps as a junior or senior...earned the Mr. ZIP award for basketball at Elder...National Honor Society...Student Council communications officer...son of Bev and Kevin McQuaide...has two sisters, Maureen and Katie...married Abby on March 17, 2012, and they have a daughter, Quinn, and a son, JJ...2008-09 Big Ten all-academic...an aeronautical and astronautical engineering major... participated in many community events, including Make-A-Wish Celebrity Server dinner, Taste of the NFL, Love Your Melon Distribution event at Mercy, 6th Annual Playground Build at Marygrove and the All-Community Team Ticket program - 4th Down Fan Club.

McQuaide's Career Snap Statistics:

Year	Teams	Snaps
2017	Los Angeles Rams	151
	Postseason	8
2016	Los Angeles Rams	146
2015	St. Louis Rams	157
2014	St. Louis Rams	145
2013	St. Louis Rams	141
2012	St. Louis Rams	139
<u>2011</u>	St. Louis Rams	150
Totals		1,037

82 JOHNNY MUNDT

Tight End // Oregon // Modesto, Calif.

Ht./Wt.: 6-4/233 NFL Exp.: 1st (2nd Rams) GP/GS: 2/0, (Playoffs): (0/0) Birth Date: 11/23/1994 Acquired: UDFA-2017

TRANSACTIONS: Signed a futures contract with the Rams (1/8/18)...signed to Rams practice squad (11/24/18)...released (11/21/17)...signed to active roster from practice squad (11/11/17)... signed to the Rams Practice Squad (9/5/17)...released by the Rams (9/3/17)...signed by the Rams as an undrafted free agent (5/2/17).

PRO: First-year pro has played in two regular season games as a rookie in 2017.

2017 SEASON: Spent Weeks 1-9 on the Rams practice squad before being signed to the active roster for a Week 10 home win over Houston (11/12/17) and a Week 11 road loss to Minnesota (11/19/17)...did not record any stats.

COLLEGE: Earned Pac-12 All-Conference Honorable Mention and Dudley Randolph Clarke Memorial Award for the team's most improved player in 2016...started the last six games of the season but saw action in eight games...ended the season with 23 receptions for 334 yards and four touchdowns...was on the John Mackey Award Watch List (Nation's Top Tight End) in 2015... earned a starting nod against Washington State while coming off the bench in each of the remaining 12 outings to contribute to a formidable tandem at the position...completed the year catching five passes for 39 yards and one touchdown in addition to improving his prowess as an effective blocker at the line of scrimmage... in 2914, started strong yet injuries derailed his momentum until the latter part of the year ...stepped onto the field for 13 of 15 games... in 2013, started five of his appearances...finished the year with 16 catches for 281 yards and three scores...earned John Mackey Tight End of the Week national honors for his effort in his starting debut...recipient of program's Len Casanova Award as the team's first-year player who exemplified the ideals and inspiration of the program's former head football coach and athletics director.

PERSONAL: The two-time first-team MaxPrep Division IV allstate tight end helped the Central Catholic Raiders to the IV state championship his senior year and a 14-2 mark under Head Coach Roger Canepa... the Scout.com four-star choice and Western Athletic League MVP was listed 10th among the nation's tight end prospects by ESPN.com...caught 33 passes for 625 yards and eight touchdowns in 2012...also recorded 80 tackles and 15.5 quarterback sacks as a linebacker his final year to be named to the Cal-Hi Sports all-state first team on defense.



TRANSACTIONS: Signed by the Rams as a free agent (7/24/18)... joined Jets (11/11/17)...signed with Colts as an undrafted free agent (5/4/17).

PRO: Played in seven regular season games for the New York Jets as a rookie in 2017.

2017 SEASON: At New Orleans (12/17): Caught two passes for 18 yards...in the same game rushed the ball once for 15 yards... **vs. Carolina (11/26)** returned 16 punts for 38 yards with a long of 17 yards...**at Chargers (12/24)** returned seven punts for 30 yards...tallied 16 kickoff returns for a total of 325 yards averaging 20.3 yards per return...**at New Orleans (12/17)** brought back five kick returns for 106 yards...**vs. Carolina (11/26)** had career longest kick return for 32 yards.

COLLEGE: As a redshirt senior in 2016, was named team captain...earned first team All-Mid-American Conference at punt return...second team All-MAC honors...earned both team offensive MVP and Special Teams Player of the Year...started in 11-of-12 games...ranked second in the nation for punt return

touchdowns with two...ranked second in the nation for punt returns average (16.3 yards)...led team in scoring with 72 points on 12 touchdowns...transferred from Utah State where he was tied for first all-time in Mountain West history with four punt return touchdowns...ranked third all-time at Utah with averaging 11.5 yards per punt return...tallied 127 career receptions putting him at 11th all-time in school history...totaled 1,031 reception yards placing him as the 32nd player in school history to exceed 1,000 career receiving yards...as a junior, started 10-of-13 games at wide receiver...totaled 51 receptions for 504 yards, which ranked second on the team...earned honorable mention All-Mountain West as a punt returner as a sophomore in 2013...totaled 59 receptions for 395 yards...played in 12 games his freshman year.

PERSONAL: Formal name is Bruce Natson, Jr....nickname is JoJo... son of Lakeltha and Bruce Natson, Sr....has a brother Branden and a sister Britney...majored in organizational supervision...earned his bachelors degree in 2016.



TRANSACTIONS: Signed with the Rams (9/3/17)...released by the Eagles on (9/2/17).

PRO: First-year pro, started lone game played for the Rams in 2017.

2017 SEASON: Played in one game with one start for the Rams, a Week 17 loss to the 49ers.

COLLEGE: Attended Eastern Washington University where he earned second-team All-America honors from Beyond Sports Network and was a first team All-Big Sky Conference selection in 2014...helped the Eastern Washington offense set Big Sky and

school records in points, touchdowns and yards of offense as a redshirt sophomore in 2013.

PERSONAL: Graduated from Hanford HS in 2011...parents are Ron and LeeAnn Neary.

Neary's Career Games/Starts:

Year	Teams	GP/GS
2017	Los Angeles Rams	1/1
Totals		1/1
	Postseason	0/0

31 TAUREAN NIXON

Cornerback // Tulane // Baton Rouge, La.

Ht./Wt.: 5-10/185 NFL Exp.: 1st (1st Rams) GP/GS: 2/0, (Playoffs): (0/0) Birth Date: 2/7/1991 Acquired: FA-2017

TRANSACTIONS: Signed futures contract (1/8/18)...signed to Rams practice squad (12/28/17)...released by the Colts from the practice squad (12/11/17)...signed by the Colts to the practice squad (12/4/17)...waived by the Kansas City Chiefs (9/19/17)... signed to the Chiefs practice squad (9/9/17)...waived by Kansas City (9/717)...signed to the Chiefs practice squad on (9/6/17)... waived by Jacksonville (8/8/17)...claimed off waivers (Broncos) by the Jaguars (6/15/17)...waived by Denver Broncos (6/14/17)... signed to the Broncos active roster from the practice squad (12/28/16)...signed to the Denver practice squad (11/23/16)... waived by the Broncos (11/21/16)...signed to the Broncos practice squad (11/5/16)...signed to the Broncos practice squad (9/7/15)...waived by Denver (9/3/16)...signed to the Broncos practice squad (9/7/15)...waived by Denver (9/515)... selected by the Broncos in the seventh round (No. 251 overall) of the 2015 NFL Draft.

PRO: First-year pro, appeared in two games during 2016 campaign for the Denver Broncos.

2017 SEASON: Spent time on the Chiefs and Colts practice squad before joining the Rams practice squad (12/28/17).

2016 SEASON: Played in Denver's Week 9 loss at Oakland... appeared in Week 17 win over Oakland.

COLLEGE: Played in 38 games (21 starts) in his collegiate career at Tulane (2013-14) and Memphis (2011-12), totaling 92 tackles (71 solo), two interceptions, nine passes defensed, one forced fumble and one fumble recovery...played and started in eight

games as a senior at Tulane in 2014 and recorded 31 tackles (22 solo), one interception, four passes defensed and one fumble recovery...saw action in nine games as a junior in 2013, finishing with 13 tackles (11 solo) and one pass defensed...did not play due to NCAA transfer rules in 2012 after transferring from Memphis to Tulane...as a sophomore at Memphis in 2011, played in 10 games (nine starts) and totaled 33 tackles (29 solo), 1.0 tackles for loss, one interception, two passes defensed and one forced fumble... as a freshman in 2010, appeared in eight games (four starts) and registered 15 tackles (nine solo), 1.0 tackles for loss, two passes defensed and 53 kickoff return yards on four returns (13.2 avg.).

PERSONAL: Attended Southern Lab High School in Baton Rouge, La. where he was a four-year letterman and helped the team to a combined 22 wins and three trips to the state playoffs, including a share of the District 6-1A title in his senior season...as a senior, was named first-team all-state, all-metro and all-district as a defensive back while picking up District Defensive MVP honors after posting 28 tackles, 3.0 sacks, two fumble recoveries and two interceptions...also lettered in track and field where he was ranked No. 10 nationally in the 100 meters, claimed state titles in the 4x100 and 4x200 relays, garnered a state title in the 100 meters and finished second in the 200 meters as a senior... off the field, was president of his class from his freshmen through junior years, served as president of the Student Government Association as a senior and graduated with a 4.0 grade point average...studied digital design at Tulane.

22 MARCUS PETERS

Cornerback // Washington // Oakland, Calif.

Ht./Wt.: 6-0/195 NFL Exp.: 4th (1st Rams) GP/GS: 45/45, (Playoffs): (4/4) Birth Date: 1/9/1993 Acquired: T(KC)-2018

TRANSACTIONS: Traded to the Rams (3/14/18)...signed by Kansas City as a first-round draft choice No. 18 overall (5/15/15).

PRO: Fourth-year cornerback has started all 45 games played... selected No. 18 overall by the Kansas City Chiefs in the 2015 NFL Draft...posted 19 interceptions in his first three NFL seasons, the most in the NFL over the past three seasons...recorded 480 interception return yards, the most in the NFL since the start of the 2015 season...tallied a league-high 55 passes defensed, forced six fumbles and recovered five fumbles...named to the Pro Bowl following the 2015 and 2016 campaigns...a first-team All-Pro selection in 2016...a second-team All-Pro selection as a rookie in 2015...named NFL Defensive Rookie of the Year in 2015.

2017 SEASON: Peters started all 14 games played in his third season in the NFL...named AFC defensive player of the week for the second time in his career following another two interception performance against the Chargers in Week 15....at Patriots (9/7): Recorded two tackles (one solo)...vs. Philadelphia (9/17): Tallied four solo tackles...at Los Angeles Chargers (9/24): Recorded his first interception of the season and returned it 38 vards...added three solo tackles, including one tackle for loss...vs. Washington (10/2): Posted four solo tackles...at Houston (10/8): Posted two solo tackles...vs. Pittsburgh (10/15): Intercepted one pass and returned it 16 yards...posted two passes defensed... finished with three solo tackles...at Oakland (10/19): Tallied two solo tackles...vs. Denver (10/30): Recorded his third interception of the season and returned it nine yards...forced one fumble... recovered one fumble and returned it 45 yards...added one pass defensed...tallied two solo tackles ... at Dallas (11/5): Registered three solo tackles...at New York Giants (11/19): Tallied five total tackles (two solo)...vs. Buffalo (11/26): Posted six solo tackles... at New York Jets (12/3): Recorded five total tackles ... added one tackle for loss...vs.Oakland (12/10): Suspended by team... vs. Los Angeles Chargers (12/16): Earned AFC Defensive Player of the Week Honors...intercepted Chargers QB Philip Rivers twice, returning the interceptions 74 total yards, including a 62-yard long...posted three solo tackles...tallied three passes defensed...forced one fumble ... vs. Miami (12/24): Recorded two solo tackles...added one pass defensed...forced one fumble... recovered one fumble...at Denver (12/31): Inactive.

2016 SEASON: Earned First-Team All-Pro Honors...named to second-consecutive Pro Bowl...vs. San Diego (9/11): Posted three solo tackles...added one pass defensed...at Houston (9/18): Snared two interceptions and returned them a combined 47 yards, including a 28-yard long return...posted four passes defensed... added seven tackles (two solo)...vs. New York Jets (9/25): Posted two interceptions for a second-straight week...added two passes defensed...tallied one solo tackle...at Pittsburgh (10/2): Finished with four tackles (three solo)...at Oakland (10/16): Recorded fifth interception of the season...added two tackles (one solo)...tallied one pass defensed...vs. New Orleans (10/23): Recovered one fumble and returned it 21 yards...totaled three tackles, all solo... at Indianapolis (10/30): Recorded one solo tackle...tallied two passes defensed...vs. Jacksonville (11/6): Posted seven solo tackles...recovered one fumble...at Carolina (11/13): Registered six tackles (five solo)...tallied four passes defensed...forced and recovered one fumble...returned the fumble 10 yards...vs. Tampa Bay (11/20): Inactive...at Denver (11/27): Posted two tackles (one solo)...at Atlanta (12/4): Posted one solo tackle...registered

one pass defensed...vs. Oakland (12/8): Recorded two solo stops...vs. Tennessee (12/18): Posted two tackles... vs. Denver (12/25): Made one tackle...recorded one pass defensed...at San Diego (1/1/17): Grabbed sixth interception of the season,



returned it 16 yards...recorded three tackles (two solo)...recorded two passes defensed.

2015 SEASON: Named AP Defensive Rookie of the Year following the 2015 season...earned his first trip to the Pro Bowl...named to the Pro Football Writer's Association All-Rookie Team...vs. Houston (9/13): On his first career play from scrimmage, intercepted Texans QB Brian Hoyer...tallied three passes defensed...added seven tackles (five solo)...vs. Denver (9/17): Intercepted Broncos QB Peyton Manning at Arrowhead Stadium for a 55-yard return for a touchdown on Thursday Night Football in the second game of his career...finished with five solo tackles...tallied four passes defensed...at Green Bay (9/28): Posted three solo tackles...at Cincinnati (10/4): Tallied three tackles (two solo)...vs. Chicago (10/11): Recorded seven tackles ... posted on tackle for a loss resulting in a one-yard loss...at Minnesota (10/18): Posted six solo tackles...snared one interception...added two passes defensed... vs. Pittsburgh (10/25): Recored four solo stops ... vs. Detroit (11/1): Posted three solo tackles ... added one pass defensed ... at Denver (11/15): Intercepted one pass and returned it 28 yards...added two tackles...posted two passes defensed...at San Diego (11/22): Recored two tackles (one solo)...tallied one pass defensed...vs. Buffalo (11/29): Recorded two passes defensed... posted two solo tackles...at Oakland (12/6): Recored six solo tackles...intercepted one pass and returned it 58 yards...added two passes defensed....forced one fumble...vs. San Diego (12/13): Totaled five tackles (three solo)...recorded one pass defensed ... at Baltimore (12/20): Intercepted two passes and returned them a combined 93 yards, including a 90-yard long return...finished with four passes defensed added three tackles (two solo) vs. Cleveland (12/27): Intercepted his eighth career pass, returned it 46 yards...added two passes defensed...made one solo tackle... vs. Oakland (1/3/16): Added one tackle for loss...tallied one pass defensed.

COLLEGE: Played in 34 games (27 starts) at Washington... recorded 129 tackles (95 solo), 9.5 tackles for loss, 1.0 sacks (-7 yards), 11 interceptions returned for 72 yards, including one touchdown, 35 passes defensed, three fumble recoveries, one forced fumble and one quarterback pressure...named to NFL.com's Midseason All-American team in 2014...redshirted his freshman season in 2011.

PERSONAL: Attended McClymonds High School in Oakland, Calif....named the MVP of the Oakland Athletic League as a senior in 2010...led McClymonds to a 12-0 season as a senior, the first ever perfect season in school history...tallied seven interceptions as a senior and also scored six touchdowns on kick or punt returns...named first-team all-state by rivals. com (SectionSports.com) and ESPN.com (CalHiSports.com)... awarded No. 30 cornerback in the nation and No. 43 prospect (all positions) in California by rivals.com.

MARCUS PETERS NFL STATISTICS



REGULAR SEASON															
Tackles Interceptions Fumbles															
Year	Team	G/S	Total	Solo	Asst.	Sacks `	Yards	Int.	Yards	Long	TD	PD	FF	FR	Yards
2015	Kansas City Chiefs	16/16	60	53	7	0.0	0.0	8	280	90t	2	26	1	0	0
2016	Kansas City Chiefs	15/15	45	35	10	0.0	0.0	6	63	28	0	20	1	3	31
2017	Kansas City Chiefs	14/14	46	42	4	0.0	0.0	5	137	62	0	9	4	2	45
Totals		45/45	151	130	21	0.0	0.0	19	480	90t	2	55	6	5	76
					F	POSTSE	ASON								
			Tackles	i	F	POSTSE	ASON	Inter	ception	s			Fu	umbles	5
Year	Team	G/S	Tackles Total	Solo	F Asst.	POSTSE		Inter Int.		s Long	TD	PD	Fi FF	umbles FR	s Yards
Year 2015	Team Kansas City Chiefs	G/S 2/2									TD 0	PD 3			
	Kansas City Chiefs Kansas City Chiefs		Total	Solo		Sacks \	Yards				TD 0 0	PD 3 1	FF		
2015	Kansas City Chiefs	2/2	Total 9	Solo	Asst.	Sacks	Yards 0.0				TD 0 0 0	PD 3 1 1	FF		

Regular Season Single Game Career Highs:

Total Tackles – 7, four times, last vs. Jacksonville (11/6/16) Interceptions – 2, four times, last at New York Jets (12/3/17) Interception Return Yards – 93, at Baltimore (12/20/15) Passes Defensed – 4, three times, last vs. Miami (12/24/17)

Postseason Single Game Career Highs: Total Tackles – 6, vs. Pittsburgh (1/15/17, AFC Divisional Round) Interceptions – 1, twice, last vs. Tennessee (1/6/18, AFC Wild Card) Interception Return Yards – 22, vs. Tennessee (1/6/18, AFC Wild Card) Passes Defensed – 2, at New England (1/16/16, AFC Divisional Round)

MARCUS PETERS GAME-BY-GAME

2017 Kansas C Game W/L at NE 9/7 W vs. Phi 9/17 W at SD 9/24 W vs. Was 10/2 W vt. Was 10/2 W at Hou 10/8 W vs. Pit 10/15 L at Oak 10/19 L vs. Den 10/30 W at Dal 11/5 L at NYG 11/19 L vs. Buf 11/26 L at NYG 11/19 L vs. Oak 12/10 W vs. SD 12/16 W vs. Mia 12/24 W at Den 12/31 W	P/S 1/1 1/1 1/1 1/1 1/1 1/1 1/1 1/1 1/1 1/	Chie 2 4 3 4 2 3 2 2 3 5 6 5 3 2	efs 1 4 3 4 2 3 2 2 3 2 6 5 3 2	A 1 0 0 0 0 0 0 0 0 0 0 0 0 0 0 0	0.0 0.0	Yds 0.0 0.0 0.0 0.0 0.0 0.0 0.0 0.0 0.0 0.	0 0 1 0 1 0 0 0 0 0 0 0 0 0 0 0 0 0 0 0	Yds 0 38 0 16 0 9 0 0 0 0 0 0 0 0 0 0 74 0	Lg 0 388 0 0 16 0 0 0 0 0 0	TD 0 0 0 0 0 0 0 0 0 0 0 0 0 0 0	PD 0 0 0 0 0 0 0 0 0 0 0 0 0 0 0 0 0 0 0	FF 0 0 1 0 0 1 0 0 0 1 1 1	FR 0 0 0 0 0 0 0 0 0 0 0 0 0 1	Yds 0 0 0 0 0 45 0 0 0 0 0 0
Totals 10-6	14/14	46	42	4	0.0	0.0	5	137	62	0	9	4	2	45
2017 Postseas Game W/L vs. Ten 1/16/18† L Totals 0-1 † Denotes AFC W	P/S 1/1 1/1	T 4 4 ard F	S 4 Playo	A 0 0 ff	Sk 0.0 0.0	Yds 0.0 0.0	Int 1 1	Yds 28 28	28 28 28	TD 0 0	PD 1 1	FF 0 0	FR 0 0	Yds 0 0
2016 Kansas C Game W/L vs. SD 9/11 W at Hou 9/18 L vs. NYJ 9/25 W at Pit 10/2 L at Oak 10/16 W vs. NO 10/23 W at Ind 10/30 W vs. Jax 11/6 W at Car 11/13 W vs. Ten 11/20 L at Den 11/27 W at Att 12/4 W vs. Oak 12/8 W vs. Ten 12/18 L vs. Den 12/25W at SD 11/171 W	Sity C P/S 1/1 1/1 1/1 1/1 1/1 1/1 1/1 1/	Chie T 371423176 212213	efs S 3 2 1 3 1 3 1 7 5 1 1 2 2 1 2	A 050110001 10001	Sk 0.0 0.0 0.0 0.0 0.0 0.0 0.0 0.0 0.0 0.	Yds 0.0 0.0 0.0 0.0 0.0 0.0 0.0 0.0 0.0 0.	0 2 2 0 1 0 0 0 0	Yds 0 47 0 0 0 0 0 0 0 0 0 0 0 0 16	Lg 0 28 0 0 0 0 0 0 0 0 0 0 0 0 0 0 0 0 0 0 0	TD 000000000000000000000000000000000000	PD 1 4 2 1 1 0 2 0 4 0 1 1 0 2 0 4 0 1 2 0 4 0 1 2 0 4 0 1 2 0 4 0 2 0 4 0 1 0 2 0 4 0 1 0 2 0 1 0 1 0 2 0 1 0 1 0 2 0 1 0 1 0 2 0 1 1 0 1 1 1 1 1 1 1 1 1 1 1 1 1	FF 0 0 0 0 0 0 0 0 0 0 0 0 0 0 0 0 0 0	FR 0 0 0 0 0 1 0 1 1 0 0 0 0 0 0 0 0 0 0	Yds 0 0 0 0 21 0 0 10 0 0 0 0 0 0 0 0
TOTALS 12-4 2016 Postseas Game W/L vs. Pit 1/15/17 † L	15/15	545 T 6	2 35 S 4 4	10 A 2 2	0.0 Sk 0.0	0.0 Yds 0.0	6 Int 0	63	28 Lg 0	0 0 TD 0	20	1 FF 0	3	31 Yds 0
Totals 0-1 † Denotes AFC D		6 nal F			0.0	0.0	0	U	U	U	1	U	U	U

2015 Kansas City Chiefs Game W/L P/S T S A Sk Yds Int Yds Lg TD PD FF FR Yds at Hou 9/13 W 1/1 7 5 2 0.0 0.0 1 0 0 0 3 0 0 0 vs. Den 9/17 L 1/1 5 5 0 0.0 0.0 1 55 55 1 4 0 0 0 at GB 9/28 L 1/1 3 3 0 0.0 0.0 0
$\begin{array}{cccccccccccccccccccccccccccccccccccc$
$ \begin{array}{cccccccccccccccccccccccccccccccccccc$
$\begin{array}{cccccccccccccccccccccccccccccccccccc$
$\begin{array}{cccccccccccccccccccccccccccccccccccc$
$ \begin{array}{cccccccccccccccccccccccccccccccccccc$
at Min 10/18 L 1/1 6 6 0 0.0 1 0 0 0 2 0 0 0 vs. Pit 10/25 W 1/1 4 4 0 0.0 0
$ \begin{array}{cccccccccccccccccccccccccccccccccccc$
$ \begin{array}{cccccccccccccccccccccccccccccccccccc$
at Den 11/15 W 1/1 2 2 0 0.0 1 28 28 0 2 0 0 0 at SD 11/22 W 1/1 2 1 1 0.0 0.0 0 0 0 0 1 0 0 0 0 1 0 0 0 0 1 0
at SD 11/22 W 1/1 2 1 1 0.0 0.0 0 0 1 0 0 0 vs. Buf 11/29 W 1/1 2 2 0 0.0 0
vs. Buf 11/29 W 1/1 2 2 0 0.0 0.0 0 0 0 2 0 0 0 at Oak 12/6 W 1/1 6 6 0 0.0 0.0 1 58 58 0 2 1 0 0 vs. SD 12/13 W 1/1 5 3 2 0.0 0.0 0 0 0 0 1 0 0 0 at Bal 12/20 W 1/1 3 2 1 0.0 0.0 2 93 90 1 4 0 0 0 vs. Cle 12/27 W 1/1 1 1 0 0.0 0.0 1 46 0 2 0 0 0
at Oak 12/6 W 1/1 6 6 0 0.0 0.0 1 58 58 0 2 1 0 0 vs. SD 12/13 W 1/1 5 3 2 0.0 0.0 0 0 0 0 1 0 0 0 0 0 1 0 0 0 0 at Bal 12/20 W 1/1 3 2 1 0.0 0.0 2 93 90 1 4 0 0 0 vs. Cle 12/27 W 1/1 1 0 0.0 0.0 1 46 0 2 0 0 0
vs. SD 12/13 W 1/1 5 3 2 0.0 0.0 0 0 0 1 0 0 0 at Bal 12/20 W 1/1 3 2 1 0.0 0.0 2 93 90 1 4 0 0 0 vs. Cle 12/27 W 1/1 1 1 0 0.0 0.0 1 46 46 0 2 0 0 0
at Bal 12/20 W 1/1 3 2 1 0.0 0.0 2 93 90 1 4 0 0 0 vs. Cle 12/27 W 1/1 1 1 0 0.0 0.0 1 46 46 0 2 0 0 0
vs. Cle 12/27 W 1/1 1 1 0 0.0 0.0 1 46 46 0 2 0 0 0
vs. Oak 1/3/16 W 1/1 1 1 0 0.0 0.0 0 0 0 0 1 0 0 0
Totals 11-516/16 60 53 7 0.0 0.0 8 280 90t 2 26 1 0 0
2015 Postseason
Game W/L P/S T S A Sk Yds Int Yds Lg TD PD FF FR Yds
at Hou 1/9/16 † W 1/1 4 2 2 0.0 0.0 1 2 2 0 1 0 0 0
at NE 1/16/16* L 1/1 5 4 1 0.0 0.0 0 0 0 2 0 0 0

 Active
 1/1
 2/2
 4
 1
 0.0
 0
 0
 0
 2
 0
 3
 0
 0
 0
 1
 2
 2
 0
 3
 0
 0
 0
 1
 2
 0
 3
 0
 0
 0
 1
 2
 2
 3
 0
 0
 0
 1
 2
 2
 3
 0
 0
 0
 1
 2
 2
 3
 0
 0
 0
 1
 2
 2
 3
 0
 0
 0
 1
 2
 2
 3
 0
 0
 0
 1
 2
 2
 3
 0
 0
 0
 1
 2
 2
 3
 0
 0
 0
 1
 2
 1
 1
 1
 1
 1
 1
 1
 1
 1
 1
 1
 1
 1
 1
 1
 1
 1
 1
 1
 1
 1
 1
 <th1</th>
 <th1</th>
 <th1</th>
 1

25 PETERSON

Cornerback // Oklahoma St. // Muskogee, Okla.

Ht./Wt.: 5-11/185 NFL Exp.: 2nd (2nd Rams) GP/GS: 6/1, (Playoffs): (1/0) Birth Date: 3/22/1994 Acquired: FA-2016

TRANSACTIONS: Signed to the Rams active roster (11/24/17), after being signed back to the practice squad (9/11/17)...activated from the practice squad (9/16/17), after being signed (9/5/17), after being released (9/4/17)...signed by the Los Angeles Rams (1/3/17)...added to the Rams practice squad (12/27/16)...released by the Bears (9/3/16)...signed by Chicago (9/1/16)...released by the Bears (8/30/16)...originally entered the NFL as an undrafted free agent signed by the Chicago Bears (5/9/16).

PRO: Played in six career games with one career start...spent the final week of the 2016 season on the Los Angeles Rams practice squad.

2017 SEASON: vs. Philadelphia (12/10): Notched two tackles (one solo)...at Seattle (12/17): Registered two solo tackles and a pass defensed...vs. San Francisco 49ers (12/31): Made his first career start at cornerback...intercepted 49ers QB Jimmy Garoppolo twice, including one returned 38 yards to the San Francisco 22-yard line...also had seven tackles (three solo) and five passes defensed...recorded one special teams tackle...**Wild Card vs. Atlanta (1/6/18):** Saw action at cornerback.

Cord vs. Atlanta (1/6/18): Saw action at cornerback. **COLLEGE:** Selected to the All-Big 12 First-Team as a junior and senior at Oklahoma State after finishing with 42 tackles (36 solo), 4.5 sacks and one interception...led the Cowboys with 13 passes defensed as a junior while finishing the campaign with two interceptions.

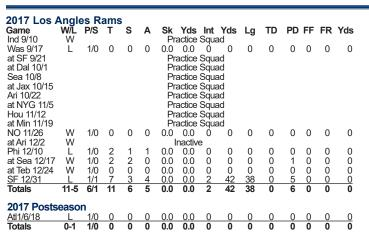
PERSONAL: Named the Oklahoma Player of the Year and Defensive Player of the Year by the Tulsa World as a senior in high school...played on both sides of the ball in high school rushing for 25 touchdowns as a senior...also lettered in track and basketball...won the state championship in the 100 and 200 meters...majored in education at Oklahoma State.

KEVIN PETERSON NFL STATISTICS

					RE	EGULAF		ON							
		Fumbles													
Year	Team	G/S	Total	Solo	Asst.	Sacks	Yards	Int.	Yards	Long	TD	PD	FF	FR	Yards
<u>2017</u>	Los Angeles Rams	6/1	11	6	5	0.0	0.0	2	42	38	0	6	0	0	0
Totals	-	6/1	11	6	5	0.0	0.0	2	42	38	0	6	0	0	0

Additional Career Statistics: Special Teams Tackle: 2017: (2)

KEVIN PETERSON GAME-BY-GAME





51 EJUAN PRICE

OLB // Pittsburgh // Rankin, Pa.

Ht./Wt.: 5-11/255 NFL Exp.: 1st (2nd Rams) GP/GS: 1/0, (Playoffs): (0/0) Birth Date: 1/30/1993 Acquired: D7-2017 (No. 234)

TRANSACTIONS: Selected by the Rams in the seventh round (234th overall) of the 2017 NFL Draft (4/30/17).

PRO: Appeared in one game with the Rams as a rookie in 2017. 2017 SEASON: Week 12 vs. New Orleans (11/26): Declared inactive...Week 11 at Minnesota (11/19): Declared inactive... Week 10 vs. Houston (11/12): Saw action on special teams... Week 9 at New York Giants (11/5): Declared inactive...Week 7 vs. Arizona (10/22): Declared inactive...Week 6 at Jacksonville (10/16): Declared inactive...Week 5 vs. Seattle (10/8): Declared inactive...Week 4 at Dallas (10/1): Declared inactive...Week 3 at San Francisco (9/21): Declared inactive...Week 2 vs. Washington (9/17): Declared inactive...Week 1 vs. Indianapolis (9/10): Declared inactive.

COLLEGE: Played in 45 games, started 35...ranked second nationally and first in the ACC with an average of 1.8 tackles for loss per game...was seventh in the country and third in the ACC with an average of 1.0 sacks per contest...in 2016, compiled 45 tackles, 23 tackles for loss, 13 sacks and 14 quarterback hurries...also had three forced fumbles, a blocked PAT and a safety...scored one touchdown in 2015...his 13.0 sacks marked the highest single-season total by a Panther since linebacker Ezekial Gadson had a school-record 24.5 in 1987... finished his career with 29.5 sacks, tied for fourth all-time at Pitt (with Aaron Donald, 2010-13)...named first team All-ACC for the second consecutive season...finalist for the Ted Hendricks Defensive End of the Year Award...semifinalist for the Chuck Bednarik Award (national defensive player of the year)...named a second team All-American by AFCA, Athlon, USA Today and Walter Camp...

in 2015, started all 13 games at defensive end and compiled 48 tackles, 19.5 tackles for loss, 11.5 sacks, one fumble recovery (returned 32 yards for a touchdown), one forced fumble and a blocked kick...led the ACC and ranked eighth nationally in sacks per game (0.88 avg.)...missed the entire 2014 campaign due to a chest muscle injury sustained during the offseason...in 2013, played in six games (started four) at defensive end...suffered a season-ending back injury in October...until the injury, was enjoying a productive season as a hybrid linebacker/defensive end, totaling 23 tackles, four tackles for loss, 1.0 sack and one pass breakup...in 2012, did not play in any games...took a redshirt while rehabilitating a pectoral injury...in 2011, played in all 13 games as a true freshman linebacker, started five...had 27 tackles, 6.5 tackles for loss and 4.0 sacks.

PERSONAL: Started on both sides of the ball for Woodland Hills as a linebacker and tight end...rated one of the top-15 middle linebacker prospects in the country by Scout...selected All-State Class AAAA by the Pennsylvania Sports Writers (second team)... Pennsylvania Football News All-Class AAAA (second team)... Pittsburgh Tribune-Review "Terrific 25"...led team to a combined 21-6 mark his final two years, including back-to-back appearances in the WPIAL Class AAAA championship game...Woodland Hills went 12-2 his junior year, winning the WPIAL title and advancing to the PIAA state quarterfinals...as a senior, team went 9-4 and reached the WPIAL title game again...son of Michelle Price... prefers to be called "Juan"...has one brother...graduated in 2015 with a degree in communication and is pursuing a second major in administration of justice.

EJUAN PRICE NFL STATISTICS

REGULAR SEASON															
		Fumbles													
Year	Team	G/S	Total	Solo	Asst.	Sacks	Yards	Int.	Yards	Long	TD	PD	FF	FR	Yards
2017	Los Angeles Rams	1/0	0	0	0	0.0	0.0	0	0	0	0	0	0	0	0
Totals	-	1/0	0	0	0	0.0	0.0	0	0	0	0	0	0	0	0

EJUAN PRICE GAME-BY-GAME

2017 Los Angeles Rams Game W/L P/S T S A Sk Yds Int Yds Lg TD PD FF FR Yds															
Game	W/Ľ	P/S	Т	S	Α	Sk	Yds	Int	Yds	Lg	TD	PD	FF	FR	Yds
Ind 9/10	W						Inactiv			-					
Was 9/17	L						Inactiv	e							
at SF 9/21	W						Inactiv	e							
at Dal 10/1	W						Inactiv	e							
Sea 10/8	L						Inactiv	e							
at Jax 10/15	W						Inactiv	e							
Ari 10/22	W						Inactiv	e							
at NYG 11/5	W						Inactiv	e							
Hou 11/12	W	1/0	0	0	0	0.0	0.0	0	0	0	0	0	0	0	0
at Min 11/19	L						Inactiv	e							
NO 11/26	W						Inactiv	e							
Totals	11-5	1/0	0	0	0	0.0	0.0	0	0	0	0	0	0	0	0

83 REYNOLDS

Wide Receiver // Texas A&M // San Antonio, Texas

Ht./Wt.: 6-3/196 NFL Exp.: 2nd (2nd Rams) GP/GS: 16/1, (Playoffs): (1/0) Birth Date: 2/16/1995 Acquired: D4A-2017 (No. 117)

TRANSACTIONS: Selected by the Rams in the fourth round (117th overall) of the 2017 NFL Draft (4/30/17).

PRO: Second-year pro, has played in all 16 regular season games and one postseason contest since being drafted by the Rams in 2017...tallied 11 career receptions for 104 yards and one touchdown.

2017 SEASON: Finished the regular season with 11 receptions for 104 yards and one touchdown...vs. Washington (9/17): Recorded first-career reception for 28 yards on a fake punt from P Johnny Hekker...vs. New Orleans (11/26): Made his first career start at wide receiver...tallied four catches for 37 yards...scored his first-career touchdown on a seven-yard strike from QB Jared Goff...Wild Card vs. Atlanta (1/6/18): Saw action at wide receiver and on special teams...made one special teams tackle.

COLLEGE: Led the SEC with 30 career receiving touchdowns, which ranks second in school history...also led the SEC in receiving yards (2,788)...caught a touchdown in the final eight games of his career...is the only player in Texas A&M and SEC history with multiple 90-yard plus receptions in his career...made at least two catches in every game...finished 2016 season with

61 receptions for 885 yards and 12 touchdowns...as a junior in 2015, averaged a team-best 17.8 yards on 51 catches for 907 yards while seeing action in 12 of 13 games...reeled in five touchdowns...had three 100-yard games...posted a career high 11 receptions for 177 yards against Louisville in the bowl game... in 2014, had a spectacular first season at Texas A&M with a team-best 842 receiving yards and 13 receiving touchdowns on 52 catches...broke the school record for receiving touchdowns previously held by Jeff Fuller (2010) and Mike Evans (2013)... his 13 receiving scores ranked No. 2 in the SEC and tied for No. 5 nationally ...was the only receiver to catch at least one pass in all 13 games...reeled in at least one touch catch in nine games... in 2013, attended Tyler Junior College in Tyler, Texas...earned second-team all-conference honors at TJC after making 44 catches for 782 yards and 12 touchdowns.

PERSONAL: Attended John Jay High School in San Antonio, Texas...named to the San Antonio Express-News' Class 5A "Super Team" as a senior... also earned all-District 27-5A honors after making 44 catches for 667 yards and eight touchdowns and 48 tackles and three pickoffs on defense...son of Michele Reynolds...recreation, park and tourism sciences major.

JOSH REYNOLDS NFL STATISTICS



					REGUL	AR SEAS	SON					
				Receivi	ng				Rush	ng		
Year	Team	G/S	No.	Yards	Avg.	Long	TD	Att.	Yards	Avg.	Long	TD
2017	Los Angeles Rams	16/1	11	104	9.5	28	1	0	0	0.0	0	0
Totals		16/1	11	104	9.5	28	1	0	0	0.0	0	0
					POS	STSEASC	N					
				Receivi	ng				Rush	ng		
Year	Team	G/S	No.	Yards	Avg.	Long	TD	Att.	Yards	Ăvg.	Long	TD
2017	Los Angeles Rams	1/0	0	0	0.Ŭ	0	0	0	0	0.0	0	0
Totals		1/0	0	0	0.0	0	0	0	0	0.0	0	0

Additional Career Statistics: Special Teams Tackle: 2017: (2), Postseason: (1).

JOSH REYNOLDS GAME-BY-GAME

2017 Los A	ngele	s Ra	ms									
	•		Rec	eiving					Rush	ing		
Game	W/L	P/S	No.	Yards	Avg.	Long	TD	Att.	Yards	s Ăvg.	Long	TD
Ind 9/10	W	1/0	0	0	0.Õ	0	0	0	0	0.0	0	0
Was 9/17	L	1/0	1	28	28.0	28	0	0	0	0.0	0	0
at SF 9/21	W	1/0	0	0	0.0	0	0	0	0	0.0	0	0
at DAL 10/1	W	1/0	0	0	0.0	0	0	0	0	0.0	0	0
Sea 10/8	L	1/0	0	0	0.0	0	0	0	0	0.0	0	0
at Jax 10/15	W	1/0	0	0	0.0	0	0	0	0	0.0	0	0
Ari 10/22	W	1/0	0	0	0.0	0	0	0	0	0.0	0	0
at NYG 11/5	W	1/0	0	0	0.0	0	0	0	0	0.0	0	0
Hou 11/12	W	1/0	0	0	0.0	0	0	0	0	0.0	0	0
at Min 11/19	L	1/0	0	0	0.0	0	0	0	0	0.0	0	0
NO 11/26	W	1/1	4	37	9.3	14	1	0	0	0.0	0	0
at Ari 12/2	W	1/0	2	6	3.0	3	0	0	0	0.0	0	0
Phi 12/10	L	1/0	2	17	8.5	15	0	0	0	0.0	0	0
at Sea 12/17	W	1/0	0	0	0.0	0	0	0	0	0.0	0	0
at Ten 12/24	W	1/0	0	0	0.0	0	0	0	0	0.0	0	0
SF 12/31	L	1/0	2	16	8.0	11	0	0	0	0.0	0	0
Totals	11-5	16/1	11	104	9.5	28	1	0	0	0.0	0	0
2017 Postseas	on											
<u>Atl 1/6/18</u>	L	P/S	0	0	0.0	0	0	0	0	0.0	0	0
Totals	0/1	1/0	0	0	0.0	0	0	0	0	0.0	0	0



23 ROBEY-COLEMAN

Cornerback // USC // Frostproof, Fla.

Ht./Wt.: 5-8/180 NFL Exp.: 6th (2nd Rams) GP/GS: 79/19, (Playoffs): (1/0) Birth Date: 1/17/1992 Acquired: FA-2017

TRANSACTIONS: Signed by the Rams as a free agent (4/7/17)... released by the Bills...signed by Buffalo (8/9/15)...originally entered the NFL as an undrafted free agent signed by the Buffalo Bills (4/29/13).

PRO: Sixth-year cornerback enters his second season with the Rams after originally joining the team as a free agent prior to the 2017 season...played in 79 career games with 19 starts in his career...tallied four career interceptions and two returned for touchdowns.

2017 SEASON: Finished the regular season with 50 total tackles (36 solo), including two for loss...recorded nine passes defensed, two interceptions, one forced fumble and one fumble recovery... **vs. Washington (9/17):** Tallied five tackles (three solo) and one forced fumble...**at San Francisco (9/21):** Intercepted one pass with a return of 25 yards...also collected four tackles (three solo), one fumble recovery and recorded two passes defensed... **at Jacksonville (10/15):** Finished with two tackles (one solo)... intercepted one pass for a 31-yard return...recorded one pass defensed...**ws. Philadelphia (12/10):** Tied a career-high with seven solo tackles and three passes defensed...**Wild Card vs. Atlanta (1/6/18):** Saw action at cornerback...registered three tackles and one pass defensed.

2016 SEASON: Played in 16 games for the fourth-straight season...finished the season with 35 tackles (32 solo), one forced fumble and one fumble recovery as well as two interceptions with one returned for a touchdown...**at Los Angeles (10/9):** Recorded two interceptions, returning one for a 41-yard touchdown.

2015 SEASON: Played in all 16 games...recorded 44 tackles (38 solo)...**vs. Indianapolis (1/3/16):** Recorded six tackles (four solo)...added one sack and one pass defensed...**vs. New England (9/20):** Notched six tackles (six solo)...**vs. Houston (12/6):** Tallied five tackles (five solo) and three passes defensed.

2014 SEASON: Started 6-of-16 games played...recorded a career-high 45 total tackles...**at New York Jets (10/26):** Led the Bills defense with a career-high seven tackles (five solo)...**vs. New York Jets (11/23):** Tallied three tackles (three solo), one sack and one pass defensed.

2013 SEASON: Played in all 16 games as a rookie, started two...made 39 tackles (30 solo) and three sacks...at Miami (10/20): Picked off Dolphins QB Ryan Tannehill, for his first career interception, returning it 19 yards for a touchdown...at Jacksonville (12/15): Made his first career start at cornerback... notched a career-high six tackles...took down Jaguars QB Chad Henne for his first career sack...added a forced fumble and fumble recovery.

COLLEGE: A three-year starter for the Trojans at USC... finished his career with 163 tackles, seven interceptions and two touchdowns...as a junior, started all 13 games, tallied 52 tackles (36 solo) and one interception in addition to blocking a kick...started 12 games for the 10-win Trojans as a sophomore... recorded 5.5 tackles for loss, two sacks and two interceptions, including one returned for a touchdown...also returned 12 punts for 132 yards...named to the All-Pac 12 first team...recipient of USC's 2011 John McKay Award, given to the underclassman with the most competitive spirit...started all 13 games at cornerback as a freshman, notching 48 tackles, a team-high four interceptions and one returned for a touchdown as well as a forced fumble... an All-Pac 12 honorable mention selection as a freshman...also participated in track at USC.

PERSONAL: Played defensive back and running back at Frostproof (Fla.) High School...scored 15 touchdowns on offense and defense as a senior...rushed for 1,600 yards as a junior... as a sophomore, rushed for 1,500 yards and tallied seven interceptions...also lettered in baseball and track.

NICKELL ROBEY-COLEMAN NFL STATISTICS

					RE	EGULAF	R SEAS	ON							
		Tack	les				Inte	ercepti	ions				Fun	nbles	
Year	Team	G/S	Total	Solo	Asst.	Sacks	Yards	Int.	Yards	Long	TD	PD	FF	FR	Yards
2013	Buffalo Bills	16/2	39	30	9	3.0	23.0	1	19t	19t	1	10	1	1	0
2014	Buffalo Bills	16/7	45	36	9	1.0	2.0	0	0	0	0	7	0	2	2
2015	Buffalo Bills	16/3	44	38	6	1.0	0.0	0	0	0	0	4	0	0	0
2016	Buffalo Bills	16/3	29	26	3	0.0	0.0	2	44	41t	1	7	0	1	36t
<u>2017</u>	Los Angeles Rams	15/4	50	36	14	0.0	0.0	2	56	31	0	9	1	1	0
Totals		79/19	207	166	41	5.0	25.0	5	119	41t	2	37	2	5	38
					_										
					P	OSTSE									
		Tack						ercepti						nbles	
Year	Team	G/S	Total	Solo	Asst.	Sacks	Yards	Int.	Yards	Long	TD	PD	FF	FR	Yards
<u>2017</u>	Los Angeles Rams	1/0	3	0	3	0.0	0.0	0	0	0	0	0	0	0	0
Totals	-	1/0	3	0	3	0.0	0.0	0	0	0	0	0	0	0	0

Additional Career Statistics: Special teams tackles: Rams: 2017 (4), Bills: 2016 (4), 2015 (2), 2014 (3), TOTAL: (10)... Scored a touchdown on a 36-yard fumble recovery against the New York Jets in Week Two of the 2016 season...Also forced a fumble on special teams.

Regular Season Single Game Highs:

Total Tackles – 7, two times, last vs. Philadelphia (12/10/17) Interceptions – 2, at Los Angeles (10/9/16) Pass Defensed – 3, 3x, last vs. Philadelphia (12/10/17)

Postseason Single Game Highs:

Total Tackles – 3, vs. Atlanta (1/6/18, NFC Wild Card)

NICKELL ROBEY-COLEMAN GAME-BY-GAME

Game Ind 9/10 Was 9/17 at SF 9/21 at DAL 10/1 Sea 10/8 at Jax 10/15 Ari 10/22 at NYG 11/5 Hou 11/12 at Min 11/19 NO 11/26 at Ari 12/2 Phi 12/10 at Sea 12/17 at Ten 12/24 SF 12/31 Totals	WL VV LVV LVV LVV LVV LVV	es R P/S 1/0 1/1 1/1 1/1 1/1 1/0 1/0 1/0 1/0 1/0	T 2545622241 17423	S 2333511131 17203 36	A 0212111110002200 14	Sk 0.0 0.0 0.0 0.0 0.0 0.0 0.0 0.0 0.0 0.	Yds 0.0 0.0 0.0 0.0 0.0 0.0 0.0 0.0 0.0 0.	Int 0 0 1 0 0 1 0 0 0 0 0 0 0 0 0 0 0 0 0	Yds 0 25 0 31 0 0 0 0 0 0 0 0 0 0 0 56	Lg 0 0 25 0 0 31 0 0 0 0 0 0 0 0 0 0 0 0 0 0 0 0	TD 0 0 0 0 0 0 0 0 0 0 0 0 0 0 0 0 0 0 0	PD 1 0 2 0 0 1 0 1 0 0 1 3 0 0 0 9	FF 0 1 0 0 0 0 0 0 0 0 0 0 0 0 0 0 1	FR 0 0 1 0 0 0 0 0 0 0 0 0 0 0 0 0 0 0 0	Yds 0 0 0 0 0 0 0 0 0 0 0 0 0 0 0 0 0 0 0	2016 Buffa Game at Bal 9/11 NYJ 9/15 Ari 9/25 at NE 10/2 at LA 10/9 SF 10/16 at Mia 10/23 NE 10/30 at Sea 11/7 at Cin 11/20 Jax 11/27 at Oak 12/4 Pit 12/11 Cle 12/18 Mia 12/24 at NYJ 11/1/77 Totals	IO Bi WL L W W W U L U W U L U W U L U V L U T-9	P/S 1/0 1/0 1/0 1/0 1/0 1/1 1/0 1/0 1/0 1/0	T 0512111213123213 29	S 0512011112123213 26	A 0 0 0 1 0 0 1 0 0 0 0 0 0 0 0 0 3	Sk 0.0 0.0 0.0 0.0 0.0 0.0 0.0 0.0 0.0 0.	Yds 0.0 0.0 0.0 0.0 0.0 0.0 0.0 0.0 0.0 0.	Int 0 0 0 0 0 0 0 0 0 0 0 0 0 0 0 0 0 0 0	Yds 0 0 44 0 0 0 0 0 0 0 0 0 0 0 0 0 0 0 0	Lg 0 0 41t 0 0 0 0 0 0 0 0 0 0 0 0 0 0 0 0 0 0 0	TD 0000100000000000000000000000000000000	PD 0 0 0 0 0 0 0 0 0 0 0 1 1 0 0 0 0 4	FF 00000000000000000000000000000000000	FR Yds 0 0 1 36t 0 0
2017 Postse						0.0	0.0	-		•.	•	•	•	•	•	10003	1-0	10/0	20	20	Ŭ	0.0	0.0	-		410	•	-	Ŭ	1 000
<u>Atl 1/6/18</u> Totals	 0-1	P/S 1/0	3 3	0	3 3	0.0	0.0	0	0	0	0	1 1	0	0	0	2014 Buffa	ılo Bi	lls												
																Game	W/L	P/S	Т	s	Α	Sk	Yds	Int	Yds	Lg	TD	PD	FF	FR Yds
																at Chi 9/7	W/	1/1	0	0	0		0.0	0			0		0	0 0
2015 Buff			_	-												at Chi 9/7 Mia 9/14	W	1/1 1/1	0 5	0 4	01	0.0 0.0	0.0	0	0 0	0 0	0	1 0	0	0 0 0
Game	W/L	P/S	T 6	S 4	A 2	Sk 1.0	Yds	Int	Yds	Lg	TD	PD		FR	Yds 0					•	-	0.0		-	0	Õ	-	1 0 0	-	0 0 0 0 0 0
Game Ind 9/13 NE 9/20	W/L W	P/S 1/0 1/0	6 6	4 6	2 0	1.0 0.0	0.0 0.0	0 0	0 0	0 0	0 0	1 0	0 0	0 0	0 0	Mia 9/14 SD 9/21 at Hou 9/28 at Det 10/5		1/1 1/1 1/0 1/1	5 1 2 5	4 1 1 4	1 0 1 1	0.0 0.0 0.0 0.0 0.0	0.0 0.0 0.0 0.0	0 0 0 0	0 0 0 0	0 0 0 0 0	0 0 0 0	1 0 0 0	0 0 0 0	0 0 0 0 0 0 1 2
Game Ind 9/13 NE 9/20 at Mia 9/27	W/L W	P/S 1/0 1/0 1/1	6 6 5	4 6 3	2 0 2	1.0 0.0 0.0	0.0 0.0 0.0	0 0 0	0 0 0	0 0 0	0 0 0	1 0 0	0 0 0	0 0 0	0 0 0	Mia 9/14 SD 9/21 at Hou 9/28	Ŵ L L	1/1 1/1 1/0	5 1 2	4 1 1	1 0 1	0.0 0.0 0.0 0.0	0.0 0.0 0.0	0 0 0	0 0 0	0 0 0 0	0 0 0	1 0 0 0	0 0 0	0 0 0 0 0 0
Game Ind 9/13 NE 9/20 at Mia 9/27 NYG 10/4 at Ten 10/11	W/L W	P/S 1/0 1/0 1/1 1/0 1/0	6 6	4 6	2 0	1.0 0.0 0.0 0.0 0.0	0.0 0.0 0.0 0.0 0.0	0 0	0 0	0 0	0 0	1 0	0 0	0 0	0 0	Mia 9/14 SD 9/21 at Hou 9/28 at Det 10/5 NE 10/12 Min 10/19 at NYJ 10/26	W L L W L W W	1/1 1/1 1/0 1/1 1/0 1/0 1/0	5 1 2 5 2 3 7	4 1 4 2 2 5	1 0 1 1 0 1 2	0.0 0.0 0.0 0.0 0.0 0.0 0.0 0.0	0.0 0.0 0.0 0.0 0.0 0.0 0.0	0 0 0 0 0 0 0	0 0 0 0 0 0 0		0 0 0 0 0 0 0	1 0 0 1 1 0	0 0 0 0 0 0 0 0 0	0 0 0 0 0 0 1 2 0 0 0 0 0 0 0 0
Game Ind 9/13 NE 9/20 at Mia 9/27 NYG 10/4 at Ten 10/11 Cin 10/18	W/L W L W L	P/S 1/0 1/0 1/1 1/0 1/0 1/0	6 6 5 3 4 0	4 6 3 2 4 0	2 0 2 1 0 0	1.0 0.0 0.0 0.0 0.0 0.0	0.0 0.0 0.0 0.0 0.0 0.0	0 0 0 0 0	0 0 0 0 0	0 0 0 0 0 0	0 0 0 0 0	1 0 0 0 0	0 0 0 0 0	0 0 0 0 0	0 0 0 0 0	Mia 9/14 SD 9/21 at Hou 9/28 at Det 10/5 NE 10/12 Min 10/19 at NYJ 10/26 KC 11/9	W L W L W	1/1 1/1 1/0 1/1 1/0 1/0 1/0 1/0	5 1 2 5 2 3 7 0	4 1 4 2 2 5 0	1 0 1 0 1 0 1 2 0	0.0 0.0 0.0 0.0 0.0 0.0 0.0 0.0 0.0	0.0 0.0 0.0 0.0 0.0 0.0 0.0 0.0		0 0 0 0 0 0 0 0	0 0 0 0 0 0 0 0 0 0 0		1 0 0 1 1 0 0	0 0 0 0 0 0 0 0	0 0 0 0 0 0 1 2 0 0 0 0 0 0 0 0 0 0
Game Ind 9/13 NE 9/20 at Mia 9/27 NYG 10/4 at Ten 10/11 Cin 10/18 at JAX 10/25	W/L W L W L W L L L	P/S 1/0 1/1 1/1 1/0 1/0 1/0 1/0	6 6 5 3 4 0 0	4 6 3 2 4 0 0	2 0 2 1 0 0	1.0 0.0 0.0 0.0 0.0 0.0 0.0	0.0 0.0 0.0 0.0 0.0 0.0 0.0	0 0 0 0 0 0	0 0 0 0 0 0	0 0 0 0 0 0 0 0	0 0 0 0 0 0	1 0 0 0 0 0	0 0 0 0 0 0	0 0 0 0 0 0	0 0 0 0	Mia 9/14 SD 9/21 at Hou 9/28 at Det 10/5 NE 10/12 Min 10/19 at NYJ 10/26 KC 11/9 at Mia 11/13 NYJ 11/23	W L L W L W W	1/1 1/0 1/1 1/0 1/0 1/0 1/0 1/0 1/1	5 1 2 5 2 3 7 0 3 3	4 1 4 2 2 5 0 3 3	1 0 1 1 0 1 2 0 0 0	0.0 0.0 0.0 0.0 0.0 0.0 0.0 0.0 0.0 0.0	0.0 0.0 0.0 0.0 0.0 0.0 0.0 0.0 0.0 0.0	0 0 0 0 0 0 0				1 0 0 0 1 1 0 0 1	0 0 0 0 0 0 0 0 0	$\begin{array}{c} 0 & 0 \\ 0 & 0 \\ 0 & 0 \\ 1 & 2 \\ 0 & 0 \\ 0 & 0 \\ 0 & 0 \\ 0 & 0 \\ 1 & 0 \\ 0 & 0 \end{array}$
Game Ind 9/13 NE 9/20 at Mia 9/27 NYG 10/4 at Ten 10/11 Cin 10/18 at JAX 10/25 Mia 11/8 at NYJ 11/12	W/L W L W L	P/S 1/0 1/0 1/1 1/0 1/0 1/0 1/0 1/1 1/0	6 6 5 3 4 0 3 0 3 0	4 6 3 2 4 0 0 3 0	2 0 2 1 0 0 0 0	1.0 0.0 0.0 0.0 0.0 0.0 0.0 0.0 0.0	0.0 0.0 0.0 0.0 0.0 0.0 0.0 0.0 0.0	0 0 0 0 0 0 0 0	0 0 0 0 0 0 0	0 0 0 0 0 0 0 0 0	0 0 0 0 0 0 0 0	1 0 0 0 0 0 0 0	0 0 0 0 0 0 0	0 0 0 0 0 0 0 0		Mia 9/14 SD 9/21 at Hou 9/28 at Det 10/5 NE 10/12 Min 10/19 at NYJ 10/26 KC 11/9 at Mia 11/13 NYJ 11/23 Cle 11/30	W L L W L W W L L	1/1 1/0 1/1 1/0 1/0 1/0 1/0 1/1 1/1 1/0	51252370332	4 1 1 4 2 2 5 0 3 3 2	1 0 1 1 0 1 2 0 0 0 0	0.0 0.0 0.0 0.0 0.0 0.0 0.0 0.0 0.0 0.0	0.0 0.0 0.0 0.0 0.0 0.0 0.0 0.0 0.0 0.0					$ \begin{array}{c} 1 \\ 0 \\ 0 \\ 0 \\ 1 \\ 0 \\ 0 \\ 1 \\ 0 \\ 0 \\ 1 \\ 0 \\ 0 \\ 1 \\ 0 \\ \end{array} $	000000000000000000000000000000000000000	$\begin{array}{cccccccccccccccccccccccccccccccccccc$
Game Ind 9/13 NE 9/20 at Mia 9/27 NYG 10/4 at Ten 10/11 Cin 10/18 at JAX 10/25 Mia 11/8 at NYJ 11/12 at NE 11/23	WL WLWLWLWLWWL	P/S 1/0 1/0 1/1 1/0 1/0 1/0 1/0 1/1 1/0 1/0	6653400300	4 6 3 2 4 0 0 3 0 0	2 0 2 1 0 0 0 0 0 0	1.0 0.0 0.0 0.0 0.0 0.0 0.0 0.0 0.0 0.0	0.0 0.0 0.0 0.0 0.0 0.0 0.0 0.0 0.0 0.0	0 0 0 0 0 0 0 0 0	0 0 0 0 0 0 0 0 0	0 0 0 0 0 0 0 0 0 0	0 0 0 0 0 0 0 0 0	1 0 0 0 0 0 0 0 0 0	0 0 0 0 0 0 0 0 0	0 0 0 0 0 0 0 0 0		Mia 9/14 SD 9/21 at Hou 9/28 at Det 10/5 NE 10/12 Min 10/19 at NYJ 10/26 KC 11/9 at Mia 11/13 NYJ 11/23 Cle 11/30 at Den 12/7	WLLWLWWLLWWL	1/1 1/0 1/1 1/0 1/0 1/0 1/0 1/1 1/0 1/0	512523703322	411422503321	1 0 1 1 0 1 2 0 0 0	0.0 0.0 0.0 0.0 0.0 0.0 0.0 0.0 0.0 0.0	0.0 0.0 0.0 0.0 0.0 0.0 0.0 0.0 0.0 0.0	000000000000000000000000000000000000000				$ \begin{array}{c} 1 \\ 0 \\ 0 \\ 0 \\ 1 \\ 0 \\ 0 \\ 1 \\ 0 \\ 0 \\ 1 \\ 0 \\ 0 \\ 0 \\ 1 \\ 0 \\ 0 \\ 0 \\ 1 \\ 0 \\ 0 \\ 0 \\ 1 \\ 0 \\ 0 \\ 0 \\ 1 \\ 0 \\ 0 \\ 0 \\ 1 \\ 0 \\ 0 \\ 0 \\ 0 \\ 1 \\ 0 \\ 0 \\ 0 \\ 0 \\ 1 \\ 0 \\ $	000000000000000000000000000000000000000	$\begin{array}{cccccccccccccccccccccccccccccccccccc$
Game Ind 9/13 NE 9/20 at Mia 9/27 NYG 10/4 at Ten 10/11 Cin 10/18 at JAX 10/25 Mia 11/8 at NYJ 11/12	W/L W L W L W L L W L W L W	P/S 1/0 1/0 1/1 1/0 1/0 1/0 1/0 1/1 1/0	6 6 5 3 4 0 3 0 3 0	4 6 3 2 4 0 0 3 0	2 0 2 1 0 0 0 0	1.0 0.0 0.0 0.0 0.0 0.0 0.0 0.0 0.0	0.0 0.0 0.0 0.0 0.0 0.0 0.0 0.0 0.0	0 0 0 0 0 0 0 0	0 0 0 0 0 0 0	0 0 0 0 0 0 0 0 0	0 0 0 0 0 0 0 0	1 0 0 0 0 0 0 0	0 0 0 0 0 0 0	0 0 0 0 0 0 0 0		Mia 9/14 SD 9/21 at Hou 9/28 at Det 10/5 NE 10/12 Min 10/19 at NYJ 10/26 KC 11/9 at NYJ 11/23 Cle 11/30 at Den 12/7 GB 12/14 at Oak 12/21	WLLWLWWLLWWLWL	1/1 1/1 1/0 1/1 1/0 1/0 1/0 1/1 1/0 1/0	51252370332241	41142250332131	101101200001	0.0 0.0 0.0 0.0 0.0 0.0 0.0 0.0 0.0 0.0	0.0 0.0 0.0 0.0 0.0 0.0 0.0 0.0 0.0 0.0	000000000000000000000000000000000000000				$\begin{array}{c} 1 \\ 0 \\ 0 \\ 0 \\ 1 \\ 1 \\ 0 \\ 0 \\ 1 \\ 0 \\ 1 \\ 1$	000000000000000000000000000000000000000	$\begin{array}{c} 0 \\ 0 \\ 0 \\ 0 \\ 0 \\ 0 \\ 0 \\ 0 \\ 0 \\ 0 $
Game Ind 9/13 NE 9/20 at Mia 9/27 NYG 10/4 at Ten 10/11 Cin 10/18 at JAX 10/25 Mia 11/8 at NYJ 11/12 at NE 11/23 at KC 11/29 Hou 12/6 at Phi 12/13	WL WLWLWLLWULWLLWL	P/S 1/0 1/0 1/1 1/0 1/0 1/0 1/0 1/0 1/0 1/0	6653400300252	4632400300250	2 0 2 1 0 0 0 0 0 0 0 0 2	1.0 0.0 0.0 0.0 0.0 0.0 0.0 0.0 0.0 0.0	0.0 0.0 0.0 0.0 0.0 0.0 0.0 0.0 0.0 0.0		0 0 0 0 0 0 0 0 0 0 0 0 0 0		0 0 0 0 0 0 0 0 0 0 0 0 0	$ \begin{array}{c} 1 \\ 0 \\ 0 \\ 0 \\ 0 \\ 0 \\ 0 \\ 0 \\ 0 \\ 0 \\ 0$				Mia 9/14 SD 9/21 at Hou 9/28 at Det 10/5 NE 10/12 Min 10/19 at NYJ 10/26 KC 11/9 at Mia 11/13 NYJ 11/23 Cle 11/30 at Den 12/7 GB 12/14 at Oak 12/21 at NE 12/28	WLLWLWWLLWWLWL	1/1 1/1 1/0 1/1 1/0 1/0 1/0 1/1 1/0 1/0	512523703322415	411422503321314	101101200001101 101200001101	0.0 0.0 0.0 0.0 0.0 0.0 0.0 0.0 0.0 0.0	0.0 0.0 0.0 0.0 0.0 0.0 0.0 0.0 0.0 0.0	000000000000000000000000000000000000000				10000110001100110	000000000000000000000000000000000000000	$\begin{array}{c} 0 \\ 0 \\ 0 \\ 0 \\ 0 \\ 0 \\ 0 \\ 0 \\ 0 \\ 0 $
Game Ind 9/13 NE 9/20 at Mia 9/27 NYG 10/4 at Ten 10/11 Cin 10/18 at JAX 10/25 Mia 11/8 at NYJ 11/12 at NE 11/23 at KC 11/29 Hou 12/6 at Phi 12/13 at Was 12/20	WL W L W L W L L W W L L W L L	P/S 1/0 1/1 1/0 1/0 1/0 1/0 1/0 1/0 1/0 1/0	66534003002522	46324003002500	$2 \\ 0 \\ 2 \\ 1 \\ 0 \\ 0 \\ 0 \\ 0 \\ 0 \\ 0 \\ 0 \\ 0 \\ 2 \\ 2$	1.0 0.0 0.0 0.0 0.0 0.0 0.0 0.0 0.0 0.0	0.0 0.0 0.0 0.0 0.0 0.0 0.0 0.0 0.0 0.0		0 0 0 0 0 0 0 0 0 0 0 0 0 0 0 0			$ \begin{array}{c} 1 \\ 0 \\ 0 \\ 0 \\ 0 \\ 0 \\ 0 \\ 0 \\ 0 \\ 0 \\ 0$				Mia 9/14 SD 9/21 at Hou 9/28 at Det 10/5 NE 10/12 Min 10/19 at NYJ 10/26 KC 11/9 at NYJ 11/23 Cle 11/30 at Den 12/7 GB 12/14 at Oak 12/21	WLLWLWWLLWWLWL	1/1 1/1 1/0 1/1 1/0 1/0 1/0 1/1 1/0 1/0	51252370332241	41142250332131	1011012000011	0.0 0.0 0.0 0.0 0.0 0.0 0.0 0.0 0.0 0.0	0.0 0.0 0.0 0.0 0.0 0.0 0.0 0.0 0.0 0.0	000000000000000000000000000000000000000				10000110001100110	000000000000000000000000000000000000000	$\begin{array}{c} 0 \\ 0 \\ 0 \\ 0 \\ 0 \\ 0 \\ 0 \\ 0 \\ 0 \\ 0 $
Game Ind 9/13 NE 9/20 at Mia 9/27 NYG 10/4 at Ten 10/11 Cin 10/18 at JAX 10/25 Mia 11/8 at NYJ 11/12 at NE 11/23 at KC 11/29 Hou 12/6 at Phi 12/13	WL WLWLWLLWULWLLWL	P/S 1/0 1/0 1/1 1/0 1/0 1/0 1/0 1/0 1/0 1/0	6653400300252	4632400300250	2 0 2 1 0 0 0 0 0 0 0 0 2	1.0 0.0 0.0 0.0 0.0 0.0 0.0 0.0 0.0 0.0	0.0 0.0 0.0 0.0 0.0 0.0 0.0 0.0 0.0 0.0		0 0 0 0 0 0 0 0 0 0 0 0 0 0		0 0 0 0 0 0 0 0 0 0 0 0 0	$ \begin{array}{c} 1 \\ 0 \\ 0 \\ 0 \\ 0 \\ 0 \\ 0 \\ 0 \\ 0 \\ 0 \\ 0$				Mia 9/14 SD 9/21 at Hou 9/28 at Det 10/5 NE 10/12 Min 10/19 at NYJ 10/26 KC 11/9 at Mia 11/13 NYJ 11/23 Cle 11/30 at Den 12/7 GB 12/14 at Oak 12/21 at NE 12/28	WLLWLWWLLWWLWL	1/1 1/1 1/0 1/1 1/0 1/0 1/0 1/1 1/0 1/0	512523703322415	411422503321314	101101200001101 101200001101	0.0 0.0 0.0 0.0 0.0 0.0 0.0 0.0 0.0 0.0	0.0 0.0 0.0 0.0 0.0 0.0 0.0 0.0 0.0 0.0	000000000000000000000000000000000000000				10000110001100110	000000000000000000000000000000000000000	$\begin{array}{c} 0 \\ 0 \\ 0 \\ 0 \\ 0 \\ 0 \\ 0 \\ 0 \\ 0 \\ 0 $

6 SAFFOLD III Guard // Indiana // Bedford, Ohio Ht./Wt.: 6-5/323 NFL Exp.: 9th (9th Rams) GP/GS: 98/95, (Playoffs): (1/1) Birth Date: 6/6/1988

TRANSACTIONS: Selected by the Rams in the second round (33rd overall) of the 2010 NFL Draft (4/23/10).

PRO: Ninth-year pro has played in 98 career games with 95 starts and one postseason start ... versatile lineman has started at right tackle, left tackle, left guard and right guard.

2017 SEASON: Started 15 games at left guard plus one playoff start...played a key role on the top-ranked scoring team in the league...all five offensive linemen started 16 games, including the postseason...at Dallas (10/1): Played all 69 offensive snaps and paved the way for 168 total rushing yards...vs. Seattle (10/8): Played all 74 offensive snaps and gave QB Jared Goff time to throw for 288 yards...vs. Arizona (10/22): Played all 80 offensive snaps...opened running lanes for RB Todd Gurley II who notched his fourth 100-plus yard rushing game of the season...vs. Houston (11/12): Allowed QB Jared Goff to have time in the pocket to throw for a career-high 355 yards...at Seattle (12/17): Was a part of an offensive line that paved the way for RB Todd Gurley II to become the first player in Rams history to rush for at least two touchdowns at CenturyLink field...at Tennessee (12/24): Helped protect QB Jared Goff who recorded 301 passing yards and four touchdowns...Wild Card vs. Atlanta (1/6/18): Made first-career postseason start at left guard...helped give QB Jared Goff time to throw for 259 yards and one touchdown.

2016 SEASON: Started 15 games at various positions along the line including left guard, left tackle, and right tackle...vs. Seattle (9/18): Started at left guard and played on all 62 offensive snaps. at Tampa Bay (9/25): Started at left guard and played all 65 offensive snaps...opened up a running lane for RB Todd Gurley to rush for two touchdowns...at New York Jets (11/13): Started at left guard and helped block for an offense that garnered 125 yards on the ground...**at New Orleans (11/27):** Started at left tackle for the first time since at Seattle (12/30/12)...left the game in the second quarter and did not return...

2015 SEASON: Started in five games before going on reserve/ injured (10/15)...at Arizona (10/4): Part of an offensive line that helped produce 164 rushing yards...

2014 SEASON: Started 16 games...saw action at both tackle and guard positions... at Tampa Bay (9/14): Started at left guard... part of an offensive line that helped produce 20 first downs...vs. Dallas (9/21): Started at left guard...helped block for an offense that produced 448 total yards...vs. Seattle (10/19): Started at right guard ... part of an offensive line that blocked for three offensive touchdowns...vs. Denver (11/16): Started at left guard...helped block for the offense to register a 100-yard rusher and 100-yard receiver...vs. Oakland (11/30): Started at left guard...part of an offensive line that helped the offense score 38 points in the first half, which is tied for second-most in franchise history...at Washington (12/7): Started at left guard...part of an offensive line that helped protect QB Shaun Hill to throw two touchdowns and register a 133.3 quarterback rating... **2013 SEASON:** Played in 12 games with nine starts...started

three games at right tackle, five at right guard and one at left tackle...vs. Arizona (9/8): Started at right tackle...part of an offensive line that helped block for QB Sam Bradford allowing him to throw for 299 yards and two touchdowns...vs. Seattle (10/28): Saw action on offense...part of an offensive line that helped block for RB Zac Stacy to rush for 134 yards...vs. Tennessee (11/3): Saw action at right tackle...helped block for RB Zac Stacy rush for his second consecutive 100-yard game...at Indianapolis (11/10): Marked his first career start at right guard...helped block for the

Rams' backs to run for 140 yards, the team's third straight 100 yard rushing game...**vs. Chicago (11/24):** Started at right guard... part of an offensive line that helped block for the Rams rushing corps to run for 258 yards, the team's highest single game total this season...vs. New Orleans (12/15): Started at right guard... part of an offensive line that did not allow a sack...vs. Tampa Bay (12/22): Started at right guard ... moved to left tackle for Jake Long who left in the first quarter with an injury...helped block for two rushing touchdowns.

Acquired: D2-2010 (No. 33)

2012 SEASON: Started 10 games at left tackle, including the final eight of the season...helped RB Steven Jackson reach 1,000 yards for the eighth-straight season...at San Francisco (11/11): Started at left tackle..helped the Rams put up 458 total yards on offense...at Arizona (11/25): Started at left tackle...helped RB Steven Jackson notch 139 yards on the ground...vs. Minnesota (12/16): Started at left tackle...part of an offensive line that helped RB Steven Jackson eclipse 10,000 rushing yards...at Tampa Bay (12/23): Started at left tackle...part of an offensive line that allowed QB Sam Bradford time to throw an 80-yard touchdown to TE Lance Kendricks, the longest pass of Bradford's career...at Seattle (12/30): Started at left tackle...part of an offensive line that allowed zero sacks on QB Sam Bradford.

2011 SEASON: Started all nine games he played ... started at left tackle Weeks 1-10.

2010 SEASON: Named All-Rookie by Pro Football Weekly and the Pro Football Writers of America...finished the season as the only NFL rookie to start all of his team's games at left tackle this season...allowed only three sacks in 590 pass attempts according to Statspass.com...part of an offensive line that helped RB Steven Jackson surpass the 1,000-yard mark for a sixth consecutive season

COLLEGE: Started 41-of-42 games at Indiana...while in the starting lineup the Hoosiers rushed over 100 yards in 29 games... in last two years, registered 171 knockdowns and 20 touchdownresulting blocks...Indiana scored 29 times on the ground when in lineup

PERSONAL: Two-way lineman at Bedford (Ohio) High School... rated a two-star prospect by Rivals.com...earned first team All-Lake Erie League, All-District and honorable mention All-State honors as a senior...played in 2006 Ohio North-South All-Star game...father played football at the University of Iowa... public affairs management major...born Rodger P. Saffold III... participated in several community events, including Make-A-Wish Celebrity Server Dinner, Taste of the NFL, Urban League Turkey Distribution, Financial Football Show-Me Showdown at UMSL and the All-Community Team Ticket program - Spirit of 76.

Saffold's Career Games/Starts:

Year	Teams	GP/GS
2017	Los Angeles Rams	15/15
	Postseason	1/1
2016	Los Angeles Rams	15/15
2015	Los Angeles Rams	5/5
2014	Los Angeles Rams	16/16
2013	Los Angeles Rams	12/9
2012	Los Angeles Rams	10/10
2011	Los Angeles Rams	9/9
<u>2010</u>	Los Angeles Rams	16/16
Totals		98/95
	Postseason	1/1

37 SAM SAM SHIELDS

Cornerback // Miami // Sarasota, Fla.

Ht./Wt.: 5-11/178 NFL Exp.: 7th (1st Rams) GP/GS: 80/62, (Playoffs): (11/8) Birth Date: 12/8/1987 Acquired: FA-2018

TRANSACTIONS: Signed with the Los Angeles Rams as a free agent (3/8/18)...did not play in the NFL during the 2017 season... originally signed with the Green Bay Packers as an undrafted free agent (4/30/10).

PRO: Seventh-year pro has played in 80 games with 62 starts and 11 postseason contests (eight starts)...originally entered the NFL as an undrafted free agent with the Green Bay Packers (4/30/10)...had his finest statistical season in 2013, setting new career highs for starts (14), tackles (64), solo tackles (57) and passes defensed (a team-high 25), and tied his previous career best with four interceptions.

2017 SEASON: Not on an NFL roster.

2016 SEASON: Started the first game of the season against Jacksonville (9/11), suffered a concussion and did not play the rest of the season.

2015 SEASON: Started all 12 games that he played in and posted 44 tackles (35 solo)...was tied for the team lead with three interceptions and posted 13 passes defensed, which ranked No. 2 on the team ... named an alternate for the Pro Bowl ... started in the one postseason game that he appeared in, recording three solo tackles and four passes defensed (tied for the team lead)...at Chicago (9/13): Led the secondary with eight tackles (six solo)... also batted away a short pass by QB Jay Cutler intended for WR Alshon Jeffery in the end zone early in the second quarter...vs. Kansas City (9/28): Opened at LCB as the lone CB as the defense opened with three safeties for the second time in three games (at Chicago, Week 1) ... posted five solo tackles and recorded his first INT of the season ... picked off QB Alex Smith's at the Kansas City 19, returning it 15 yards down the right sideline to set up a 4-yard TD on the next play...made a key play late in the first half when he came up to bring down WR De'Anthony Thomas for a 7-yard loss on third down on a lateral from Smith, forcing a Kansas City punt... at San Francisco (10/4): Posted an INT in back-to-back games for the first time in his career ... vs. St. Louis (10/11): Matched his career high with four passes defensed and added two assisted tackles...**at Denver (11/ 1):** Departed on Denver's second drive after sustaining a shoulder injury and did not return...**at Minnesota** (11/22): Recorded six tackles (five solo) and a fumble recovery... vs. Chicago (11/26): Posted three tackles (two solo) and a pass defensed...at Detroit (12/3): Broke up a QB Matthew Stafford pass on third down midway through the fourth quarter that was intended for WR Calvin Johnson to force the Lions to settle for a field goal ... vs. Dallas (12/13): Started at LCB, shadowing WR Dez Bryant before departing the game midway through the second quarter (concussion)...picked off QB Matt Cassel in the first quarter to halt a Dallas scoring opportunity ... the INT gave him a pick in all three career games against the Cowboys in the regular season ... at Arizona NFC Divisional (1/16/17): Returned to action after missing the previous four games (three regular season, one postseason), playing all 66 snaps...led the team with four passes defensed, his career high for a playoff game, and added three solo tackles.

2014 SEASON: Started all 14 games he played in at RCB and posted 42 tackles (32 solo), two interceptions and 13 passes defensed (No. 2 on the team)...part of a secondary that helped Green Bay rank No. 7 in opponent passer rating (82.0)...named to his first career Pro Bowl, earning a selection to the game

as a replacement for Revis (played in the Super Bowl)...sidelined for two games due to a knee injury...started both playoff games and registered six tackles (three solo), an INT and two passes defensed... at Detroit (9/21): Appeared on 74 of 75 defensive snaps...posted a season-high six solo tackles...at Chicago (9/28): Recorded five tackles (three solo) and tied his career



five tackles (three solo) and tied his career high with four passes defensed, appearing on all 78 defensive plays...picked off QB Jay Cutler's pass intended for Marshall at the Green Bay 27 late in the third quarter, cutting across the field and returning the pick a career-long 62 yards down the right sideline to the Chicago 11, a turnover that set up QB Rodgers' 3-yard TD pass to Cobb...at Miami (10/12): Posted two tackles (one solo) and his second INT of the season ... intercepted QB Ryan Tannehill's deep pass at the Green Bay 32 ... vs. Chicago (11/9): Led the secondary with seven tackles (six solo) and added a pass defensed on 60 snaps...vs. New England (11/30): Started but left in the second quarter after sustaining a concussion...at Tampa Bay (12/21): Played 44 snaps and registered a pass defensed...vs. Dallas NFC Divisional (1/11/15): Appeared on 42 plays and posted two tackles (one solo) and a pass defensed...at Seattle NFC Championship (1/18/15): Started and played 65 of 70 snaps, recording four tackles (two solo), an INT and a pass defensed...the pick gave him five career INTs in the postseason, the most in franchise history.

2013 SEASON: Had his finest statistical season, cementing his place as a core player of the team's secondary...set new career highs for starts (14), tackles (64), solo tackles (57) and passes defensed (25), and tied his previous career best with four INTs... the passes defensed and INT totals both led the team ... missed Weeks 11 and 12 with a hamstring injury that was suffered in practice, but returned to start each of the final five contests and the team's Wild Card playoff game, though he exited that game following the second defensive snap with an ankle injury...at San Francisco (9/8): Started at RCB and appeared on all 75 defensive plays, posting a career-high 11 tackles (10 solo) and a team-leading three passes defensed ... vs. Washington (9/15): Was awarded one of the defense's game balls after finishing with a team-high nine tackles (eight solo) and a career-high four passes defensed ... at Cincinnati (9/22): Contributed four tackles (three solo) and made his first INT of the season ... at Dallas (12/15): Delivered five solo tackles, three passes defensed and a game-turning INT that set up the Packers' go-ahead TD drive with less than three minutes to play in the fourth quarter ... at Chicago (12/29): Saw action on all 50 defensive snaps and posted three tackles (one solo) and his career-high-tying fourth INT that sealed the division title in the final moments of the fourth quarter ... vs. San Francisco NFC Wild Card (1/5/14): Started the game but suffered a knee injury in a collision with a teammate at the end of the 49ers' second offensive play and did not return.

2012 SEASON: Played in 10 games with eight starts...achieved then-career highs with 38 tackles (27 solo) and 16 passes defensed, while also adding three INTs and his first career sack... also continued to contribute on special teams, where he made four tackles on the coverage units...vs. Chicago (9/13): Reclaimed starting duties at CB...at Indianapolis (10/5): Started at RCB and

finished with a season-high seven tackles (five solo) and two passes defensed...vs. Detroit (12/2): Returned to action following a seven-week hiatus due to the ankle injury...recorded five tackles (three solo) and two passes defensed, including his second INT of the season...also contributed on special teams, where he made a tackle on kickoff coverage...at Chicago (Dec. 18): Made three tackles (two solo) and three passes defensed...at Houston (10/14): Recorded four tackles (three solo) and his first INT of the season...vs. Minnesota, NFC Wild Card, (1/5/13): Started his third career postseason game, appearing on 62 plays and tying for the team lead with seven tackles (all solo), an INT and two passes defensed...at San Francisco, NFC Divisional (1/12/13): Posted five solo tackles, three passes defensed and an INT that he returned for his first career TD.

2011 SEASON: Returned to his role as the team's nickel CB and appeared in a career-high 15 contests with seven starts... posted 36 tackles (32 solo), a career-high four interceptions, 14 passes defensed and his first career forced fumble...chipped in six tackles on special teams...vs. New Orleans (9/8): Started the game as the third CB and appeared on 72 plays, finishing with six tackles (five solo) and three passes defensed, also forcing his first career fumble...vs. Denver (10/2): Had an INT early in the fourth quarter...vs. St. Louis (10/16): Posted six tackles (five solo) and also matched his rookie season total by recording his second INT...vs. Detroit (1/1/12): Started at corner...made five tackles (four solo), a pass defensed and a game-clinching INT in the waning moments of the fourth quarter to seal the 45-41 win.

2010 SEASON: Played in 14 games with six starts as a rookie... also played in all four postseason games with two starts...in the regular season, posted 27 tackles (22 solo) with two INTs and nine passes defensed, and returned 21 kickoffs for 452 yards (21.5 avg.) with a long of 49...added 13 tackles (eight solo) with two INTs, a sack, a forced fumble and five passes defensed in the playoffs...at Philadelphia (9/12): Started at nickel CB in his first NFL game and teamed with Burnett to become the first Packers rookie DB tandem to open the season since the 1970 AFL/NFL merger...vs. Miami (10/17): Returned to the lineup after missing the previous two games with a calf injury and had four tackles (three solo) and a pass defensed...vs. Dallas (11/7): Notched his first pro INT with a leaping...also took over as the kickoff returner to open the second half and posted a season-long 49-yard return, starting from 6 yards deep in the end zone...at New England (12/19): Had a 45-yard kickoff return among six attempts for 128 yards total (21.3 avg.)...at Philadelphia, NFC Wild Card (1/9/11): Started at nickel and recorded three solo tackles and two passes defensed...at Chicago, NFC Championship (1/23/11): Registered four solo tackles, a sack, a forced fumble and two INTs...became just the fifth player in franchise history to record two INTs in a playoff game, and became the first NFL rookie (since 1982, when sacks became official) to record two INTs and a sack in a postseason contest...vs. Pittsburgh, Super Bowl XLV (2/6/11): Had two tackles (one solo), but sustained a shoulder injury during the second quarter and was used sparingly the rest of the way.

COLLEGE: Four-year letterman for the Hurricanes who played

his first three seasons at WR before moving to CB for his senior campaign...Also showed his talents as a return man and special teams player...Caught 75 passes for 971 yards (12.9 avg.) and seven TDs as a receiver in his career...Ran track as a sophomore...Earned his degree in liberal arts...Senior season (2009): Started 10 of 12 games at CB and ranked sixth on the team with 41 tackles...Registered six tackles in a win vs. Georgia Tech (Sept. 17)...Posted career-high seven tackles, a fumble recovery and a forced fumble at Wake Forest (Oct. 31)...Had an 84-yard kickoff return vs. Wisconsin (Dec. 29) in the Champs Sports Bowl that set up Miami's first TD ... Was awarded the Nick Chickillo Most Improved Player Award at the team's annual awards banquet...Junior season (2008): Played in all 13 games as either a WR or a gunner on special teams...Voted UM's Special Teams Player of the Year...Posted 11 receptions for 124 yards (11.3 avg.)...Made a season-high three catches for 32 yards (10.7 avg.) at Virginia (Nov. 1), including a crucial third-down catch for 13 yards that kept Miami's game-tying 95-yard drive alive in the OT win...Sophomore season (2007): Started five of the 10 games he played in, posting 27 receptions for 346 yards (12.8 avg.) and three TDs...Registered career-high 117 receiving yards on six catches (19.5 avg.), including a 51-yard grab, vs. Texas A&M (Sept. 20)...Led the team with five receptions for 80 yards (16.0 avg.) and a TD at North Carolina (Oct. 6)...Hauled in a team-best six receptions for 81 yards (13.5 avg.) at Virginia Tech (Nov. 17)...Freshman season (2006): Played in all 13 games with seven starts as a true freshman in 2006...Named honorable mention Freshman All-America by Sporting News...Posted 37 receptions (third on the team) for 501 yards (second) and four TDs (tied for team lead)...His 37 catches were the most by a Miami true freshman since Reggie Wayne caught 48 passes in 1997... Caught six passes for 88 yards (14.7 avg.) and two TDs at Duke (Oct. 21), the only multi-TD game of his career...Started in the MPC Computers Bowl vs. Nevada (Dec. 31) and had his first 100yard game as a Hurricane, leading the team with four receptions for 101 yards (25.3 avg.)...Caught a 78-yard TD pass that proved to be the winning score and marked the team's longest pass of the season...Was selected to the 2006 Atlantic Coast Conference Academic Football Team.

PERSONAL: Given name Samuel George Shields III...born in Sarasota, Fla...has a 7-year-old daughter, Samyla...one of the nation's top recruits at wide receiver coming out of Booker High in Sarasota, Fla., he was rated the No. 17 WR by Rivals.com and No. 9 by ESPN.com...caught 67 passes for 1,201 yards (17.9 avg.) and 22 TDs as a senior, leading his school to the Class 3A state championship game...of his 67 receptions, 44 went for either TDs or first downs...also returned two punts for TDs and averaged 44 yards per kickoff return...rated No. 16 on the Orlando Sentinel Florida Top 100 list, and was ranked the No. 5 WR on the Florida Times-Union Super 75...also lettered twice in baseball and track and field...participated in both the Donald Driver Celebrity Softball Game and the Edgar Bennett Celebrity Bowl-A-Thon...also signed autographs for participants in the Bellin Health Kids Clinic.

SAM SHIELDS NFL STATISTICS

DECULAR SEASON



						=GULAF	V SEAS								
			Tackle	es				Inte	rceptio	ns			Fun	nbles	
Year	Team	G/S	Total	Solo	Asst.	Sacks	Yards	Int.	Yards	Long	TD	PD	FF	FR	Yards
2010	Green Bay Packers	14/6	27	22	5	0.0	0.0	2	0	0	0	9	0	0	0
2011	Green Bay Packers	15/7	36	32	4	0.0	0.0	4	68	60	0	14	1	0	0
2012	Green Bay Packers	10/8	38	27	11	1.0	8.0	3	32	32	0	16	0	0	0
2013	Green Bay Packers	14/14	64	57	7	0.0	0.0	4	3	7	0	25	0	0	0
2014	Green Bay Packers	14/14	42	32	10	0.0	0.0	2	62	62	0	13	0	0	0
2015	Green Bay Packers	12/12	44	35	9	0.0	0.0	3	15	15	0	13	0	1	0
<u>2016</u>	Green Bay Packers	1/1	3	3	0	0.0	0.0	0	0	0	0	2	0	0	0
Totals	5	80/62	254	208	46	1.0	8.0	18	180	62	0	92	1	1	0
					F	OSTSE	ASON								
		Tack	les		F	OSTSE		ercepti	ions				Fun	nbles	
Year	Team	Tack G/S	les Total	Solo	F Asst.	OSTSE Sacks	Inte	ercepti Int.	ions Yards	Long	TD	PD	Fun FF	nbles FR	Yards
Year 2010	Team Green Bay Packers	G/S 4/2		Solo 12			Inte			Long 32	TD 0	PD 5			Yards 0
	Green Bay Packers Green Bay Packers	G/S	Total 13 0				Inte Yards		Yards		TD 0 0	PD 5 1			Yards 0 0
2010	Green Bay Packers Green Bay Packers	G/S 4/2	Total	12			Inte Yards		Yards 40		TD 0 0 1	PD 5 1 5			Yards 0 0 0
2010 2011 2012 2013	Green Bay Packers Green Bay Packers Green Bay Packers Green Bay Packers	G/S 4/2 1/0 2/2 1/1	Total 13 0	12 0			Inte Yards		Yards 40 0	32 0	TD 0 0 1 0	PD 5 1 5 0			Yards 0 0 0 0
2010 2011 2012	Green Bay Packers Green Bay Packers Green Bay Packers Green Bay Packers Green Bay Packers	G/S 4/2 1/0 2/2	Total 13 0	12 0			Inte Yards		Yards 40 0	32 0	TD 0 0 1 0 0	PD 5 1 5 0 2			Yards 0 0 0 0 0
2010 2011 2012 2013	Green Bay Packers Green Bay Packers Green Bay Packers Green Bay Packers Green Bay Packers Green Bay Packers	G/S 4/2 1/0 2/2 1/1	Total 13 0	12 0			Inte Yards		Yards 40 0	32 0	TD 0 1 0 0 0	PD 5 1 5 0 2 4 17			Yards 0 0 0 0 0 0

Regular Season Single Game Highs:

Regular Season Single Game Highs: Total Tackles – 11, at San Francisco (9/8/13) Solo Tackles – 10, at San Francisco (9/8/13) Interceptions – 1, 18 times, last vs. Dallas (12/13/15) Passes Defensed – 4, three times, last vs. Rams (10/11/15) Kickoff Returns – 6, at New England (12/19/10) Kickoff Return Long – 49 yards, vs. Dallas (11/7/10)

Postseason Single Game Highs: Total Tackles – 7, vs. Minnesota (1/5/13, NFC Wild Card) Solo Tackles – 5, vs. Minnesota (1/5/13, NFC Wild Card) Interceptions – 2, at Chicago (1/23/11, NFC Conference Championship)

SAM SHIELDS GAME-BY-GAME



2016 Green Bay Game W/L at Jax 9/11 W		ers S 3	A 0	Sk 0.0	Yds 0.0	Int 0	Yds 0	Lg 0	TD 0	PD 0	FF 0	FR 0	Yds 0	
	01/1 3	3	0	0.0	0.0	0	0	0	0	0	0	0	0	
2015 Green Bay Packers Game W/L P/S T S A Sk Yds Int Yds Lg TD PD FF FR Yds at Chi 9/13 W 1/1 8 6 2 0.0 0 0 0 1 0 0														
vs. Sea 9/20 W	1/1 0		2	0.0	0.0	0	0	0	0	0	0	0	0	
vs. KC 9/28 W	1/1 5	2 5 2	ŏ	0.0	0.0	1	15	15	ŏ	1	ŏ	ŏ	ŏ	
at SF 10/4 W	1/1 3		1	0.0	0.0	1	0	0	0	1	0	0	0	
vs. StL 10/11 W	1/1 2 1/1 7	0	2	0.0	0.0	0	0	0	0	4	0	0	0	
vs. SD 10/18 W at Den 11/1 L	1/1 7 1/1 0	7 0	0	0.0	0.0 0.0	0	0	0	0 0	2 0	0	0 0	0	
at Car 11/8 L	1/1 0	0	0		nactiv	•	0	0	0	0	0	0	0	
vs. Det 11/15 L	1/1 1	1	0	0.0	0.0	0	0	0	0	0	0	0	0	
at Min 11/22 W	1/1 6	5	1	0.0	0.0	0	0 0	0	0	0	0 0	1 0	0	
vs. Chi 11/26 L at Det 12/3 W	1/1 3 1/1 5	2 3 2	1 2	0.0	0.0 0.0	0	0	0 0	0 0	1 1	0	0	0 0	
vs. Dal 12/13 W	1/1 2	2	ō	0.0	0.0	1	ŏ	ŏ	ŏ	2	ŏ	ŏ	ŏ	
at Oak 12/20 W	0/0				nactiv									
at Ari 12/27 L vs. Min 1/3/16 L	0/0 0/0				nactiv nactiv									
	12/12 44	35	9	0.0	0.0	3	15	15	0	13	0	1	0	
		•••	•	•.•	•.•	•			•		•	•	•	
2015 Postseasc		~		01-	V.I.	Int	V.I.		TD	-			Vala	
Game W/L at Was 1/10† W	P/S T 0/0	s	Α	ЭК	Yds	INT ACT		Lg	TD	PD	٢F	гк	Yds	
at Ari 1/16* L	1/1 3	3	0	0.0	0.0	0	0	0	0	4	0	0	0	
TOTALS 1-1	1/1 3	3	0	0.0	0.0	0	0	0	0	4	0	0	0	
† Denotes NFC Wi	ld Card	Playof	H; *ľ	NFC I	Divisio	onal	Playc	otf						

2014 Greer	ו Ba	y Pac	ker	'S											
Game	W/L	P/S	Т	s	Α	Sk	Yds	Int	Yds	Lg	TD	PD	FF	FR	Yds
at Sea 9/4	L	1/1	3	1	2	0.0	0.0	0	0	0	0	2	0	0	0
vs. NYJ 9/14	W	1/1	1	1	0	0.0	0.0	0	0	0	0	1	0	0	0
at Det 9/21	L	1/1	6	6	0	0.0	0.0	0	0	0	0	0	0	0	0
at Chi 9/28	W	1/1	5	3	2	0.0	0.0	1	62	62	0	4	0	0	0
vs. Min 10/2	W	1/1	1	1	0	0.0	0.0	0	0	0	0	0	0	0	0
at Mia 10/12	W	1/1	2	1	1	0.0	0.0	1	0	0	0	1	0	0	0
vs. Car 10/19	W	0/0				l	nactive	Э							
at NO 10/26	L	0/0				l	nactive	Э							
vs. Chi 11/9	W	1/1	7	6	1	0.0	0.0	0	0	0	0	1	0	0	0
vs. Phi 11/16	W	1/1	7	7	0	0.0	0.0	0	0	0	0	0	0	0	0
at Min 11/23	W	1/1	2	2	0	0.0	0.0	0	0	0	0	1	0	0	0
vs. NE 11/30	W	1/1	1	0	1	0.0	0.0	0	0	0	0	1	0	0	0
vs. Atl 12/8	W	1/1	3	2	1	0.0	0.0	0	0	0	0	1	0	0	0
at Buf 12/14	L	1/1	3	1	2	0.0	0.0	0	0	0	0	0	0	0	0
at TB 12/21	W	1/1	0	0	0	0.0	0.0	0	0	0	0	1	0	0	0
vs. Det 12/28	W	1/1	1	1	0	0.0	0.0	0	0	0	0	0	0	0	0
Totals	12-4	14/14	42	32	10	0.0	0.0	2	62	62	0	13	0	0	0
2014 Posts	eas	on													
Game	W/L	P/S	Т	S	Α	Sk	Yds	Int	Yds	La	TD	PD	FF	FR	Yds
vs. Dal 1/11/15 †	W	1/1	2	1	1	0.0	0.0	0	0	õ	0	1	0	0	0
at Sea 1/18/15*	Ĺ	1/1	4	2	2	0.0	0.0	1	Õ	Ō	Õ	1	Ō	Õ	Õ
Totals		2/2	6	3	3	0.0	0.0	1	0	0	0	2	0	0	Ō
† Denotes NF	C Di	visiona	al Pla	ayof	f; *NI	FC C	hamp	oions	hip						

SAM SHIELDS GAME-BY-GAME CONT.



2013 Green Bay Packers Game W/L P/S A Sk Yds L P/B FF FR Yds at SF 9/8 L 1/1 11 10 0.0 0 0 0 3 0 0 0 at SF 9/8 L 1/1 9 8 1 0.0 0.0 0 0 4 0 0 0 at SF 9/8 L 1/1 9 8 1 0.0 0.0 0 0 4 0 0 0 at SF 9/8 L 1/1 4 3 1 0.0 0.0 0 0 4 0 <td< th=""><th>$\begin{array}{c c c c c c c c c c c c c c c c c c c$</th></td<>	$\begin{array}{c c c c c c c c c c c c c c c c c c c $
2013 Postseason Game W/L P/S T S A Sk Yds Int Yds Lg TD PD FF FR Yds vs. SF JS J/1 0<	2011 Postseason Game W/L P/S T S A Sk Yds Int Yds Lg TD PD FF FR Yds vs. NYG 1/15/12† L 1/0 0 0 0.0 0.0 0 0 0 1 0 0 0 Totals 0-1 1/0 0 0 0.0 0.0 0.0 0
2012 Green Bay Packers Game W/L P/S T S A Sk Yds Int Yds Lg TD PD FF FR Yds vs. SF 9/9 L 1/0 1 0 0.0 0.0 <	2010 Green Bay Packers: Game WL P/S T S A Sk Yds Int Yds Lg TD PD FF FR Yds at Phi 9/12 W 1/1 3 1 2 0.0 0.0 0
2012 Postseason Game W/L P/S T S A Sk Yds Int Yds Lg TD PD FF FR Yds vs. Min 1/5/13† W 1/1 7 7 0 0.0 0.0 1 0 0 2 0 0 at SF 1/12/13* L 1/1 5 5 0 0.0 1 52 52t 1 3 0 0 0 0 7 0	$\begin{array}{c c c c c c c c c c c c c c c c c c c $

56 GARRETT

OLB // Penn St. // Red Bank, N.J.

Ht./Wt.: 6-4/254 NFL Exp.: 1st (2nd Rams) GP/GS: 1/0, (Playoffs): (0/0) Birth Date: 9/24/1994 Acquired: FA-2017

TRANSACTIONS: Signed to Rams active roster from practice squad (12/27/17)...signed to Rams practice squad (10/12/17)... released from Cleveland practice squad (10/3/17)...signed to the Browns practice squad (9/25/17)...released by the Colts from the practice squad (9/12/17)...signed by the Colts to the practice squad (9/3/17)...waived by the Colts (9/2/17)...signed by the Colts as an undrafted free agent (5/3/17)...

PRO: Appeared in one game with the Rams as a rookie in 2017. **2017 SEASON: Week 17 vs. San Francisco (12/31):** Made NFL debut...played on defense and contributed on special teams.

COLLEGE: Appeared in 39 games (24 starts) at Penn State... totaled 93 tackles (43 solo), 20.5 tackles for loss, 11.0 sacks, one pass defensed, one forced fumble and two fumble recoveries... in 2016, compiled 47 tackles (23 solo), 12.5 tackles for loss and 6.0 sacks...earned various accolades, including second-team All-Big Ten (league coaches), third-team All-Big Ten (media) and All-ECAC honorable mention honors...also named a third-team All-Big Ten choice by Phil Steele and Athlon Sports...finished his 2016 season ranked 12th in the Big Ten in sacks per game (0.43) and 15th in the Big Ten in tackles for loss per game (0.89)... started all 12 games in 2015 and finished with 35 tackles (13 solo), 5.0 tackles for loss, 3.0 sacks, one pass defensed, one forced fumble and two fumble recoveries...ranked 23rd nationally and second in the Big Ten with two fumble recoveries...earned

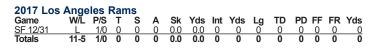
the 2015 Jim O'Hora Award, which is presented to a defensive player for "exemplary conduct, loyalty, interest, attitude and improvement" during spring practice...in 2014, appeared in all 13 games and made 11 tackles (seven solo), 3.0 tackles for loss and 2.0 sacks...redshirted as a true freshman in 2013.

PERSONAL: Attended Red Bank (N.J.) Regional High School where he was a three-year letterman...selected as a U.S. All-America choice from his defensive end position as a senior... career totals included 194 tackles, 25.0 sacks, nine forced fumbles and eight blocked kicks...earned all-state honors as a junior and senior...garnered All-Shore and all-division accolades during each of his final three prep seasons...named as the Divisional Defensive Player of the Year as a senior where he registered 75 tackles, 9.0 sacks and three forced fumbles...tallied 76 tackles, 10.0 sacks and three forced fumbles during his junior season...notched 6.0 sacks, three forced fumbles and 43 tackles as a sophomore...selected to play in the 2013 U.S. Army All-American game and was also invited to play in the Chesapeake Bowl, the New York vs. New Jersey All-Star Game and the All-Shore Game ... rated a four-star recruit by ESPN.com, Rivals.com and Scout.com and was the Rivals.com No. 3 overall prep player in New Jersey...was a member of Red Bank's Student-to-Student Peer Leaders organization...also lettered in lacrosse.

GARRETT SICKELS NFL STATISTICS

					RE	EGULAF	R SEAS	ON							
			Fur	nbles											
Year	Team	G/S	Total	Solo	Asst.	Sacks	Yards	Int.	Yards	Long	TD	PD	FF	FR	Yards
2017	Los Angeles Rams	1/0	0	0	0	0.0	0.0	0	0	0	0	0	0	0	0
Totals		1/0	0	0	0	0.0	0.0	0	0	0	0	0	0	0	0

GARRETT SICKELS GAME-BY-GAME





Defensive Tackle // Tulane // Baton Rouge, La.

Ht./Wt.: 6-1/295 NFL Exp.: 2nd (2nd Rams) GP/GS: 16/4, (Playoffs): (1/0) Birth Date: 11/6/1994 Acquired: D6A-2017 (No. 206)

TRANSACTIONS: Selected by the Rams in the sixth round (206th overall) of the 2017 NFL Draft (4/30/17).

PRO: Second-year pro, has played in all 16 regular season games and one post season contest with four starts since being drafted in 2017.

2017 SEASON: Finished the regular season with 18 tackles (12 solo), one pass defensed and one quarterback hit...vs. **Indianapolis (9/10):** Recorded two tackles and contributed one pass defensed in first NFL action...at San Francisco (9/21): Recorded three tackles (one solo)...at Dallas (10/1): Made his first career start at defensive tackle...finished with three tackles (two solo) and one quarterback hit....at Seattle (12/17): Recorded his first career forced fumble...Wild Card vs. Atlanta (1/6/18): Saw action on offense and special teams.

COLLEGE: Earned first-team All-American Athletic Conference and first-team All-Louisiana College Football Team honors (2015, 2016)...a four-year letterman played in 48 career games with 36 consecutive starts at defensive tackle...finished career with 40.5 tackles for loss...started all 12 games as a senior in 2016...ranked fourth in the conference in tackles for loss with 18.5 (1.54 per game) and eighth in sacks at 5.5 (0.46 per game)...also had two quarterback hurries, one forced fumble and one fumble recovery during season...Started all 12 games as a junior...totaled 62 tackles (42 solo), 15.0 tackles for loss, 2.0 sacks, one forced fumble and one fumble recovery...in 2014, started all 12 games as a sophomore...totaled 47 tackles (21 solo) with 6.5 tackles for loss, 2.0 sacks, one forced fumble and one pass break-up... played in 12 games as a true freshman...posted 14 tackles (7 solo) with a half tackle for loss and a pass break-up.

PERSONAL: Three-year letterman at Scotlandville High...rated a three-star recruit by Rivals.com and 247Sports.com while garnering two-star status by Scout.com...helped lead the Hornets to a combined 13 wins, including a trip to the state playoffs as a sophomore...as a senior, named first-team all-state, all-metro and all-district while claiming Baton Rouge Metro and District 4-5A Defensive MVP honors...posted 54 tackles, 19 tackles for loss, 5.0 sacks and three blocked field goals...also selected to play in the 11th Annual U.S. Army Red Stick Bowl...named to all-district team as a junior....born Tanzel E. Smart, Jr. in Baton Rouge, La... son of Lewanna Ventress.

TANZEL SMART NFL STATISTICS

		Tackle	es	REC	GULAR	SEASC		erceptio	ns			Fur	nbles	
Year Team	G/S	Total	Solo	Asst.	Sacks		Int.	Yards		TD	PD	FF	FR	Yards
2017 Los Angeles Rams	16/4	18	12	6	0.0	0.0	0	0	0	0	1	1	0	0
Totals	16/4	18	12	6	0.0	0.0	0	0	0	0	1	1	0	0
				P	OSTSE	ASON								
		Tackle	es				Inte	erceptio	ns			Fur	nbles	
Year Team	G/S	Total	Solo	Asst.	Sacks	Yards	Int.	Yards	Long	TD	PD	FF	FR	Yards
2017 Los Angeles Rams	1/0	0	0	0	0.0	0.0	0	0	0	0	0	0	0	0
Totals	1/0	0	0	0	0.0	0.0	0	0	0	0	0	0	0	0

TANZEL SMART GAME-BY-GAME



2017 Los	Ange	les l	Ran	าร											
Game	W/Ľ	P/S	Т	S	Α	Sk	Yds	Int	Yds	Lg	TD	PD	FF	FR	Yds
Ind 9/10	W	1/0	2	2	0	0.0	0.0	0	0	Ō	0	1	0	0	0
Was 9/17	L	1/0	2	1	1	0.0	0.0	0	0	0	0	0	0	0	0
at SF 9/21	W	1/0	3	1	2	0.0	0.0	0	0	0	0	0	0	0	0
at Dal 10/1	W	1/1	3	2	1	0.0	0.0	0	0	0	0	0	0	0	0
Sea 10/8	L	1/0	1	1	0	0.0	0.0	0	0	0	0	0	0	0	0
at Jax 10/15	W	1/1	2	1	1	0.0	0.0	0	0	0	0	0	0	0	0
Ari 10/22	W	1/1	1	1	0	0.0	0.0	0	0	0	0	0	0	0	0
at NYG 11/5	W	1/1	2	1	1	0.0	0.0	0	0	0	0	0	0	0	0
Hou 11/12	W	1/0	0	0	0	0.0	0.0	0	0	0	0	0	0	0	0
at Min 11/19	L	1/0	0	0	0	0.0	0.0	0	0	0	0	0	0	0	0
NO 11/26	W	1/0	0	0	0	0.0	0.0	0	0	0	0	0	0	0	0
at Ari 12/2	W	1/0	0	0	0	0.0	0.0	0	0	0	0	0	0	0	0
Phi 12/10	L	1/0	0	0	0	0.0	0.0	0	0	0	0	0	0	0	0
at Sea 12/17	W	1/0	0	0	0	0.0	0.0	0	0	0	0	0	1	0	0
at Ten 12/24	W	1/0	0	0	0	0.0	0.0	0	0	0	0	0	0	0	0
SF 12/31	L	1/0	2	2	0	0.0	0.0	0	0	0	0	0	0	0	0
Totals	11-5	16/4	18	12	6	0.0	0.0	0	0	0	0	1	1	0	0
2017 Postse	ason														
Atl1/6/18	Ĺ	1/0	0	0	0	0.0	0.0	0	0	0	0	0	0	0	0
Totals	0-1	1/0	0	0	0	0.0	0.0	0	0	0	0	0	0	0	0

93 NDAMUKONG

Defensive Tackle // Nebraska // Portland, Ore.

Ht./Wt.: 6-4/313 NFL Exp.: 9th (1st Rams) GP/GS: 126/126, (Playoffs): (3/3) Birth Date: 1/6/1987 Acquired: FA-2018

TRANSACTIONS: Signed with the Rams as an unrestricted free agent (4/6/18)...released by Miami (3/14/18)...signed by Miami as an unrestricted free agent (3/11/15)...signed by Detroit as a first-round draft choice, No. 2 overall (8/25/10).

PRO: Pronounced En-dom-ah-ken Soo...three time First-Team All-Pro...five time Pro Bowler...2010 NFL Defensive Rookie of the Year...leads all interior defensive linemen with 55.0 stuffs (defined as any tackle of a ball carrier behind the line of scrimmage during a rushing attempt) and his 51.5 sacks rank second among all defensive tackles...has started in 99 consecutive games from 2010-17, the longest active streak among NFL defensive tackles.

2017 SEASON: Selected by teammates to serve as a season-long captain...started all 16 games...recorded 48 tackles (29 solo), 4.5 sacks, two forced fumbles and two passes defensed...at Los Angeles Chargers (9/17): Registered four tackles (two solo)... at New York Jets (9/24): Recorded four tackles (three solo) and one forced fumble forcing a QB Josh McCown fumble in the third quarter...vs. New Orleans (10/1): Made four solo tackles... at Atlanta (10/15): Totaled three tackles (two solo) and 1.0 sack for a loss of five yards... vs. New York Jets (10/22): Registered two assisted tackles and 0.5 sack...at Baltimore (10/26): Had five tackles (three solo)...started his 90th consecutive game, the second-longest games started streak among active NFL defensive linemen...vs. Oakland (11/5): Posted one solo tackle, 1.0 sack and one forced fumble...strip-sacked QB Derek Carr on third-and-14 in the fourth quarter, pushing him over the 50-sack mark for his career...vs. New England (12/11): Posted three tackles (two solo), 1.0 sack and one pass defensed in the 27-20 victory...sacked QB Tom Brady for a loss of two yards, forcing New England to punt...knocked down a QB Tom Brady pass in the third quarter...at Buffalo (12/17): Recorded a season-high seven tackles (six solo).

2016 SEASON: Started all 16 games...recorded 72 tackles (41 solo), 5.0 sacks, six passes defensed and one fumble recovery ... named to his fifth-career Pro Bowl...at Seattle (9/11): Totaled four tackles (two solo), 1.0 sack and one pass defensed...at New England (9/18): Led the team with a season-high 12 tackles (four solo)...vs. Cleveland (9/25): Totaled six tackles (four solo) and 1.5 sacks, resulting in a loss of 7.5 yards...vs. Pittsburgh (10/16): Started his 100th career game in the 30-15 win...part of a defense that held QB Ben Roethlisberger to a 57.1 QB rating...vs. Buffalo (10/23): Recorded two tackles (one solo) and one sack in the 28-25 victory...vs. New York Jets (11/6): Registered five tackles (four solo), 1.0 sack and one pass defensed...also broke up a pass...at San Diego (11/13): Recorded five tackles (three solo), 0.5 sacks and one pass defensed...at Los Angeles (11/20): Totaled six tackles (three solo) and one pass defensed...vs. San Francisco (11/27): Recorded three solo tackles in the 31-24 win...tackled 49ers QB Colin Kaepernick short of the goal line with LB Kiko Alonso on the final play of the game ... at New York Jets (12/17): Registered five tackles (four solo) and one fumble recovery...at Buffalo (12/24): Recorded six tackles (three solo) and one pass defensed in the 34-31 win...tipped a QB Tyrod Taylor pass at the line of scrimmage on third-and-2 in overtime...vs. New England (1/1/17): Made four tackles (three solo) and one pass defensed... at Pittsburgh (1/8/17): Recorded four solo tackles and 1.0 sack in the AFC Wild Card game...sacked QB Ben Roethlisberger for a loss of 9 yards.



2015 SEASON: Started all 16 games...recorded 61 tackles (39 solo), 6.0 sacks and five passes defensed...at Washington (9/13): Made his Dolphins debut and recorded two tackles (one solo) in the season-opening win...vs. Buffalo (9/27): Totaled four solo tackles...vs. Houston (10/25): Registered six stops (five solo), 2.0 sacks and two passes defensed...at Buffalo (11/8): Finished with three tackles (one solo) and 1.0 sack...at Philadelphia (11/15): Recorded a season-high nine tackles (seven solo) and 1.0 sack in a win...the nine tackles were the most by a Dolphin's defensive tackle since Daryl Gardener had nine stops vs. Tampa Bay in 2000 ... vs. Dallas (11/22): Posted seven tackles (four solo)...recorded at least one half-sack in each of the final three games of the season...at New England (11/23): Recorded four tackles (three for loss).... vs. Tampa Bay (12/7): Registered six tackles, 1.0 sack and three quarterback hits...vs. Minnesota (12/14): Collected four tackles, 1.0 sack and one quarterback hit...at Chicago (12/21): Recorded four tackles, 2.0 sacks, three quarterback hits and one pass defensed...at Green Bay (12/28): Registered seven tackles (six solo and one for loss), one quarterback hit and defended one pass...at Dallas (1/4/15): Posted three solo tackles and 2.0 sacks in the NFC Wild Card game...became the first Lions player with 2.0plus sacks in a postseason game since sacks became an official statistic in 1982.

2013 SESON: Named first-team All-Pro by the Associated Press and the Sporting News...was named to the NFL Pro Bowl team marking his third selection...started all 16 games...recorded 49 tackles (36 solo), 5.5 sacks, six passes defensed, one forced fumble and one safety...at Arizona (9/15): Posted three tackles and two quarterback hits...vs. Chicago (9/29): Recorded four solo tackles, 2.0 sacks (22 yards), and a sack-fumble...at Green Bay (10/6): Posted four tackles (three solo) and a 0.5 sack...vs. Cincinnati (10/20): Registered 1.0 sack and three solo tackles...at Chicago (11/10): Posted two solo tackles, 1.0 sack, four quarterback hits and one pass defensed...vs. Tampa Bay (11/24): Had three tackles... vs. Green Bay (11/28): Registered his first career safety on a oneyard sack...also recorded four tackles (seven solo)...at Minnesota (12/29): Recorded three tackles and two passes defensed.

2012 SEASON: Named second-team All-Pro by the Associated Press...named to the 2012 NFL Pro Bowl team, his second Pro Bowl appearance...started all 16 games...recorded 34 tackles (24 solo), 8.0 sacks and two passes defensed...vs. St. Louis (9/9): Finished with two tackles and a sack for a 12-yard loss...posted two tackles for loss...vs. San Francisco (9/16): Registered 1.0 sack for a total loss of 17 yards, marking the second time in three NFL seasons he registered sacks in each of the season's first two games...at Philadelphia (10/14): Finished with two solo tackles and one pass defensed...at Chicago (10/22): Recorded his third sack of the season...vs. Indianapolis (12/2): Tallied 1.0 sack, six tackles (five solo) and one pass defensed...at Arizona (12/16): Tallied 1.0 sack and finished with three tackles...vs. Atlanta (12/22): Recorded 0.5 sack...vs. Chicago (12/30): Collected 1.0 sack, became the only Lions defensive tackle since 1982 to record seven-plus sacks in two different seasons (10.0 in 2010 and 8.0 in 2012).

2011 SEASON: Named First-Team All-Pro by the *Sporting News...* started 14 games...recorded 36 tackles (26 solo), 4.0 sacks, one pass defensed and one blocked field goal...vs. Kansas City (9/18): Recorded his first sack of the season for a loss of nine yards to end the first half...at Minnesota (9/25): Recorded second sack of the season for a loss of 9 yards...at Oakland (12/18): With the Raiders lining up for a 65-yard game-winning field goal with four seconds left , Suh got his right hand on the attempt by Oakland K Sebastian Janikowski marking the first Lions blocked kick since Dec. 27, 2009...at New Orleans (1/7/12): Posted three solo tackles, 0.5 sack and two quarterback hits in the NFC Wild Card game

2010 SEASON: Named first-team All-Pro by the Associated Press, Pro Football Writers of America and the Sporting News, the first rookie defensive tackle to be named to the Associated Press All-Pro Team since the recognition was designated by offense and defense in 1951...became the first rookie defensive lineman to be named AP All-Pro since Titans DE Jevon Kearse in 1999...earned first-career Pro Bowl Honors...started all 16 games as a rookie... recorded 66 tackles (49 solo) and a team-high 10.0 sacks, three passes defensed, one interception, one fumble recovery (returned for a 17-yard touchdown) and a forced fumble...**at Chicago (9/12):** Recorded one solo tackle and 1.0 sack in his NFL debut... vs. Philadelphia (9/19): Tied a season high with eight tackles

(six solo) and 1.0 sack...at Green Bay (10/3): Tallied three solo tackles and had 1.0 sack...vs. St. Louis (10/10): Notched three tackles (two solo) and his first career interception (returned 20 yards)... at New York Giants (10/17): Recorded three tackles (two solo) and 1.5 sacks, his first multi-sack career game... at Washington (10/31): Tallied five tackles and a season-high 2.0 sacks including his first career fumble recovery, which was returned 17 yards for a touchdown...at Dallas (11/21): Tied a season high with eight tackles (five solo) and a half-sack...vs. New England (11/25): Notched four tackles (three solo) and 1.0 sack...t Minnesota (1/2/11): Tallied six tackles (four solo) and 1.0 sack in the season finale.

COLLEGE: Five-year letterman (2005-09) and three-year starter at Nebraska...played in 53 career games with 39 starts...recorded 215 tackles (125 solo) with 24.0 sacks, 57 TFL and 39 pressures...forced three fumbles and recovered another, intercepted four passes for 79 yards in returns that included two touchdowns and 15 passes defensed...added a 2-yard touchdown pass and six blocked kicks...his 57 TFL ranked No. 2 in school history behind Grant Wistrom (58.5, 1994-97)...graduated with a degree in construction management.

PERSONAL: Also played basketball and was a track standout for Grant High School, earning honorable mention All-League honors in basketball as a junior and senior...in track, Suh was the district shot put champion in 2004 and won the OSAA Class 4A shot put title in 2005 with a school record throw of 61-4...volunteered at Nebraska local hospitals...volunteered his time as a speaker at Pound Middle School in Lincoln, Nebraska...interned with Related Companies during the 2016 offseason...gave away backpacks to students at Booker T. Washington High School in Miami in September 2016...invited fans and teammates to join him for a number of movie premieres during the 2016 holiday season in Miami... joined forces with Pay Away the Layaway to purchase clothing for families in need during the 2016 holiday season...Suh's mother, Bernadette, is from Jamaica, while his father, Michael, hails from Cameroon...in the Ngema tribe in Cameroon, Ndamukong means "House of Spears"...born January 6, 1987.

NDAMUKONG SUH NFL STATISTICS

DECILI AD SEASON

4	

	REGULAR SEASON															
			Tackle	es		Interceptions						Fumbles				
Year	Team	G/S	Total	Solo	Asst.	Sacks	Yards	Int.	Yards	Long	TD	PD	FF	FR	Yards	
2010	Detroit Lions	16/16	66	49	17	10.0	47.5	1	20	20	0	3	1	1	17	
2011	Detroit Lions	14/14	36	26	10	4.0	31.0	0	0	0	0	1	0	0	0	
2012	Detroit Lions	16/16	34	24	10	8.0	67.0	0	0	0	0	2	0	0	0	
2013	Detroit Lions	16/16	49	36	13	5.5	43.5	0	0	0	0	6	1	0	0	
2014	Detroit Lions	16/16	53	44	9	8.5	54.5	0	0	0	0	3	0	0	0	
2015	Miami Dolphins	16/16	61	39	22	6.0	41.0	0	0	0	0	5	0	0	0	
2016	Miami Dolphins	16/16	72	41	31	5.0	37.5	0	0	0	0	6	0	1	0	
<u>2017</u>	Miami Dolphins	16/16	48	29	19	4.5	17.0	0	0	0	0	2	2	0	0	
Totals		126/126	419	288	131	51.5	339.0	1	20	20	0	28	4	2	17	
					F	POSTSE	EASON									
			Tackle	es				Inte	erceptio	ns			Fun	nbles		
Year	Team	G/S	Total	Solo	Asst.	Sacks	Yards	Int.	Yards	Long	TD	PD	FF	FR	Yards	
2011	Detroit Lions	1/1	3	0	3	0.5	3.0	0	0	0	0	0	0	0	0	
2014	Detroit Lions	1/1	3	3	0	2.0	15.0	0	0	0	0	0	0	0	0	
<u>2016</u>	Miami Dolphins	1/1	4	4	0	1.0	9.0	0	0	0	0	0	0	0	0	
Totals		3/3	10	7	3	3.5	27.0	0	0	0	0	0	0	0	0	

Regular Season Single Game Career Highs:

Total Tackles – 12, at New England (9/18/16) Sacks – 2.0, five times, last vs. Houston (10/25/15) Interceptions – 1, vs. St. Louis (10/10/10) Passes Defensed – 2, three times, last vs. Houston (10/5/5)

Postseason Single Game Career Highs:

Total Tackles – 4, at Pittsburgh (1/8/17, AFC Wild Card Game) Sacks – 2.0, at Dallas (1/4/15, NFC Wild Card Game)

Additional Career Statistics:

Fumble Return for TD – 1, vs. Washington (10/31/10) Blocked Field Goal – 1, at Oakland (12/18/11)

NDAMUKONG SUH GAME-BY-GAME



2017 Miam Game at LAC 9/17 at NYJ 9/24 NO 10/1 Ten 10/8 at Atl 10/15 NYJ 10/22 at Bal 10/26 Oak 11/5 at Car 11/13 TB 11/19 at NE 11/26 Den 12/3 NE 12/17 at Buf 12/17 at KC 12/24 Buf 12/31 Totals	ni Do W/L W W U L L L W W L L L 6-10	Iphi P/S 1/1	T 4 4 4 1 3 2 5 1 3 3 1 4 3 7 2 1	S 2 3 4 1 2 0 3 1 0 0 1 4 2 6 0 0 29	A 2 1 0 0 1 2 2 0 3 3 0 0 1 1 2 1 19	Sk 0.0 0.0 1.0 0.0 0.0 0.0 0.0 0.0 0.0 0.0	Yds 0.0 0.0 5.0 5.0 0.0 0.0 0.0 0.0 0.0 0.0	Int 0 0 0 0 0 0 0 0 0 0 0 0 0 0 0 0 0 0 0	Yds 0 0 0 0 0 0 0 0 0 0 0 0 0 0 0 0 0 0 0	Lg 0 0 0 0 0 0 0 0 0 0 0 0 0 0 0 0 0 0 0	TD 0 0 0 0 0 0 0 0 0 0 0 0 0 0 0 0 0 0 0	PD 0 0 0 0 0 0 0 0 0 0 0 0 0 0 0 0 0 0 0	FF 0 1 0 0 0 0 0 0 0 0 0 0 0 0 0 0 0 0 0	FR 0 0 0 0 0 0 0 0 0 0 0 0 0 0 0 0 0 0 0	Yds 0 0 0 0 0 0 0 0 0 0 0 0 0 0 0 0 0 0 0	2016 Mian Game at Sea 9/11 at NE 9/18 Cle 9/25 at Cin 9/29 Ten 10/9 Pit 10/16 Buf 10/23 NYJ 11/6 at SD 11/13 at LA 11/20 SF 11/27 at Bal 12/4 Ari 12/11 at NYJ 12/17 Totals 2016 Post Game at Pit 1/8/17:1 Totals † Denotes A
2015 Miam Game at Was 9/13 at Jax 9/20 Buf 9/27 NYJ 10/4 at Ten 10/18 Hou 10/29 at NE 10/29 at NE 10/29 at NE 10/29 at NE 10/29 at NI 11/22 at NYJ 11/29 Bal 12/6 NYG 12/14 at SD 12/20 Ind 12/27 NE 1/3/16 Totals	W S L L S L L S L L S L L S L L S L L S L L S L L S S L L S S L S	Iphi P/S 1/1	T 2 1 4 3 1 6 2 3 9 7 4 4 4 4 3 4	S 1 1 4 3 0 5 0 1 7 4 1 2 3 4 1 2 39	A 100011222332210222 22	Sk 0.0 0.0 0.0 0.0 2.0 0.0 1.0 1.0 0.0 0.0 0.5 1.0 0.5 6.0	Yds 0.0 0.0 0.0 15.0 0.0 0.0 0.0 0.0 0.0 0.0 0.0 0.0 0.0	Int 0 0 0 0 0 0 0 0 0 0 0 0 0 0 0 0 0 0 0	Yds 0 0 0 0 0 0 0 0 0 0 0 0 0 0 0 0 0 0 0	Lg 0 0 0 0 0 0 0 0 0 0 0 0 0 0 0 0 0 0 0	TD 0 0 0 0 0 0 0 0 0 0 0 0 0 0 0 0 0 0 0	PD 0000220000001000 5	FF 0 0 0 0 0 0 0 0 0 0 0 0 0 0 0 0 0 0	FR 0 0 0 0 0 0 0 0 0 0 0 0 0 0 0 0 0 0 0	Yds 0 0 0 0 0 0 0 0 0 0 0 0 0 0 0 0 0 0 0	2014 Detri Game NYG 9/8 at Car 9/14 GB 9/21 at NYJ 9/28 Buf 10/5 at Min 10/12 NO 10/19 at Atl 10/26 Mia 11/9 at Atl 10/26 Mia 11/9 at Atl 10/26 Mia 11/27 TB 12/7 Min 12/14 at Chi 12/21 at GB 12/28 Totals 2014 Post Game at Dal 1/4/15 Totals
2013 Detro Game Min 9/8 at Ari 9/15 at Was 9/22 Chi 9/29 at GB 10/6 at Cle 10/13 Cin 10/20 Dal 10/27 at Chi 11/10 at Pit 11/17 TB 11/24 GB 11/28 Bal 12/16 NYG 12/22 at Min 12/29 Totals	bit Li ₩/L ₩ ₩ ₩ ₩ ₩ ₩ ₩ ₩ L ₩ ₩ L ₩ 7-9		T 0 3 5 4 5 1 3 1 2 1 3 4 10 3 1 3 49	S 0 3 4 4 3 1 3 1 2 0 1 2 7 3 0 2 36	A 0 0 1 0 2 0 0 0 1 2 2 3 0 1 1 1 3	Sk 0.0 0.0 0.5 0.0 1.0 0.0 0.0 1.0 0.0 0.0 0.0 0.0 0.0	Yds 0.0 0.0 22.5 0.0 8.0 0.0 9.0 0.0 2.0 0.0 0.0 0.0 0.0 0.0 0.0 0.0 0	Int 0 0 0 0 0 0 0 0 0 0 0 0 0 0 0 0 0 0 0	Yds 0 0 0 0 0 0 0 0 0 0 0 0 0 0 0 0 0 0 0	Lg 0 0 0 0 0 0 0 0 0 0 0 0 0 0 0 0 0 0 0	TD 0 0 0 0 0 0 0 0 0 0 0 0 0 0 0 0 0 0 0	PD 10000001001100012 6	FF 0 0 0 0 0 0 0 0 0 0 0 0 0 0 0 0 0 0	FR 0 0 0 0 0 0 0 0 0 0 0 0 0 0 0 0 0 0 0	Yds 0 0 0 0 0 0 0 0 0 0 0 0 0 0 0 0 0 0 0	2012 Detri Game StL 9/9 at SF 9/16 at Ten 9/23 Min 9/30 at Phi 10/14 at Chi 10/22 Sea 10/28 at Jax 11/4 at Min 11/11 GB 11/18 Hou 11/22 Ind12/2 at GB 12/9 at Ari 12/16 Att 12/22 Chi 12/30 Totals
2011 Detro Game at TB 9/11 KC 9/18 at Min 9/25 at Dal 10/2 Chi 10/10 SF 10/16 Att 10/23 at Den 10/30 at Chi 11/13 Car 11/20 GB 11/24 at GB 1/1/12 Totals 2011 Posts	WL W W W W W W W W W W W W W	P/S 1/1 1/1 1/1 1/1 1/1 1/1 1/1 1/1 1/1 1		S 1 2 3 2 4 0 4 1 3 1 1 1 2 1 26	A 0 1 2 1 0 2 1 0 0 2 0 1 0 0 1 0 2 0 1 0 0 1 0 0 1	Sk 0.0 1.0 0.0 0.0 0.0 0.0 0.0 0.0 0.0 0.0	Yds 0.0 9.0 0.0 0.0 0.0 0.0 0.0 0.0	0 0 0 0 0 0 0 0 0 0 0 0 0 0 0 0 0 0 0	Yds 0 0 0 0 0 0 0 0 0 0 0 0 0 0 0 0 0 0 0	Lg 0 0 0 0 0 0 0 0 0 0 0 0 0 0 0 0 0 0	TD 0 0 0 0 0 0 0 0 0 0 0 0 0 0 0 0 0 0 0	0 0 0 0 0 0 0 0 0 0 0 0 0 0 0 0 0 0 0	FF 0 0 0 0 0 0 0 0 0 0 0 0 0 0 0 0 0 0	000000000000000000000000000000000000000	Yds 0 0 0 0 0 0 0 0 0 0 0 0 0 0 0 0 0 0 0	2010 Detrn Game at Chi 9/12 Phi 9/19 at Min 9/26 at GB 10/3 StL 10/10 at NYG 10/17 Was 10/31 NYJ 11/7 at Buf 11/14 at Dal 11/21 NE 11/25 Chi 12/5 GB 12/12 at TB 12/19 at Mia 12/26 <u>Min 1/2/11</u> Totals
Game at NO 1/7/12- Totals † Denotes N	₩/L └ 0-1	P/S 1/1 1/1	T 3 ard G	0 0 Same	A 3 3	Sk 0.5 0.5	Yds 3.0 3.0	0 0	Yds 0 0	Lg 0 0	TD 0 0	PD 0 0	FF 0 0	FR 0 0	Yds 0 0	

2016 Miam	i Dol	phin	s											
Game at Sea 9/11	W/L	P/S	T 4	S 2	A 2	Sk 1.0	Yds 13.0	Int 0	Yds 0	Lg 0	TD	PD FF 0 0	FR	Yds 0
at NE 9/18 Cle 9/25	L W	1/1 1/1	12 6	4 4	8 2	0.0 1.5	0.0 7.5	0	0	0	0 0	0 0	0	0
at Cin 9/29 Ten 10/9	L	1/1 1/1	5 1	3 1	2 0	0.0 0.0	0.0 0.0	0 0	0 0	0 0	0 0	0 0	0 0	0 0
Pit 10/16 Buf 10/23	W	1/1 1/1	2 2	1 1	1	0.0	0.0 6.0	0	0	0	0	0 0	0	0
NYJ 11/6 at SD 11/13	Ŵ	1/1 1/1	5 5	4 3	1	1.0	8.0 3.0	Ŭ 0	Ŭ 0	Ŭ 0	1 1	0 0 0 0	Ŭ 0	Ŭ 0
at LA 11/20 SF 11/27	Ŵ	1/1 1/1	6 3	3 3	3 0	0.0	0.0 0.0	0 0	Ŭ 0	0 0	1 0	0 0 0 0	0 0	0 0
at Bal 12/4 Ari 12/11	Ľ	1/1 1/1	2 4	0 2	2 2	0.0	0.0 0.0	0 0	0 0	0 0	0 0	0 0 0 0	0 0	0 0
at NYJ 12/17 at Buf 12/24	Ŵ	1/1 1/1	5	4 3	1 3	0.0	0.0 0.0	0	0	0 0	0 1	0 0 0 0	1 0	0 0
<u>NE 1/1/17</u> Totals	<u> </u>	1/1 16/16	4	<u>3</u> 41	<u>1</u> 31	0.0 5.0	0.0 37.5	0	<u>0</u>	0	1 6	00	<u>0</u> 1	0
2016 Posts		on												
Game at Pit 1/8/17-†	W/L	P/S 1/1	T 4	S 4	A 0	Sk 1.0	Yds 9.0	Int 0	Yds 0	Lg 0	TD 0	PD FF	• FR	Yds 0
Totals †Denotes A	0-1 FC W	1/1 ildcard	4 d Ga	4 ime	0	1.0	9.0	0	0	0	0	0 0	0	0
2014 Detro Game	oit Lio W/L	ons P/S	т	s	Α	Sk	Yds	Int	Yds	Lg	TD	PD FF	FR	Yds
NYG 9/8 at Car 9/14	WL	1/1 1/1	3 3	3 3	0 0	0.0 0.0	0.0 0.0	0 0	0 0	0	0 0	0 0 0 0	0 0	0 0
GB 9/21 at NYJ 9/28	W W	1/1 1/1	2 1	1 1	1 0	1.0 0.0	8.0 0.0	0 0	0 0	0 0	0 0	0 0 0 0	0 0	0 0
Buf 10/5 at Min 10/12	L W	1/1 1/1	5 4	3 4	2 0	0.0 2.0	0.0 3.0	0 0	0 0	0 0	0 0	0 0 0 0	0 0	0 0
NO 10/19 at Atl 10/26	W W	1/1 1/1	2 3	1 3	1 0	0.5 0.0	3.5 0.0	0 0	0 0	0 0	0 0	1 0 0 0	0 0	0 0
Mia 11/9 at Ari 11/16	WL	1/1 1/1	4 1	3 1	1 0	1.0 0.0	10.0 0.0	0 0	0 0	0 0	0 0	0 0 1 0	0 0	0 0
at NE 11/23 Chi 11/27	L W	1/1 1/1	4 0	4 0	0 0	0.0 0.0	0.0 0.0	0 0	0 0	0 0	0 0	0 0 0	0 0	0 0
TB 12/7 Min 12/14	W W	1/1 1/1	6 4	5 2	1 2	1.0 1.0	11.0 8.0	0 0	0 0	0 0	0 0	0 0 0	0 0	0 0
at Chi 12/21 <u>at GB 12/28</u>	WL	1/1 1/1	4 7	4 6	0 1	2.0 0.0	11.0 0.0	0 0	0 0	0 0	0 0	0 0	0 0	0 0
Totals	11-5	16/16	53	44	9	8.5	54.5	0	0	0	0	30	0	0
2014 Posts Game	W/L	P/S	T	S	A	Sk	Yds	Int	Yds	Lg	TD	PD FF	-	Yds
Game at Dal 1/4/15-1 Totals	W/L 0-1	P/S 1/1 1/1	3 3	3 3	A 0 0	Sk 2.0 2.0	Yds 15.0 15.0	0 0	Yds 0 0	Lg 0 0	TD 0 0	PD FF 0 0 0 0	FR 0 0	Yds 0 0
Game <u>at Dal 1/4/15-†</u> Totals † Denotes NI	₩/L 	P/S 1/1 1/1 Idcard	3 3	3 3	0	2.0	15.0	0	0	0	0	0 0	0	0
Game at Dal 1/4/15-1 Totals	₩/L 0-1 =C Wi	P/S 1/1 1/1 Idcard	3 3	3 3 me S	0	2.0	15.0	0	0	0	0	0 0	0 0	0
Game at Dal 1/4/15-1 Totals † Denotes Nif 2012 Detro Game StL 9/9 at SF 9/16	W/L 0-1 =C Wi Dit Lic W/L W L	P/S 1/1 1/1 Idcard Ons P/S 1/1 1/1	3 3 1 Ga 7 2 1	3 me S 2 1	0 0 A 0 0	2.0 2.0 Sk 1.0 1.0	15.0 15.0 Yds 12.0 12.0	0 0 Int 0	0 0 Yds 0 0	0 0 Lg 0	0 0 TD 0 0	0 0 0 0 PD FF 0 0 0 0	0 0 F FR 0 0	0 0 Yds 0 0
Game <u>at Dal 1/4/15-1</u> Totals † Denotes NI 2012 Detro Game StL 9/9	• <u> </u>	P/S 1/1 1/1 Idcard Dns P/S 1/1 1/1 1/1 1/1	3 Ga T 2 1 2 2	3 me S 2 1 2 1	0 0 A 0	2.0 2.0 Sk 1.0	15.0 15.0 Yds 12.0	0 0 Int 0	0 0 Yds 0	0 0 Lg	0 0 TD 0	0 0 0 0 PD FF 0 0	0 0 F FR 0	0 0 Yds 0
Game at Dal 1/4/15-1 Totals † Denotes Nif 2012 Detroc Game StL 9/9 at SF 9/16 at Ten 9/23	W/L - L - C Wi - C	P/S 1/1 1/1 Idcarc DNS P/S 1/1 1/1 1/1	3 3 1 Ga 7 2 1 2	3 me S 2 1 2	0 0 A 0 0 0	2.0 2.0 5k 1.0 1.0 0.0	15.0 15.0 Yds 12.0 12.0 0.0	0 0 Int 0 0	0 0 Yds 0 0	0 0 Lg 0 0	0 0 TD 0 0	0 0 0 0 PD FF 0 0 0 0 0 0	0 0 FR 0 0 0	0 0 Yds 0 0 0
Game at Dal 1/4/151 Totals † Denotes NH 2012 Detro Game StL 9/9 at SF 9/16 at Ten 9/23 Min 9/30 at Phi 10/14 at Chi 10/22 Sea 10/28 at Jax 11/4	W/L 0-1 =C Wi Dit Lic W/L W L L L W W	P/S 1/1 1/1 Idcarc Dns P/S 1/1 1/1 1/1 1/1 1/1 1/1 1/1 1/1	3 Ga T 2 1 2 2 2 1 2 0	3 me S 2 1 2 1 2 1 2 0	0 0 0 0 0 0 0 0 0 0 0 0 0 0	2.0 2.0 5k 1.0 1.0 0.0 0.5 0.0 1.0 0.0 0.0	15.0 15.0 12.0 12.0 0.0 5.0 0.0 8.0 0.0 0.0 0.0	0 0 1nt 0 0 0 0 0 0 0 0 0	0 9 9 0 0 0 0 0 0 0 0 0 0 0 0 0 0	0 0 0 0 0 0 0 0 0 0 0 0 0 0 0 0	0 TD 0 0 0 0 0 0 0 0 0 0 0 0 0	0 0 0 0 0 0 0 0 0 0 0 0 0 0 0 0	0 0 7 7 7 7 7 7 7 7 7 7 7 7 7 7 7 7 7 7	0 0 Yds 0 0 0 0 0 0 0 0 0
Game at Dal 1/4/15-1 Totals † Denotes NH 2012 Detro Game StL 9/9 at SF 9/16 at Ten 9/23 Min 9/30 at Phi 10/14 at Chi 10/22 Sea 10/28 at Jax 11/4 at Min 11/11 GB 11/18	W/L 0-1 =C Wi W/L W L W U W U U W U U U U U U U U U U U U U	P/S 1/1 1/1 Idcard Dns P/S 1/1 1/1 1/1 1/1 1/1 1/1 1/1 1/1 1/1 1	3 3 1 Ga T 2 2 2 1 2 2 2 1 2 0 2 5	3 me \$ 2 1 2 1 2 1 2 0 2 2	0 0 0 0 0 0 0 0 0 0 0 0 0 0	2.0 2.0 3k 1.0 1.0 0.0 0.5 0.0 1.0 0.0 1.0 0.0 0.0 1.0 0.0	15.0 15.0 12.0 12.0 0.0 5.0 0.0 8.0 0.0	0 0 Int 0 0 0 0 0 0	0 Yds 0 0 0 0 0 0 0 0 0 0 0 0 0	0 0 Lg 0 0 0 0 0 0	0 TD 0 0 0 0 0 0 0 0 0 0 0 0 0	0 0 0 0 0 0 0 0 0 0 0 0 0 0 0 0	0 0 FR 0 0 0 0 0 0 0 0 0 0 0 0 0	0 0 Yds 0 0 0 0 0 0 0 0 0 0 0
Game at Dal 1/4/151 Totals † Denotes NH 2012 Detro Game StL 9/9 at SF 9/16 at Ten 9/23 Min 9/30 at Phi 10/14 at Chi 10/22 Sea 10/28 at Jax 11/4 at Min 11/11 GB 11/18 Hou 11/22 Ind12/2	W/L 0-1 =C Wi W/L W L W U W U U U U U U U U U U U U U	P/S 1/1 1/1 Idcarc Dns P/S 1/1 1/1 1/1 1/1 1/1 1/1 1/1 1/1 1/1 1	3 3 3 3 3 3 3 7 2 2 2 1 2 2 2 1 2 0 2 5 0 6	3 3 me \$ 2 1 2 1 2 1 2 0 2 2 0 5	0 0 A 0 0 0 0 0 0 0 0 0 0 0 0 0 0 0 0 1	2.0 2.0 3.0 1.0 0.0 0.5 0.0 1.0 0.0 0.0 1.0 0.0 0.0 1.0 0.0 1.0	15.0 15.0 12.0 12.0 12.0 0.0 5.0 0.0 8.0 0.0 7.0	0 0 1 0 0 0 0 0 0 0 0 0 0 0 0 0 0 0 0 0	0 Y ds 0 0 0 0 0 0 0 0 0 0 0 0 0	0 0 Lg 0 0 0 0 0 0 0 0 0 0 0 0 0 0 0 0 0	0 0 TD 0 0 0 0 0 0 0 0 0 0 0 0 0 0 0	0 0 0 0 0 0 0 0 0 0 0 0 0 0 0 0	0 0 0 0 0 0 0 0 0 0 0 0 0 0	0 Yds 0 0 0 0 0 0 0 0 0 0 0 0 0
Game at Dal 1/4/15-1 Totals † Denotes NH 2012 Detro Game StL 9/9 at SF 9/16 at Ten 9/23 Min 9/30 at Phi 10/14 at Chi 10/22 Sea 10/28 at Jax 11/4 at Min 11/11 GB 11/18 Hou 11/22 Ind12/2 at GB 12/9 at Ari 12/16	W/L 0-1 =C Wi W/L U U U U U U U U U U U U U	P/S 1/1 1/1 1/1 1/1 1/1 1/1 1/1 1/1 1/1 1	3 3 1 Ga T 2 2 2 1 2 0 2 5 0 6 1 3	3 me S 2 1 2 1 2 1 2 1 2 0 2 2 0 5 0 2	0 0 0 0 0 0 0 0 0 0 0 0 0 0	2.0 2.0 3.0 5.0 1.0 0.0 0.0 0.0 0.0 0.0 0.0 0.0 0.0 0	15.0 15.0 15.0 12.0 12.0 12.0 0.0 5.0 0.0 0.0 7.0 7	0 0 0 0 0 0 0 0 0 0 0 0 0 0 0 0 0 0 0	0 Yds 0 0 0 0 0 0 0 0 0 0 0 0 0	0 0 0 0 0 0 0 0 0 0 0 0 0 0 0 0 0 0 0	0 TD 0 0 0 0 0 0 0 0 0 0 0 0 0	0 0 0 0 0 0 0 0 0 0 0 0 0 0 0 0	0 0 0 0 0 0 0 0 0 0 0 0 0 0	0 0 Yds 0 0 0 0 0 0 0 0 0 0 0 0 0 0 0 0 0 0 0
Game at Dal 1/4/15-1 Totals † Denotes Nif 2012 Detroc Game StL 9/9 at SF 9/16 at Ten 9/23 Min 9/30 at Phi 10/14 at Chi 10/22 Sea 10/28 at Jax 11/4 at Min 11/11 GB 11/18 Hou 11/22 Ind12/2 at GB 12/9 at Ari 12/16 Ati 12/22 Chi 12/30	W/L - L 0-1 	P/S 1/1 1/1 1/2 1/1 1/1 1/1 1/1 1/1 1/1 1/1	3 3 3 3 3 4 6 7 2 1 2 2 2 1 2 0 2 5 0 6 1 3 4 1	3 me \$ 2 1 2 1 2 1 2 0 2 2 0 5 0 2 1 1	0 0 0 0 0 0 0 0 0 0 0 0 0 0 0 0 0 0 0	2.0 2.0 2.0 5k 1.0 1.0 0.0 0.0 0.0 0.0 0.0 0.0 0.0 0.0	15.0 15.0 12.0 12.0 12.0 0.0 5.0 0.0 0.0 0.0 0.0 0.0 0	0 0 1 0 0 0 0 0 0 0 0 0 0 0 0 0 0 0 0 0	0 Yds 0 0 0 0 0 0 0 0 0 0 0 0 0	0 0 0 0 0 0 0 0 0 0 0 0 0 0 0 0 0 0 0	0 0 0 0 0 0 0 0 0 0 0 0 0 0 0 0 0 0 0	0 0 0 0 PD FF 0 0 0 0 0 0 0 0 0 0 0 0 0 0	0 6 6 7 7 7 7 7 7 7 7 7 7 7 7 7	0 9 9 9 9 9 9 9 9 9 9 9 9 9
Game at Dal 1/4/151 Totals † Denotes NH 2012 Detro Game StL 9/9 at SF 9/16 at Ten 9/23 Min 9/30 at Phi 10/14 at Chi 10/22 Sea 10/28 at Jax 11/4 at Min 11/11 GB 11/18 Hou 11/22 Ind12/2 at GB 12/9 at Ari 12/16 Ati 12/22	W/L 0-1 C Wi Dit Lic W/L W L W L W L U U L L L L L L L	P/S 1/1 1/1 Idcard DNS P/S 1/1 1/1 1/1 1/1 1/1 1/1 1/1 1/1 1/1 1	3 3 3 3 3 4 6 7 2 1 2 2 2 1 2 0 2 5 0 6 1 3 4 1	3 me \$21212 12220 5021	0 0 0 0 0 0 0 0 0 0 0 0 0 0 0 0 0 0 0	2.0 2.0 3.0 5.k 1.0 1.0 0.0 0.0 0.0 0.0 0.0 0.0 0.0 0.0	15.0 15.0 12.0 12.0 12.0 0.0 5.0 0.0 0.0 0.0 0.0 0.0 0	0 0 0 0 0 0 0 0 0 0 0 0 0 0 0 0 0 0 0	0 Yds 0 0 0 0 0 0 0 0 0 0 0 0 0	0 0 0 0 0 0 0 0 0 0 0 0 0 0 0 0 0 0 0	0 0 0 0 0 0 0 0 0 0 0 0 0 0 0 0 0 0 0	0 0 0 0 0 0 0 0 0 0 0 0 0 0 0 0	0 0 0 0 0 0 0 0 0 0 0 0 0 0	0 0 Yds 0 0 0 0 0 0 0 0 0 0 0 0 0 0 0 0 0 0 0
Game at Dal 1/4/15-1 Totals † Denotes Nif 2012 Detroc Game StL 9/9 at SF 9/16 at Ten 9/23 Min 9/30 at Phi 10/14 at Chi 10/22 Sea 10/28 at Jax 11/4 at Min 11/11 GB 11/18 Hou 11/22 Ind12/2 at GB 12/9 at Ari 12/16 Ati 12/22 Chi 12/30	W/L 0-1 C Wi Dit Lie W/L W L L W U U W U U U U U U U U U U U U	P/S 1/1 1/1 1/2 0000 P/S 1/1 1/1 1/1 1/1 1/1 1/1 1/1 1/1 1/1 1	3 3 3 3 3 4 6 7 2 1 2 2 2 1 2 0 2 5 0 6 1 3 4 1	3 me \$ 2 1 2 1 2 1 2 0 2 2 0 5 0 2 1 1	0 0 0 0 0 0 0 0 0 0 0 0 0 0 0 0 0 0 0	2.0 2.0 2.0 5k 1.0 1.0 0.0 0.0 0.0 0.0 0.0 0.0 0.0 0.0	15.0 15.0 12.0 12.0 12.0 0.0 0.0 0.0 0.0 0.0 0.0 0.0	0 0 1 0 0 0 0 0 0 0 0 0 0 0 0 0 0 0 0 0	0 Yds 0 0 0 0 0 0 0 0 0 0 0 0 0	0 0 0 0 0 0 0 0 0 0 0 0 0 0 0 0 0 0 0	0 0 0 0 0 0 0 0 0 0 0 0 0 0 0 0 0 0 0	0 0 0 0 PD FF 0 0 0 0 0 0 0 0 0 0 0 0 0 0	0 0 7 7 7 7 7 7 7 7 7 7 7 7 7	0 9 9 9 9 9 9 9 9 9 9 9 9 9
Game at Dal 1/4/15-1 Totals † Denotes NH 2012 Detro Game StL 9/9 at SF 9/16 at Ten 9/23 Min 9/30 at Phi 10/14 at Chi 10/22 Sea 10/28 at Jax 11/4 at Min 11/11 GB 11/18 Hou 11/22 Ind12/2 at GB 12/9 at Ari 12/16 Atl 12/22 Chi 12/30 Totals 2010 Detro	W/L 0-1 -C Wi 0-1 0-1 -C Wi U U U U U U U U U U U U U	P/S 1/1 1/1 1/2 1/2 1/2 1/1 1/1 1/1 1/1 1/1	3 3 1 Ga 7 2 2 2 2 2 2 2 2 2 2 2 2 2 2 5 0 6 1 3 4 1 3 4	3 me \$ 21212 12212 20220 50211 24	0 0 0 0 0 0 0 0 0 0 0 0 0 0	2.0 2.0 2.0 5k 1.0 1.0 0.0 0.0 0.0 0.0 0.0 0.0 0.0 0.0	15.0 15.0 12.0 12.0 12.0 0.0 5.0 0.0 0.0 0.0 0.0 0.0 0	0 0 0 0 0 0 0 0 0 0 0 0 0 0 0 0 0 0 0	0 Vds 0 0 0 0 0 0 0 0 0 0 0 0 0	0 0 0 0 0 0 0 0 0 0 0 0 0 0 0 0 0 0 0	0 0 1 0 0 0 0 0 0 0 0 0 0 0 0 0	0 0 0 0 0 0 0 0 0 0 0 0 0 0 0 0	0 0 7 7 7 7 7 7 7 7 7 7 7 7 7	0 Y ds 0 0 0 0 0 0 0 0 0 0 0 0 0
Game at Dal 1/4/15-1 Totals † Denotes NH 2012 Detro Game StL 9/9 at SF 9/16 at Ten 9/23 Min 9/30 at Phi 10/14 at Chi 10/22 Sea 10/28 at Jax 11/4 Hou 11/22 Ind12/2 at GB 12/9 at Ari 12/16 Ati 12/22 Chi 12/30 Totals 2010 Detro Game at Chi 9/12	W/L □ 0-1 0-1 0-1 0-1 0-1 0-1 0-1 0-1 0-1 WL 0 UL 0 W 0 UL 0 W 0 UL 0	P/S 1/1 1/1 1/2 1/2 1/2 1/1 1/1 1/1 1/1 1/1	3 3 6 7 2 1 2 2 2 1 2 2 2 1 2 2 2 5 0 6 1 3 4 1 5 34 7 1 2 7 1 2 2 5 0 6 7 7 7 7 7 7 7 7 7 7 7 7 7 7 7 7 7 7	3 me \$2121212022050211 24 \$1	0 0 0 0 0 0 0 0 0 0 0 0 0 0	2.0 2.0 2.0 5k 1.0 1.0 0.0 0.0 0.0 0.0 0.0 0.0 0.0 0.0	15.0 15.0 12.0 12.0 12.0 0.0 5.0 0.0 0.0 0.0 0.0 0.0 0	0 0 1 0 0 0 0 0 0 0 0 0 0 0 0 0 0 0 0 0	0 Yds 0 0 0 0 0 0 0 0 0 0 0 0 0	0 0 0 0 0 0 0 0 0 0 0 0 0 0 0 0 0 0 0	0 0 1 0 0 0 0 0 0 0 0 0 0 0 0 0	0 0 0 0 PD FF 0 0 0 0 0 0 0 0 0 0 0 0 0 0	0 6 6 7 7 7 7 7 7 7 7 7 7 7 7 7	0 0
Game at Dal 1/4/15-1 Totals † Denotes NH 2012 Detro Game StL 9/9 at SF 9/16 at Ten 9/23 Min 9/30 at Phi 10/14 at Chi 10/22 Sea 10/28 at Jax 11/4 at Chi 10/22 Nd 12/2 at GB 12/9 at Ari 12/16 Ati 12/22 Chi 12/30 Totals 2010 Detroc Game at Chi 9/12 Phi 9/19 at Min 9/26	W/L C-1 G-1 FC W/L W/L W/L W/L W/L U W/L W U W U	P/S 1/1 1/1 1/1 1/1 1/1 1/1 1/1 1/1 1/1 1	3 3 7 2 1 2 2 2 2 2 2 2 2 2 5 0 6 1 3 4 1 5 3 4 7 1 8 4 3 7 7 1 8 4 3 7 7 7 7 8 7 7 7 7 7 7 7 7 7 7 7 7 7 7	3 me \$2121212022050211 24 \$164	0 0 0 0 0 0 0 0 0 0 0 0 0 0	2.0 2.0 2.0 5k 1.0 1.0 0.0 0.0 0.0 0.0 0.0 0.0 0.0 0.0	15.0 Yds 12.0 12.0 0.0 5.0 0.0 0.0 0.0 0.0 0.0 0	0 0 1nt 0 0 0 0 0 0 0 0 0 0 0 0 0	0 Yds 0 0 0 0 0 0 0 0 0 0 0 0 0	0 0 1 0 0 0 0 0 0 0 0 0 0 0 0 0	0 0 1 0 0 0 0 0 0 0 0 0 0 0 0 0	0 0 0 0 PD FF 0 0 0 0 0 0 0	0 6 6 7 7 7 7 7 7 7 7 7 7 7 7 7	0 Y ds 0 0 0 0 0 0 0 0 0 0 0 0 0
Game at Dal 1/4/15-1 Totals † Denotes NH 2012 Detro Game StL 9/9 at SF 9/16 at Ten 9/23 Min 9/30 at Phi 10/14 at Chi 10/22 Sea 10/28 at Jax 11/4 at Min 11/11 GB 11/18 Hou 11/22 Ind12/2 at GB 12/9 at Ari 12/16 Atl 12/22 Chi 12/30 Totals 2010 Detro Game at Chi 9/12 Phi 9/19 at Min 9/26 at GB 10/3 StL 10/10	W/L □ 0-1	P/S 1/1 1/1 1/1 Idcarc 005 P/S 1/1 1/1 1/1	3 3 1 Ga T 2 1 2 2 2 1 2 0 2 5 0 6 1 3 4 1 5 34 T 1 8 4 3	3 me \$ 2 1 2 1 2 1 2 1 2 0 2 2 0 5 0 2 1 1 24 \$ 1 6 4 3 2	0 0 0 0 0 0 0 0 0 0 0 0 0 0	2.0 2.0 2.0 5k 1.0 0.0 0.0 0.0 0.0 0.0 0.0 0.0 0.0 0.0	15.0 Yds 12.0 0.0 5.0 0.0 0.0 0.0 0.0 0.0 0	0 0 1 1 0 0 0 0 0 0 0 0 0 0 0 0 0	0 Yds 0 0 0 0 0 0 0 0 0 0 0 0 0	0 0 1 1 1 1 0 0 0 0 0 0 0 0 0 0 0 0 0	0 0 0 0 0 0 0 0 0 0 0 0 0 0	0 0 0 0 PD FF 0 0 0 0 0 0 0	0 6 7 7 7 7 7 7 7 7 7 7 7 7 7	0 Y ds 0 0 0 0 0 0 0 0 0 0 0 0 0
Game at Dal 1/4/15-1 Totals † Denotes NH 2012 Detro Game StL 9/9 at SF 9/16 at Ten 9/23 Min 9/30 at Phi 10/14 at Chi 10/22 Sea 10/28 at Jax 11/4 at Min 11/11 GB 11/18 Hou 11/22 Ind12/2 at GB 12/9 at Ari 12/16 Ati 12/22 Chi 12/30 Totals 2010 Detro Game at Chi 9/12 Phi 9/19 at Min 9/26 at GB 10/3 StL 10/10 at NYG 10/17	W/L □ 0-1 ■ ■ W/L U W U W	P/S 1/1 1/1 1/1 1/1 1/1 1/1 1/1 1/1 1/1 1	3 3 3 3 3 4 7 2 1 2 2 2 2 1 2 0 2 5 0 6 1 3 4 1 3 4 7 7 1 8 4 3 3 4 7 7 7 8 7 7 8 7 8 7 7 7 7 7 8 7 7 7 7	3 me \$21212120220502111 24 \$1643224	0 A 0 0 0 0 0 0 0 0 0 0 0 0 0	2.0 2.0 2.0 5k 1.0 0.0 0.0 0.0 0.0 0.0 0.0 0.0 0.0 0.0	15.0 15.0 12.0 12.0 12.0 0.0 5.0 0.0 0.0 0.0 0.0 0.0 0	0 0 1 0 0 0 0 0 0 0 0 0 0 0 0 0	0 Yds 0 0 0 0 0 0 0 0 0 0 0 0 0	0 0 1 1 1 1 0 0 0 0 0 0 0 0	0 TD 0 0 0 0 0 0 0 0 0 0 0 0 0	0 0 0 0 PD FF 0 0 0 0 0 0 0	0 6 6 7 7 7 7 7 7 7 7 7 7 7 7 7	0 9 9 9 9 9 9 9 9 9 9 9 9 9
Game at Dal 1/4/15:1 Totals † Denotes NH 2012 Detroc Game StL 9/9 at SF 9/16 at Ten 9/23 Min 9/30 at Phi 10/14 at Chi 10/22 Sea 10/28 at Jax 11/4 at Chi 10/22 Ind12/2 at GB 12/9 at Ari 12/16 Ati 12/20 Totals 2010 Detroc Game at Chi 9/12 Phi 9/19 at Min 9/26 at GB 10/3 StL 10/10 at NYG 10/17 Was 10/31 NYJ 11/7 at Buf 11/14	W/L Common	P/S 1/1 1/1 1/1 1/1 1/1 1/1 1/1 1/1 1/1 1	3 3 3 3 3 4 5 3 4 7 2 1 2 2 2 2 1 2 0 2 5 0 6 1 3 4 1 5 3 4 7 7 1 8 4 3 3 5 3 5 3 5 3 5 3 5 3 5 3 5 3 5	3 me S 21212120220502111 24 S 164322431	0 A 0 0 0 0 0 0 0 0 0 0 0 0 0	2.0 2.0 2.0 5k 1.0 0.0 0.0 0.0 0.0 0.0 0.0 0.0 0.0 0.0	15.0 15.0 12.0 12.0 12.0 0.0 5.0 0.0 0.0 0.0 0.0 0.0 0	0 0 1nt 0 0 0 0 0 0 0 0 0 0 0 0 0	0 Yds 0 0 0 0 0 0 0 0 0 0 0 0 0	0 0 1 9 0 0 0 0 0 0 0 0 0 0 0 0 0	0 TD 0 0 0 0 0 0 0 0 0 0 0 0 0	0 0 0 0 0 0 0 0 0 0 0 0 0 0 0 0	0 6 6 7 7 7 7 7 7 7 7 7 7 7 7 7	0 Y ds 0 0 0 0 0 0 0 0 0 0 0 0 0
Game at Dal 1/4/15-1 Totals † Denotes NH 2012 Detro Game StL 9/9 at SF 9/16 at Ten 9/23 Min 9/30 at Phi 10/14 at Chi 10/22 Sea 10/28 at Jax 11/4 at Min 11/14 BB 11/18 Hou 11/22 Ind12/2 at GB 12/9 at Ari 12/16 Atl 12/22 Chi 12/30 Totals 2010 Detro Game at Chi 9/12 Phi 9/19 at Min 9/26 at GB 10/3 StL 10/10 at NYG 10/17 Was 10/31 NYJ 11/7 at Buf 11/14 at Dal 11/25	W/L U □ 0-1	P/S 1/1 1/1 Idcarc P/S P/S 1/1 1/1 1/1 1/1 1/1 1/1 1/1 1/1 1/1 1	3 3Ga T 2122212025061341 34 T 18433353384	3 3 me S 2 1 2 1 2 1 2 0 2 2 0 5 0 2 1 1 1 24 S 1 6 4 3 2 2 4 3 1 5 3	0 A 0 0 0 0 0 0 0 0 0 0 0 0 0	2.0 2.0 2.0 3 k 1.0 1.0 0.0 0.0 0.0 0.0 0.0 0.0 0.0 0.0	15.0 15.0 12.0 12.0 12.0 0.0 0.0 0.0 0.0 0.0 0.0 0.0	0 0 1nt 0 0 0 0 0 0 0 0 0 0 0 0 0	0 Yds 0 0 0 0 0 0 0 0 0 0 0 0 0	0 0 1 g 0 0 0 0 0 0 0 0 0 0 0 0 0	0 TD 0 0 0 0 0 0 0 0 0 0 0 0 0	0 0 0 0 0 0 0 0 0 0 0 0 0 0 0 0	0 6 6 7 7 7 7 7 7 7 7 7 7 7 7 7	0 0
Game at Dal 1/4/15-1 Totals † Denotes NH 2012 Detro Game StL 9/9 at SF 9/16 at Ten 9/23 Min 9/30 at Phi 10/14 at Chi 10/22 Sea 10/28 at Jax 11/4 at Chi 10/22 Sea 10/28 at Jax 11/4 at Min 11/11 GB 11/18 Hou 11/22 Ind12/2 at GB 12/9 at Ari 12/12 Chi 12/20 Totals 2010 Detro Game at Chi 9/12 Phi 9/19 at Min 9/26 at GB 10/3 StL 10/10 at NYG 10/17 Was 10/31 NYJ 11/7 at Buf 11/14 at Dal 11/21 NE 11/25 Chi 12/5 GB 12/12	W/L U □ 0-1 □ <	P/S 1/1 1/1 1/1 1/1 1/1 1/1 1/1 1/1 1/1 1	3 3 3 3 4 7 2 1 2 2 2 2 1 2 0 2 5 0 6 1 3 4 1 5 4 7 1 8 4 3 3 5 3 3 8 4 7 5 7 5 7 5 8 5 7 5 7 5 7 5 7 5 7 5 7 5	3 3 me S 21212022050211 24 S 1643224315331	0 A 0 0 0 0 0 0 0 0 0 0 0 0 0	2.0 2.0 2.0 3 k 1.0 1.0 0.0 0.0 0.0 0.0 0.0 0.0 0.0 0.0	15.0 15.0 12.0 12.0 12.0 0.0 5.0 0.0 0.0 0.0 0.0 0.0 0	0 0 1 1 1 0 0 0 0 0 0 0 0 0 0 0 0 0	0 Yds 0 0 0 0 0 0 0 0 0 0 0 0 0	0 0 1 1 0 0 0 0 0 0 0 0	0 TD 0 0 0 0 0 0 0 0 0 0 0 0 0	0 0 0 0 PD FF 0 0 0 0 0 0 0	0 6 7 7 7 7 7 7 7 7	0 Y ds 0 0 0 0 0 0 0 0 0 0 0 0 0

65 JOHN 65 SULLIVAN

Center // Notre Dame // Old Greenwich, Conn.

Ht./Wt.: 6-4/312 NFL Exp.: 11th (2nd Rams) GP/GS: 137/109, (Playoffs): (5/4) Birth Date: 8/8/1985 Acquired: FA-2017

TRANSACTIONS: Signed by the Rams as a free agent (4/5/17)... signed by the Washington Redskins as a free agent (9/27/16)... released by the Minnesota Vikings...originally entered the NFL as a sixth round (187th overall) draft pick by the Minnesota Vikings (4/27/08).

PRO: 11th-year center is in his second season with the Rams in 2018...has started 109-of-137 games in his career while being named PFWA First-Team All-Pro following the 2012 season...has played in five postseason contests, starting four.

2017 SEASON: Started 15 games at center...played a key role on the top-ranked scoring team in the league...all five offensive linemen started 16 games, including the postseason... **vs. Indianapolis (9/10):** Provided time for QB Jared Goff to throw for a career-best 306 yards...**at Jacksonville (10/15):** Made his 100th career start at center...played all 59 offensive snaps...**at Seattle (12/17):** Was a part of an offensive line that allowed RB Todd Gurley II to become the first player to post four touchdowns in a game this season...**at Tennessee Titans (12/24):** Helped pave the way for RB Todd Gurley who tallied 276 yards from scrimmage, the third highest mark in franchise history in a single game...**Wild Card vs. Atlanta (1/6/18):** Started at center...helped pave the way for RB Todd Gurley II who notched 101 yards rushing on 14 carries.

2016 SEASON: Played in 13 games, started one in his lone season in Washington...helped block for a Washington team that would go on to win the NFC East...**at Philadelphia (12/11):** Started at center...blocked for a Washington offense that would rush for 107 yards and two touchdowns.

2015 SEASON: Placed on injured reserve prior to the season with a back injury.

2014 SEASON: Played 16 games, starting all 16 games for the third-straight season and fourth time in his career...helped pave the way for Vikings RB Matt Asiata to finish third in the league with nine rushing touchdowns...**at St. Louis (9/7)**: Blocked for WR Cordarrelle Patterson to rush for 107 yards, the most rushing yards by a receiver in Vikings history...**vs. Atlanta (9/28)**: Paved the way for the Vikings to rush for 241 yards as a team with four touchdowns...also saw RB Jerick McKinnon run for 135 yards on 18 carries (7.5 avg.).

2013 SEASON: Started all 16 games for the second year in a row...**at Green Bay (10/24):** Helped to block RB Adrian Peterson's 146-yard rushing effort...**vs. Chicago (12/1):** Part of an offensive line that saw Adrian Peterson rush for a season-high 211 yards... **vs. Philadelphia (12/15):** Prominent part of an offensive line that paved the way for RB Matt Asiata rush for three touchdowns.

2012 SEASON: Started 16-of-16 games for the second time in his career...named PFWA First-Team All-Pro...part of an offensive line that helped RB Adrian Peterson run for 2,097 yards - the second-most in NFL history - en route to winning MVP, the first running back to win the award in six seasons...started at center in the club's Wild Card game at Green Bay...at Seattle (11/4): Helped pave the way for Adrian Peterson to rush for 182 yards and two touchdowns...at Green Bay (12/2): Part of an offensive line that helped Adrian Peterson tally 210 yards and a touchdown on the ground... at St. Louis (12/16): Helped Adrian Peterson

rush for a season-high 212 yards.

2011 SEASON: Played in 15 games, starting all 15 at center... helped the Vikings offense rush for 144.9 yards per game, the fourth-highest mark in the NFL...at Detroit (12/11): Paved the way for the Vikings to tally 269 yards and a touchdown on the ground.

2010 SEASON: Started all 14 games in which he played...**vs. Buffalo (12/5):** Helped block for Adrian Peterson to run for 107 yards and three touchdowns.

2009 SEASON: Started 16-of-16 games for the first time in his career...part of a Minnesota offense that ranked fifth in the NFL in total offense...paved the way for RB Adrian Peterson to rush for a Vikings-record 18 touchdowns...started at center in the team's Divisional Round win versus Dallas and NFC Championship Game match-up against New Orleans...vs. Cleveland (9/13): Blocked for Adrian Peterson's 180 yard and three rushing touchdown performance...vs. Detroit (11/15): Part of an offense line that helped Adrian Peterson rush for 133 yards and two touchdowns...NFC Championship vs. New Orleans (1/24/10): Helped block for Adrian Peterson to rush for 122 yards and three touchdowns on the ground.

2008 SEASON: Played in all 16 games as a rookie, playing a prominent role on special teams...played in the club's Wild Card match-up with the Eagles.

COLLEGE: Started 43-of-47 games at Notre Dame...started in the Fiesta Bowl as a sophomore and the Sugar Bowl as a junior... served as a captain his senior year for the Fighting Irish.

PERSONAL: Named Connecticut's Gatorade Player of the Year as a senior at Greenwich High School...played in the U.S. Army All-American Bowl following his senior season in high school... won three state titles as a wrestler...graduated from Notre Dame with a degree in marketing...is married to Ariel and they have one son, John Harris (Harry) Sullivan.

Sullivan's Career Games/Starts:

Year	Teams	GP/GS
2017	Los Angeles Rams	15/15
	Postseason	1/1
2016	Washington Redskins	13/1
2014	Minnesota Vikings	16/16
2013	Minnesota Vikings	16/16
2012	Minnesota Vikings	16/16
	Postseason	1/1
2011	Minnesota Vikings	15/15
2010	Minnesota Vikings	14/14
2009	Minnesota Vikings	16/16
	Postseason	2/2
2008	Minnesota Vikings	16/0
	Postseason	1/0
Totals		137/109
	Postseason	5/4



Cornerback // Kansas // Richardson, Texas

Ht./Wt.: 6-1/209 NFL Exp.: 11th (1st Rams) GP/GS: 135/121, (Playoffs): (8/8) Birth Date: 2/13/1986 Acquired: T(DEN)-2018

TRANSACTIONS: Traded to the Rams (3/14/18)...signed by Denver as an unrestricted free agent (3/12/14)...traded to New England (11/1/12)...signed by Tampa Bay as a first-round draft choice (20th overall) in the 2008 NFL Draft (7/25/08).

PRO: Pronounced UH-keeb TUH-leeb...an 11th-year cornerback who appeared in 135 career regular-season games (121 starts) and started eight playoff contests during his first 10 seasons with Tampa Bay (2008-12), New England (2012-13) and Denver (2014-16)...totaled 454 tackles (355 solo), 1.0 sack, 34 interceptions, 118 passes defensed, four forced fumbles and three fumble recoveries during his first 10 seasons in the NFL...posted the most interceptions (34) in the NFL among cornerbacks since he entered the league (2008) and is one of two players at his position to be selected to the Pro Bowl from 2014-18...ranks first in the NFL with 10 interceptions returned for touchdowns since becoming a regular starter in 2009 (ranks fourth all-time in NFL history)... named an Associated Press first-team All-Pro selection in 2016 for the first time in his career after recording 43 tackles (32 solo), three interceptions (86 yds., one TD) and 12 passes defensed for the Broncos...selected to his second-consecutive Pro Bowl in his first year with the Broncos in 2014 after ranking third in the NFL opponent quarterback rating (72.2) when targeted defensively, according to Pro Football Focus.

2017 SEASON: Talib earned his fifth-consecutive Pro Bowl nod, finishing the season with 31 tackles (23 solo), one interception (returned 103 yds. for a TD), seven passes defensed and one forced fumble...joined CB Champ Bailey (2004-07) and S John Lynch (2004-07) as the only three players to make the Pro Bowl in each of their first four seasons with the Broncos...one of two NFL cornerbacks to make the Pro Bowl in each of the last five seasons overall (Patrick Peterson, ARI)...vs. Los Angeles Chargers (9/11): Posted one solo tackle...vs. Dallas (9/17): Recorded a 103-yard interception return, the third-longest such play in NFL history...added three passes defensed...moved into sole possession of fourth place in league history with 10 career interceptions returned for a touchdown... at Buffalo (9/24): Tallied two solo tackles ... posted one pass defensed ... vs. Oakland (10/1): Notched four tackles (three solo)...vs. New York Giants (10/15): Saw action on defense...at Los Angeles Chargers (10/22): Posted two solo tackles...added one pass defensed... at Kansas City (10/30): Recorded three tackles (one solo)... at Philadelphia (11/5): Registered two solo stops...vs. New England (11/12): Started at CB...vs. Cincinnati (11/19): Tallied four solo tackles, one pass defensed and one forced fumble ... at Oakland (11/26): Started...at Miami (12/3): Suspended...vs. New York Jets (12/10): Assisted on one tackle...at Indianapolis (12/14): Recorded five tackles (three solo)... at Washington (12/24): Posted five tackles (three solo) and one pass defensed... vs. Kansas City (12/31): Had one tackle.

2016 SEASON: Talib earned his first career Associated Press All-Pro first-team honor and was named to his fourth consecutive Pro Bowl...finished the season with 43 tackles (32 solo), three interceptions (86 yds., one TD) and 12 passes defensed... joined Patrick Peterson and Richard Sherman as the only NFL cornerbacks to make the Pro Bowl in each of the last four years... **vs. Indianapolis (9/18):** Recorded his ninth career interception returned for a touchdown (46 yds.) - his Broncos franchise



record fifth interception return touchdown...**at Tampa Bay (10/2):** Intercepted a pair of passes (40 yds.) in his first game playing in the city where he was drafted.

2015 SEASON: Talib became one of four cornerbacks to be selected to the last three Pro Bowls with his third career nod after posting 45 tackles (39 solo), three interceptions (123. yds., two TDs) and 14 passes defensed...recorded 14 tackles (13 solo) and six passes defensed in Denver's three postseason contests...vs. Baltimore (9/13): Intercepted Ravens QB Joe Flacco and returned it 51 yards for his seventh-career pick-six... at Detroit (9/27): Blocked an extra point...at Cleveland (10/18): Intercepted Browns QB Josh McCown and returned it 63 yards for a touchdown...vs. Pittsburgh (1/17): Posted four solo tackles and two passes defensed in Denver's AFC Divisional Playoff Game...vs. New England (1/24): Tallied five tackles (four solo) and two passes defensed in Denver's AFC championship Game... vs. Carolina (2/7): Recorded five solo tackles and two passes defensed in Denver's AFC championship Game... vs. defensed in Denver's AFC Championship Game... vs. carolina (2/7): Recorded five solo tackles and two passes defensed in Denver's AFC championship Game... vs. Devente the context of the passes defensed in Denver's AFC championship Game... vs. Carolina (2/7): Recorded five solo tackles and two passes defensed in Denver's AFC championship Game... vs. Deventes Carolina (2/7): Recorded five solo tackles and two passes defensed in Denver's AFC championship Game... vs. Carolina (2/7): Recorded five solo tackles and two passes defensed in Denver's AFC championship Game... vs. Carolina (2/7): Recorded five solo tackles and two passes defensed in Denver's AFC championship Game... vs. Carolina (2/7): Recorded five solo tackles and two passes defensed in Denver's AFC championship Game... vs. Carolina (2/7): Recorded five solo tackles and two passes defensed in Denver's Super Bowl 50 victory.

2014 SEASON: Talib started 15 regular season games and earned his second-consecutive Pro Bowl selection after totaling 63 tackles (54 solo), four interceptions (62 yds.), 17 passes defensed, one sack (8 yds.) and one forced fumble...returned two of his interceptions for touchdowns to become the eighth Bronco with multiple interception returns for touchdowns in franchise history (single season)...at New York Jets (10/12): Secured the Broncos' win with a 22-yard interception return for a touchdown with 15 seconds remaining in the contest...at San Diego (12/14): Named AFC Defensive Player of the Week for his season-high eight tackles, one interception and three passes defensed in the team's win, becoming the first NFL cornerback and fourth player in 2014 to reach those marks in a single game...at Cincinnati (12/22): Picked off QB Andy Dalton and returned the interception 33 yards for a touchdown on Monday Night Football...vs. Oakland (12/28): Recorded his first career sack (8 yds.).

2013 SEASON: Talib started 13 games for the Patriots and earned his first career Pro Bowl selection in addition to being named second-team All-Pro by The *Associated Press...*totaled 44 tackles (35 solo), four interceptions (12 yds.), 14 passes defensed, one forced fumble and one fumble recovery in the regular season...

added five tackles (three solo) in two postseason starts... combined to make four interceptions in Weeks 2-4 to represent the second three-game interception streak of his career...vs. New York Jets (9/12): Matched his career-high with three takeaways (two INTs, one FF)...at Atlanta (9/29): Tied a career high with four passes defensed.

2012 SEASON: Talib started 9-of-10 games played with Tampa Bay and New England, splitting time between the two clubs after a mid-season trade...tallied 40 tackles (33 solo), two interceptions (59 yds.), 10 passes defensed and one fumble recovery on defense ... appeared in the season's first four games for the Buccaneers and recorded 21 tackles (20 solo), one interception and seven passes defensed...vs. Carolina (9/9): Blocked his first career punt in the season opener...traded to New England on Nov. 1 along with a 2013 seventh-round draft pick in exchange for a 2013 fourth-round selection...opened five-of-six regularseason games for the Patriots and registered 19 tackles (13 solo), one interception (59 yds.), two passes defensed and one fumble recovery...started both of New England's playoff games and contributed 10 tackles (9 solo) and one pass defensed...**vs**. Indianapolis (11/18): Intercepted Colts QB Andrew Luck and returned it 59 yards for a touchdown in his first game with the Patriots...vs. Houston (1/13): Posted a career-best 10 tackles (nine solo) in New England's AFC Divisional Playoff Game.

2011 SEASON: Talib opened all 13 games played for Tampa Bay and totaled 42 tackles (41 solo), two interceptions (55 yds., 2 TDs), 11 passes defensed and one forced fumble...**at Tennessee** (11/27): Scored on a 27-yard interception return and forced a fumble...placed on injured reserve (hamstring) on Dec. 19.

2010 SEASON: Talib started all 11 games he appeared in for the Buccaneers and made a career-high six interceptions (91 yds.)

to go along with 50 tackles (47 solo) and 11 passes defensed... named NFL Alumni Defensive Back of the Year, joining teammate Ronde Barber (2001) as the only players in franchise history to receive the honor...recorded interceptions in his first three games of the season...**at Aizona (10/31):** selected as NFC Defensive Player of the Week after posting two interceptions, including one returned 45 yards for a score...placed on injured reserve (hip) on Dec. 6.

2009 SEASON: Talib started 15 games for Tampa Bay and tallied a personal-best 69 tackles (62 solo), 15 passes defensed and one fumble recovery in addition to intercepting five passes.

2008 SEASON: Selected by Tampa Bay in the first round (20th overall) of the 2008 NFL Draft, Talib appeared in 15 games (two starts) as a rookie and contributed 27 tackles (19 solo), four interceptions (32 yds.) and nine passes defensed...**vs. Atlanta** (9/14): Recorded his first career interception.

COLLEGE: Talib opened 32-of-34 career games played at the University of Kansas and totaled 162 tackles, 13 interceptions, 43 passes defensed, two forced fumbles and two fumble recoveries for the Jayhawks...declared for the NFL Draft following his junior season after being named a consensus first-team All-American and unanimous first-team All-Big 12 Conference selection... named MVP of the 2008 Orange Bowl vs. Virginia Tech (1/3/08) after giving Kansas its first lead with a 60-yard interception returned for a touchdown.

PERSONAL: Talib attended Berkner High School in Richardson, Texas, where he was a first-team all-district and all-city defensive back... Aqib Talib was born on Feb. 13, 1986, in Cleveland, Ohio.

AQIB TALIB NFL STATISTICS

					REC	GULAR	SEASO	N							
	Tackles Interceptions Fumbles														
Year	Team	G/S	Total	Solo	Asst.	Sacks	Yards	Int.	Yards	Long	TD	PD	FF	FR	Yards
2008	Tampa Bay Bucs	15/2	27	19	8	0.0	0.0	4	32	19	0	9	0	0	0
2009	Tampa Bay Bucs	15/15	69	62	7	0.0	0.0	5	99	32	0	15	0	1	-5
2010	Tampa Bay Bucs	11/11	50	47	3	0.0	0.0	6	91	45t	1	11	0	0	0
2011	Tampa Bay Bucs	13/13	42	41	1	0.0	0.0	2	55	28t	2	11	1	0	0
2012	Bucs/Pats	10/9	40	33	7	0.0	0.0	2	59	59t	1	10	0	1	5
2013	New England Patriots	13/13	44	35	9	0.0	0.0	4	12	14	0	14	1	1	0
2014	Denver Broncos	15/15	63	54	9	1.0	8.0	4	62	33t	2	16	1	0	0
2015	Denver Broncos	15/15	45	39	6	0.0	0.0	3	123	63t	2	13	0	0	0
2016	Denver Broncos	13/13	43	32	11	0.0	0.0	3	86	46t	1	12	0	0	0
2017	Denver Broncos	15/15	31	23	8	0.0	0.0	1	103	103t	1	7	1	0	0
Totals	5	135/121	454	355	71	1.0	8.0	34	722	98t	10	118	4	3	0
					P	OSTSE	ASON								
			Tackle	es				Inte	rceptio	ns			Fur	nbles	

			Tackle	es				Inte	erceptio	ns			Fur	nbles	
Year	Team	G/S	Total	Solo	Asst.	Sacks	Yards	Int.	Yards	Long	TD	PD	FF	FR	Yards
2012	New England Patriots	2/2	10	9	1	0.0	0.0	0	0	0	0	1	0	0	0
2013	New England Patriots	2/2	5	3	2	0.0	0.0	0	0	0	0	0	0	0	0
2014	Denver Broncos	1/1	4	4	0	0.0	0.0	0	0	0	0	1	0	0	0
2015	Denver Broncos	3/3	14	13	1	0.0	0.0	0	0	0	0	6	0	0	0
Totals	6	8/8	33	29	4	0.0	0.0	0	0	0	0	6	0	0	0

Regular Season Single Game Highs:

Total Tackles – 9, vs. Carolina (11/14/10) Sacks – 1.0, vs. Oakland (12/28/14) Interceptions – 3, at Washington (10/4/09) Passes Defensed – 4, twice, last at Atlanta (9/29/13)

Postseason Single Game Highs:

Total Tackles – 10, vs. Houston (1/13/13, AFC Divisional Round) Passes Defensed – 2, three times, last vs. Carolina (2/7/16, Super Bowl 50) Additional Career Statistics: Blocked punt vs. Carolina (9/9/12)

AQIB TALIB GAME-BY-GAME



$\begin{array}{c c c c c c c c c c c c c c c c c c c $	2016 Denver Broncos Game W/L P/S T S A Sk Yds Int Yds Lg TD PD FF FR Yds CAR 9/8 W 1/1 1 0 1 0.0 0.0 0 0 0 1 0 0 0 0 1 0 </th
Totals 5-1115/15 31 23 8 0.0 0.0 1 103 103t 1 7 1 0 0 2015 Denver Broncos Game W/L P/S T S A Sk Yds Int Yds Lg TD PD FF FR Yds vs. Bal 9/13 W 1/1 3 2 1 0.0 0.0 1 51 51t 1 2 0 0 0 at KC 9/17 W 1/1 2 2 0 0.0 0 <td< td=""><td>Totals 9-7 13/13 43 32 11 0.0 0.0 3 86 46t 1 12 0 0 0 2012 Tampa Bay Buccaneers/New England Patriots Game W/L P/S T S A Sk Yds Int Yds Lg D PD FF FR Yds vs. Car 9/9 W 1/1 3 2 1 0.0 0 0 0 1 0 0 0 at NYG 9/16 L 1/1 8 0 0.0 0 0 0 1 0 0 0 at Dal 9/23 L 1/1 7 7 0 0.0 0 0 1 0</td></td<>	Totals 9-7 13/13 43 32 11 0.0 0.0 3 86 46t 1 12 0 0 0 2012 Tampa Bay Buccaneers/New England Patriots Game W/L P/S T S A Sk Yds Int Yds Lg D PD FF FR Yds vs. Car 9/9 W 1/1 3 2 1 0.0 0 0 0 1 0 0 0 at NYG 9/16 L 1/1 8 0 0.0 0 0 0 1 0 0 0 at Dal 9/23 L 1/1 7 7 0 0.0 0 0 1 0
at Cle 10/18 W 1/1 4 3 1 0.0 0.0 1 63 63t 1 2 0 0 0 vs. GB 11/1 W 1/1 1 1 0 0.0 0	at Sea 10/14 L 0/0 Inactive vs. NYJ 10/21 W 0/0 Inactive vs. Buf 11/11 W 0/0 Did Not Play vs. Ind 11/18 W 1/1 7 5 2 0.0 0.0 1 59 59t 1 1 0
Totals 12-415/15 45 39 6 0.0 0.0 3 123 63t 2 14 0 0 0 2015 Postseason Game W/L P/S T S A Sk Yds Int Yds Lg TD PD FF FR Yds vs. PIT 1/17/16†W 1/1 4 4 0 0.0 0 0 0 2 0 0 vs. NE 1/24/16#W 1/1 5 4 1 0.0 0 0 0 2 0	Totals 10/9 40 33 7 0.0 0.0 2 59 59t 1 9 0 1 5 2012 Postseason Game W/L P/S T S A Sk Yds Int Yds Lg TD PD FF FR Yds vs. Hou 1/13/13† W 1/1 10 9 1 0.0 <
† Denotes AFC Divisional Playoff Game; #AFC Championship Game; \$ Super Bowl 50 2014 Denver Broncos Game W/L P/S A Sk Yds Int Yds Lg TD PD FF FR Yds vs. Ind 9/7 W 1/1 4 0	2011 Tampa Bay Buccaneers Game W/L P/D PD FR Yds Game W/L P/D FF FR Yds VS. DET 9/11 1 1 1 1/1 A Sk K vids Int< Yds Yds VS. DET 9/11 1 1/1 4 Sk K vids Int< Yds Lg PD FF FR< Yds vs. DT 0/16 W 1/1 4 0
at SD 12/14 W 1/1 8 7 1 0.0 0.0 1 4 4 0 3 0 0 0 at Cin 12/22 L 1/1 4 3 1 0.0 0.0 1 33 33 1 3 0	Induced Reserve Totals 4-12 13/13 42 41 1 0.0 0.0 0.0 2.81 2 11 1 0 0.0 0 0.0 2.5 2.81 2 11 1 0 <t< td=""></t<>

AQIB TALIB GAME-BY-GAME CONT.



2013 New England Pa Game W/L P/S T		Sk Yds	Int Yds	Lg TD	PD FF FR Yds
at Buf 9/8 W 1/1 3			0 0	0 0	0 0 0 0
vs. NYJ 9/12 W 1/1 2			2 14	14 Ŭ	2 1 0 0
vs. TB 11/22 W 1/1 5	3 2	0.0 0.0	1 0	0 0	1 0 0 0
at Atl 9/29 W 1/1 2	1 1	0.0 0.0	1 -2	-2 0	4 0 0 0
at Cin 10/6 L 1/1 5	4 1	0.0 0.0	0 0	0 0	1 0 0 0
vs. NO 10/13 W 1/1 0	0 0	0.0 0.0	0 0	0 0	1 0 0 0
at NYJ 10/20 L		INACTI	VE		
vs. Mia 10/27 W		INACTI	VE		
vs. Pit 11/3 W		INACTI	VE		
at Car 11/18 L 1/1 5	5 0		0 0	0 0	$ \begin{array}{cccccccccccccccccccccccccccccccccccc$
vs. Den 11/24 W 1/1 4			0 0	0 0	
at Hou 12/1 W 1/1 3	3 0	0.0 0.0	0 0	0 0	1 0 0 0
vs. Cle 12/8 W 1/1 3			0 0	0 0	0 0 0 0
at Mia 12/15 L 1/1 2			0 0	0 0	$\begin{array}{cccccccc} 0 & 0 & 0 & 0 \\ 0 & 0 & 0 & 0 \\ 0 & 0 &$
at Bal 12/22 W 1/1 6			0 0	0 0	
vs. Buf 12/29 W 1/1 4	<u>4</u> 0		0 0	0 0	<u>0 0 0 0</u> 13 1 0 0
Totals 12-413/13 44	1 35 9	0.0 0.0	4 12	14 0	13 1 0 0
2013 Postseason					
Game W/L P/S T	S A	Sk Vde	Int Yds	La TD	PD FF FR Yds
vs. Ind 1/11/14† W 1/1 4			0 0	0 0	0 0 0 0
at Den 1/19/14# L 1/1 1	1 0		0 0	0 0	
Totals 1-1 2/2 5			0 0	0 0	
† Denotes AFC Divisional			• •	• •	
	i layon (Champion	onp Our	

TALIB'S INTERCEPTIONS BY QUARTERBACK

Quarterback	INTs
Jason Campbell	
Matt Ryan	
Geno Śmith	
Joe Flacco	
Andrew Luck	2
Jameis Winston	
Derek Anderson	1
Charlie Batch	1
Tom Brady	1
Jimmy Clausen	1
Andy Dalton	1
Jake Delhomme	
Josh Freeman	1

Quarterback INTs Max Hall 1 Matt Hasselbeck 1 Colin Kaepernick 1 Carson Palmer 1 Dak Prescott 1 Philip Rivers 1 Aaron Rodgers 1 Tony Romo 1 Matthew Stafford 1 Alex Smith 1	

2009 Tampa Bar Game W/L vs. Dal 9/13 L at Buf 9/20 L tws. NYG 9/27 L at Was 10/4 L at Wha 10/4 L vs. Car 10/18 L vs. GB 10/25 L vs. GB 11/8 W at Mia 11/15 L vs. NO 11/22 L at Atl 11/29 L at Car 12/6 L vs. NYJ 12/13 L	P/S 1/1 4 1/1 4 1/	F S 4 4 5 4 4 4 5 3 5 5 5 5 3 3 5 5 4 3 4 4	A 02010000100000000000000000000000000000	Sk Yds 0.0 0.0 0.0 0.0 0.0 0.0 0.0 0.0 0.0 0.0 0.0 0.0 0.0 0.0 0.0 0.0 0.0 0.0 0.0 0.0 0.0 0.0 0.0 0.0 0.0 0.0 0.0 0.0 Inactiv 0.0	0	Yds 0 0 61 0 23 15 0 0 0	Lg 0 0 32 0 23 15 0 0 0	TD 000000000000000000000000000000000000	2 0 1 3 1 0 1 1 1 0 1 1	FF 00000000000000000000000000000000000	0 0 0 0 0 0 0 0 0 0 0 0 0 0	Yds 0 0 0 0 0 0 0 0 0 0 0 0 0 0 0 0 0 0 0
at Sea 12/20 W at NO 12/27 W		65 76	1 1	0.0 0.0 0.0 0.0	0 0	0 0	0 0	0 0	0 1	0 0	0 0	0 0
vs. Atl 1/3/10 L		7 6	1	0.0 0.0	Ō	Ő	Ō	Ō	2	Ō	Ō	0
Totals 3-13	15/15 6	9 62	7	0.0 0.0	5	99	32	0	15	0	1	-5
2008 Tampa Ba		canoo	re									
Game W/L	P/S 1		Α	Sk Yds	Int	Yds	Lg	TD	PD	FF	FR	Yds
Game W/L at NO 9/7 L	P/S 1 1/0 1	ΓS 11	A 0	0.0 0.0	0	0	õ	0	0	0	0	0
Game W/L at NO 9/7 L vs. Atl 9/14 W	P/S 1 1/0 1 1/0 0	ΓS 11	Α	0.0 0.0 0.0 0.0	0 1							
Game W/L at NO 9/7 L vs. Atl 9/14 W at Chi 9/21 W	P/S 1 1/0 1 1/0 0 0/0	r s 1 1 0 0	A 0 0	0.0 0.0 0.0 0.0 Inactive	0 1 e	0 2	0 2	0	0 1	0	0	0
Game W/L at NO 9/7 L vs. Atl 9/14 W	P/S 1 1/0 1 1/0 0	r s 1 1 0 0 1 3	A 0	0.0 0.0 0.0 0.0	0 1	0	õ	0	0	0	0	0
Game W/L at NO 9/7 L vs. Atl 9/14 W at Chi 9/21 W vs. GB 9/28 W at Den 10/5 L vs. Car 10/12 W	P/S 1 1/0 1 1/0 0 0/0 1/0 4 1/0 1 1/0 3	r S 1 1 0 0 4 3 1 1 3 2	A 0 0 1 0	0.0 0.0 0.0 0.0 Inactive 0.0 0.0 0.0 0.0 0.0 0.0	0 1 0 0 1	0 2 0 0 11	0 2 0 0 11	0 0 0 0 0	0 1 0 0 2	000000	0 0 0 0 0	0 0 0 0 0
Game W/L at NO 9/7 L vs. Atl 9/14 W at Chi 9/21 W vs. GB 9/28 W at Den 10/5 L vs. Car 10/12 W vs. Sea 10/19 W	P/S 1 1/0 1 1/0 0 0/0 1 1/0 2 1/0 1 1/0 3 1/0 0	r S 1 1 0 0 4 3 1 1 3 2 0 0	A 0 0 1 0 1 0	0.0 0.0 0.0 0.0 Inactive 0.0 0.0 0.0 0.0 0.0 0.0 0.0 0.0	0 1 0 0 1 1	0 2 0 0 11 19	0 2 0 0 11 19	0 0 0 0 0 0	0 1 0 2 1	0 0 0 0 0 0 0	0 0 0 0 0 0	0 0 0 0 0 0 0
Game W/L at NO 9/7 L vs. Atl 9/14 W at Chi 9/21 W vs. GB 9/28 W at Den 10/5 L vs. Car 10/12 W vs. Sea 10/19 W at Data 10/26 L	P/S 1 1/0 1 1/0 0 0/0 1/0 4 1/0 1 1/0 3 1/0 0 1/0 2	S 1 1 0 0 4 3 1 1 3 2 0 0 2 2	A 0 0 1 0 1 0 0	0.0 0.0 0.0 0.0 Inactive 0.0 0.0 0.0 0.0 0.0 0.0 0.0 0.0 0.0 0.0	0 1 0 0 1 1 0	0 2 0 11 19 0	0 2 0 11 19 0	0 0 0 0 0 0 0	0 1 0 2 1 1	0 0 0 0 0 0 0 0	0 0 0 0 0 0 0 0	
Game W/L at NO 9/7 L vs. At1 9/14 W at Chi 9/21 W vs. GB 9/28 W at Den 10/5 L vs. Car 10/12 W vs. Sea 10/19 W at Dal 10/26 L at KC 11/2 W	P/S 1 1/0 1 1/0 0 1/0 2 1/0 1 1/0 3 1/0 3 1/0 0 1/0 2 1/1 1	r S 1 1 0 0 4 3 1 1 3 2 0 0 2 2 1 0	A 0 0 1 0 1 0 0	0.0 0.0 0.0 0.0 Inactive 0.0 0.0 0.0 0.0 0.0 0.0 0.0 0.0 0.0 0.0 0.0 0.0	0 1 0 0 1 1 0 0	0 2 0 11 19 0 0	0 2 0 11 19 0 0		0 1 0 2 1 1 1	0 0 0 0 0 0 0 0 0	0 0 0 0 0 0 0 0 0	
Game W/L at NO 9/7 L vs. Atl 9/14 W at Chi 9/21 W vs. GB 9/28 W at Den 10/5 L vs. Car 10/12 W vs. Sea 10/19 W at Data 10/26 L	P/S 1 1/0 1 1/0 0 0/0 1/0 4 1/0 1 1/0 3 1/0 0 1/0 2	S 1 1 0 0 4 3 1 1 3 2 0 0 2 2 1 0 2 2 1 0 2 2 1 0 2 2 1 0 2 2	A 0 0 1 0 1 0 0	0.0 0.0 0.0 0.0 Inactive 0.0 0.0 0.0 0.0 0.0 0.0 0.0 0.0 0.0 0.0	0 1 0 0 1 1 0	0 2 0 11 19 0	0 2 0 11 19 0	0 0 0 0 0 0 0	0 1 0 2 1 1	0 0 0 0 0 0 0 0	0 0 0 0 0 0 0 0	
Game W/L at NO 9/7 L vs. At1 9/14 W at Chi 9/21 W at Chi 9/24 W at Chi 9/24 W at Can 10/5 L vs. GB 9/28 W at Den 10/5 L vs. Car 10/12 W vs. Sea 10/19 W at Dat 10/26 L at KC 11/2 W vs. Min 11/16 W vs. No 11/30 W	P/S 1 1/0 1 1/0 2 1/0 2 1/0 1 1/0 2 1/0 2 1/0 2 1/1 1 1/0 2 1/1 1 1/0 2 1/1 5	S 1 1 1 1 0 4 3 1 3 1 1 3 2 2 4 0 0 2 2 1 0 2 2 1 0 0 2 2 1 0 2 2 1 0 0	A 0 0 1 0 1 0 0 1 0 1 2	0.0 0.0 0.0 0.0 Inactive 0.0 0.0 0.0 0.0 0.	0 1 0 0 1 1 0 0 0 0 0 0 0 0	0 2 0 11 19 0 0 0 0 0	0 2 0 11 19 0 0 0 0 0		0 1 0 2 1 1 1 0 1			
Game W/L at NO 9/7 L vs. Atl 9/14 W vat Den 10/5 L vs. GB 9/28 W at Den 10/5 L vs. Car 10/12 W vs. Sea 10/19 W at KC 11/2 W vs. Min 11/16 W at Car 12/2 W vs. NO 11/30 W	P/S 1 1/0 1 1/0 1 1/0 1 1/0 1 1/0 1 1/0 1 1/0 1 1/0 1 1/0 1 1/1 1 1/0 1 1/0 1 1/0 1 1/0 1 1/0 1 1/0 1 1/0 1 1/0 1 1/0 1 1/0 1	S 1 1 1 0 0 4 3 1 1 2 2 1 0 2 2 1 0 2 2 1 0 2 2 1 0 2 2 1 0 2 2 1 0 2 1 2 1 2 1	A 00 10 10 10 10 12 1	0.0 0.0 0.0 0.0 Inactive 0.0 0.0 0.0 0.0 0.	0 1 0 0 1 1 0 0 0 0 0 0 0 0	0 2 0 11 19 0 0 0 0 0 0 0	0 2 0 11 19 0 0 0 0 0 0		0 1 0 2 1 1 1 0 1 0			
Game W/L at NO 9/7 L vs. Atl 9/14 W vs. GB 9/28 W at Den 10/5 L vs. GB 10/15 L vs. Car 10/12 W vs. Sea 10/19 W at KC 11/2 W vs. No 11/130 W at Car 12/8 L at Atl 12/14 L	P/S 1 1/0 1 1/0 1 0/0 1 1/0 2 1/0 2 1/0 2 1/0 2 1/0 2 1/0 2 1/1 1 1/0 2 1/1 1 1/0 2 1/1 5 1/0 2 1/0 2 1/0 2 1/0 1 1/0 2 1/0 2 1/0 1 1/0 2 1/0 1 1/0 1 1/0 1 1/0 1	S 1 1 1 1 0 4 3 1 3 1 2 2 2 0 2 2 1 2 2 1 2 2 1 3 1 1 2 2 1 3 1 1	A 00 10 10 10 12 10	0.0 0.0 0.0 0.0 Inactive 0.0 0.0 0.0 0.0 0.	0 1 0 0 1 1 0 0 0 0 0 0 0 1	0 2 0 11 19 0 0 0 0 0 0 0 0 0	0 2 0 11 19 0 0 0 0 0 0 0 0 0		0 1 0 2 1 1 1 0 1 0 1			
Game W/L at NO 9/7 L vs. At1 9/14 W at Chi 9/21 W at Chi 9/24 W at Car 10/12 W vs. GB 9/28 W at Den 10/5 L vs. GB 9/28 W at Den 10/5 L vs. Scar 10/12 W vs. Sea 10/19 W at Dat 10/26 L at KC 11/2 W vs. Min 11/16 W at Det 11/23 W vs. No 11/30 W at Car 12/8 L at At1 12/14 L vs. SD 12/21 L	P/S 1 1/0 1 1/0 1 1/0 1 1/0 1 1/0 1 1/0 1 1/0 1 1/0 1 1/0 1 1/1 1 1/0 1 1/1 1 1/0 1 1/1 1 1/0 1 1/0 1 1/0 1 1/0 1	S 1 1 1 0 4 3 1 2 2 2 2 2 2 2 2 2 2 2 2 2 2 3 1 1 1	A 00 1010012100	0.0 0.0 0.0 0.0 Inactiv 0.0 0.0 0.0 0.0 0.0 0.0 0.0	0 1 0 0 1 1 0 0 0 0 0 0 0 0 0 0 0 0 0 0	0 2 0 11 19 0 0 0 0 0 0 0 0 0 0 0	0 2 0 11 19 0 0 0 0 0 0 0 0 0 0 0 0		0 1 0 0 2 1 1 1 0 1 0 1 1			
Game W/L at NO 9/7 L vs. Atl 9/14 W vs. GB 9/28 W at Den 10/5 L vs. GB 10/15 L vs. Car 10/12 W vs. Sea 10/19 W at KC 11/2 W vs. No 11/130 W at Car 12/8 L at Atl 12/14 L	P/S 1 1/0 1 1/0 1 0/0 1 1/0 2 1/0 2 1/0 2 1/0 2 1/0 2 1/0 2 1/1 1 1/0 2 1/1 1 1/0 2 1/1 5 1/0 2 1/0 2 1/0 2 1/0 1 1/0 2 1/0 2 1/0 1 1/0 2 1/0 1 1/0 1 1/0 1 1/0 1	S 1 1 0 4 3 1 2 2 0 2 1 2 2 2 1 1 1	A 00 10 10 10 12 10	0.0 0.0 0.0 0.0 Inactive 0.0 0.0 0.0 0.0 0.	0 1 0 0 1 1 0 0 0 0 0 0 0 1	0 2 0 11 19 0 0 0 0 0 0 0 0 0	0 2 0 11 19 0 0 0 0 0 0 0 0 0		0 1 0 2 1 1 1 0 1 0 1			

88 MICHAEL THOMAS

Wide Receiver // Southern Miss. // Chicago, Ill.

Ht./Wt.: 6-1/189 NFL Exp.: 3rd (3rd Rams) GP/GS: 23/1, (Playoffs): (0/0) Birth Date: 8/16/1994 Acquired: D6C-2016 (N<u>o. 206)</u>

TRANSACTIONS: Selected by Los Angeles in the sixth round (206th overall) of the 2016 NFL Draft (4/30/16).

PRO: Third-year pro has appeared in 23 games with one start... totaled 130 yards receiving on eight receptions.

2017 SEASON: Finished the regular season with five receptions for 93 yards in his sophomore campaign...at Jacksonville (10/15): Saw first action of the 2017 season, primarily on special teams...at Minnesota (11/19): Hauled in one catch for 12 yards... at Arizona (12/3): Recorded one kick return for 15 yards...vs. Philadelphia (12/10): Blocked Eagles P Donnie Jones punt and CB Blake Countess scooped it up and ran it 16 yards for a touchdown...vs. San Francisco (12/31): Made his first career start at wide receiver...led the team in receiving yards with three catches for 75 yards, including a 50-yard reception...Wild Card vs. Atlanta (1/6/18): Declared Inactive.

2016 SEASON: Played in 15 games as a rookie...became a significant contributor on special teams while racking up six special teams tackles...vs. Buffalo (10/9): Returned three kickoffs for 62 yards...recorded a special teams tackle...at New England (12/4): Saw action at wide receiver and on special teams... recorded three special teams tackles, giving him five on the season...vs. Atlanta (12/11): Caught his first NFL pass from QB Jared Goff for a 16 yard gain...returned six kickoffs for 118 yards, including a long of 41 yards...at Seattle (12/15): Caught one pass for six yards...Week 17 vs. Arizona (1/1): Hauled in a 15 yard reception...recorded his sixth special teams tackle of the season.

COLLEGE: As a senior in 2015, named honorable mention All-Conference USA...set a single-season school marks his senior campaign with 1,391 receiving yards and added 14 touchdown receptions...played in 13-of-14 games...tallied 71 receptions

for 19.6 ypc...had at least one touchdown catch in each of his final 10 games...notched 100-yard receiving games eight times, including a season-high 190 yards and two scoring grabs against Washington in the Zaxby's Heart of Dallas Bowl (12/26)...also had a 162-yard receiving game that included an acrobatic one-handed touchdown catch that was featured on ESPN's Top 10 plays at Louisiana Tech (11/28)...had a 155 receiving yard and three touchdown performance against North Texas (10/3)... ranks second at the school in career 100-yard games with the program with 10...first on the team in 20-plus yard plays with 34 (28 receptions, six kick returns) to go along with five touchdown grabs of 50 or more yards...in 2014, named All-Conference USA (Honorable Mention)...played in all 12 games on the season, made nine starts...tallied 592 receiving yards and 625 kickoff return yards for 1,217 all-purpose yards...finished the year with 592 yards receiving on 41 catches and five touchdowns...finished with a season-high two touchdowns...notched a pair of 100yard receiving games...notched six games with 100 or more allpurpose yards, including a pair of 200+ games – Louisiana Tech (222) and Middle Tennessee (207)...in 2013, attended Dodge City Community College...led DCCC with 42 receptions for 709 yards (70.9 yards per game/16.9 average) with three touchdowns in 10 games ... named Honorable Mention All-American... in 2012, attended College of Dupage as a freshman.

PERSONAL: Lettered at DuSable High School in Chicago, Ill....helped the Panthers to the State Playoffs as a senior... named first-team All-District as a junior and senior...scored 29 touchdowns combined as a junior and senior...as a senior, notched six touchdowns in a game against Carver HS...son of Lisa Wilson and Michael Thomas...has an older brother, Nate Brown...majored in interdisciplinary studies.

MICHAEL THOMAS NFL STATISTICS

					NFL S	TATISTIC	s					
			Red	ceiving				Kicko	ff Returns			
Year	Team	G/S	No.	Yards	Avg.	Long	TD	Att.	Yards	Avg.	Long	TD
2016	Los Angeles Rams	15/0	3	37	12.3	16	0	9	180	20.0	41	0
2017	Los Angeles Rams	8/1	5	93	18.6	50	0	1	15	15.0	15	0
Totals	·	23/1	8	130	16.3	50	0	10	195	19.5	41	0

Additional Career Statistics: Special Teams Tackles: RAMS: 2016 (6), 2017 (1), Total: (7).

95 WESTBROOKS

Defensive Line // West Texas A&M // Oakland, Calif.

Ht./Wt.: 6-4/287 NFL Exp.: 5th (5th Rams) GP/GS: 51/11, (Playoffs): (1/1) Birth Date: 11/15/1990 Acquired: UDFA-2014

TRANSACTIONS: Signed a contract extension with the Rams (9/11/17)...signed to Rams active roster (8/29/14)...signed with the Rams as an undrafted rookie free agent (5/12/14).

PRO: Fifth-year pro has played in 51 games with 11 starts, including Weeks 13-17 and the Wild Card round at nost tackle... collected 115 tackles (64 solo), 4.0 sacks, and one defensive touchdown in his career.

2017 SEASON: Finished the regular season with 28 tackles (16 solo) and 5.0 sacks...also notched seven TFL and one pass defensed...vs. Indianapolis (9/10): Recorded three tackles (two solo)...also tallied 1.0 sack...vs. Washington (9/17): Logged one solo tackle and one pass defensed...vs. Arizona (10/22): Tallied two tackles (one solo)...recorded 1.0 sack and one quarterback hit...vs. Houston (11/12): Started at defensive tackle...tallied four tackles (two solo)...recorded one tackle for loss...at Minnesota (11/19): Tallied three tackles (two solo)...also had 1.0 sack...at Seattle (12/17): Started at nose tackle...tallied one tackle for loss...at Tennessee (12/24): Notched one assisted tackle and one quarterback hit...Wild Card vs. Atlanta (1/6/18): Started at nose tackle...tallied three tackles (two solo).

2016 SEASON: Saw action in all 16 games while making two starts at defensive end...posted career-highs in tackles (46), solo tackles (26), assisted tackles (20), passes defensed (2), and scored his first touchdown of his career...at Tampa Bay (9/25): Recorded his first career touchdown after recovering a fumble 77 yards to the end zone...also racked up five tackles (one solo), and three quarterback pressures...at Arizona (10/2): Made his first career start...recorded three tackles (one solo)...pressured the guarterback three times....contributed to a defense that forced five turnovers...vs. Buffalo (10/9): Started his second consecutive game at defensive end...sacked quarterback Tyrod Taylor for a five yard loss...marked his first sack of the season, and third of his career...recorded two tackles (one solo), had one pass defensed, and pressured the quarterback five times...vs. New York Giants (10/23): Registered five tackles (one solo)...recorded two hits on QB Eli Manning...vs. Carolina (11/6): Recorded four tackles (one solo) and one pass defensed...vs. Atlanta (12/11): Recorded four solo tackles...pressured and hit QB Matt Ryan once.

2015 SEASON: Played in 11 games...notched 30 tackles (17 solo) and 2.0 sacks...**vs. Tampa Bay (12/17):** Saw action on defense and special teams...notched a personal best six tackles (four solo)...**vs. Chicago (11/15):** Made four tackles (one solo)...

at Minnesota (11/8): Registered two tackles (one solo)...tallied two quarterback pressures and one quarterback hit...vs. San Francisco (11/1): Registered a sack for the second consecutive week...also made two tackles and was credited with a quarterback pressure and a quarterback hit...vs. Cleveland (10/25): Recorded his first career sack for a loss of eight yards...also made two tackles (one solo) and had two quarterback hits...at Green Bay (10/11): Declared inactive...at Arizona (10/4): Made three tackles (two solo) and had one quarterback hit...vs. Pittsburgh (9/27): Made two solo tackles and had one quarterback pressure...at Washington (9/20): Saw action on defense...made three tackles (two solo)...also had one quarterback pressure...vs. Seattle (9/13): Saw action at defensive end, recorded three tackles (one solo)...also had one quarterback pressure.

2014 SEASON: Played in six games...at Tampa Bay (9/14): Made his NFL debut...saw action on defense and special teams...tallied one assisted tackle...vs. Dallas (9/21): Saw action on defense... recorded four tackles (one solo)...at Philadelphia (10/5): Saw action at defensive end and on special teams...registered four tackles (three solo)...also had three quarterback pressures and one hit...vs. Denver (11/16): Saw action on defense and special teams...made two tackles (one solo) on defense...at San Diego (11/23): Saw action on defense and special teams...recorded one assisted tackle.

COLLEGE: Earned first team all-conference honors as he led the team with 19.5 tackles for loss...was second in the conference in tackles for loss and led the team with 10 quarterback hurries... in 2012, was named the Ron Lenz Division II National Defensive Player of the Year as he had 19.5 sacks, coming within one sack of the NCAA Division II record, and as he earned multiple All-America accolades...began collegiate career at Sacramento City College where he earned all-league honors all-conference accolades and all-state in 2011.

PERSONAL: Played at Franklin High School where he earned all-league and all-conference honors...also participated in track and field as he threw the shot put and discus...mother is Trisha Warren...has seven siblings...majored in nursing with a business minor at West Texas A&M...participated in many community events, including the 6th Annual Playground Build at Marygrove, St. Louis Rams Training Academy Youth Camp and the United Way Kickoff for Charity Luncheon...has three children, Karina, Elijah and London.

ETHAN WESTBROOKS NFL STATISTICS

					R	EGULAI	R SEAS	SON							
	Tackles Interceptions Fumbles														
Year	Team	G/S	Total	Solo	Asst.	Sacks	Yards	Int.	Yards	Long	TD	PD	FF	FR	Yards
2014	St. Louis Rams	6/0	12	5	7	0.0	0.0	0	0	0	0	0	0	0	0
2015	St. Louis Rams	13/0	30	17	13	2.0	11.0	0	0	0	0	0	0	0	0
2016	Los Angeles Rams	16/2	46	26	20	2.0	7.0	0	0	0	1	2	0	1	77
2017	Los Angeles Rams	16/9	28	16	12	4.0	20.0	0	0	0	0	1	0	0	0
Totals	•	51/11	116	64	52	8.0	38.0	0	0	0	1	3	0	1	77
					F	POSTSE	EASON								
			Tackle	es				Inte	erceptio	ns			Fur	nbles	
Year	Team	G/S	Total	Solo	Asst.	Sacks	Yards	Int.	Yards	Long	TD	PD	FF	FR	Yards
<u>2017</u>	RAMS	1/1	3	2	1	0.0	0.0	0	0	0	0	0	0	0	0
Totals		1/1	3	2	1	0.0	0.0	0	0	0	0	0	0	0	0

ETHAN WESTBROOKS GAME-BY-GAME



$\begin{array}{cccccccccccccccccccccccccccccccccccc$	A Sk Yds Int Yds Lg TD PD FF FR Yds 1 1.0 6.0 0	$ \begin{array}{ c c c c c c c c c c c c c c c c c c c$
2017 Postseason Atl 1/6/18 L P/S 3 2 Totals 0-1 1/0 3 2	1 0.0 0.0 0 0 0 0 1 0 0 0 1 0.0 0.0 0 0 0 0 1 0 0 0	
	A Sk Yds Int Yds Lg TD PD FF FR Yds 2 0.0 0.0 0 0 0 0 0 0 0 0	2014 St. Louis Rams Game W/L P/S T S A Sk Yds Int Yds Lg TD PD FF FR Yds Min 9/7 L Inactive
at Was 9/20 L 1/0 3 2 Pit 9/27 L 1/0 2 2	1 0.0 0.0 0 0 0 0 0 0 0 0 0 0 0.0 0.0 0 0 0	at TB 9/14 W 1/0 1 0 1 0.0 0.0 0 0 0 0 0 0 0 0 0 0 0 0
at Ari 10/4 W 1/0 3 2 at GB 10/11 L Cle 10/25 W 1/0 2 1 SF 11/1 W 1/0 2 0	1 0.0 0.0 0 0 0 0 0 0 0 0 0 Inactive 1 1.0 8.0 0 0 0 0 0 0 0 0 0 2 1.0 3.0 0 0 0 0 0 0 0 0	at Phi 10/5 L 1/0 4 3 1 0.0 0.0 0
at Min 11/8 L 1/0 2 1 Chi 11/15 L 1/0 4 1 at Bal 11/22 L 1/0 1 1	1 0.0 0.0 0 0 0 0 0 0 3 0.0 0.0 0 <td< td=""><td>at SF 11/2 W Inactive at Ari 11/9 L Inactive Den 11/16 W 1/0 2 1 1 0.0 0<</td></td<>	at SF 11/2 W Inactive at Ari 11/9 L Inactive Den 11/16 W 1/0 2 1 1 0.0 0<
at Cin 11/29 L 0/0 Ari 12/6 L 0/0 0 0	Inactive 0 0.0 0.0 0 0 0 0 0 0 0 0 0	at SD 11/23 L 1/0 1 0 1 0.0 0.0 0 0 0 0 0 0 0 0 0 0 0 0
TB12/17 W 1/0 6 4 at Sea 12/27 0/0 0/0 0 0	0 0.0 0.0 0 0 0 0 0 0 2 0.0 0.0 0 <td< td=""><td>at Was 12/7 W Inactive Ari 12/11 L Inactive NYG 12/21 L Inactive at Sea 12/28 L Inactive</td></td<>	at Was 12/7 W Inactive Ari 12/11 L Inactive NYG 12/21 L Inactive at Sea 12/28 L Inactive
	13 2.0 11.0 0 </td <td>Totals 6-10 6/0 12 5 7 0.0 0.0 0</td>	Totals 6-10 6/0 12 5 7 0.0 0.0 0



77 ANDREW WHITWORTH

Tackle // LSU // Monroe, La.

Ht./Wt.: 6-7/330 NFL Exp.: 13th (2nd Rams) GP/GS: 183/179, (Playoffs): (7/7) Birth Date: 12/12/1981 Acquired: FA-2017

TRANSACTIONS: Signed with Rams as a free agent (3/9/17)... signed contract extension with Bengals (9/23/15)...signed contract extension with Bengals (8/31/11)...signed contract extension with Bengals (7/27/08)...signed with Bengals (7/29/06)...selected by Cincinnati in the second round of 2006 NFL Draft (55th overall)... and named to the PFWA All-NFL Team in 2017.

PRO: 13th-year pro has competed in 183 games with 179 starts...four-time NFL Pro Bowler (2013, 2016, 2017, 2018)... named to the Associated Press All-Pro team in 2015...recorded three seasons with allowing only 1.0 sack or less (2007, 2014, 2016)...registered eight seasons (2006-2007, 2009, 2011-2015) in which his pass blocking has produced a 1,000 yard receiver (T.Houshmandzadeh: 2006 & 2007; C.Johnson: 2006, 2007, 2009; A.Green: 2011 & 2013, B. Green-Ellis: 2012; J. Hill: 2014)... registered five seasons in which he blocked for three different 1,000-yard rushers (R.Johnson: 2006, C.Benson: 2009-2011, B.Green-Ellis: 2012, T. Gurley: 2017)).

2017 SEASON: Key part of the offensive line that helped the offense post 51 touchdowns...all five offensive linemen started 16 games, including the postseason...named Pro Bowl alternate...at **San Francisco (9/21):** Played all 67 offensive snaps, and paved the way for RB Todd Gurley who scored three total touchdowns... at **Dallas (10/1):** Played all 69 offensive snaps...helped give QB Jared Goff time in the pocket to throw for 255 yards and two touchdowns...at **New York Giants (11/5):** Goff had zero hits or sacks and threw for 311 yards and four touchdowns...at **Seattle (12/17):** Was a part of an offensive line unit that allowed RB Todd Gurley II to amass 180 yards from scrimmage and four touchdowns...at **Tennessee (12/24):** Helped pave the way for RB Todd Gurley who tallied 118 yards rushing and 158 receiving yards...**Wild Card vs. Atlanta (1/6/18):** Started at left tackle... helped pave the way for RB Todd Gurley II to arries.

2016 SEASON: Started all 16 regular season games at left tackle... earned a Pro Bowl nod for the second-consecutive season, third time in his career...**at New York Jets (9/11):** Contributed to an offensive line unit that helped QB Andy Dalton throw for 366 yards...**at Pittsburgh (9/18):** Blocked the blindside of QB Andy Dalton to produce 366 yards through the air...**vs. Denver (9/25):** Blocked for a rushing attack that totaled 143 net yards...**vs. Miami (9/29):** Helped the offense control possession for 38:02.

2015 SEASON: Started at left tackle in all 16 regular season games, including one playoff start in an AFC Wild Card matchup versus Pittsburgh...received Pro Bowl honors for the second time in his career...named to the All-Pro team by the Associated *Press...vs.* **San Diego (9/20):** Recorded second-straight game without allowing a sack...paved the way for an offensive unit to produced a 175-yard rushing output...vs. Kansas City (10/4): Contributed to an offensive line that allowed no sacks...helped guide Bengals to their first game in franchise history with more than 300 net passing yards (321) and four rushing touchdowns... vs. Seattle (10/11): Helped lead the rally from a 24-7 fourthquarter deficit as Bengals became first team since Week 15 of the 2010 season to win after trailing by 17 or more in the final period. **2014 SEASON:** Started 16 games at left tackle including an

2014 SEASON: Started 16 games at left tackle, including an AFC Wild Card playoff contest at Indianapolis...named first-team



All-Pro by Peter King's *Monday Morning QB* and second-team All-Pro by *The Associated Press...*part of the protection that allowed no sacks in the first three games of the season, for first time in franchise history...helped lead a pass protection unit that helped the Bengals rank third in NFL in fewest sacks allowed (23) and least sack yardage allowed (130)...supported a rushing attack that ranked sixth in the league with 134.2 yards per game... **vs. Baltimore (10/26):** Helped power the way for three 1-yard touchdown runs in goal line situations, including the game-winning touchdown by QB Andy Dalton on fourth-and-1 play late in fourth quarter...**at Cleveland (12/14):** Contributed to an offense that powered 244 rushing yards, the highest rushing yardage total for the Bengals since Nov. 28, 2004 vs. Cleveland (253 yards)...**vs. Denver (12/22):** Paved the way for the offense to produce 207 rushing yards in a playoff-clinching win.

2013 SEASON: Started all 14 regular season games he appeared in, starting at left tackle and left guard positions, including the Wild Card playoff match-up against San Diego...vs. New York Jets (10/27): Contributed to pass protection that allowed only one sack, as QB Andy Dalton threw a career-best five touchdown passes...vs. San Diego (1/5/14): Aided a 439-yard offensive output in the AFC Wild Card playoffs.

2012 SEASON: Selected to the Pro Bowl for the first time in his career...helped RB BenJarvus Green-Ellis post an NFL-leading 14 conversions on third-and-1 rushing plays, with only one failure to convert...part of the run-blocking effort for Green-Ellis to gain at least 100 yards four times in a five-game stretch, only second instance of a Bengals back getting four 100-yarders in five games.**2011 SEASON:** Started at left tackle in every regular season game, and the AFC Wild Card playoff contest at Houston.

2010 SEASON: Started all 16 games at the left tackle position... helped Cincinnati's offense rank second in the AFC and sixth in the NFL in fewest sacks allowed per passing attempt (one every 22.07 passing attempts).

2009 SEASON: Voted by teammates as a team captain...guided team to a single-season record of eight games with a 100-yard rusher, including an individual club mark of six by RB Cedric Benson...at Baltimore (10/11): Assisted RB Cedric Benson (27-for-120) to become first player in 40 games to rush for 100 yards against Baltimore...vs. Chicago (10/25): Paved the way for RB Cedric Benson's career-high 189 rushing yard output, while also aiding a sack-free performance up front...vs. New York Jets (1/9/10): Guided RB Cedric Benson to a Bengals postseason-record 169 rushing yards in an AFC Wild Card playoff game.

2008 SEASON: Started the first 10 games at left guard, but suffered a season-ending ankle injury in Week 11 vs. Philadelphia.

2007 SEASON: Started all 16 games of the regular season at both left tackle and left guard...played on 1,041-of-1,047 offensive team snaps (99.4 percent) as Bengals set club record for fewest sacks allowed (17).

2006 SEASON: Veterans' injuries opened the door for the rookie to make 12 starts among his 16 games played...made 10-of-12 starts at left tackle...**vs. Cleveland (9/17):** Earned first professional start in his second career game, opening at left guard.

COLLEGE: A pillar of the LSU offensive line from 2002-05, Whitworth never missed a game or a practice due to injury... closed career with the second-most starts (52) in NCAA Division I...played primarily left tackle and was credited with no sacks allowed as a senior, and only one as a junior...earned All-SEC first-team honors as both a junior and senior, including a consensus nod as a senior...started every game as a sophomore in 2003 as LSU won the BCS national championship with a 13-1 mark...spent five years at LSU, including 2001 redshirt.

PERSONAL: Hometown is West Monroe, La...led West Monroe High School to three Class 5A state football titles, as a freshman, sophomore and senior...graduated from LSU in December 2005 with degree in general studies...former junior tennis champion in Louisiana, and is also an excellent golfer...a Bengals leader in community service, working through his BigWhit 77 Foundation... hosts a fund-raising golf tournament in Louisiana, and enjoys serving as a motivational speaker to youth groups, and is known for having personally reached out to families in need... married to his wife Melissa, with four children (twins Sarah and Drew, Michael, and Katherine).

Whitworth's Career Games/Starts:

Year	Teams	GP/GS
2017		15/15
2017	Los Angeles Rams	
	Postseason	1/1
2016	Cincinnati Bengals	16/16
2015	Cincinnati Bengals	16/16
	Postseason	1/1
2014	Cincinnati Bengals	16/16
	Postseason	1/1
2013	Cincinnati Bengals	14/14
	Postseason	1/1
2012	Cincinnati Bengals	16/16
	Postseason	1/1
2011	Cincinnati Bengals	16/16
	Postseason	1/1
2010	Cincinnati Bengals	16/16
2009	Cincinnati Bengals	16/16
	Postseason	1/1
2008	Cincinnati Bengals	10/10
2007	Cincinnati Bengals	16/16
2006	Cincinnati Bengals	16/12
Totals		183/179
	Postseason	7/7



TRANSACTIONS: Signed with the Rams as an undrafted free agent (5/7/15).

2017 SEASON: vs. Indianapolis (9/10): Saw action on five offensive and eight special teams plays...vs. San Francisco (12/31): Made his first career start at left tackle...played all 65 offensive snaps...Wild Card vs. Atlanta (1/6/18): Saw action on special teams.

2016 SEASON: Placed on reserve/injured (10/2/16).

2015 SEASON: played in five games...placed on reserve/injured (11/17/15).

COLLEGE: Appeared in 45 career games with 29 starts...as a senior, started all 12 games at left tackle...helped lead Marlon Mack to just the fourth 1,000-yard rushing season in school history and a school and conference record 275 yards vs. Western Carolina (8/30)...started all 12 games at left tackle as a

junior...saw action in eight games as a sophomore with five starts at left tackle...earned first-team all-Central Florida and all-Orange County as a senior at Evans High School in Orlando...was born in Jamaica and moved to the U.S. in the ninth grade...graduated in December (2014) with a degree in communications.

Williams' Career Games/Starts:

Year	Teams	GP/GS
2017	Los Angeles Rams	16/1
	Postseason	1/0
2016	Los Angeles Rams	Injured Reserve
<u>2015</u>	St. Louis Rams	5/0
Totals		21/1
	Postseason	1/0

52 RAMIK WILSON

Linebacker // Georgia // Tampa, Fla.

Ht./Wt.: 6-2/238 NFL Exp.: 4th (1st Rams) GP/GS: 30/17, (Playoffs): (2/1) Birth Date: 8/19/1992 Acquired: FA-2018

TRANSACTIONS: Joined the Rams as an unrestricted free agent (3/22/18)...declared a free agent (3/14/18)...added to Kansas City Active Roster (10/18/16)...signed to Kansas City Practice Squad (9/6/16)...released by Kansas City (9/4/16)...signed by Kansas City as a fourth-round draft choice, 118th overall (5/11/15).

PRO: Pronounced ra-MEEK...fourth-year pro has played with 30 regular season games with 17 starts in three seasons with the Chiefs...Totaled 88 tackles, six tackles for loss, four fumble recoveries, forced one fumble and intercepted one pass with a six-yard return.

2017 SEASON: Played in eight games with four starts...totaled 15 tackles (14 solo) on the season with three tackles for loss... recovered one fumble and returned it 11 yards...vs. Philadelphia (9/17): Started...registered four tackles (four solo)...posted two tackles for loss...at Los Angeles Chargers (9/24): Started... recorded three tackles (three solo) and one tackle for loss... at Denver (12/31): Posted a season-high eight tackles (seven solo)...returned one fumble 11 yards.

2016 SEASON: Signed to the Chiefs active roster from practice squad on 10/18...started remaining 11 contests of season... recorded 76 tackles (61 solo)...tallied three passes defensed... forced one fumble, recovered two fumbles...vs. New Orleans (10/23): Earned first start of the season...posted eight tackles (three solo)...at Indianapolis (10/30): Posted three tackles (two solo)... recovered one fumble for no yards...vs. Jacksonville (11/6): Recorded five tackles (five solo)...posted on tackle for loss...snared

first-career interception and returned it six yards...at Carolina (11/13): Posted five tackles (three solo)...vs. Tampa Bay (11/20): Tallied eight tackles (seven solo)...added on tackle for loss...at Denver (11/27): Registered five tackles (two solo)...at Atlanta (12/4): Recorded eight solo tackles...vs. Oakland (12/8): Recorded eight tackles (six solo)...tallied one pass defensed...vs. Tennessee (12/18): Added seven tackles, all solo...recovered one fumble for no yards...vs. Denver (12/25): Totaled six tackles (five solo)...at San Diego (1/1/17): Posted a career-best 13 tackles (11 solo)... added one tackle for a two-yard loss...added one pass defensed...vs. Denver vs. Pittsburgh (1/15): Started Divisional Round game...tallied 15 tackles (eight solo)...added one tackle for a three-yard loss.

2015 SEASON: Played in 10 games with two starts...totaled 20 tackles (13 solo)...recovered one fumble...**at Cincinnati (10/4):** Made his first NFL tackle...finished game with eight tackles (four solo)...**vs. Chicago (10/11):** Earned first-career start...tallied four tackles (two solo)...recovered one fumble for no yards...**at Minnesota (10/18):** Started...tallied eight tackles (seven solo).

COLLEGE: Played in 44 games (25 starts) at Georgia...recorded 253 tackles (138 solo), including 6.0 sacks, 19 tackles for loss, two forced fumbles, one fumble recovery, four passes defensed and 13 QB pressures... Majored in communication studies.

PERSONAL: Two-way starter at Thomas Jefferson High School (Tampa, Fla.) as an inside linebacker on defense, a tight end on offense and served as the team's punter.

RAMIK WILSON NFL STATISTICS



	REGULAR SEASON														
	Tackles Interceptions Fumbles /ear Team G/S Total Solo Asst. Sacks Yards Int. Yards Long TD PD FF FR Yards														
Year	Team	Asst.	Sacks `	Yards	Int.	Yards	Long	TD	PD	FF	FR	Yards			
2015	Kansas City Chiefs	11/2	20	13	7	0.0	0.0	0	0	0	0	0	0	1	0
2016	Kansas City Chiefs	11/11	76	61	15	0.0	0.0	1	6	6	0	3	1	2	0
2017	Kansas City Chiefs	8/4	15	14	1	0.0	0.0	0	0	0	0	0	0	1	11
Totals	·	30/17	111	88	23	0.0	0.0	1	6	6	0	3	1	4	11

	POSTSEASON														
	Tackles Interceptions Fumbles														
Year	Team	G/S	Total	Solo	Asst.	Sacks `	Yards	Int.	Yards	Long	TD	PD	FF	FR	Yards
2015	Kansas City Chiefs	1/0	0	0	0	0.0	0.0	0	0	0	0	0	0	0	0
2016	Kansas City Chiefs	1/1	15	8	7	0.0	0.0	0	0	0	0	0	0	0	0
2017	Kansas City Chiefs	0/0	0	0	0	0.0	0.0	0	0	0	0	0	0	0	0
Totals	;	2/1	15	8	7	0.0	0.0	0	0	0	0	0	0	0	0

Regular Season Single Game Highs:

Total Tackles – 13, at Los Angeles Chargers (1/1/17) Tackles For Loss – 2, vs. Philadelphia Eagles (9/17/17) Interceptions – 1, vs. Jacksonville Jaguars (11/6/16) Passes Defensed – 1, three times, last at Los Angeles Chargers (1/1/17)

Postseason Single Game Highs:

Total Tackles – 15, vs. Pittsburgh (1/15/17) Tackles For Loss – 1, vs. Pittsburgh (1/15/17)

RAMIK WILSON GAME-BY-GAME



2017 Kansas City Chiefs Game W/L P/S T S at NE 9/7 W 1/1 0 0 Phi 9/17 W 1/1 4 4 at LAC 9/24 W 1/1 3 3 Was 10/2 W 1/0 0 0 at Hou 10/8 W 0/0 0 at Oak 10/19 L 0/0 0 at Dal 11/5 L 0/0 10	0 0.0 (0 0.0 (0 0.0 (0 0.0 (0 0.0 (Ina Ina Ina Ina	Yds Int Yds 0.0 0 0 0.0 0 0 0.0 0 0 0.0 0 0 ctive ctive ctive ctive ctive ctive	Lg TD 0 0 0 0 0 0 0 0	PD FF 0 0 0 0 0 0 0 0	FR Yds 0 0 0 0 0 0 0 0 0 0
at NYG 11/19 L 1/0 0 0 Buf 11/26 L 1/0 0 0 at NYJ 12/3 L 1/0 0 0 Oak 12/10 W 0/0 LAC 12/16 W 0/0 Mia 12/27 W 0/0	0 0.0 (0 0.0 (0 0.0 (Ina Ina Ina	0.0 0 0 0.0 0 0 0.0 0 0 ctive ctive ctive			
at Den 12/31 W 1/1 8 7 Totals 10-6 8/4 15 14		0.0 0 0 0.0 0 0	0 0 0 0	0 0 0 0	1 11 1 11
$\begin{array}{c c c c c c c c c c c c c c c c c c c $	0 0.0 (0 0.0 (0 0.0 (4 0.0 (2 0.0 (1 0.0 (1 0.0 (1 na Ina Ina Ina	Yds Int Yds 0.0 0 0 0.0 0 0 0.0 0 0 0.0 0 0 0.0 0 0 0.0 0 0 0.0 0 0 0.0 0 0 0.0 0 0 0.0 0 0 ctive ctive ctive ctive Not Play Not Play	Lg TD 0 0 0 0 0 0 0 0 0 0 0 0 0 0	PD FF 0 0 0 0 0 0 0 0 0 0 0 0	FR Yds 0 0 0 0 0 0 1 0 0 0
at Oak 12/6 W 0/0 SD 12/13 W 1/0 0 0 at Bal 12/20 W 1/0 0 0 Cle 12/27 W 1/0 0 0 Qak 1/3/16 W 1/0 0 0 Totals 11-5 10/2 20 13	Ina 0 0.0 0 0 0.0 0 0 0.0 0 0 0.0 0	ctive 0.0 0 0.0 0 0.0 0 0.0 0 0.0 0 0.0 0 0.0 0 0.0 0	0 0 0 0 0 0 0 0 0 0	0 0 0 0 0 0 0 0 0 0	0 0 0 0 0 0 0 0 1 0
2015 Postseason Game W/L P/S T S at Hou 1/9/16†W 1/0 0 0 at NE 1/16/16.* L 0/0 Totals 0-1 1/0 0 0 1 1/0 0 0 t Denotes AFC Wild Cardl Gam Denotes AFC Nild Cardl Gam Denotes AFC Denotes	0 0.0 0).0 0 0 <u>INACTIV</u>).0 0 0	0 0	PD FF 0 0	FR Yds 0 0 0

2016 Kansas City Chiefs Game W/I P/S T S A Sk Yds Int Yds I g TD PD FF FR Yds															
Game W/L P/S T S A Sk Yds Int Yds Lg TD PD FF FR Yds SD 9/11 W 0/0 Practice Squad Practice Squad <td< td=""></td<>															
SD 9/11	W	0/0				Pr	actice	e Squ	Jad	-					
at Hou 9/18	L	0/0				Pr	actice	e Sqi	Jad						
NYJ 9/25	W	0/0				Pr	actice	e Sqi	Jad						
at Pit 10/2	L	0/0					actice								
at Oak 10/16	W	0/0				Pr	actice	e Sqi	Jad						
NO 10/23	W	1/1	8	5	3	0.0	0.0	0	0	0	0	0	0	0	0
at Ind 10/30	W	1/1	3	2	1	0.0	0.0	0	0	0	0	0	0	1	0
Jax 11/6	W	1/1	5	5	0	0.0	0.0	1	6	6	0	1	1	0	0
at Car 11/13	W	1/1	5	3 7	2	0.0	0.0	0	0	0	0	0	0	0	0
TB 11/20	L	1/1	8		1	0.0	0.0	0	0	0	0	0	0	0	0
at Den 11/27		1/1	5	2	3	0.0	0.0	0	0	0	0	0	0	0	0
at Atl 12/4	W	1/1	8	8 6	0	0.0	0.0	0	0	0	0	0	0	0	0
Oak 12/8	W	1/1	8		2	0.0	0.0	0	0	0	0	1	0	0	0
Ten 12/18	L	1/1	7	7	0	0.0	0.0	0	0	0	0	0	0	1	0
Den 12/25	W	1/1	6	5	1	0.0	0.0	0	0	0	0	0	0	0	0
<u>at SD 1/1/17</u>	W	1/1	13	11	2	0.0	0.0	0	0	0	0	1	0	0	0
Totals	12-4	11/11	76	61	15	0.0	0.0	1	6	6	0	3	1	2	0
2016 Posts	easo	on													
Game	W/L	P/S	Т	S	Α	Sk	Yds	Int	Yds	Lg	TD	PD	FF	FR	Yds
vs. Pit 1/8/17	<u>+ L</u>	1/1	15	8	7	0.0	0.0	0	0	Õ	0	0	0	0	0
Totals	0-1	1/1	15	8	7	0.0	0.0	0	0	0	0	0	0	0	0
† Denotes Al	FC Di	vision	al R	ound	d Ga	me									

7 ROBERT WOODS

Wide Receiver // USC // Gardena, Calif.

Ht./Wt.: 6-0/195 NFL Exp.: 6th (2nd Rams) GP/GS: 69/59, (Playoffs): (1/1) Birth Date: 4/10/1992 Acquired: FA-2017

TRANSACTIONS: Signed by the Rams as a free agent (3/9/17)... selected by the Buffalo Bills in the second round (41st overall) of the 2013 NFL Draft (4/26/13).

PRO: Sixth-year wide receiver enters his second season with the Rams in 2018 after signing as a free agent prior to the 2017 season...hauled in the third-longest reception in franchise history, a 94-yard touchdown reception from QB Jared Goff vs. Houston (11/12/17)...has played in 68 career games with 58 starts and one postseason start.

2017 SEASON: Finished the regular season with a career-high in receiving yards (781) on 56 catches...tallied five touchdowns... at Seattle (12/17): Started at wide receiver...hauled in a 1-yard touchdown pass...at San Francisco (9/21): Started at wide receiver...hauled in six receptions for 108 yards with a long 31-yard reception...marked his fourth 100-plus yard receiving game of his career...at New York Giants (11/5): Started at wide receiver...hauled in two touchdowns on 70 yards receiving... notched his first multi-touchdown game of his career ... converted a third-and-33 with a 52-yard reception for a TD, only the third, third-and-30+ conversion since 1991...vs. Houston (11/12): Started at wide receiver...had a career day with eight receptions for 171 yards and two touchdowns ... hauled in the third-longest reception in franchise history, a 94-yard touchdown reception from QB Jared Goff...Wild Card vs. Atlanta (1/6/18): Started at wide receiver... registered his third 100-plus receiving yard game this season and sixth game of his career... led the team in receptions (nine) and receiving yards (142)...his 142 receiving yards are the fourth-highest output in a single postseason game in Rams history.

2016 SEASON: Played in 13 games, started 10...led the Bills with 613 receiving yards...finished second on the team with 51 receptions...at New England (10/2): Hauled in seven receptions for 89 yards...vs. San Francisco (10/16): Caught five passes for 44 yards and a touchdown...at Seattle (11/7): Notched a careerhigh 10 receptions for 162 yards.

2015 SEASON: Played in 14 games, started nine...ended the year with 47 receptions for 552 yards and three touchdowns...**vs. New England (10/4):** Hauled in three passes for 60 yards and

one touchdown...**at Jacksonville (10/25):** Tied a then careerhigh with nine receptions...added one touchdown on 84 yards receiving.

2014 SEASON: Started 15-of-16 games...finished the season with 65 receptions for 699 yards and five touchdowns...**vs. New England (10/12):** Led the Bills with seven receptions for 78 yards and one touchdown...**vs. New York Jets (10/26):** Set previous career highs with nine catches for 118 yards...also added one touchdown reception.

2013 SEASON: Started 13-of-14 games played...became the first Buffalo rookie receiver with 40 receptions since 2004...led the team in receiving yards three times...vs. New England (9/8): Caught his first career touchdown on an 18-yard reception from QB E.J. Manuel...vs. Baltimore (9/29): Led the Bills with 80 receiving yards...at Jacksonville (12/15): Set career highs with five receptions for 82 yards...all five of his reception of the season.

COLLEGE: Started 38-of-38 games in his three-year career at USC...finished his career as the Trojans' all-time leader in receptions (252)...currently ranks eighth in program history with 2,930 receiving yards and second in receiving touchdowns (32)...also set the Trojans all-time record for most receptions in a game with 17 (9/3/11) vs. Minnesota...ended his time at USC with 200 total points scored...as a sophomore, led the Pac-12 with 9.3 receptions per game...in 2010, was named the Pac-10's Offensive Freshman of the Year...became the first true freshman wide receiver to start the season opener at wide receiver in the post-World War II era.

PERSONAL: A member of the 2009 USA Today All-USA First Team as a senior at Serra High School in Gardena, Calif., after tallying 15 touchdowns and more than 1,100 receiving yards in addition to eight interceptions on defense while helping the school to a 15-0 record and the California Division III championship...as a junior added 19 receiving touchdowns and seven interceptions on defense...also ran track at Serra, where he won the CIF Division IV 200 and 400-meter races and was a member of the winning 1,600-meter relay team...graduated with a bachelor's degree in policy, planning and development.

ROBERT WOODS NFL STATISTICS



REGULAR SEASON														
Receiving Rushing														
Year	Team	G/S	No.	Yards	Avg.	Long	TD	Att.	Yards	Avg.	Long	TD		
2013	Buffalo Bills	14/14	40	587	14.7	57	3	2	16	8.0	13	0		
2014	Buffalo Bills	16/15	65	699	10.8	37	5	0	0	0.0	0	0		
2015	Buffalo Bills	14/9	47	552	11.7	37	3	1	0	0.0	0	0		
2016	Buffalo Bills	13/10	51	613	12.0	34	1	1	6	6.0	0	0		
<u>2017</u>	Los Angeles Rams	12/11	56	781	13.9	94t	5	2	12	6.0	8	0		
Totals	C C	69/59	259	3,232	12.5	94t	17	6	34	5.7	13	0		
					POS	TSEASO	N							
					REGUL	AR SEAS	SON							
				Receivi	ng				Rushi	ing				
Year	Team	G/S	No.	Yards	Avg.	Long	TD	Att.	Yards	Ăvg.	Long	TD		
<u>2017</u>	Los Angeles Rams	1/1	9	142	15.8	38	0	0	0	0.0	0	0		
Totals	Ū.	1/1	9	142	15.8	38	0	0	0	0.0	0	0		

Regular Season Single Game Highs:

Receptions – 10, at Seattle (11/7/16) Reception Yards – 162, at Seattle (11/7/16) Touchdowns – 2 (twice), last vs. Houston (11/12/17) Longest Reception – 94t, vs. Houston (11/12/17)

Postseason Single Game Highs: Receptions – 9, vs. Atlanta (1/6/18, NFC Wild Card) Reception Yards – 142, vs. Atlanta (1/6/18, NFC Wild Card) Longest Reception – 38, vs. Atlanta (1/6/18, NFC Wild Card)

ROBERT WOODS GAME-BY-GAME

2017	Los	Angeles	Rams
		-	Dessiving

2017 LOS Angeles Rams Becoiving Bushing														
Receiving Rushing														
Game	W/L	P/S				Lg	TD	Att.		Avg.	Lg	TD		
Ind 9/10	W	1/1	3	53	17.7	27	0	0	0	0.Ŭ	õ	0		
Was 9/17	1	1/1	1	8	8.0	8	0	0	0	0.0	0	0		
at SF 9/21	Ŵ	1/1	6	108	18.0	31	õ	Õ	õ	0.0	õ	Ō		
at Dal 10/1	Ŵ	1/1	2	17	8.5	19	õ	Õ	õ	0.0	õ			
Sea 10/8	Ë	1/1	5	66	13.2	20	õ	ĩ	8	8.0	8	õ		
at Jax 10/15	Ŵ	1/1	5	70	14.0	22	ŏ	ò	ŏ	0.0	ŏ	õ		
Ari 10/22	Ŵ	1/1	5	59	11.8	17	õ	ĩ	4	4.0	4	0 0 0 0 0		
at NYG 11/5	Ŵ	1/1	4	7T0	17.5	52t	2	ò	Ó	0.0	Ó	õ		
Hou 11/12	Ŵ	1/1	8	171	21.4	94t	2	ŏ	ŏ	0.0	ŏ	õ		
at Min 11/19	Ë	1/1	8	81	10.1	23	ō	ŏ	õ	0.0	õ	ŏ		
NO 11/26	Ŵ	., .	0	0.		nactiv		•	0	0.0	0	Ũ		
at Ari 12/2	Ŵ					nactiv								
Phi 12/10	i.					nactiv								
at Sea 12/17	Ŵ	1/1	6	45	7.5	14	1	0	0	0.0	0	0		
at Ten 12/24	Ŵ	1/1	3	33	11.0	13	ò	ŏ	õ	0.0	ŏ	ŏ		
SF 12/31	ï	0/0	õ	0	0.0	0	õ	ŏ	õ	0.0	Õ			
Totals	11/5	12/11	56	781	13.9	94t	5	2	12	6.0	8	0		
Totalo					10.0	040	Ũ	-		0.0	Ũ	v		
2017 Postsea	son													
Atl 1/6/18	1	1/0	9	142	15.8	38	0	0	0	0.0	0	0		
Totals	0/1	1/1	ğ	142	15.8	38	Ŏ	ŏ	ŏ	0.0	ŏ	ŏ		
	otais 0/1 1/1 9 142 15.8 38 0 0 0 0.0 0 0													

			Rec	eiving	g	Rushing							
Game	W/L	P/S	No.	Yds	Avg.	Lg	TD	Att.	Yds	Avg.	Lg	TD	
Ind 9/13	W	1/0	2	27	13.5	15	0	0	0	0.Ō	0	0	
NE 9/20	L	1/0	3	60	20.0	32t	1	0	0	0.0	0	0	
at Mia 9/27	W	1/0	4	38	9.5	16	0	0	0	0.0	0	0	
NYG 10/4	L	1/0	3	33	11.0	17	0	0	0	0.0	0	0	
at Ten 10/11	W	1/1	1	6	6.0	6	0	0	0	0.0	0	0	
Cin 10/18	L	1/1	4	47	11.8	22	0	0	0	0.0	0	0	
at Jax 10/25	L	1/1	9	84	9.3	16t	1	0	0	0.0	0	0	
Mia 11/8	W	1/1	0	0	0.0	0	0	1	0	0.0	0	0	
at NYJ 11/12	W	1/1	3	19	6.3	10	0	0	0	0.0	0	0	
at NE 11/23	L	1/1	4	44	11.0	18	0	0	0	0.0	0	0	
at KC 11/29	L	1/1	3	25	8.3	12	0	0	0	0.0	0	0	
Hou 12/6	W	1/1	2	19	9.5	17	1	0	0	0.0	0	0	
at Phi 12/13	L	1/0	5	106	21.2	37	0	0	0	0.0	0	0	
at Was 12/20	L	1/1	4	44	11.0	17	0	0	0	0.0	0	0	
Dal 12/27	W	0/0					Inactive	Э					
NYJ 1/3/16	W	0/0					Inactive	Э					
Totals	8-8	14/9	47	552	11.7	37	3	1	0	0.0	0	0	

2016 Bufflo Bills													
		Re	ceivi	ng				F	Rushing	a			
Game	W/L	P/S	No.	Yds	Avg	Lg	TD	Att	Yds	Avg	Lg	TD	
at Bal 9/11	L	1/1	4	20	5.0	9	0	0	0	0.0	0	0	
NYJ 9/15	L	1/1	1	10	10.0	10	0	0	0	0.0	0	0	
Ari 9/25	W	1/1	6	51	8.5	24	0	0	0	0.0	0	0	
at NE 10/2	W	1/1	7	89	12.7	23	2	0	0	0.0	0	0	
at LA 10/9	W	1/1	2	26	13.0	17	0	0	0	0.0	0	0	
SF 10/16	W	1/1	5	44	8.8	18	1	1	6	6.0	6	0	
at Mia 10/23	L	0/0			li li	nactive	Э						
NE 10/30	L	1/0	4	50	12.5	20	0	0	0	0.0	0	0	
at Sea 11/7	L	1/1	10	162	16.2	29	0	0	0	0.0	0	0	
at Cin 11/20	W	1/1	3	41	13.7	24	0	0	0	0.0	0	0	
Jax 11/27	W	0/0			li li	nactive	Э						
at Oak 12/4	L	0/0				nactive	Э						
Pit 12/11	L	1/0	1	29	29.0	29	0	0	0	0.0	0	0	
Cle 12/18	W	1/0	1	5	5.0	5	0	0	0	0.0	0	0	
Mia 12/24	L	1/1	3	43	14.3	34	0	0	0	0.0	0	0	
<u>at NYJ 1/1/17</u>	L	1/1	4	43	10.8	16	0	0	0	0.0	0	0	
Totals	7-9	13/10	51	613	12.0	34	1	1	6	6.0	6	0	

2014 Buffle	o Bil		ceivi	ina				F	Rushing	a		
Game	W/L	P/S		Yds	Avg	La	TD	Att	Yds	Avg	Lg	TD
at Chi 9/7	W	1/1	4	78	19.5	Lg 32	0	0	0	0.0	0	0
Mia 9/14	Ŵ	1/1	1	5	5.0	5	õ	Õ	õ	0.0	õ	Õ
SD 9/21	Ĺ	1/1	3	19	6.3	15	õ	Õ	õ	0.0	õ	Õ
at Hou 9/28	Ē	1/1	3	17	5.6	13	Õ	Õ	Õ	0.0	Õ	Õ
at Det 10/5	W	1/1	3	37	12.3	18	0	0	0	0.0	0	0
NE 10/12	L	1/1	7	78	11.3	35	0	0	0	0.0	0	0
Min 10/19	W	1/1	4	10	2.5	7	0	Ó	0	0.0	Ō	Ō
at NYJ 10/26	W	1/1	3	50	16.7	25	0	0	0	0.0	0	0
KC 11/9	L	1/1	6	52	8.7	20	0	0	0	0.0	0	0
at Mia 11/13	L	1/1	2	15	7.5	9	0	0	0	0.0	0	0
NYJ 11/23	W	1/1	9	118	13.1	37	1	0	0	0.0	0	0
Cle 11/30	W	1/1	3	71	17.8	34	0	0	0	0.0	0	0
at Den 12/7	L	1/1	3	36	12.0	17	0	0	0	0.0	0	0
GB 12/14	W	1/1	2	22	11.0	18	0	0	0	0.0	0	0
at Oak 12/21	L	1/1	7	52	7.4	30	1	0	0	0.0	0	0
at NE12/28	W	1/0	4	39	9.8	20	1	0	0	0.0	0	0
Totals	9-7	16/15	65	699	10.8	37	5	0	0	0.0	0	0

ROBERT WOODS GAME-BY-GAME CONT.

2013 Buffal	o Bill	s											
Receiving Rushing Game W/L P/S No. Yds Avg. Lg TD Att. Yds Avg. Lg T													
Game	W/L	P/S	No.	Yds	Avg.	Lg	TD	Att.	Yds	Avg.	Lg	TD	
NE 9/8	L	1/1	1	18	18.Õ	18	1	0	0	0.Ō	0	0	
Car 9/15	W	1/1	4	68	17.0	28	0	1	3	3.0	3	0	
at NYJ 9/22	L	1/1	2	35	17.5	29	0	0	0	0.0	0	0	
Bal 9/29	W	1/1	4	80	20.0	42t	1	1	13	13.0	13	0	
at Cle 10/3	L	1/1	5	64	12.8	24	0	0	0	0.0	0	0	
Cin 10/13	L	1/1	2	9	4.5	6	1	0	0	0.0	0	0	
at Mia 10/20	W	1/1	3	24	8.0	11	0	0	0	0.0	0	0	
at NO 10/27	L	1/1	1	7	7.0	7	0	0	0	0.0	0	0	
KC 11/3	L	1/0	4	44	11.0	18	0	0	0	0.0	0	0	
at Pit 11/10	L	0/0					Inactive						
NYJ 11/17	W	0/0					nactive	Э					
Atl 12/1	L	1/1	2	39	19.5	33	0	0	0	0.0	0	0	
at TB 12/8	L	1/1	3	20	6.7	9	0	0	0	0.0	0	0	
at Jax 12/15	W	1/1	5	82	16.4	20	1	0	0	0.0	0	0	
Mia 12/22	W	1/1	3	70	23.3	57	0	0	0	0.0	0	0	
at NE 12/29	L	1/1	1	27	27.0	27	0	0	0	0.0	0	0	
Totals	6-10	14/13	40	587	14.7	57	3	2	16	8.0	13	0	



GREG ZUERLEIN

Kicker // Missouri Western // Lincoln, Neb.

Ht./Wt.: 6-0/191 NFL Exp.: 7th (7th Rams) GP/GS: 92/0, (Playoffs): (0/0) Birth Date: 12/27/1987 Acquired: D6-2012 (No. 150)

TRANSACTIONS: Placed on injured/reserve (12/20/17)... re-signed with the Rams (3/15/17)...selected by the Rams in the sixth round (150th overall) of the 2012 NFL Draft (4/28/12).

PRO: Seventh-year pro has played in 92 career games...earned his first Pro Bowl, All-Pro and PFWA honors in 2017...converted 150-of-181 career field goals...led the NFL in scoring with 158 points, despite only playing in 14 games...his 158 points are the third-most scored by a Rams in a single season...has scored 637 career points, which ranks third in franchise history...set the franchise record for most points (83) on the road in a single season, previously held by RB Marshall Faulk (78), which he set in 2000...Zuerlein (20) tied Jeff Wilkins for most field goals made on the road in a single season ... converted 7-of-7 field goals, setting a franchise record for most field goals in a game at Dallas (10/1/17), earning him NFC special teams POW...set franchise record with 61-yard field goal at Minnesota (11/8/15)...broke the franchise record for 50-plus yard field goals in a season in 2012... made his first 15 field goal attempts of his career, a new franchise record for most consecutive field goals by a rookie...with seven field goals of 50 yards or more, he owns the team record in the category and ranked second all-time among NFL rookies following the 2012 season...kicked the longest field goal by a rookie in league history (60 yards)...broke the franchise record for longest field goal (60 yards) and owns three of the four longest field goals in Rams history...became the first kicker in league history to kick a 50-plus and 60-plus yard field goal in the same game (vs. Seattle, 9/30/12

2017 SEASON: Led the NFL in scoring with 158 points, despite only playing in 14 games...his 158 points are the third-most scored by a Rams in a single season...set the franchise record for most points (83) on the road in a single season, previously held by RB Marshall Faulk (78), which he set in 2000...Zuerlein (20) tied Jeff Wilkins for most field goals made on the road in a single season... vs. Indianapolis (9/10): Converted three-for-three on field goal attempts...made a 50-yard field goal in the first quarter, his 19th career field goal of 50-plus yards...connected on all five PATs... at Dallas (10/1): Converted 7-of-7 field goals, setting a franchise record for most field goals in a game earning him NFC special teams POW...passed RB Marshall Faulk for fifth on the Rams' all-time scoring list ... vs. Seattle (10/8): Converted a 35-yard field goal and had one failed attempt...connected on 19-consecutive field goal attempts dating back to 12/4/16, the longest streak of his career and tied for second-longest in franchise history...former K Jeff Wilkins made 19-consecutive FGs in 2003 after connecting on 30-consecutive FG attempts from 199-2001...at Jacksonville (10/15): Converted two-for-two on field goals including a seasonlong 56-yard field goal...vs Arizona (10/22): Converted four-offour on field goals including a long of 53-yards...vs. Houston Texans (11/12): Converted four-of-four field goals from 27, 33, 50, and 33 yards...at Arizona Cardinals (12/3): Converted fourof-four field goal attempts.

2016 SEASON: Finished with an 86.3 field goal percentage (19-of-22)...went perfect on the year in extra points (23-of-23)... currently ranks eighth in franchise history in total points scored (479)...vs. Seattle (9/18): Converted three-of-three field goals... at Tampa Bay (9/25): Converted on a 53-yard field goal, while tallying seven kickoffs, all of which were touchbacks...vs. Buffalo (10/9): Made four-of-four field goals, including a season-long

54-yard kick...at New York Jets (11/13): Scored all nine of the team's points... made three-of-three field goals...now has 454 career points to move past former WR Torry Holt for eighth most career points in franchise history...vs. Miami (11/20): Converted a 46-yard field goal...at New England (12/4): Converted a 44-yard field goal...vs. Arizona (1/1): Went two-for-two



on field goal attempts, converting from 37 and 36 yards. 2015 SEASON: Converted 20 field goals...vs. Detroit (12/13): Converted all three extra point attempts...vs. Chicago (11/15): Made field goals of 26 and 38 yards...at Minnesota (11/8): Made a 61-yard field goal that set a franchise record for longest field goal in Rams history and is also the longest field goal of the season in the NFL...his 53-yard conversion moved him past former Rams K Josh Brown for second-most 50-plus yard field goal conversions in franchise history with 16...also converted field goals of 35 and 45 yards...vs. San Francisco (11/1): Made a 38-yard field goal and converted both extra point attempts...vs. Cleveland (10/25): Made a 39-yard field goal and an extra point... at Green Bay (10/11): Made a 42-yard field goal and three extra points...at Arizona (10/4): Made a 30-yard field goals of 49 and 27 yards...at Washington (9/20): Made four extra points and twoof-two field goals including a 37-yard game-winner in overtime.

2014 SEASON: Finished the season converting 24-of-30 field goals and 34 extra points for 106 total points...converted five field goals of 50-plus yards for a career-high 71.4 percent...at **Tampa Bay (9/14):** Converted four field goals of 36, 36, 46 and 38 yards out...the 38-yard field goal came with :38 second remaining in play, to help seal the win...vs. **Denver (11/16):** Earned NFC Special Teams Player of the Week honors...converted field goal attempts of 37, 29, 22, 55 and 53 yards...vs. **New York Giants (12/21):** Converted field goal of 51 and 20 yards.

2013 SEASON: vs. Arizona (9/8): Made four-of-four field goals including a 48-yard game winning kick in the fourth quarter...at Atlanta (9/15): Made one field goal from 29 yards ... made threeof-three extra points...at Dallas (9/22): Did not attempt any field goals...converted one-of-one extra points...vs San Francisco (9/26): Made one field goal from 40 yards...vs. Jacksonville (10/6): Converted two-of-two field goals...at Houston (10/6): Made one field goal from 42 yards...converted five-of-five extra points...recorded one special teams tackle...at Carolina (10/20): Converted two-of-two field goals ... vs. Seattle (10/28): Converted three-of-four field goals ... vs. Tennessee (11/3): Did not convert a 44-yard field goal attempt...at Indianapolis (11/10): Converted one field goal of 32 yards...made five-of-five extra points... vs. Chicago (11/24): Converted field goals from 29 and 40 yards...made four-of-four extra points...at San Francisco (12/1): Converted both field goal attempts from 43 and 34 yards...at Arizona (12/8): Converted one field goal from 44 yards...vs. New Orleans (12/15): Converted two-of-two field goals from 31 and 35 yards...tacked on three extra points...successfully converted an onside kick in the first quarter...vs. Tampa Bay (12/22): Converted three-of-three field goal attempts from 54, 25 and 48

yards...marks a new season long...**at Seattle (12/29):** Converted one field goal from 36 yards...moved into first place in franchise history in career field goal percentage (49/59, 83.1 percent).

2012 SEASON: Made seven field goals from 50 yards or more... broke the franchise record for 50+ yard field goals in a season... made his first 15 field goal attempts of his career and finished the year 23-for-31 overall...with seven field goals of 50 yards or more, he owns team record in the category and ranks second all time among NFL rookies...kicked the longest field goal by a rookie in league history (60 yds.)...broke the franchise record for longest field goal (60 yds.) and owns three of the four longest field goals in Rams history...in Week 4 became the first kicker in league history to kick a 50-plus and 60-plus yard field goal in the same game...set a new franchise record for most consecutive field goals by a rookie (15)...at Chicago (9/23): Converted his first 50-plus yard field goal of his career, after clearing a 56-yard field goal...kick is good for second longest in franchise history, longest kick in Soldier Field history...scored all of the Rams' points (six) after hitting two-of-two field goals (56, 46)...vs. Seattle (9/30): Converted a 60-yard field goal, which set a new franchise record and marked the second longest kick of the season in the NFL. behind San Francisco's David Aker's who kicked a 63-yard field goal...kicked a career-high four field goals (58, 48, 60, 24)...tied for third place in franchise history for most 50-plus yard field goals made in a season with three...remains perfect on the year in field goals, going 12-for-12, marking the most consecutive field goals made by a Rams rockie in team history...vs. Arizona (10/4): Hit his fourth field goal over 50 yards (53)...at Miami (10/14): Converted 48- and 32-yard field goals in the first quarter to give him 15 consecutive field goals made to start his career...currently 10-for-12 on 40-plus yard field goals...vs. San Francisco (12/2): Sent the team to overtime with a 53-yard field goal ... converted a game-winning 54-yard field goal...only three other players have kicked field goals of at least 50 yards to send a game to overtime and then win it (Green Bay's Chris Jacke, 1996; Indianapolis' Mike Vanderjagt, 2002; Denver's Matt Prater, 2011)...he is the first NFL kicker to tie a game with a field goal of 50-plus yards as time expired in the fourth quarter and kick an overtime field goal of 50-plus yards in the same game...set a new NFL record for most field goals of 53 yards or longer (six) after hitting his game-winning 53-yarder, the previous best was set by Jason Hanson with five in 2008...he now has seven field goals of 50-plus yards, he's now one shy of tying Morten Anderson's NFL record of seven set in 1995 and later tied by Jason Hanson in 2008.

COLLEGE: Was named All-American by six different organizations following his senior season...three-time selection to First-Team All-Mid America Intercollegiate Athletic Association and also earned MIAA Special Teams Player of the year as a senior... finished his career at Missouri Western after transferring from Nebraska-Omaha when UNO dropped its football program.

PERSONAL: Played at Pius X High School in Lincoln...All-class, all-state selection as a placekicker as a junior and senior...set state mark for most field goals in a season with 12...converted 43-of-45 PATS and went 12-for-16 on FGs with a long of 52 yards... also lettered in soccer...a 2005 Sports Illustrated preseason high school All-American...majored in business...name is pronounced ZURR-line...participated in many community events, including the Taste of the NFL, Coach Fisher & Friends Celebrity Softball game and the All-Community Team Ticket program - 4th Down Fan Club.

GREG ZUERLEIN NFL STATISTICS

	REGULAR SEASON Scoring													
Year	Team	GP	FG	FGA	Pct.	Long	Block	XPM	XPA	Pct.	Block	Pts.		
2012	St. Louis Rams	16	23	31	74.2	60	0	26	26	100.0	0	95		
2013	St. Louis Rams	16	26	28	92.9	54	0	34	34	100.0	0	112		
2014	St. Louis Rams	16	24	30	80.0	56	1	34	35	97.1	0	106		
2015	St. Louis Rams	14	20	30	66.7	61	2	26	28	92.9	1	86		
2016	Los Angeles Rams	16	19	22	86.4	54	0	23	23	100.0	0	80		
2017	Los Angeles Rams	14	38	40	95.0	56	0	44	46	95.7	0	158		
Totals	Totals 92		150	181	82.9	61	3	187	192	97.4	1	637		
					Fie	d Goals								
Year	Team		1-19	Pct.	20-29	Pct.	30-39	Pct.	40-49	Pct.	50+	Pct.		
2012	St. Louis Rams		1/1	100.0	4/4	100.0	4/6	66.7	7/7	100.0	7/13	53.8		
2013	St. Louis Rams		0/0	0.0	7/7	100.0	10/10	100.0	8/9	88.9	1/2	50.0		
2014	St. Louis Rams		1/1	100.0	6/7	85.7	10/12	83.3	2/3	66.7	5/7	71.4		
2015	St. Louis Rams		1/1	100.0	2/2	100.0	9/10	90.0	5/8	62.5	3/9	33.3		
2016	Los Angeles Rams		0/0	0.0	5/5	100.0	9/9	100.0	3/4	75.0	2/4	100.0		
2017	Los Angeles Rams		1/1	100.0	8-8	100.0	11/12	91.7	12/12	100.0	6/7	85.7		
Totals	-		4/4	100.0	32/33	97.0	53/59	89.8	37/43	86.0	24/42	57.1		

Additional Career Statistics: Special Teams Tackles: RAMS: 2015 (2) 2014 (1), 2013 (1). Total: (4).

Regular Season Single Game Highs:

Field Goals Made – 7, at Dallas (10/1/17) Field Goals Attempted – 7, at Dallas (10/1/17) Longest – 61, at Minnesota (11/8/15)

GREG ZUERLEIN GAME-BY-GAME

2017 Los Angeles Rams Game Ind 9/10 Was 9/17 at SF 9/21 at Dal 10/1 Sea 10/8 at Jax 10/15 Ari 10/22 at NYG 11/5 Hou 11/12 at Min 11/19 NO 11/26 at Ari 12/2 Phi 12/10 at Sea 12/17 at Ten 12/24 SF 12/31	W/L W W V V V V V V V V V V V V V V V V V	Pts 14 8 11 23 4 9 15 15 15 15 1 14 45 10 I	XP/XPA 5/5 2/2 5/5 2/2 1/1 3/3 3/3 6/6 3/3 1/1 2/2 2/3 0/0 4/5		1-19 0/0 0/0 1/1 0/0 0/0 0/0 0/0 0/0 0/0 0/0		30-39 1/1 1/1 1/2 2/2 1/2 0/0 2/2 0/0 2/2 2/2 0/0 0/0 0/0 0/0 0	40-49 1/1 1/1 4/4 0/0 0/0 0/0 2/2 0/0 0/0 2/2 1/1 0/0 0/0	50+ 1/1 0/0 0/0 0/0 1/1 1/1 1/1 0/0 1/2 1/1 0/0 0/0	Kick-By-Kick 50, 35, 44 32, 40 48, 19 49, 44, 44, 30, 28, 43, 33 35, 36WR 56, 29 23, 33, 53, 34 27, 46, 47 27, 33, 50, 33 50, 63SH, 46, 49, 26 56, 20, 24, 41 36, 31
Totals	10-4	158	44/46	38/40	1/1	8/8	11/12	12/12	6/7	
2016 Los Angeles Rams Game at SF 9/12 Sea 9/18 at TB 9/25 at Ari 10/2 Buf 10/9 at Det 10/16 NYG 10/23 Car 11/6 at NYJ 11/13 Mia 11/20 at NO 11/27 at NE 12/4 Ati 12/11 at Sea 12/15 SF 12/24 <u>Ari 1/1/17</u> Totals	W/L L W U L L U L L L L L L L L L L L L L	Pts 0 9 7 5 13 4 4 4 9 4 3 4 2 3 3 6 80	XP/XPA 0/0 4/4 2/2 1/1 4/4 1/1 1/1 1/1 0/0 1/1 3/3 1/1 2/2 0/0 3/3 0/0 23/23	FG/FGA 0/0 3/3 1/1 1/1 4/4 0/0 1/1 1/3 3/3 1/2 0/0 1/1 0/0 1/1 0/0 2/2 19/22	1-19 0/0 0/0 0/0 0/0 0/0 0/0 0/0 0/	20-29 0/0 1/1 0/0 1/1 1/1 1/1 1/1 0/0 0/0 0/0	30-39 0/0 1/1 0/0 2/2 0/0 1/1 0/0 2/2 0/0 0/0 0/0 0/0 0/0 0/0 0/0 0/0	40-49 0/0 1/1 0/0 0/0 0/0 0/0 0/0 0/0 0/0 1/2 1/2 0/0 1/1 0/0 0/0 0/0 0/0 0/0 3/4	50+ 0/0 0/0 1/1 0/0 0/0 0/0 0/0 0/0 0/0 0/0	Kick-By-Kick 39, 28, 47 53 29 37, 32, 54, 22 36 55WR, 55WR, 25 20, 38, 34 46, 48LU 44 36 37, 36
2015 St. Louis Rams Game Sea 9/13 at Was 9/20 Pit 9/27 at Ari 10/4 at GB 10/11 Cle 10/25 SF 11/1 at Min 11/8 Chi 11/15 at Bal 11/22 at Cin 11/29 Ari 12/6 Det 12/13 TB 12/17 at Sea 12/27 at SF 1/3/16 Totals	W/L W L W W W L L L W W W W U L 7-9	Pts 10 4 6 6 4 6 5 12 7 1 3 7 5 10 71	XP/XPA 4/4 1/1 0/0 3/3 1/1 3/3 2/2 0/0 1/1 1/2 3/3 4/4 2/3 1/1 23/24	FG/FGA 2/2 1/1 2/2 1/1 1/3 1/2 4/5 2/2 0/0 0/0 1/1 1/1 3/5 20/30	1-19 0/0 0/0 0/0 0/0 0/0 0/0 0/0 0/0 0/0 0/	20-29 0/0 0/0 1/1 0/0 0/0 0/0 0/0 0/0 0/0 0/0	30-39 2/2 0/0 0/0 1/1 1/1 1/1 1/1 1/1 1/1 1/1 0/0 0/0	40-49 0/0 0/0 1/1 0/0 0/1 1/2 0/0 0/0 0/0 0/0 0/0 1/1 1/2 5/8	50+ 0/0 1/1 0/0 0/0 0/3 0/1 0/0 0/1 0/0 0/1 0/0 0/0 0/1 3/9	Kick-By-Kick 33, 37 52 49, 27 30 42, 508, 53WL, 63WL 39, 63WR, 35WR 38, 40B 61,35,45,48WR, 53 26, 33 52WR 19 42 33,32,44,52WR,48B
2014 St. Louis Rams Game Min 9/8 at TB 9/14 Dal 9/21 at PHI 10/5 SF 10/13 Sea 10/19 at KC 10/26 at SF 11/2 at Ari 11/9 Den 11/16 at SD 11/23 Oak 11/30 at Was 12/7 Ari 12/11 NYG 10/21 at Sea 10/28 Totals	W/L W L W L W W W U W U W U U W L U W L W W L W L W L W L W W L W W L W W L W W L W W L W W L W W L W W L W W L W W L W W L W W L W W L W W L W W L W W L W W W L W W L W W L W W L W W L W W L W W L M W M W M W M W M M M M M M M M M M M M M	Pts 6 13 7 4 5 4 1 7 2 16 6 10 4 6 9 6 106	XP/XPA 0/0 1/1 4/4 4/4 2/2 4/4 1/1 1/1 1/1 2/2 1/1 3/3 7/7 1/2 0/0 3/3 0/0 34/35	FG/FGA 2/3 4/4 1/1 0/0 1/1 0/1 0/1 0/1 2/2 0/0 5/5 1/2 1/2 1/1 1/3 2/2 2/2 2/2 2/2 2/30	1-19 0/0 0/0 0/0 0/0 0/0 0/0 0/0 0/0 0/0 0/	20-29 0/0 1/1 0/0 0/0 0/0 0/0 0/0 0/0 0/0 2/2 1/1 1/1 1/1 1/1 1/1 0/0 6/7	30-39 0/0 3/3 0/0 0/0 1/1 0/0 0/1 2/2 0/0 1/1 1/2 0/0 1/1 1/2 0/0 0/0 1/1 1/2	40-49 1/1 1/1 0/0 0/0 0/0 0/0 0/0 0/0 0/0 0/0	50+ 1/2 0/0 0/0 0/0 0/0 0/0 0/0 0/0 0/0 0/0 0	Kick-By-Kick 50WL, 56, 46 36,35,46,38 28 38 52 38WR 37, 39 37,29,22,55,53 22,46B 38 28WR, 38WR, 34 24,19 51,20 33,52

GREG ZUERLEIN GAME-BY-GAME CONT.

2013 St. Louis Rams Game Ari 9/9 at Atl 9/15 at Dal 9/22 SF 9/26 Jax 10/6 at Hou 10/13 at Car 10/20 Sea 10/28 Ten 11/3 at Ind 11/10 Chi 11/24 at SF 12/1 at Ari 12/8 NO 12/15 TB 10/22 at Sea 10/29 Totals	W/L W L L W W L L W W L W W L W W L - - - - - - - - - - - - -	Pts 13 6 1 3 10 8 7 9 3 8 10 7 4 9 11 3 112	XP/XPA 1/1 3/3 1/1 0/0 4/4 5/5 1/1 0/0 3/3 5/5 4/4 1/1 1/1 3/3 2/2 0/0 34/34	FG/FGA 4/4 1/1 0/0 1/1 2/2 3/4 0/1 1/1 2/2 2/2 1/1 2/2 2/2 1/1 2/2 3/3 1/1 26/28	1-19 0/0 0/0 0/0 0/0 0/0 0/0 0/0 0/	20-29 1/1 1/1 0/0 0/0 0/0 0/0 1/1 2/2 0/0 0/0 1/1 0/0 0/0 0/0 1/1 0/0 0/0	30-39 2/2 0/0 0/0 2/2 2/2 0/0 1/1 1/1 0/0 1/1 0/0 1/1 0/0 2/2 0/0 1/1 10/10	40-49 1/1 0/0 0/0 1/1 1/1 0/0 0/1 1/1 1	50+ 0/0 0/0 0/0 0/0 0/0 0/0 0/0 0/0 0/0 0	Kick-By-Kick 36, 25, 38, 48 29 40 32, 37 42 28, 42 33, 28, 27, 50WR 44WR 32 29, 40 43, 34 44 31, 35 54, 25, 48 36
2012 St. Louis Rams Game	W/L	Pts	XP/XPA	FG/FGA	1-19	20-29	30-39	40-49	50+	Kick-By-Kick
at Det 9/9	L	11	2/2	3/3	0/0	20-29 1/1	0/0	2/2	0/0	48, 29, 46
Was 9/16	L		2/2 2/2	3/3 3/3	0/0 0/0	1/1 0/0	0/0 2/2		0/0 0/0	48, 29, 46 9, 33, 42
Was 9/16 at Chi 9/23	L W L	11 11 6	2/2 2/2 0/0	3/3 3/3 2/2	0/0 0/0 0/0	1/1 0/0 0/0	0/0 2/2 0/0	2/2 1/1 1/1	0/0 0/0 1/1	48, 29, 46 9, 33, 42 56, 46
Was 9/16 at Chi 9/23 Sea 9/30	L W L W	11 11 6 13	2/2 2/2 0/0 1/1	3/3 3/3 2/2 4/4	0/0 0/0 0/0 0/0	1/1 0/0 0/0 1/1	0/0 2/2 0/0 0/0	2/2 1/1 1/1 1/1	0/0 0/0 1/1 2/2	48, 29, 46 9, 33, 42 56, 46 58, 48, 60, 24
Was 9/16 at Chi 9/23 Sea 9/30 Ari 10/4	L W L	11 11 6 13 5	2/2 2/2 0/0 1/1 2/2	3/3 3/3 2/2 4/4 1/1	0/0 0/0 0/0 0/0 0/0	1/1 0/0 0/0 1/1 0/0	0/0 2/2 0/0 0/0 0/0	2/2 1/1 1/1 1/1 1/1 0/0	0/0 0/0 1/1 2/2 1/1	48, 29, 46 9, 33, 42 56, 46 58, 48, 60, 24 53
Was 9/16 at Chi 9/23 Sea 9/30 Ari 10/4 at Mia 10/14	L W L W	11 11 6 13 5 6	2/2 2/2 0/0 1/1 2/2 0/0	3/3 3/3 2/2 4/4 1/1 2/5	0/0 0/0 0/0 0/0 0/0 0/0	1/1 0/0 0/0 1/1 0/0 0/0	0/0 2/2 0/0 0/0 0/0 1/2	2/2 1/1 1/1 1/1 0/0 1/1	0/0 0/0 1/1 2/2 1/1 0/2	48, 29, 46 9, 33, 42 56, 46 58, 48, 60, 24 53 48, 32, 52WL, 37WL, 66WL
Was 9/16 at Chi 9/23 Sea 9/30 Ari 10/4 at Mia 10/14 GB 10/21	L W L W	11 11 6 13 5 6 8	2/2 2/2 0/0 1/1 2/2 0/0 2/2	3/3 3/3 2/2 4/4 1/1 2/5 2/2	0/0 0/0 0/0 0/0 0/0 0/0 0/0	1/1 0/0 0/0 1/1 0/0 0/0 0/0	0/0 2/2 0/0 0/0 0/0 1/2 0/0	2/2 1/1 1/1 1/1 0/0 1/1 1/1	0/0 0/0 1/1 2/2 1/1 0/2 1/1	48, 29, 46 9, 33, 42 56, 46 58, 48, 60, 24 53
Was 9/16 at Chi 9/23 Sea 9/30 Ari 10/4 at Mia 10/14 GB 10/21 NE 10/28	L W L W	11 11 6 13 5 6 8 1	2/2 2/2 0/0 1/1 2/2 0/0 2/2 1/1	3/3 3/3 2/2 4/4 1/1 2/5 2/2 0/0	0/0 0/0 0/0 0/0 0/0 0/0 0/0 0/0	1/1 0/0 0/0 1/1 0/0 0/0 0/0 0/0	0/0 2/2 0/0 0/0 0/0 1/2 0/0 0/0	2/2 1/1 1/1 1/1 0/0 1/1 1/1 0/0	0/0 0/0 1/1 2/2 1/1 0/2 1/1 0/0	48, 29, 46 9, 33, 42 56, 46 58, 48, 60, 24 53 48, 32, 52WL, 37WL, 66WL 50, 43
Was 9/16 at Chi 9/23 Sea 9/30 Ari 10/4 at Mia 10/14 GB 10/21 NE 10/28 at SF 11/11	L W L W	11 11 6 13 5 6 8	2/2 2/2 0/0 1/1 2/2 0/0 2/2 1/1 3/3	3/3 3/3 2/2 4/4 1/1 2/5 2/2 0/0 1/2	0/0 0/0 0/0 0/0 0/0 0/0 0/0 0/0 0/0	1/1 0/0 1/1 0/0 0/0 0/0 0/0 1/1	0/0 2/2 0/0 0/0 0/0 1/2 0/0 0/0 0/0	2/2 1/1 1/1 1/1 0/0 1/1 1/1 0/0 0/0	0/0 0/0 1/1 2/2 1/1 0/2 1/1 0/0 0/1	48, 29, 46 9, 33, 42 56, 46 58, 48, 60, 24 53 48, 32, 52WL, 37WL, 66WL
Was 9/16 at Chi 9/23 Sea 9/30 Ari 10/4 at Mia 10/14 GB 10/21 NE 10/28 at SF 11/11 NYJ 11/18	L W L W W L L L T L	11 11 11 6 13 5 6 8 1 6 1	2/2 2/2 0/0 1/1 2/2 0/0 2/2 1/1 3/3 1/1	3/3 3/3 2/2 4/4 1/1 2/5 2/2 0/0 1/2 0/0	0/0 0/0 0/0 0/0 0/0 0/0 0/0 0/0 0/0 0/0	1/1 0/0 0/0 1/1 0/0 0/0 0/0 0/0 1/1 0/0	0/0 2/2 0/0 0/0 0/0 1/2 0/0 0/0 0/0 0/0	2/2 1/1 1/1 1/1 0/0 1/1 1/1 0/0 0/0 0/0	0/0 0/0 1/1 2/2 1/1 0/2 1/1 0/0 0/1 0/0	48, 29, 46 9, 33, 42 56, 46 58, 48, 60, 24 53 48, 32, 52WL, 37WL, 66WL 50, 43 27, 58WR
Was 9/16 at Chi 9/23 Sea 9/30 Ari 10/4 at Mia 10/14 GB 10/21 NE 10/28 at SF 11/11 NYJ 11/18 at Ari 11/25	L W L W W L L L T L W	11 11 6 13 5 6 8 1 6 1 7	2/2 2/2 0/0 1/1 2/2 0/0 2/2 1/1 3/3 1/1 4/4	3/3 3/3 2/2 4/4 1/1 2/5 2/2 0/0 1/2 0/0 1/2	0/0 0/0 0/0 0/0 0/0 0/0 0/0 0/0 0/0 0/0	1/1 0/0 1/1 0/0 0/0 0/0 0/0 1/1 0/0 0/0	0/0 2/2 0/0 0/0 0/0 1/2 0/0 0/0 0/0 0/0 0/0	2/2 1/1 1/1 1/1 0/0 1/1 1/1 1/1 0/0 0/0 0/0	0/0 0/0 1/1 2/2 1/1 0/2 1/1 0/2 0/1 0/1 0/0 0/1 0/0	48, 29, 46 9, 33, 42 56, 46 58, 48, 60, 24 53 48, 32, 52WL, 37WL, 66WL 50, 43 27, 58WR 35WL, 19
Was 9/16 at Chi 9/23 Sea 9/30 Ari 10/4 at Mia 10/14 GB 10/21 NE 10/28 at SF 11/11 NYJ 11/18 at Ari 11/25 SF 12/2	┙╳┙╳╳╷╹╷┝	11 11 11 6 13 5 6 8 1 6 1	2/2 2/2 0/0 1/1 2/2 0/0 2/2 1/1 3/3 1/1 4/4 0/0	3/3 3/3 2/2 4/4 1/1 2/5 2/2 0/0 1/2 0/0 1/2 2/3	0/0 0/0 0/0 0/0 0/0 0/0 0/0 0/0 0/0 0/0	1/1 0/0 0/0 1/1 0/0 0/0 0/0 0/0 1/1 0/0 0/0	0/0 2/2 0/0 0/0 0/0 1/2 0/0 0/0 0/0 0/0 0/0 0/1 0/0	2/2 1/1 1/1 1/1 1/1 1/1 1/1 1/1 0/0 0/0 0/0	0/0 0/0 1/1 2/2 1/1 0/2 1/1 0/2 1/1 0/0 0/1 0/0 0/0 2/3	48, 29, 46 9, 33, 42 56, 46 58, 48, 60, 24 53 48, 32, 52WL, 37WL, 66WL 50, 43 27, 58WR
Was 9/16 at Chi 9/23 Sea 9/30 Ari 10/4 at Mia 10/14 GB 10/21 NE 10/28 at SF 11/11 NYJ 11/18 at Ari 11/25 SF 12/2 at Buf 12/9	L W L W W L L L T L W	11 11 6 13 5 6 8 1 6 1 7 6 1 7 6 1	2/2 2/2 0/0 1/1 2/2 0/0 2/2 1/1 3/3 1/1 4/4 0/0 1/1	3/3 3/3 2/2 4/4 1/1 2/5 2/2 0/0 1/2 0/0 1/2 0/0 1/2 2/3 0/0	0/0 0/0 0/0 0/0 0/0 0/0 0/0 0/0 0/0 0/0	1/1 0/0 0/0 1/1 0/0 0/0 0/0 0/0 1/1 0/0 0/0	0/0 2/2 0/0 0/0 1/2 0/0 0/0 0/0 0/0 0/0 0/1 0/0 0/0	2/2 1/1 1/1 1/1 0/0 1/1 1/1 0/0 0/0 0/0 0/0	0/0 0/0 1/1 2/2 1/1 0/2 1/1 0/2 0/1 0/0 0/1 0/0 0/0 0/0 0/0 0/0 0/0	48, 29, 46 9, 33, 42 56, 46 58, 48, 60, 24 53 48, 32, 52WL, 37WL, 66WL 50, 43 27, 58WR 35WL, 19 58WR, 53, 54
Was 9/16 at Chi 9/23 Sea 9/30 Ari 10/4 at Mia 10/14 GB 10/21 NE 10/28 at SF 11/11 NYJ 11/18 at Ari 11/25 SF 12/2 at Buf 12/9 Min 12/16	LWLWWLLLTLWWWL	11 11 6 3 5 6 8 1 6 1 7 6 1 2	2/2 2/2 0/0 1/1 2/2 1/1 3/3 1/1 4/4 0/0 1/1 2/2	3/3 3/3 2/2 4/4 1/1 2/5 2/2 0/0 1/2 0/0 1/2 2/3 0/0 0/0	0/0 0/0 0/0 0/0 0/0 0/0 0/0 0/0 0/0 0/0	1/1 0/0 0/0 1/1 0/0 0/0 0/0 0/0 0/0 0/0	0/0 2/2 0/0 0/0 0/0 1/2 0/0 0/0 0/0 0/0 0/0 0/1 0/0 0/0 0/0	2/2 1/1 1/1 1/1 1/1 0/0 0/0 0/0 0/0 0/0 0/0	0/0 0/0 1/1 2/2 1/1 0/2 1/1 0/2 0/2 0/1 0/0 0/1 0/0 0/0 0/0 0/1	48, 29, 46 9, 33, 42 56, 46 58, 48, 60, 24 53 48, 32, 52WL, 37WL, 66WL 50, 43 27, 58WR 35WL, 19
Was 9/16 at Chi 9/23 Sea 9/30 Ari 10/4 at Mia 10/14 GB 10/21 NE 10/28 at SF 11/11 NYJ 11/18 at Ari 11/25 SF 12/2 at Buf 12/9 Min 12/16 at TB 12/23	┙╳┙╳╳╷╹╷┝	11 11 6 3 5 6 8 1 6 1 7 6 1 2 4	2/2 2/2 0/0 1/1 2/2 1/1 3/3 1/1 4/4 0/0 1/1 2/2 4/4	3/3 3/3 2/2 4/4 1/1 2/5 2/2 0/0 1/2 2/3 0/0 0/0 0/0 0/0	0/0 0/0 0/0 0/0 0/0 0/0 0/0 0/0 0/0 0/0	1/1 0/0 0/0 1/1 0/0 0/0 0/0 0/0 0/0 0/0	0/0 2/2 0/0 0/0 0/0 1/2 0/0 0/0 0/0 0/0 0/1 0/0 0/1 0/0 0/0 0/0	2/2 1/1 1/1 1/1 0/0 1/1 1/1 1/1 1/1 0/0 0/0	0/0 0/0 1/1 2/2 1/1 0/2 0/2 0/1 0/0 0/1 0/0 0/0 2/3 0/0 0/1 0/0	48, 29, 46 9, 33, 42 56, 46 58, 48, 60, 24 53 48, 32, 52WL, 37WL, 66WL 50, 43 27, 58WR 35WL, 19 58WR, 53, 54 57WR
Was 9/16 at Chi 9/23 Sea 9/30 Ari 10/4 at Mia 10/14 GB 10/21 NE 10/28 at SF 11/11 NYJ 11/18 at Ari 11/25 SF 12/2 at Buf 12/9 Min 12/16	LWLWWLLLTLWWWL	11 11 6 3 5 6 8 1 6 1 7 6 1 2	2/2 2/2 0/0 1/1 2/2 1/1 3/3 1/1 4/4 0/0 1/1 2/2	3/3 3/3 2/2 4/4 1/1 2/5 2/2 0/0 1/2 0/0 1/2 2/3 0/0 0/0	0/0 0/0 0/0 0/0 0/0 0/0 0/0 0/0 0/0 0/0	1/1 0/0 0/0 1/1 0/0 0/0 0/0 0/0 0/0 0/0	0/0 2/2 0/0 0/0 0/0 1/2 0/0 0/0 0/0 0/0 0/0 0/1 0/0 0/0 0/0 0/0	2/2 1/1 1/1 1/1 1/1 0/0 0/0 0/0 0/0 0/0 0/0	0/0 0/0 1/1 2/2 1/1 0/2 1/1 0/2 0/2 0/1 0/0 0/1 0/0 0/0 0/0 0/1	48, 29, 46 9, 33, 42 56, 46 58, 48, 60, 24 53 48, 32, 52WL, 37WL, 66WL 50, 43 27, 58WR 35WL, 19 58WR, 53, 54

70 JOSEPH NOTEBOOM

Tackle // TCU // Plano, Texas

Ht./Wt.: 6-5/321 NFL Exp.: Rookie GP/GS: 0/0, (Playoffs): (0/0) Birth Date: 6/19/1995 Acquired: D3-2018 (No. 89)

TRANSACTIONS: Selected by the Rams in the third round (89th overall) of the 2018 NFL Draft (4/27/18).

COLLEGE: Received Honorable Mention All-Big 12 as a senior in 2017...started all 14 games at left tackle in his final year at TCU... closed his career with 40 consecutive starts, representing every game over his final three seasons...became a four-time Academic All-Big 12 honoree with his first-team recognition...selected to play in the Reese's Senior Bowl and invited to the NFL Combine... started all 13 games at left tackle as a junior in 2016...named second-team Academic All-Big 12...as a sophomore in 2015,

started all 13 games for the Frogs on the offensive line...received second team All-Academic Big 12 honors...part of offensive line that allowed TCU to produce a 1,000-yard rusher and 1,000-yard receiver in the same season for just the second time in program history...played in all 13 games as a redshirt freshman in 2014... named first-team Academic All-Big 12...redshirted in his first season on campus in 2013.

PERSONAL: Attended Plano High School where he was a firstteam District 10-5A selection as a senior...named to the *Associated Press* Class 5A honorable mention all-state as a senior.

55 BRIAN

Center // Michigan St. // Hinsdale, Ill.

Ht./Wt.: 6-2/303 NFL Exp.: Rookie GP/GS: 0/0, (Playoffs): (0/0) Birth Date: 10/11/1995 Acquired: D4A-2018 (No. 111)

TRANSACTIONS: Selected by the Rams in the fourth round (111th overall) of the 2018 NFL Draft (4/28/18).

COLLEGE: Four-year letter winner, played in 51 career games, including 38 starts (17 at center, 16 at left guard, five at right guard)...was voted a 2017 team captain...earned second-team All-Big Ten accolades three straight years (2015-17)...extremely durable lineman finished his career starting in 28 consecutive games, including all 13 games at center in 2017...three-time Academic All-Big Ten honoree...versatile lineman played both guard spots and center throughout his collegiate career...as a senior in 2017, led the offensive line with 98 knockdowns...played a team-high 977 snaps...voted the team's most inspirational player (Biggie Munn Award) on offense...received the Downtown Coaches Club Award, given to the team's most outstanding offensive player and the Up Front Award (most outstanding lineman: offense)...named a semifinalist for the William V. Campbell Trophy, widely known as the 'Academic Heisman'...was the 2017 Michael R. Sadler Scholar-Athlete Award recipient (top Division I college football scholar-athlete in state of Michigan)... as a junior in 2016, was one of only three players on the team and the only offensive lineman to start all 12 games...named second-team All-Big Ten choice by the media and third-team pick by the coaches...appeared in all 14 games, including 12 starts (10 at left guard; two at center) as a sophomore in 2015...collected 82.5 knockdowns during the regular season, second most on the team...as a freshman in 2014, named a first-team Freshman All-American by the Football Writers Association of America and Scout.com.

PERSONAL: Three-year starter at Hinsdale Central for Coach Rich Tarka...earned first-team all-state honors (8A) from the Illinois High School Coaches Association and *Chicago Tribune* as a senior...two-time All-West Suburban Conference first-team honoree... also played on the defensive line recorded 16 tackles, including three for losses and 1.0 sack (11 yards), along with an interception and fumble recovery in 2013...first wrestler in Hinsdale Central history to win four state medals (second at 285 pounds in 2014; first at 285 in 2013; third at 285 in 2012; third at 215 in 2011)...as a junior, won the 2013 3A state wrestling championship at heavyweight (285 pounds), finishing the season with a perfect 48-0 record...nearly claimed back-to-back state titles at 285 pounds, but lost in overtime in the championship match; finished his senior year with a 45-2 record...ranked sixth nationally at 285 pounds by IntermatWrestle.com...also won the state title in the shot put in 2013...selected Chicago Sun-Times Male Athlete of the Year for 2013-14...was named the No. 1 Doings/Pioneer Press West Group sports story of 2013...son of John and Leslie Allen... his older brother, Jack, was a four-year letter winner (2012-15) and two-time first-team All-American center (2014-15) at Michigan State; he spent his rookie season (2016) in the NFL with the New Orleans Saints...his younger brother, Matt, is an offensive lineman at Michigan State...majored in economics.

57 JOHN FRANKLIN-MYERS

Defensive Line // Stephen F. Austin // Greenville, Texas

Ht./Wt.: 6-4/288 NFL Exp.: Rookie GP/GS: 0/0, (Playoffs): (0/0) Birth Date: 9/26/1996 Acquired: D4B-2018 (No. 135)

TRANSACTIONS: Selected by the Rams in the fourth round (135th overall) of the 2018 NFL Draft (4/28/18).

COLLEGE: Three-time All-Southland selection, including garnering first-team honors as a junior in 2016...three-time Southland All-Academic Team honoree...completed his collegiate career fifth on Stephen F. Austin's all-time career tackles for loss list with 37.5 over four seasons...finished ninth in program history in all-time career sacks (17.5)...compiled 130 total tackles in four seasons, including 70 solo stops...forced five fumbles and had 22 quarterback hurries throughout his career...named to the 2018 National Football Foundation Hampshire Honor Society for maintaining a cumulative 3.2 GPA or better throughout his collegiate career...as a senior in 2017, named All-Southland Second-Team and Southland All-Academic Team member... played in all 11 games at defensive end with 10 starts...led the Lumberacks defensive front in his final season collegiate season with a team-best 13.5 tackles for a combine loss of 46 yards... in 2016 as a junior, named All-Southland Conference First-Team selection...Southland All-Academic selection...played in all 11

games for the Lumberjacks with nine starts at defensive end... finished the 2016 season with 32 tackles, including 20 solo stops, with 14.5 tackles for loss, 8.0 sacks, four forced fumbles and nine quarterback hurries...led the Southland Conference in both QBH and forced fumbles...as a sophomore in 2015, received All-Southland Conference Second-Team honors...Southland All-Academic selection...played in all 11 games for the Lumberjacks with four starts...recorded 32 tackles on the year, including 17 solo stops...as a true freshman in 2014, appeared in eight games... finished with 11 tackles on the year, including six solo tackles and a tackle for loss.

PERSONAL: Three year starter at defensive end at Greenville High School...two-time first-team all-district selection...two-time program Defensive MVP...coached by Chawn Cooper and Marvin Sedberry...earned additional letters in basketball and track and field...A/B honor roll student...aunt is Suzanne Reeves...born in Los Angeles, California...brother Ernesto Villasenor is a defensive lineman at Adams State...majored in kinesiology at Stephen F. Austin.

JOHN FRANKLIN-MYERS COLLEGIATE STATISTICS

		REGULAR SEASON												
			Tackle	es				Inte	erceptio	ns			Fur	nbles
Year	Team	Games	Total	Solo	Asst.	Sacks	Yards	Int.	Yards	Long	TD	PD	FF	FR
2014	SFA	8	11	6	5	0.0	0.0	0	0	0	0	0	0	0
2015	SFA	11	32	17	15	6.0	41.0	0	0	0	0	0	0	0
2016	SFA	11	32	20	12	8.0	59.0	0	0	Ō	0	0	4	2
2017	SFA	11	55	27	28	3.5	24.0	0	0	Ō	0	0	1	0
Totals		41	130	70	60	17.5	124.0	0	0	0	0	0	5	2



Linebacker // Virginia // Baltimore, Md.

Ht./Wt.: 6-0/244 NFL Exp.: Rookie GP/GS: 0/0, (Playoffs): (0/0) Birth Date: 1/25/1995 Acquired: D5A-2018 (No. 147)

TRANSACTIONS: Selected by the Rams in the fifth round (147th overall) of the 2018 NFL Draft (4/28/18).

COLLEGE: Finished career ranked fifth all-time at Virginia with 411 career tackles...became just the second player in ACC history to lead the league in tackles in three straight seasons, joining Boston College's Luke Kuechly (2009-11)...[along with Quin Blanding (137) and Jordan Mack (114)] became one-of-two FBS programs (New Mexico State) and the only "Power 5" school to have a trio of players with at least 100 tackles in the same season...As a senior in 2017, named Sporting News All-American first-team, Walter Camp All-American second-team, Football Writers Association of America All-American second-team, USA Today All-American second-team, Associated Press All-American third-team, All-ACC first-team, Campbell Trophy Winner (Academic Heisman), Butkus Award Semifinalist, Jason Witten Collegiate Man of the Year Semifinalist, Lott IMPACT Trophy Finalist, Bobby Bowden Award Finalist...started all 13 of UVA's 2017 games...led the ACC in tackles for the third year in a row...his 145 tackles rank No. 2 alltime at UVA on the single-season list...as a junior in 2016, named FWAA All-America second-team, All-ACC first-team, Coaches All-ACC first-team, CoSIDA Academic All-American second-team, ESPN.com All-ACC team, Associated Press All-ACC first-team, semifinalist for the Butkus Award, semifinalist for the Lott IMPACT Trophy...started all 12 of UVA's games in 2016...led the ACC and finished third in the nation with 11.2 tackles per game...his 134 tackles tied with Wali Rainer for fourth-most single-season tackles in Virginia's program history...as a sophomore in 2015, named College Sports Madness All-American third-team, All-ACC firstteam, All-ACC Coaches second-team...started all 12 of UVA's games in 2015 as a sophomore...finished the regular season first in the ACC and 17th in the nation with 117 tackles...registered double-digit tackles in seven of UVA's 12 games...led UVA with 82 tackles on rushing plays...as a redshirt freshman in 2014, appeared in all 12 of Virginia's games...saw most of his time on special teams...finished season with 15 defensive tackles and a team-leading nine special teams tackles ... made collegiate debut against No. 7 UCLA in the season opener.

PERSONAL: A linebacker and tight end at the Gilman School for Head Coach Biff Poggi...a three-year letterwinner and a three-time All-Maryland Interscholastic Athletic Association Conference honoree...two-time Maryland Consensus All-State first-team defense ... two-time All-Metro first-team ... was the 2012 All-Metro Defensive Player of the Year...Baltimore Sun's Defensive Co-Player of the Year...helped Gilman to a MIAA A Conference title defense...served as team captain as a senior and helped lead Gilman to a No. 19 ranking in the USA Today Super 25 high school team rankings...a 2011 MaxPreps Air Force Junior All-American second-team linebacker...also played lacrosse at Gilman in 2011... volunteered with Ronald McDonald House Charities and the Agape House... son of Michael and Donna Kiser...has a younger brother, Jordan.

MICAH KISER COLLEGIATE STATISTICS

					RE	GULAR	SEASO	Ν						
			Tackles					Interce	eptions				Fum	bles
Year	Team	Games	Total	Solo	Asst.	Sacks	Yards	Int.	Yards	Long	TD	PD	FF	FR
2014	Virginia	12	15	9	6	0.0	0.0	0	0	0	0	0	0	0
2015	Virginia	12	117	64	53	7.5	48.0	0	0	0	0	2	3	2
2016	Virginia	12	134	65	69	6.5	41.0	1	7	7	0	7	5	2
2017	Virginia	13	145	50	95	5.0	36.0	0	0	0	0	4	0	2
Totals	· ·	49	411	188	223	19.0	125.0	1	7	7	0	13	8	6

45 OGBONNIA OKORONKWO

OLB // Oklahoma // Houston, Texas

Ht./Wt.: 6-2/253 NFL Exp.: Rookie GP/GS: 0/0, (Playoffs): (0/0) Birth Date: 4/24/1995 Acquired: D5B-2018 (No. 160)

TRANSACTIONS: Selected by the Rams in the fifth round (160th overall) of the 2018 NFL Draft (4/28/18).

COLLEGE: Recorded 21.0 career sacks to rank second in Oklahoma University history by a linebacker and tied for seventh overall...as a senior in 2017, named first-team All-American (Walter Camp)...second-team All-American (AP, FWAA, Sporting News)...semifinalist for the Bednarik Award, Butkus Award and Lott IMPACT Trophy...named the co-Big 12 Defensive Player of the Year and first-team All-Big 12 by the league's coaches... started all 14 games...ranked second in Big 12 with 17.5 tackles for loss and third with 8.0 sacks...finished third on team with 76 tackles...in 2016 as a junior, Named second-team All-Big 12 by

league's coaches and AP...registered 9.0 sacks which was tied for the most in OU single-season history by a linebacker and were third most in Big 12 overall on year...led squad and tied for fifth in Big 12 with 12.0 tackles for loss, resulting in a total loss of 62 yards...as a sophomore in 2015, played in nine games...registered nine total tackles...added 2.0 sacks resulting in 12 yards lost... appeared in 11 games as a redshirt freshman in 2014...tallied eight tackles (four solo stops)...posted 2.0 sacks resulting in 19 yards lost...redshirted in 2013.

PERSONAL: Pronounced o-BO-ny-uh o-kor-RON-kwo... graduated in December 2017 with a degree in African and African-American studies.

OGBONNIA OKORONKWO COLLEGIATE STATISTICS

	REGULAR SEASON												
		Tackles					Interce	eptions				Fum	bles
Year	Team Games	Total	Solo	Asst.	Sacks	Yards	Int.	Yards	Long	TD	PD	FF	FR
2014	Oklahoma 11	8	4	4	2.0	15.0	0	0	0	0	0	0	0
2015	Oklahoma 9	9	5	4	2.0	12.0	0	0	0	0	0	0	0
2016	Oklahoma 12	71	50	21	9.0	54.0	0	0	0	0	3	2	0
2017	Oklahoma 14	76	47	29	8.0	61.0	0	0	0	0	2	3	2
Totals	49	164	106	58	21.0	142.0	0	0	0	0	5	5	2



TRANSACTIONS: Selected by the Rams in the sixth round (176th overall) of the 2018 NFL Draft (4/28/18).

COLLEGE: Played in 33 games with 12 starts in three seasons at Tennessee...amassed 1,573 yards rushing on 327 carries (4.8 yards per attempt) at 15 touchdowns in his career...added 350 yards receiving on 43 receptions (8.1 yards per reception) in his three seasons with the Vols...played in 11 games as a junior in 2017...finished with a career-high 778 yards and nine touchdowns on 189 rushes...tallied over 100 rushing yards per game...added 299 yards receiving on 37 receptions, averaging 8.1 yards per catch... one-of-four players in the country to lead team in rushing yards and

receptions...appeared in 12 games with one start as a sophomore in 2016...led all UT running backs with 630 yards rushing on 98 carriers, averaging 6.4 yards per rush...added five touchdowns on the ground...caught six passes for 51 yards...played 10 games as a true freshman in 2015...carried the ball 40 times for 166 yards and one touchdown...contributed on special teams.

PERSONAL: Prepped at Oak Park High School in Oak Park, Mich., for coach Greg Carter...son of Lateasha Orsborne and John Kelly Sr...majored in Journalism and Electronic Media at Tennessee...recipient of Michael & Christy Coffey Athletic Scholarship Endowment.

JOHN KELLY COLLEGIATE STATISTICS

					REGUL	AR SEAS	SON					
				Receivi	ng				Rushi	ing		
Year	Team	Games	No.	Yards	Avg.	Long	TD	Att.	Yards	Avg.	Long	TD
2015	Tennessee	10	0	0	0.Ŏ	0	0	40	165	4.Ť	22	1
2016	Tennessee	12	6	51	8.5	17	0	98	630	6.4	73	5
2017	Tennessee	11	37	299	8.1	52	0	189	778	4.1	38	9
Totals		33	43	350	8.1	52	0	327	1,573	4.8	73	15



TRANSACTIONS: Selected by the Rams in the sixth round (192nd overall) of the 2018 NFL Draft (4/28/18).

COLLEGE: Helped anchor the Black Bear offensive line that helped the offense average 24.6 points per game as a senior in 2017...Maine ball carriers averaged 4.5 yards per attempt with Demby providing blocks...in 2016 as a junior, received All-CAA Third Team honors...named a team captain...voted Maine Offensive Lineman of the Year...started all 10 games he appeared in...helped lead an offensive line which tied for fourth fewest sacks allowed (14) in the CAA...as a sophomore in 2015, started 10 games...led an offensive line which tied for fourth in sacks allowed (18), down 23 from the prior season...named to CAA All-Academic team...in 2014 as a freshman, started 10 games at left tackle... played a large part in building Maine's run game which produced 100-plus yard rushers in two of its final three games...named a Maine Scholar-Athlete Rising Star...received CAA All-Academic Team honors.

PERSONAL: As a prep, named first-team All-South Jersey...voted first-team All-Conference...named first-team Atlantic City Press All-Star...won "King Scholar of the Year" award...graduated Summa Cum Laude...son of Jasmine and Shane Demby...majored in kinesiology/physical education at Maine.

69 SEBASTIAN JOSEPH-DAY

Defensive Tackle // Rutgers // Stroudsburg, Pa.

Ht./Wt.: 6-4/310 NFL Exp.: Rookie GP/GS: 0/0, (Playoffs): (0/0) Birth Date: 3/21/1995 Acquired: D6C-2018 (No. 195)

TRANSACTIONS: Selected by the Rams in the sixth round (195th overall) of the 2018 NFL Draft (4/28/18).

COLLEGE: Fifth-year senior played in 50 career games overall, including 49 consecutive to end career...as a senior in 2017, started all 12 games at nose tackle...named honorable mention All-Big Ten in the coaches' vote...split the Homer Hazel Award for the team's MVP...named to the Academic All-Big Ten list for the third-straight year...honored as the team's recipient of the Big Ten Sportsmanship Award...totaled 41 tackles with 4.5 for a loss, 1.5 sacks, one pass batted down, one forced fumble one blocked field goal...in 2016 as a junior, played in all 12 games with 11 starts at nose tackle...named to the Academic All-Big Ten list...made

30 tackles on the season with 3.5 for loss, 1.0 sack, one forced fumble and one blocked field goal...as a sophomore in 2015, started all 12 games at nose tackle...one-of-22 in the program to be named Academic All-Big Ten...finished third on the team with 5.5 TFL...totaled 22 tackles on the season...as a redshirt freshman in 2014, played in all 13 games on the defensive line... registered three total tackles on the season...as a true freshman in 2013, appeared in one game before receiving a medical redshirt.

PERSONAL: Received undergraduate degree in journalism and media studies...was a graduate student in the labor studies program his final year at Rutgers.

SEBASTIAN JOSEPH COLLEGIATE STATISTICS

	REGULAR SEASON Tackles Interceptions Fu													
			Tackles											
Year	Team	Games	Total	Solo	Asst.	Sacks	Yards	Int.	Yards	Long	TD	PD	FF	FR
2014	Rutgers	1	1	1			Redshirt			•				
2014	Rutgers	13	3	0	3	0.0	0.0	0	0	0	0	0	0	0
2015	Rutgers	12	22	15	7	1.0	5.0	0	0	0	0	0	0	0
2016	Rutgers	12	30	13	17	1.0	6.0	0	0	0	0	1	1	0
2017	Rutgers	12	41	15	26	1.5	6.0	0	0	0	0	1	1	0
Totals		50	97	44	53	3.5	17.0	0	0	0	0	2	2	Ō



OLB // Louisville // Des Moines, Iowa

Ht./Wt.: 6-4/259 NFL Exp.: Rookie GP/GS: 0/0, (Playoffs): (0/0) Birth Date: 4/1/1995 Acquired: D6D-2018 (No. 205)

TRANSACTIONS: Selected by the Rams in the sixth round (205th overall) of the 2018 NFL Draft (4/28/18).

COLLEGE: Appeared in 13 games, making 12 starts...had eight games with five or more tackles...finished the season with a career-high 62 tackles...ranked third on the team with 4.5 sacks and 12.0 TFL...named the recipient of the ACC's Brian Piccolo Award, bestowed to the 'most courageous' football player in the conference...received medical redshirt for the 2016 campaign... in 2015 as a junior, finished 33rd nationally in sacks with 8.5... earned all-ACC honorable mention accolades...appeared in 12 games making eight starts..totaled 32 total tackles and 10.0 TFL...

second on the team in sacks with 8.5...hauled in his first career interception in the fourth quarter and returned it 27 yards against Syracuse...as a sophomore in 2014, appeared in 11 games at outside linebacker...totaled seven tackles, two TFL and 1.0 sack... attended and played one season at Iowa Western Community College in 2013...tallied 44 tackles and 13.5 sacks, including 22 TFL...was named to MFC first team defensive line and was tabbed a second team All-American.

PERSONAL: Son of Regina and Miles Young...communications major at Louisville ... attended Lincoln High School in Des Moines, Iowa...a four-year varsity starter on the hardwood in high school.

TREVON YOUNG COLLEGIATE STATISTICS

	REGULAR SEASON													
		Tackles Interceptions												bles
Year	Team	Games	Total	Solo	Asst.	Sacks	Yards	Int.	Yards	Long	TD	PD	FF	FR
2014	Louisville	11	7	5	2	1.0	6.0	0	0	0	0	0	0	0
2015	Louisville	12	32	20	12	8.5	67.0	1	27	27	0	2	2	0
2016	Louisville						Redshirt							
2017	Louisville	13	62	37	25	4.5	20.0	0	0	27	0	5	0	1
Totals		36	101	62	39	14.0	93.0	1	27	27	0	7	2	1

A State of the second state of the second

TRANSACTIONS: Selected by the Rams in the seventh round (231st overall) of the 2018 NFL Draft (4/28/18).

COLLEGE: Became the first player in TCU history to lead the team in tackles for three consecutive seasons, topping the 100 mark in all three campaigns...as a senior in 2017, posted 108 stops on the season, which also enabled him to become the career leader in tackles (343) in the 17-year tenure of Head Coach Gary Patterson...named first-team All-Big 12 for the second-straight season...voted honorable-mention Big 12 Defensive Player of the Year...selected as the Valero Alamo Bowl Defensive Most Valuable Player for the second time in three seasons...started all 12 games in which he appeared...finished third in the Big 12 with 108 total tackles, including seven TFL...posted five games with double-digit stops, including four straight to end the year...in 2016 as a junior, started all 13 games, including first 12 games at linebacker then at strong safety for the AutoZone Liberty Bowl...

12...led the Big 12 and was ninth in FBS with 130 total tackles... posted 72 solo stops and 58 assisted tackles...posted double-digit tackles in eight games, including career-high 19 against Texas Tech...recorded 3.0 TFL, 1.5 sacks, one fumble forced, two fumble recoveries and two pass breakups...as a sophomore in 2015, played in all 13 games with 11 starts...honorable mention All-Big 12...led the Horned Frogs in total tackles during the 2015 season with 105 stops, including 63 solo tackles...had 8.0 TFL...snared one interception, two pass breakups...forced three fumbles...in 2014 as a freshman, appeared in all 13 games...saw playing time on defense and special teams.

Acquired: D7A-2018 (No. 231)

PERSONAL: Prepped at Longview High School...named District 12-5A Defensive Most Valuable Player as a senior...*Associated Press* honorable-mention 5A All-State selection...totaled eight interceptions and eight pass breakups as a senior...added four defensive touchdowns and two on punt returns as well as one blocked punt.

TRAVIN HOWARD COLLEGIATE STATISTICS

		REGULAR SEASON												
			Tackles		Interceptions								Fum	bles
Year	Team	Games	Total	Solo	Asst.	Sacks	Yards	Int.	Yards	Long	TD	PD	FF	FR
2014	TCU	13	0	0	0	0.0	0.0	0	0	0	0	0	0	0
2015	TCU	13	105	63	42	1.0	8.0	1	4	4	0	2	3	0
2016	TCU	13	130	72	58	1.5	7.0	1	5	5	0	2	1	2
2017	TCU	12	108	60	48	1.0	7.0	1	19	19	0	7	0	0
Totals		51	343	195	148	3.5	22.0	3	28	19	0	11	4	2



TRANSACTIONS: Selected by the Rams in the seventh round (244th overall) of the 2018 NFL Draft (4/28/18).

COLLEGE: As a senior in 2017, started all 13 games for the Mustangs...tied for the national lead with three blocked kicks... was second on the team with 74 tackles (42 solo stops)...had 15.5 TFL, 9.5 sacks and 10 quarterback hurries (all team highs)... registered 4.0 sacks against UConn, tied for most in a game at SMU...ranked sixth nationally in sacks per game (0.73)...finished 13th among active FBS players in sacks (20.5)...moved up to a tie for second on SMU's all-time list with 20.5 career sacks... his 9.5 sacks in 2017 placed him tied for fifth in a season at SMU...finished his career in the top 15 among active leaders for assisted sacks (ninth), sack yards (11th), TFL yards (11th), total TFL (12th), total sacks (13th) and solo sacks (14th)...in 2016 as a junior, started all 12 games at defensive end...named first-team All-American Athletic Conference, becoming the first

Mustang defensive lineman since 2012 to be named first-team allconference...anchored the Mustang defense finishing fifth in the AAC in TFL (15) and tied for sixth in sacks (6.0)...ranked second on the team with 65 tackles...started all 12 games at defensive end in 2015 as a sophomore...posted a team-high 64 tackles and nine TFL...recorded 5.0 sacks, two QB hurries and a forced fumble...blocked a field goal that was returned for a touchdown... as a redshirt freshman in 2014, played in all 12 games...made 23 tackles (12 solo)...added two QBHs...appeared in some goalline offensive sets, catching a two-point conversion at Tulsa and hauling in a three-yard touchdown reception against USF... redshirted as a true freshman in 2013.

PERSONAL: A two-time District MVP...named first-team 2A All-State selection and the All-State Defensive MVP (*Associated Press*)...earned additional letters in basketball, baseball, powerlifting and track.

JUSTIN LAWLER COLLEGIATE STATISTICS <

	REGULAR SEASON													
			Tackles					Interco	eptions				Fum	bles
Year	Team	Games	Total	Solo	Asst.	Sacks	Yards	Int.	Yards	Long	TD	PD	FF	FR
2014	SMU	12	23	12	11	0.0	0.0	0	0	0	0	0	0	0
2015	SMU	12	64	43	21	5.0	27.0	0	0	0	0	1	1	0
2016	SMU	12	65	45	20	6.0	51.0	0	0	0	0	0	0	1
<u>2017</u>	SMU	13	74	42	32	9.5	67.0	0	0	0	0	2	2	0
Totals		49	226	142	84	20.5	145.0	0	0	0	0	3	3	1



TRANSACTIONS: Signed by the Rams as an undrafted rookie free agent (7/24/18).

COLLEGE: Began his collegiate career playing quarterback at Alcorn State as a freshman in 2013...committed to Prairie View A&M in 2015 after being recruited from Hinds Community College (Raymond, Miss.)...played in 24 games for the Panthers...as a senior in 2017, earned first-team All-SWAC honors...recorded

career-highs in receptions (48), yards (844), touchdowns (12) and 100-yard games (three)...as a junior in 2016, recorded 28 receptions, 454 yards and six touchdowns...as a sophomore in 2015, recorded 28 receptions, 499 yards and three touchdowns. **PERSONAL:** Originally from D'Lo, Mississippi.

A 2 NATE 42 NATE Ht/Wt.: 6-0/209

NFL Exp.: Rookie GP/GS: 0/0, (Playoffs): (0/0) Birth Date: 12/5/1994 Acquired: UDFA-2018

TRANSACTIONS: Signed by the Rams as an undrafted rookie free agent (6/8/18).

COLLEGE: As a senior in 2016, led the nation in solo tackles per game (8.9)...ranked second in the nation in total tackles per game (12.3)...named to Bednarik Award Watch List...named MAC East Defensive Player of the Week after making 17 tackles at Penn State...played and started in nine games...recorded a career-high 13 solo tackles in win over Monmouth...in 2015 as a junior, named to Academic All-MAC Team for the second time in his career... named to All-MAC First Team...made 15 or more tackles in six of last nine games...led MAC with 141 total tackles...made season-high 16 tackles against Bowling Green and Akron...named to Hero Sports Non-Power Five All-America First Team...named to both Athlon and Phile Steele's Preseason All-MAC First Team...played in all 12 games, starting 11...during his sophomore season in 2014, earned MAC Distinguished Scholar Athlete award...named

All-MAC First Team...ranked third in the nation in tackles per game (12.5) and sixth in solo tackles (6.8)...named to Academic All-MAC Team...recorded 10 or more tackles in eight games...named to Phil Steele's Postseason All-MAC First Team...earned MAC East Division Defensive Player of the Week after 18 tackles, two forced fumbles and a fumble recovery against Ohio...co-recipient of Read Award, given in spring for exemplifying hard work and dedication beyond the call of duty...named MAC East Defensive Player of the Week for his 16 tackles, 12 solo stops and 1.5 tackles for loss at Northern Illinois...started all 11 games...in 2013 as a freshman, played in all 12 games, starting three...made 37 tackles, including 21 solo stops...posted 1.5 tackles for loss...earned first career start at Akron

PERSONAL: Recipient of Jim and Carrie Urda Endowed Football Scholarship...has a twin brother, Nick, who played running back at Kent State and is also on the Rams roster.



TRANSACTIONS: Signed by the Rams as an undrafted rookie free agent (5/14/18).

COLLEGE: As a senior in 2017, named MAC East Offensive Player of the Week after rushing for 119 yards, a TD and a 2-pt conversion along with 105 yards passing and two TD tosses in win over Howard...named to Athlon's Preseason All-MAC First Team... named to the Hampshire Honor Society...as a redshirt junior in 2016, led Flashes with 12 touchdowns (10 rushing) and 920 rushing yards...completed 72 passes for 868 yards and four touchdowns... earned Lt. Jack Rittichier Award as Team MVP...became first Kent State player since 1973 to earn back-to-back MAC Offensive Player of the Week honors after rushing for 224 yards and tying a program record of four rushing touchdowns at Buffalo...named MAC East Offensive Player of the Week after throwing for 285 yards and two touchdowns and rushing for 117 yards and a touchdown against Akron in first career start at quarterback...earned third MAC East Offensive Player of the Week honor after rushing for 141 yards and a touchdown against No. 14 Western Michigan...earned MAC Distinguished Scholar Athlete honors...named to Academic All-MAC Team...caught seven passes, including two touchdowns in win over Monmouth...had a 26-yard punt return against NC A&T, the team's longest since 2014...granted a medical hardship by the NCAA in 2015...in 2014 as a sophomore, played in all 11 games... led the team with 516 rushing yards...made 27 catches for 199 yards and one touchdown...posted a career-high 95 rushing yards versus Akron...made first career start at running back and scored first career to uchdown versus South Alabama...made switch from receiver to running back in spring...as a true freshman in 2013, played in all 12 games...recorded 10 tackles on kickoff...recovered one fumble against LSU.

PERSONAL: Recipient of Jim and Carrie Urda Endowed Football Scholarship...has a twin brother, Nate, who played safety at Kent State.

61 JEREMIAH 661 KOLONE Offensive Line // San Jose St. // Fallbrook, Calif.

Ht./Wt.: 6-3/316 NFL Exp.: Rookie GP/GS: 0/0, (Playoffs): (0/0) Birth Date: 10/23/1994 Acquired: UDFA-2018

TRANSACTIONS: Signed by the Rams as an undrafted rookie free agent (5/1/18).

COLLEGE: Completed five seasons with the Spartans...twotime honorable mention All-Mountain West...four-year starter at offensive left guard...also started at center...played and started in 42 games, 36 consecutive starts during his college career...as a senior in 2017, named a co-captain at the start of the season season...started the first six games of the season at left guard and the seventh game of the year at center...missed the final six games of the season due to injury...in 2016 as a junior, received honorable mention All-Mountain West for the second season in a row...one-of-two players on the team and the only player on offense to start all 12 games...started 10 games at left guard and two at center...as a sophomore in 2015, named honorable mention All-Mountain West...started all 13 games...one-of-four sophomores to start in every game in the offensive line...part of an offensive line that paved the way for at least 2,000 rushing and 2,000 passing yards in the regular season...played in 10 games as a redshirt freshman in 2014...redshirted his first season on campus in 2013.

PERSONAL: A native of Pago Pago, American Samoa...justice studies major at SJSU...would like to become a Marine or enlist in the Army...came to the United States in 1998 when the family relocated to Hawaii prior to settling in the San Diego area...played all of the offensive line positions and was a defensive tackle during his high school career...a three-time All-Avocado East League selection and a two-time first-team All-North County choice.

15 AARON LACOMBE

Wide Receiver // Cal Lutheran // Westlake Village, Calif.

Ht./Wt.: 6-3/205 NFL Exp.: Rookie GP/GS: 0/0, (Playoffs): (0/0) Birth Date: 4/6/1995 Acquired: UDFA-2018

TRANSACTIONS: Signed by the Rams as an undrafted rookie free agent (7/24/18).

COLLEGE: As a senior, earned first team All-Southern California Intercolegiate Athletic Conference for a second consecutive year... led team in receiving with 45 receptions for 952 yards and seven touchdowns...played in all eight games...averaged 119 yards per game...as a junior in 2016, led the team in receptions (40), receiving yards (886) and touchdowns (11)...earned first team All-SCIAC...played in all nine games...while playing at Moorpark College in 2015 he earned first team All-Conference honors... played two years at University of Arizona...won the 2013 Advocare V100 Bowl.

PERSONAL: Born in Westlake Village, Calif....son of Michelle and Roger Lacombe...has two siblings...majored in business/ economics.

35 AFOLABI

Defensive Back // Colorado // Snellville, Ga.

Ht./Wt.: 6-1/214 NFL Exp.: Rookie GP/GS: 0/0, (Playoffs): (0/0) Birth Date: 7/28/1995 Acquired: UDFA-2018

TRANSACTIONS: Signed by the Rams as an undrafted rookie free agent (5/14/18).

COLLEGE: Finished his career ranked 101st all-time on Colorado University's tackles chart with 171 (114 solo)...in 2017 as a senior, started all 12 games at free safety...finished fourth on the team in tackles with 69 (48 solo, including six for losses) and played the third-most snaps (804)...posted one interception, four third-down stops, four passes broken up, three forced fumbles, and a fumble recovery that he returned 11 yards...as a junior in 2016, started all 13 games at free safety plus the Alamo Bowl...finished second on the team with 80 tackles in 792 snaps from scrimmage...credited with two tackles for losses..six pass breakups and forced and recovered one fumble...helped the CU secondary rank No. 3 in the country in pass efficiency defense, while opposing quarterbacks completed just 48.3 percent of their passes on the Buffaloes...

in 2015 as a sophomore, played in all 13 games, 12 on defense and all 13 on special teams...played 237 snaps on defense and recorded 22 tackles (17 solo)...caused an interception and a pass deflection... as a freshman in 2014 at Butler Community College, earned honorable mention in the Kansas Jayhawk Community College Conference (KJCCC) honors...posted 46 tackles (24 solo) with three TFL, along with two passes broken up and a forced fumble.

PERSONAL: Graduated with a degree in Economics from Colorado in December 2017...earned his A.A. degree from Butler Community College in December 2014...hobbies include photography and music...older brother (Charles Olatunji) played wide receiver at Auburn and his younger brother (Lateef Laguda) was a receiver at Georgia State...he is fully ordained as a youth minister.

Image: Wight of the system of the system

TRANSACTIONS: Signed by the Rams as an undrafted rookie free agent (5/14/18).

COLLEGE: In 2017, named a second team All-GAC selection at tight end...hauled in 14 catches for 173 yards...converted fiveof-14 receptions into touchdowns...averaged 12.4 yards per catch and had a long reception of 42 yards for the year...prior to SE, most recently spent a season as a walk on at Oklahoma State playing basketball...appeared in four games on the hardwood... prior to OSU, started his baseball collegiate career at Eastern Oklahoma State before playing at Texas as a sophomore and Cameron as a junior...at Cameron he was an all-LSC selection as a shortstop. **PERSONAL:** Drafted in the 19th round by the Atlanta Braves as an outfielder...advanced to Class-A ball in the middle of the 2014 season and saw action with Rome in 2015...retired from baseball in 2015 with a career .210 average in 267 at bats, with 56 hits, 12 doubles and two home runs...a two-sport standout at Chattanooga HS in Chattanooga, Okla...a first-team Louisville Slugger All-American at shortstop...also a first-team all-state selection... played high school basketball, averaging 18.7 points per game his senior season...majored in occupational safety and health.

33 CURTIS MIKELL

Defensive Back // Southern Miss. // Bassfield, Miss.

Ht./Wt.: 5-8/181 NFL Exp.: Rookie GP/GS: 0/0, (Playoffs): (0/0) Birth Date: 11/25/1995 Acquired: UDFA-2018

TRANSACTIONS: Signed by the Rams as an undrafted rookie free agent (5/2/18).

COLLEGE: In 2017 as a senior, played in 13 games...registered 49 total tackles (40 solo)...added four TFL...intercepted one pass and returned it 61 yards...tallied 15 PDs on the season...recovered one fumble...as a junior in 2016, started four-of-13 games in which he appeared...compiled 36 tackles (five solo)...recorded two interceptions in the win at UTEP, the second of which tying a school-record 100 yards on the return...became the first Golden

Eagle with two interceptions since 2011...in 2015 as a sophomore, played in all 14 games, primarily on special teams...finished with 30 tackles (22 solo), including one for loss...as a true freshman in 2014, played in all 12 games...recorded 48 yards receiving on six catches.

PERSONAL: Majored in sport management at Southern Miss... also played baseball in high school...earned All-State, All-Region, All-District and Team MVP accolades in baseball...was an honor student.

Bab Steven Bab Steven Wide Receiver // USC // Pasadena, Calif. Ht./Wt.: 5-10/186 NFL Exp.: Rookie GP/GS: 0/0, (Playoffs): (0/0). Birth Date: 5/2/1994 Acquired: UDFA-2018

TRANSACTIONS: Signed by the Rams as an undrafted rookie free agent (5/1/18).

COLLEGE: Amassed 109 receptions for 1,287 yards (11.8 avg) with 11 TDs in his career...added five kickoff returns for 91 yards (18.2 avg)...returned two punts for two yards...carried the ball three times for seven yards (2.3 avg)...his 109 receptions ranks 25th on USC's career list...appeared in 42 games in his career, with 18 starts...as a senior in 2017, appeared in 12 games with seven starts...tallied 41 receptions (third on USC) for 644 yards (15.7 avg)...recorded four touchdowns...added a 10-yard run...received All-PAC 12 honorable mention...as a junior in 2016, played in

USC's first seven games with three starts...totaled 24 catches for 226 yards (9.4 avg) with one touchdown...recorded five kickoff returns for 91 yards...in 2015 as a sophomore, played in 12 games with six starts...posted 37 receptions (second on USC) for 335 yards (9.1 avg)...notched four receiving touchdowns...fielded one punt for one yard...played in 11 games with two starts as a redshirt freshman in 2014...recorded seven receptions for 82 yards and two touchdowns...redshirted as a true freshman in 2013.

PERSONAL: Received his bachelor's degree in communication from USC in the spring of 2016...worked towards a master's degree in communication management in his final season at USC.

61 MCKAY MURPHY

Defensive Tackle // Weber St. // Alpine, Utah

Ht./Wt.: 6-4/295 NFL Exp.: Rookie GP/GS: 0/0, (Playoffs): (0/0) Birth Date: 9/5/1991 Acquired: UDFA-2018

TRANSACTIONS: Signed by the Rams as an undrafted rookie free agent (5/1/18).

COLLEGE: Two-Time All-Big Sky honoree, including first-team honors in 2017...played in 38 career games...totaled 106 career tackles with 19.5 TFL...notched 5.0 career sacks...in 2017 as a senior, earned first-team All-Big Sky honors on the defensive line, helping Weber State to a Big Sky title and its best season in school history...started all 14 games for the Wildcats and finished fifth in the Big Sky in TFL with 14, resulting in a loss of 48 yards total...added 4.0 sacks on the year, third most on the Wildcat team...as a junior in 2016, returned from an injury and earned All-Big Sky Honorable Mention honors...started all 12 games at defensive tackle for the Wildcats...totaled 37 tackles (11 solo)...

added 3.5 TFL on the season...recorded 1.0 sack...received a medical redshirt as a sophomore in 2015...as a redshirt freshman in 2014, played in all 12 games...recorded 29 tackles on the year (nine solo)...redshirted as a true freshman at Utah in 2013.

PERSONAL: Married his wife Sarah in January 2015...couple has a daughter, Norah, born in February 2016...his parents are Dale and Nancy Murphy...father Dale is a former two-time Major League Baseball National League MVP (1982, 1983) and a seven-time All-Star...one-of-eight children...has six older brothers and one younger sister...brothers Jake and Shawn have both played in the NFL...served a two-year LDS Church mission to Louisville, Ky... majored in exercise and sport at Weber State.



TRANSACTIONS: Signed by the Rams as an undrafted rookie free agent (5/14/18).

COLLEGE: In 2017 as a senior, named to All-Big 12 Second Team by league's coaches...started every game (14) for third-consecutive year...tied for fourth on team with 63 tackles and ranked third with six PDs...recorded six tackles (including a seven-yard sack) and returned a fumble 46 yards for a fourth-quarter touchdown in College Football Playoff Semifinal at Rose Bowl against Georgia...an honorable mention All-Big 12 selection as a junior in 2016 by league's coaches...started all 13 games (12 at strong safety and one game at nickelback) in 2016...tied for second on team with two interceptions and tied for third with four

pass breakups...registered 63 total tackles...added three TFL and recovered a fumble...as a sophomore in 2015, named to All-Big 12 Second Team by AP and ESPN.com...an honorable All-Big 12 selection by league's coaches...started all 13 games (eight at strong safety, three at free safety and two at nickelback)...totaled 60 tackles (41 solo)...added 1.5 sacks...as a freshman in 2014, appeared in 13 games with four starts...totaled 31 tackles (20 solo)...registered 1.0 sack.

PERSONAL: Grandfather (Charles Parker) enrolled at OU in 1955 and was one of the first four African-Americans to ever join the football program...majored in communications at Oklahoma.



TRANSACTIONS: Signed by the Rams as an undrafted rookie free agent (5/14/18).

COLLEGE: Played in 28 games in his A&M-Commerce career... finished as the all-time leader in completions (665), passing yards (8,325) and passing touchdowns (78)...completed collegiate career as the most decorated quarterback in school history...named the 2017 Harlon Hill Division II Player of the Year and was a sixtime All-America selection...led the Lions to a 25-3 record in his career, winning the 2017 NCAA Division II National Championship, two NCAA Division II playoff appearances and one Lone Star Conference championship...played in all 15 games as a senior in 2017...completed 421-of-596 passes for 4,999 yards, setting the school single-season record and the fourth-most by a quarterback in Division II history...threw for a single-season best 46 touchdowns and a 70.6 percent completion percentage...set single-season program records for pass attempts, pass completions, pass yards, passing touchdowns and completion percentage...set Division II Championship playoff records for pass completions (144), pass attempts (211) and passing yards (1,570)...played in 12 games for the Lions as a junior in 2016...led the Lone Star Conference with 3,326 passing yards and 277.2 yards per game...became just the third player in school history to throw for at least 3,000 yards... set an A&M-Commerce record with 32 TD passes and is the only QB in school history with more than 27 TD passes...redshirted in 2015...played in all 11 games at quarterback at Southwestern as a sophomore...completed 67.8 percent of his passes for 1,846 yards, 18 touchdowns and just three interceptions.

PERSONAL: Graduated from Otay Ranch High School in San Diego, Calif.

47 RAMON RICHARD

Cornerback // Oklahoma St. // San Antonio, Texas

Ht./Wt.: 5-11/188 NFL Exp.: Rookie GP/GS: 0/0, (Playoffs): (0/0) Birth Date: 11/29/1995 Acquired: UDFA-2018

TRANSACTIONS: Signed by the Rams as an undrafted rookie free agent (5/4/18).

COLLEGE: A converted high school quarterback who became one of the leaders of the Cowboy defense...his 35 career starts were the second-most among OSU's defensive players his senior year...played primarily cornerback during his first three collegiate seasons...converted to safety in 2017...posted 10 career interceptions, which led the team and ranked among the NCAA's career leaders...as a senior in 2017, started 12 games and played in all 13...named OSU's defensive player of the game against Texas after he intercepted a pass in the end zone on the last play of the game to seal OSU's overtime win in Austin... tallied two interceptions during the season, with one for a 24-yard return in OSU's win at West Virginia to go with his game-clinching pick at Texas...totaled 62 tackles...recorded at least one tackle in every game, at least three tackles in 11 games and at least five tackles in eight games...started 13 games as a junior in 2016... tied for the team lead and ranked seventh in the Big 12 with three interceptions on the year...finished with a career-best 64 tackles (48 solo)...as a sophomore in 2015, played in 12 games and started the season opener at Central Michigan, when Rams teammate Kevin Peterson was out due to injury...logged 15 tackles on the year (14 solo)...snared two interceptions...added two pass breakups and a forced fumble...in 2014 as a freshman, played in 13 games...tallied 42 total tackles (38 solo)...grabbed three interceptions.

PERSONAL: Pronounced ruh-MOAN...born in Los Angeles...son of Ruth Murray and Ramon Richards...majored in health education and promotion major, with an option in exercise and health at Oklahoma State...coached by Willie Hall at Brackenridge HS... played several positions as a senior, going 99-of-186 passing attempts for 1,630 yards with 13 touchdowns and carrying 115 times for 642 yards and 13 touchdowns.



TRANSACTIONS: Signed by the Rams as an undrafted rookie free agent (5/2/18).

COLLEGE: Became the first Indiana linebacker to earn All-American honors since 1987 and the first to collect first-team All-Big Ten recognition since 1988...finished third on IU's charts with 46 career TFL...sixth with 18.0 career sacks...10th in total tackles with 325....posted 13 double-digit tackle games...recorded four multi-sack games and 14 multi-TFL games...appeared in 48 games (26 starts)...as a senior in 2017, paced the team with 12.5 TFL, which was tied for 10th in the Big Ten...was a 12-game captain...added two interceptions and two fumble recoveries... recorded 6.0 sacks...tallied 89 tackles (56 solo)...in 2016 as a junior, led the country with 23.5 TFL, which ranked second on IU's all-time list...led the Big Ten and finished 10th nationally with 126 tackles...tied for ninth in the conference and led the Hoosiers with 7.0 sacks...added a 16-yard interception returned for a touchdown...forced one fumble and tallied two pass breakups... as a sophomore in 2015, recorded 64 tackles (40 solo)...tallied 3.0 sacks and 5.5 TFL ...snared two interceptions and posted four pass breakups...posted 46 tackles (29 solo) as a freshman in 2014...finished with 2.0 sacks on the season...tallied 4.5 TFL... recorded three interceptions.

PERSONAL: A three-year football and four-year wrestling letter winner at Colerain High School...finished fourth in the state as a sophomore, seventh in the state as a junior and 13th in the country as a senior...parents are Kathy Wilkerson and Herman Scales... majored in liberal studies at IU.



TRANSACTIONS: Signed by the Rams as an undrafted rookie free agent (5/14/18).

COLLEGE: As a senior in 2017, started all 12 games for the Owls...posted 51 total tackles...posted a team-high 10.0 sacks resulting in 82 lost yards...tallied a team-best 22 tackles for loss... as a junior in 2016, led the defensive front with nine TFL and added seven quarterback hurries...in 2015 as a sophomore, tied for 9th in C-USA with 1.04 TFL per game...led Rice with 12.5

TFL and 4.0 sacks...as as redshirt freshman in 2014, picked up a tackle in his debut at Notre Dame but was held out of the next seven because of injury...returned to action vs. UTSA and picked up a tackle on kickoff coverage...credited with his first career sack vs. UTEP...redshirted as a true freshman in 2013.

PERSONAL: Full name is Brian Douglas Womac II...parents are Brian and Nanette Womac, has three sisters...majored in political science and sport management at Rice.